RESEARCH NOTE



Are rural attitudes just Republican?

Jennifer Lin¹ and Kristin Lunz Trujillo²

¹Department of Political Science, Northwestern University, Evanston, IL, USA and ²Department of Political Science, University of South Carolina, Columbia, SC, USA

Corresponding author: Kristin Lunz Trujillo; Email: lunztruk@mailbox.sc.edu

(Received 24 February 2023; revised 26 May 2023; accepted 9 August 2023; first published online 27 September 2023)

Abstract

Rural residents are typically construed as being more conservative than urban residents. Is this true, or do rural residents carry unique interests from Republicans or conservatives? Using the 2020 ANES, we compare responses from 22 national issues by interacting urban and rural residency with Republican and Democrat identification. We find that issue preferences are partisan, not place-based: rural Democrats resemble their urban counterparts and urban Republicans resemble their rural counterparts, rather than rural areas specifically being more Republican. However, rural Democrats are more conservative than urban Democrats on issues relating to immigration, transgendered people in the military, and income inequality. These results point to partisan nationalization in issue stances, with exceptions, and that rural is not always Republican.

Keywords: ideology; partisanship; political attitudes; political geography; urban-rural

The USA has an established urban–rural division in numerous aspects of political behavior and public opinion, including vote choice (Scala and Johnson, 2017; Rodden, 2019; Johnson and Scala, 2022), partisanship (Gimpel *et al.*, 2020), anti-establishment candidate support (Cramer, 2016), racial resentment (Nelsen and Petsko, 2021), and willingness to protest or put up a political sign (Lin and Trujillo, 2022). Furthermore, the urban–rural political division can be found in other countries, such as Canada, the UK, Denmark, Germany, and more (Ford and Jennings, 2020; Armstrong *et al.*, 2022; Huijsmans, 2023).

Given the intertwining of political affiliation and urban-rural designation, it could be that rural political attitudes are simply a reflection of the geographic distribution of partisanship across the urban-rural spectrum. In the USA especially, partisanship is a predominant force in public opinion, and Americans increasingly live in places that mostly share their political views (Brown and Enos, 2021). In other words, some existing literature implies that the average policy stances of partisans should be the same regardless of respondent location (Bishop, 2008; Hopkins, 2018), with context itself playing a minimal role in determining individual issue stances. Conversely, other work suggests that rurality is more strongly conservative on at least some issue stances (Fennelly and Federico, 2008; Fudge, 2020), controlling for partisanship.

How distinct, then, are rural attitudes from Republican attitudes on policy issues? Are rural attitudes simply Republican attitudes? Using survey data on American adults from the 2020 American National Elections Study (ANES) (N = 8280), we examine this question by evaluating average respondent support for 22 policies along a number of issues, by geographic location (urban, rural) and partisanship (Democrat, Republican). First, we find that rural Democrats comprise a significant proportion of rural Americans; the proportion of rural residents who identify as Republican versus Democrat is around approximately three to two. Further, the number of rural Republicans and urban Republicans are approximately the same. These descriptive numbers

imply that equating rural with Republicanism is potentially problematic, and that researchers and the broader public should not underestimate the prevalence of rural Democrats and urban Republicans.

Second, we find that partisanship (and, to a lesser extent, other demographic factors), accounts for a substantial share of most urban–rural division in political issue stances. In general, rural Democrats are just as liberal on most issues as their urban counterparts, and urban Republicans are just as conservative on most issues as their rural counterparts, once other demographic factors are accounted for. Rural issue attitudes are therefore not necessarily Republican attitudes; rather, rural issue attitudes tend to be *partisan* attitudes. With that said, four policy stances on immigration, transgender individuals, and income inequality are an exception; for admitting more refugees, providing pathway to citizenship for undocumented immigrants, allowing transgender people to serve in the military, and supporting policies to lessen income inequality, rural Democrats are less supportive compared to urban Democrats on average, but are much more supportive than urban and rural Republicans. This aligns with previous work in the USA linking urban–rural residence with immigration attitudes (Fennelly and Federico, 2008) and LGBTQ policy issues (Thompson, n.d.).

These results imply that across several major national issues, urban-rural division is essentially reflective of partisan division. However, we find some issue areas that are not; we speculate these areas still hold urban-rural differences due to the demographic composition of urban areas—thus creating contextual pressures on opinions—and on the more immediate experience of economic inequality in urban areas. Further, there may be other issues not examined here that lend themselves to a more specific urban-rural split, echoing scholarship emphasizing the importance of place in politics (Munis, 2022; Borwein and Lucas, 2023). Future work should further examine the complexity that certain elements of urban-rural division are the result of the partisan nationalization of politics, while others reflect the relevance of local and place-based considerations. In addition, it is inaccurate to assume rural interests are necessarily Republican, as many rural residents who identify as Democrat hold similar issue stances to their non-rural counterparts.

1. Literature review

Existing literature on the US public suggests that rural issue attitudes are overwhelmingly Republican and conservative. Much of this assumption stems from election results, where rural areas have increasingly been more supportive of Republican candidates over time (Scala and Johnson, 2017; Rodden, 2019; Gimpel et al., 2020; Johnson and Scala, 2022). This urban–rural split may have stemmed from geographic sorting along partisan lines, where urban centers increasingly attracted either left-leaning individuals or demographic groups that tend to support Democrats (Bishop, 2008). Others find no partisan sorting effects along geographic lines (Mummolo and Nall, 2017), alongside other critiques of the geographic sorting argument (Darmofal and Strickler, 2016). Additionally, some scholars find evidence of contextual effects where specific locales themselves foster tendencies toward the right (or left) (Martin and Webster, 2020).

Other work finds that urban-rural residency is significantly associated with political outcomes, including certain issue stances, controlling for political affiliation. There are consistent urban-rural differences in immigration attitudes across time and throughout Western democracies. In the USA, rural residency predicts support for restrictive immigration policies than suburban and urban residents (Fennelly and Federico, 2008). The relationship between immigration stances and rurality may be due to populist-related impulses (Lunz Trujillo, 2021; Huijsmans, 2023) and values-based differences like multiculturalism (Fennelly and Federico, 2008) or cosmopolitanism (Maxwell, 2019). In addition, rural areas in the USA are less supportive of government spending than their urban counterparts, at least up until 2008, controlling for ideology (Fudge, 2020).

That said, political attitudes have become increasingly nationalized and subsumed by partisan identity. This implies that partisans hold similar issue stances regardless of sub-national context. Politics and political behavior in the USA have become more nationally oriented and homogeneous (Hopkins, 2018). This has occurred for various reasons, including the decline in local news (Moskowitz, 2021). Further, partisanship is becoming increasingly homogeneous with respect to issue stances and ideology (Mason, 2018). However, Americans' issue stances—including their operational ideology—oftentimes do not align with self-reported (or symbolic) ideology (Popp and Rudolph, 2011; Ellis and Stimson, 2012). Partisanship also dwarfs other demographic and identity-based divisions in values, vote choice, and issue stances (Maxwell, 2019; Doherty et al., 2020). Regarding issue stances, people even tend to establish their partisan affiliation first and then subsequently adopt attitudes associated with that affiliation (Achen and Bartels, 2017). Finally, these other politically relevant demographic and identity-based divisions—such as race, education, religion, rurality, etc.—are increasingly predictive of partisanship, which can be seen as a "mega-identity" that organizes other identities into one of two camps (Mason, 2018). Taken together, this body of literature implies that partisanship should determine attitudes in similar ways, regardless of context or locale.

Given the above discussion, we propose a pair of competing hypotheses. The first is a null hypothesis based on assumptions about rural attitudes being more like Republicans' in nature. Rural residents have been found to be more conservative and right-leaning (Gimpel *et al.*, 2020), and people's issue preferences often do not align with their partisanship (Popp and Rudolph, 2011; Ellis and Stimson, 2012) despite the increasing ideological homogenization of the two major political parties in the USA. This points to the urban–rural context having an association with certain issue positions above and beyond partisanship. In other words, rural Democrats may hold more conservative stances while urban Republicans would hold more liberal ones:

H0: Rural Democrats will be significantly more conservative on political issue stances than urban Democrats, on average and controlling for other factors. Conversely, urban Republicans will be significantly more liberal on political issue stances than rural Republicans, on average and controlling for other factors.

Alternatively, given the substantial effect of partisanship on political attitudes (Achen and Bartels, 2017; Mason, 2018), alongside the nationalization and homogenization of political behavior (Hopkins, 2018), we might expect average issue stances of partisans to be the same across the urban-rural spectrum. For this reason, we propose an alternative hypothesis:

HA: Rural Democrats will not be significantly more conservative on political issue stances than urban Democrats, on average and controlling for other factors. Further, urban Republicans will not be significantly more liberal on political issue stances than rural Republicans, on average and controlling for other factors.

2. Methods

2.1 Data

The data for this study come from the 2020 ANES (N = 8280). This is a nationally representative study on political attitudes and behaviors conducted before and after each presidential election in the USA.

For this study, we are interested in items that measure support for one's political attitudes toward pressing issues in this country today. These are (full question wording can be found in the Supplementary materials): transparency for journalists, separating children from parents at the border, requiring COVID-19 vaccinations, requiring identification to vote, regulating

greenhouse gas emissions, reducing income inequality, providing paid family leave, providing citizens \$12,000 yearly, providing a pathway to citizenship for undocumented migrants, increasing spending on health care, ending birthright citizenship, deporting undocumented migrants, building a wall on the Southern border, banning assault-style rifles, requiring background checks for gun purchases, assault rifle buyback, approving the Affordable Care Act, allowing free trade agreements, allowing felons to vote, allowing transgender individuals in the military, allowing refugees to come to the USA, and increasing efforts to combat the opioid epidemic.

Respondents rate each item on a 7-point Likert scale where 1 is strongly favor and 7 is strongly oppose. For the analysis, we reverse code the responses so that higher scores indicate greater favorability.

We rely on self-reported place of residence, e.g., whether they currently live in a rural area, small town, suburb, or city. Since one's perceived place of residence is often more indicative of politically relevant attitudes and group-based affect than objective designations (Nemerever and Rogers, 2021; Lunz Trujillo, 2022b), such measure is suitable for classifying respondents based on where they live (see Supplementary materials for question wording).

To assess partisanship, we use standard self-reported party identification measures, defining Democrats and Republicans as those who are partisan and partisan leaners. Pure independents are excluded from the analyses.

2.2 Analysis plan

To address our hypotheses, we first create measures that represent the interaction of partisanship and residence. We dichotomize the place of residence variable so those indicating that they live in a city or suburb are considered "urban" and those living in a small town or rural area are considered "rural." We justify combining urban and suburban together because we find that within-party urban–suburban differences in issue stances are largely indistinguishable from one another. Then, we add partisanship to create four categories representing Urban Democrats, Rural Democrats, Urban Republicans, and Rural Republicans. The weighted distribution of respondents in these categories are shown in Figure 1. Note that approximately one-third of non-independent rural respondents are Democrats, and that there are roughly equal numbers of Republicans in rural and urban areas.

After generating the place-party measure, we calculate descriptive statistics for each political attitude variable. For the items where there is a statistically significant difference between urban and rural residence for either party, we then compute ordinary least squares (OLS) regression models with the particular attitude item as the outcome variable and predict this using the place-party categorization. In these models, we control for political ideology, support for Donald Trump, gender, income, education, racial resentment, and church attendance.²

3. Results

First, we examine descriptive statistics to see how attitudinal positions relate to partisanship and place of residence. From here, we select items to conduct regressions based on those with a statistically significant difference in attitudes between places of residence. Since we know that the parties are likely to differ on these issues, given that they are widely debated in the media and general public, the more interesting difference on this step is the extent to which urban and rural residents within each party differ in their attitudes on each of the issues.

¹See Supplemental Appendix F for details. In all cases except for "Provide Citizens 12 K a Year," there are no significant differences between urban and suburban Democrats on the 22 issue stances. Among Republicans, there are no significant differences in urban versus suburban respondents except for "Approve Affordable Care Act." These results suggest that urban and suburban issue stances are largely similar to one another, thus justifying their combination.

²The question wording as it appears in the survey for each of the controls can be found in Supplementary Appendix A.

Data: American National Elections Stidues (ANES) 2020

Distribution of ANES Respondents

By Place of Residence and Party Classification

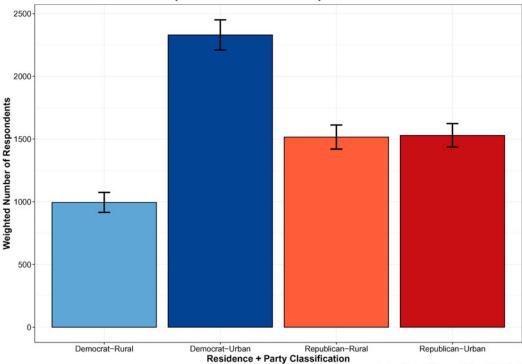


Figure 1. Distribution of respondents from each party-place of residence category.

As such, Figure 2 shows the mean and 95 percent confidence intervals for each of the issue positions by place of residence and party identification. Of the 22 issues examined, 14 have a statistically significant intraparty urban–rural splits based on a lack of 95 percent confidence interval overlap³: transparency for journalists (Republicans), regulate greenhouse gas emissions (both), provide paid family leave (Democrats), provide citizens 12K a year (Democrats), provide a path to citizenship (Democrats), deport immigrants to native country (both), build wall on Southern border (both), ban assault rifles (Republicans), assault rifle buyback (both), approve Affordable Care Act (both), allow free trade agreements (both), allow felons to vote (both), allow transgender people to serve in the military (both), and allow refugees to come to the USA (Democrats). Of these 14 issues, ten had intraparty urban–rural splits among Republicans, while 12 had intraparty urban–rural splits among Democrats. Among the significant urban–rural splits, rural attitudes are nearly always more conservative than urban attitudes. Further, rural Democrats were always more conservative then urban Democrats, and urban Republicans were always less conservative than rural Republicans.

Next, we use OLS regression models to predict all 22 issues. The main independent variable is a categorical designation of respondent residency and partisan identity. Figure 3 displays these results, using "Democrat-Rural" as the base category (control variable results are not shown in the figure; see Supplementary materials for full results). Notably, none of the Republican intraparty urban–rural splits are statistically significant. However, among Democrats, four issues have statistically significant (p < 0.05) urban–rural splits, controlling for other factors. Two of

³See Supplemental Appendix B for specific mean and confidence interval values.

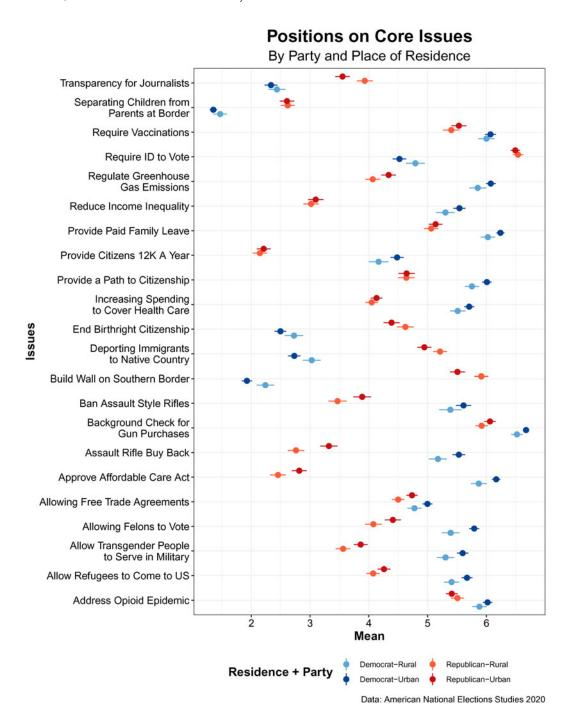


Figure 2. Positions of key issues by party identification and place of residence.

these are immigration issues—allowing refugees and building a wall—where rural Democrats are more conservative than urban Democrats. The other two issue areas with statistically significant urban—rural splits within Democrats are income inequality and allowing transgender people to serve in the military, with the models predicting that rural Democrats are less supportive of

Favor or Oppose? Evaluations of Core Issues by Place of Residence and Party

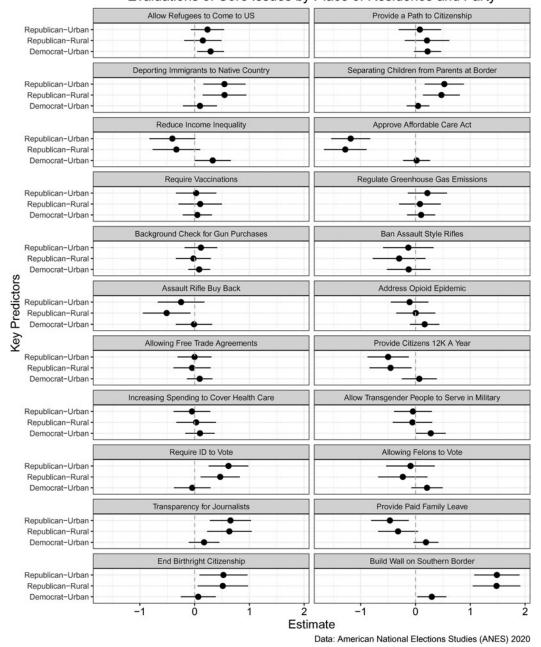


Figure 3. Regression results for key issues by party identification and place of residence.

these issues than urban Democrats. In addition, these four issues also display statistically significant within-Democrat splits in means not controlling for other factors (see Figure 2). However, these differences are all substantively small: moving from rural Democrat to urban Democrat is predicted to be a 0.5 or less shift in issue position on a one to seven scale.

4. Discussion

These results suggest that, for national policy stances, rural attitudes are not necessarily Republican attitudes. Rather, urban–rural differences in most issue stances are largely partisan splits (e.g., 18 out of 22), supporting the alternative hypothesis (HA). Rural Democrats are not significantly more conservative on political issue stances than urban Democrats, and urban Republicans are not significantly more liberal on issues than rural Republicans, on average and controlling for other factors. Notably, urban attitudes are largely comparable to suburban attitudes on these issues, suggesting that the lack of urban–rural differences found here is not simply because suburban attitudes pull the "urban" category in a more conservative direction.

The exceptions to our main finding are attitudes toward immigration, income equality, and transgender rights, where rural Democrats are more conservative than their urban counterparts. It is perhaps not surprising to find place-specific tendencies in immigration attitudes given that previous literature finds urban–rural differences, controlling for other demographic and political factors (Fennelly and Federico, 2008). There are several possible mechanisms here. Two of these include greater perceived competition for rural jobs, or perceived placed-based threat to values/a distrust of outsiders (Maxwell, 2019; Gimpel *et al.*, 2020; Lunz Trujillo, 2021; Huijsmans, 2023). It could also be that urban areas in particular are more tolerant of immigrants and transgender individuals due to the relative diversity of urban areas; previous work finds rural identity to significantly correlate with rural LGBTQ attitudes as well (Thompson, n.d.). In addition, urban areas are more economically unequal than rural areas (hence, heightened contextual concern for reducing inequality). These explanations, however, are speculative; additional studies are needed to explain the mechanism that might be driving within-party urban–rural splits on issue attitudes.

That said, these are exceptions to the overall finding that little urban–rural differences occur for major national issue stances once accounting for partisanship and other demographic factors. This points to the idea that policy issue stances are nationalized, particularly in our current area of heightened partisanship and unified parties (Hopkins, 2018). However, we emphasize that this does *not* mean local context is irrelevant to political behavior, as noted in the exceptions to our findings above. Beyond this study, we expect that issue areas that are less prominent in or specific to the national agenda would have more contextual effects.

Our results also highlight the distribution of residency and partisanship. There are substantial numbers of urban Republicans and rural Democrats; Figure 1 shows a near-equal number of rural Republicans and urban Republicans. Given the institutional setup of the USA, urban Republicans may have less impact on elections; however, in terms of what they might want on issue stances, they are similar to their rural counterparts. Further, a significant minority of rural Americans identify as Democrat; researchers and scholars should therefore be cautious in viewing the rural voter as a monolith (see also Scala and Johnson, 2017).

This study is limited in a few ways. The ANES presents a quality survey sample of American adults, but it is cross-sectional and thus we cannot ascertain causality. Though causality is not the focus of the paper, over-time or experimental evidence could supplement the analysis here. In addition, this study does not look at variation within the groups examined. As just one example of many, it is possible that partisans in certain types of rural areas hold different stances on issues compared to their co-partisans. Previous work finds that rural voting behavior varies depending on the predominant economic sector of the area (Scala and Johnson, 2017), and something similar could occur with issue stances. Or, respondents classified as rural by the ANES tend to be drawn from metropolitan adjacent areas, leading the results here to be a conservative estimate of differences (or lack thereof) between urban and rural, compared to a rural sample that includes more remote individuals. Future studies should endeavor to examine such within-rural (or within-urban) differences.

Furthermore, the data used here comes from 2020, which was a unique year for several reasons. These include the COVID-19 pandemic, Black Lives Matter protests, and the 2020 presidential election between Donald Trump and Joe Biden, which had an unprecedented number of votes that were mailed in and/or submitted before election day. For these reasons, the uniqueness of 2020 may have altered the relationships found here compared to other years, particularly since issue stances tend to be unstable.

Finally, as noted above, despite our main findings urban-rural residence may still predict other relevant political attitudes and behaviors. For instance, rurality significantly predicts certain types of political participation (Lin and Trujillo, 2022). The present study is limited to the items available in the data set. In addition, given the predominant role of identity in politics (Mason, 2018), place-based identity along the urban-rural spectrum might be a stronger predictor of certain political outcomes (including issue stances or group-based attitudes) compared to residency alone (Lunz Trujillo, 2022b; Thompson, n.d.). That said, place-based identity may be to some extent divorced from physical location (Lunz Trujillo, 2022a). Future work should further delve into the relative role of place identity versus partisanship in predicting relevant phenomena in political behavior.

Supplementary material. The supplementary material for this article can be found at https://doi.org/10.1017/psrm.2023.48. To obtain replication material for this article, visit https://doi.org/10.7910/DVN/2MZE9D

References

Achen C and Bartels L (2017) Democracy for Realists. Princeton, NJ: Princeton University Press.

Armstrong D, Lucas J and Taylor Z (2022) The urban-rural divide in Canadian federal elections, 1896–2019. Canadian Journal of Political Science/Revue Canadienne de Science Politique 55, 84–106.

Bishop B (2008) The Big Sort: Why the Clustering of Like-Minded America is Tearing US Apart. Boston, MA: Houghton Mifflin Harcourt.

Borwein S and Lucas J (2023) Municipal identity and city interests. Political Behavior 45, 877-896.

Brown JR and Enos RD (2021) The measurement of partisan sorting for 180 million voters. Nature Human Behaviour 5,

Cramer KJ (2016) The Politics of Resentment: Rural Consciousness in Wisconsin and the Rise of Scott Walker. Chicago, IL: University of Chicago Press.

Darmofal D and Strickler R (2016) Bringing together spatial demography and political science: Reexamining the big sort. In Recapturing Space: New Middle-Range Theory in Spatial Demography, New York, NY: Springer, pp. 139–156.

Doherty C, Kiley J and Asheer N (2020) In a Politically Polarized Era, Sharp Divides in Both Partisan Coalitions. Washington, DC: Pew Research Center.

Ellis C and Stimson J (2012) The operational-symbolic disconnect. In *Ideology in America*. Cambridge University Press. Fennelly K and Federico C (2008) Rural residence as a determinant of attitudes toward US immigration policy. *International Migration* 46, 151–190.

Ford R and Jennings W (2020) The changing cleavage politics of Western Europe. Annual Review of Political Science 23, 295–314.

Fudge D (2020) Eographic differences of individual views toward the role of government. American Review of Politics 37, 71–96.
Gimpel JG, Lovin N, Moy B and Reeves A (2020) The urban–rural gulf in American political behavior. Political Behavior 42, 1343–1368.

Hopkins D (2018) The Increasingly United States: How and Why American Political Behavior Nationalized. Chicago, IL: University of Chicago Press.

Huijsmans T (2023) Place resentment in "the places that don't matter": explaining the geographic divide in populist and anti-immigration attitudes. Acta Politica 58, 285–305.

Johnson K and Scala D (2022) The rural-urban continuum and the 2020 US presidential election. *The Forum* 20, 229–255. Lin J and Lunz Trujillo K (2022) Urban-rural differences in non-voting political behaviors. *Political Research Quarterly* 76, 851–868.

Lunz Trujillo KL (2021) A Case of Misunderstood Identity: The Role of Rural Identity in Contemporary American Mass Politics (Ph.D. thesis), Order No. 28718499. Minneapolis, MN: University of Minnesota.

Lunz Trujillo K (2022a) Feeling out of place: who are the non-rural rural identifiers, and are they unique politically?.

Presented at the Annual Meeting of the American Political Science Association.

Lunz Trujillo K (2022b) Rural identity as a contributing factor to anti-intellectualism in the US. *Political Behavior* 44, 1509–1532.

Martin G and Webster S (2020) Does residential sorting explain geographic polarization?. *Political Science Research and Methods* 8, 215–231.

Mason L (2018) Uncivil Agreement: How Politics Became Our Identity. Chicago, IL: University of Chicago Press.

Maxwell R (2019) Cosmopolitan immigration attitudes in large European cities: contextual or compositional effects?. American Political Science Review 113, 456–474.

Moskowitz D (2021) Local news, information, and the nationalization of us elections. *American Political Science Review* 115, 114–129.

Mummolo J and Nall C (2017) Why partisans do not sort: the constraints on political segregation. *The Journal of Politics* **79**, 45–59.

Munis BK (2022) US over here versus them over there...literally: measuring place resentment in American politics. *Political Behavior* 44, 1057–1078.

Nelsen MD and Petsko CD (2021) Race and white rural consciousness. Perspectives on Politics 19, 1205-1218.

Nemerever Z and Rogers M (2021) Measuring the rural continuum in political science. Political Analysis 29, 267-286.

Popp E and Rudolph T (2011) A tale of two ideologies: explaining public support for economic interventions. *Journal of Politics* 73, 808–820.

Rodden JA (2019) Why Cities Lose: The Deep Roots of the Urban-Rural Political Divide. UK: Hachette.

Scala D and Johnson K (2017) Political polarization along the rural-urban continuum? The geography of the presidential vote, 2000–2016. The Annals of the American Academy of Political and Social Science 672, 162–184.

Thompson J (n.d.) Rural identity and LGBTQ public opinion in the United States. OSF preprint.