

Coordinating Lead Authors: Shanna N. McClain (Environmental Law Institute), Catherine P. McMullen (Stockholm Environment Institute – Asia)

Lead Authors: Babatunde Joseph Abiodun (University of Cape Town), Giovanna Armiento (Italian National Agency for New Technologies, Energy and Economic Sustainable Development), Rob Bailey (Chatham House – The Royal Institute of International Affairs), Rajasekhar Balasubramanian (National University of Singapore), Ricardo Barra (University of Concepción), Kathryn Jennifer Bowen (Australian National University), John Crump (Grid-Arendal), Irene Dankelman (Radboud University), Kari DePryck (Sciences Po University), Riyanti Djalante (United Nations University), Monica Dutta (The Energy Research Institute), Francois Gemenne (Université de Liège), Linda Godfrey (Council of Scientific & Industrial Research, South Africa), James Grellier (University of Exeter), Maha Halalsheh (University of Jordan), Fintan Hurley (Institute of Occupational Medicine), Maria Jesus Iraola (University of Uruguay), Richard King (Chatham House – The Royal Institute of International Affairs), Andrei Kirilenko (University of Florida), Shi Lei (Tsinghua University), Peter Lemke (Alfred-Wegener-Institut), Daniela Liggett (University of Canterbury), Robyn Lucas (National Centre for Epidemiology and Population Health, The Australian National University), Oswaldo dos Santos Lucon (Sao Paulo State Environment Secretariat), Katrina Lyne (James Cook University), Diego Martino (AAE Asesoramiento Ambiental Estratégico and ORT University), Ritu Mathur (TERI), Emma Gaalaas Mullaney (Bucknell University), Leisa N. Perch (SAEDI Consulting), Marco Rieckmann (University of Vechta), Fülöp Sándor (National University of Public Services), Atilio Savino (ARS), Heinz Schandl (Commonwealth Scientific and Industrial Research Organisation [CSIRO]), Joeri Scholtens (University of Amsterdam), Patricia Nayna Schwerdtle (Monash University), Joni Seager (Bentley University), Frank Thomalla (Stockholm Environment Institute – Asia), Laura Wellesley (Chatham House – The Royal Institute of International Affairs), Caradee Y. Wright (Medical Research Council of South Africa), D



Executive summary

Environmental pollution is still a major source of damage to the health of the planet (well established), human health (well established), equity (well established) and economic sustainability (established but incomplete). The risks, however, are systemic and wide-ranging, including climate change, ecosystem and biodiversity loss, wildlife damage, systemic change and other major issues. Sustainable development is possible if 'Healthy Planet, Healthy People' becomes central to our understanding of genuine progress. Solutions need to be both evidence-based and systemic, tackling sources of pollution, aiming for co-benefits and checking for unintended consequences. {4.2.1}

The number of people affected by both slow and suddenonset environmental disasters is increasing due to compounding effects of multiple and interacting drivers (well established). These drivers include climate change and environmental degradation, poverty and social inequality, demographic change and settlement patterns, increasing population density in urban areas, unplanned urbanization, unsustainable use of natural resources, weak institutional arrangements, and policies which do not consider disaster risk. Disasters undermine human security and well-being, resulting in loss and damage to ecosystems, property, infrastructure, livelihoods, economies and places of cultural significance while forcing millions of people each year to flee their homes. {4.2.2}

Gender equality and women's empowerment are multipliers of sustainability (well established). Ensuring gender-equal representation in environmental assessments, resource management and environmental decision-making ensures that diverse experiences and knowledge systems about the environment are integrated and ecosystem conservation and sustainable use of natural resources are enhanced. In this way, increasing gender equality and women's empowerment contribute to achieving the environmental dimension of the Sustainable Development Goals (SDGs). {4.2.3}

Significant progress has been made around the world with implementing education for sustainable development (ESD) in all educational sectors (well established). However, upscaling of ESD is still needed in order to include it as a core element in the structures of educational systems globally. In this way, education will contribute to achieving the SDGs. Policies are needed that eliminate economic and gender barriers to accessing education. {4.2.4}

Urban footprints have transboundary ramifications (*well established*). The magnitude, scale and scope of contemporary urbanization is now so large as to be affecting global resource flows and planetary cycles. At the same time, the current urbanization process and its prospects represent not only a challenge, they also represent an opportunity to improve human well-being with potentially decreasing environmental impacts per capita and per unit of production. {4.2.5}

Climate change is one of the most pressing issues affecting natural (well established) and human systems (established but incomplete) (SDG 13). The evidence of current global climate change is unequivocal. Worldwide, the average surface

temperature has gone up by about 1.0°C since the 1850-1879 period; if the current rate of greenhouse gas emission persists by the 2040s warming will exceed 1.5°C. Eight of the ten warmest years on record have occurred within the past ten years. The impacts of climate change are much wider than temperature increase, affecting water availability, ecosystems, energy demand and production, transportation and other sectors. Shifts in weather patterns, extreme events (e.g. heat waves and droughts) and environmental disruptions (e.g. crop failures) result in greater risks to human health and well-being, and livelihoods, especially among the poorest and most vulnerable groups. {4.3.1}

Current observations and climate model experiments indicate that polar surface temperatures increases exceed twice the mean global temperature rise (well established). This amplified warming has cascading effects on other components of the polar-climate system, with sea ice in the Arctic retreating; permafrost thawing; snow cover extent decreasing; ice sheets decaying; and ice sheets, ice shelves and mountain glaciers continuing to lose mass, contributing substantially to sea level rise. {4.3.2}

Modern society is living in the most chemical-intensive era in human history, the pace of production of new chemicals largely surpasses the capacity to fully assess their potential adverse impacts on human health and ecosystems (well established). The risks to human health and ecosystem integrity produced by the combined effects of certain currently used chemicals, including in products, given their occurrence in the environment as a complex mixture, even in remote areas, are poorly understood and need further evaluation. Regulations, assessment and monitoring as well as industry and consumer responsibility, in informing and substituting the use of chemicals of global concern with safer alternatives are needed. Sustainable and green chemistry is aiming to achieve the sustainable design, production, use and disposal of chemicals throughout their life cycle, while taking into account the three dimensions of sustainable development. {4.3.3}

The disposal and discharge of waste to receiving environments is negatively impacting ecosystem and human health (well established). Issues of global concern include: increasing distribution and impact of marine litter, in particular plastic, in the world's oceans; the loss and wastage of approximately one-third of the food produced for human consumption; and increased trafficking of waste from developed to developing countries. While developed countries transition to reduced waste generation and greater resource efficiency, developing countries grapple with basic waste management challenges, including uncontrolled dumping, open burning, and inadequate access to waste services. {4.3.4}

The use of resources and the environmental impacts of resource extraction and use are growing despite a large potential for resource efficiency through circular economy and sustainable consumption and production approaches (well established). Global resource use has accelerated since the year 2000 and reached 90 billion tons in 2017; high-income countries consume ten times the amount of resources that



Setting the Stage

low-income countries consume; resource efficiency has been stagnant and the environmental impacts of resource use have been growing at a rate commensurate with overall resource use; there are many economically attractive opportunities for resource efficiency in the short term; in the medium and long term resource efficiency creates better economic outcomes compared with business as usual; there are considerable cobenefits of resource efficiency for climate mitigation. {4.4.1}

Coupled with efficiency improvements, transition to low-carbon energy sources has been accelerating globally over the last decade but it is still not sufficient to achieve the 2°C target of the Paris Agreement (well established), warranting bolder action in terms of technology innovation. Meanwhile the access of billions of poorer people to electricity and other modern energy services remains a challenge. {4.4.2}

The food system is increasing local to global pressures on ecosystems and the climate (well established). Farming is the most expansive human activity in the world and the principal user of fresh water. Food production is the main driver of biodiversity loss, a major polluter of air, fresh water and seawater, a leading source of soil degradation, and a significant source of greenhouse gas emissions. Changing consumption patterns are both increasing these pressures and presenting new food security challenges resulting in malnourishment, including overnourishment, as well as undernourishment. Climate change, natural resource constraints, and demographic trends suggest that the challenge of producing and distributing nourishing and sustainable food for all continues to escalate and will necessitate significant changes in food production and consumption. {4.4.3}





4.1 Introduction

As understanding of the interdependence between a healthy planet and healthy people becomes more developed, complex issues that thread through systems and societies gain new importance. Beyond the traditional Global Environment Outlook (GEO) themes addressing air, biodiversity, oceans, land and fresh water, this GEO-6 assessment addresses cross-cutting issues worthy of further examination. Using a systems approach, these cross-cutting issues offer entry points allowing another dimension for analysing GEO-6 themes as well as understanding the network of interconnections throughout earth and human systems. These cross-cutting issues are grouped according to shared characteristics: health, environmental disasters, gender, education and urbanization are grouped as 'people and livelihoods'; climate change, polar and mountain regions, chemicals and waste and wastewater are grouped as 'changing environments'; and resource use, energy and food systems are considered as 'resources and materials'. While each issue provides useful entry points into GEO-6 themes, it is important to discuss the state of the environment and policy context for each one.

As the deficiencies in our traditional issues-based approach to environmental assessment limit our ability to consider truly transformative pathways, cross-cutting and more integrated approaches are essential and must ultimately displace those based on single-issue analyses. Therefore, this chapter initiates a new approach in the GEO assessment process through an analysis of selected cross-cutting issues that illustrate the pressing need for more integrated and transformative policy responses. Given the global scale of the GEO-6 assessment, the chapter can address only a few cross-cutting issues, threads and influences among the myriad possible combinations. The cross-cutting issues selected for this assessment are chosen because of their close alignment with the SDGs and the fact that the scope and influence of these different issues vary dramatically over time, scale and region.

Given the obvious intersections among these cross-cutting issues, a number of emerging issues arose in regard to taking a 'Healthy Planet, Healthy People' perspective. This chapter addresses the health of the environment, the consequences for human health from pollution of all kinds, climate change impacts, environmental disasters and unsustainable consumption of natural resources, as well as the longer-term health effects of rapid and intense changes to lives, livelihoods and the environment, which require a wider focus.

The policy implications of addressing these cross-cutting issues converge on four particular human and economic systems that could accomplish the required transformation into a healthy planet supporting healthy people. Contributions from all 12-issue teams, including insights from at least 50 issue specialists from around the world, developed into system studies on climate change adaptation, sustainable food, clean energy systems and a more circular economy. The products of these collaborative efforts are presented in Chapter 17 (Part B) of this report.

4.2 People and livelihoods

4.2.1 Health

The public health community has two long-established ways of reflecting the complex web of relationships between healthy planet and healthy people that is central to GEO-6. One way is to define human health inclusively as "a state of complete physical, mental, and social well-being and not merely the absence of disease or infirmity" (World Health Organization [WHO] 1948), and then use 'well-being' (Glatzer et al. 2015; Maggino 2015) together with 'health' to incorporate the psychological, emotional and social dimensions. The second way focuses on the determinants of health: it recognizes that human health is mediated by multiple factors in the natural, social and built environments, including our senses of equity and safety as well as equitable access to environmental resources and human contact with nature (WHO 2008). So, while human health is the direct focus of Sustainable Development Goal (SDG) 3, this complexity links health and well-being directly and indirectly to all the SDGs (e.g. Section 20.3.1) and to issues throughout GEO-6, including the thematic chapters and other cross-cutting topics.

Buse et al. (2018) identify six frameworks developed from late 20th century onward to show and deal with this complexity: political ecology of health, environmental justice, Ecohealth, One Health, Ecological Public Health, and Planetary Health. These frameworks represent a shift towards a more sophisticated understanding of the implicit, complex and systemic links between human health and well-being and the natural environment. They build on an older tradition (from the mid-19th century), of 'occupational and environmental health'. This is narrower (e.g. Ayres et al. eds. 2010) than the more recent frameworks in two ways. First, health is often interpreted as risk of death and disease or illness, referred to as mortality and morbidity, rather than as the more holistic health and well-being. Second, it focuses on the physical, chemical and biological spheres, rather than on the social as well as determinants of health.

Within this traditional but narrow framework of pollution and disease, this report shows numerous examples of how health is damaged by environmental changes including air, water and land pollution; heat waves, flooding and other weather extremes; toxic chemicals; pathogens; ultraviolet and other radiation; desertification; reduced biodiversity; melting of polar ice; and destruction of coral reefs. Overall, "natural systems are being degraded to an extent unprecedented in human history" (Whitmee et al. 2015, p. 1,974) and the damage to human health is already severe. For example, the Lancet Commission on pollution and health (Landrigan et al. 2017) estimated that diseases caused by environmental pollution resulted in 9 million premature deaths in 2015. The biggest effects are from exposure to outdoor and indoor air pollution, which together caused 6.4 million deaths in 2015 (Cohen et al. 2017). More generally, the incidence of noncommunicable diseases is on the rise globally and will continue to be affected by the state of the environment in relation to pollution, diet and physical (in)activity. However, human health depends on much more than a healthy planet.

Similarly, Prüss-Ustün et al. (2016) estimated that in 2012 modifiable environmental health risks caused 12.6 million deaths globally, representing 23 per cent (13-34 per cent, 95 per cent confidence interval [CI]) of all deaths. These are big impacts, but nevertheless they show that even if it were desirable and feasible to attain a healthy, sustainable planet without addressing socioeconomic issues and associated determinants of health, it would still leave humanity far short of the goal of 'healthy people' (see also Section 20.3.1).

Environmental pressures and their impacts on health and well-being are not equitably distributed. They fall especially on groups that are already vulnerable or disadvantaged, such as young people and elders, women, poor people, those with chronic health conditions, indigenous peoples and people targeted by racism (Solomon et al. 2016; Landrigan et al. 2017, pp. 27-31). For example, unsafe food and water can cause diarrhoeal diseases (Mills and Cumming 2016), with children under five in sub-Saharan Africa and South Asia being the most affected (Walker et al. 2013; Prüss-Ustün et al. 2014) (SDG 3 notes that four out of every five deaths of children under age five occur in these regions).

New challenges (which may be countered by relevant, sound, scientific research) include the growth of resistance of pathogens to antibiotics (antimicrobial resistance) that have been, and are, used heavily in agriculture and aquaculture (Finley et al. 2013; Wallinga, Rayner and Lang 2015); the multitude of industrial chemicals (though not all are widely used) that challenges our ability to meaningfully test their potential impacts on environmental and human health, including for future generations (The American Society of Human Genetics et al. 2011; Sharma et al. 2014; Landrigan et al. 2017); the cumulative effect (both social and environmental) of multiple exposures, including those of chemical mixtures (Solomon et al. 2016); emergence and re-emergence of infections originating in birds and animals (Ostfeld 2009; Lindahl and Grace 2015; Hassell et al. 2017); increased physical inactivity associated with new technology for work and leisure; and others including some whose effects on human health are currently unclear (e.g. the presence of microplastics in fish and marine biological resources).

Solutions to the degradation of natural systems, including the management of environmental pollution at its sources, should take account of the complex interactions between planet and health (Whitmee et al. 2015) and consider environment-health as a complex system, seeking co-benefits (Haines 2017), and where practicable avoiding trade-offs or win-lose situations or unintended adverse consequences (von Schneidemesser et al. 2015). There are now many examples of health co-benefits, especially of greenhouse gas reductions (Chang et al. 2017; Quam et al. 2017; Deng et al. 2018). For example, the unfolding transition to cleaner energy improves air quality and slows climate change effects, each of which greatly benefits health and well-being (Smith et al. 2014a; Haines 2017; see also Section 4.2.1). Active travel, such as walking and bicycling, can have multiple benefits for health and well-being (Saunders et al. 2013; Smith et al. 2014a); however, benefits will vary with (for example) climate and pollution levels. Reducing red meat intake per capita where there is high consumption, especially of processed meat, will improve human health (McMichael et al. 2007; Wolk 2017), while reducing pressure on biodiversity and

greenhouse gas emissions, including methane. The benefits to human health and well-being of access to safe and biodiverse natural environments, green and blue spaces, are being recognized (Coutts and Hahn 2015; Wolf and Robbins 2015; Wall, Derham and O'Mahony eds. 2016; Grellier et al. 2017).



Rigorous incorporation and integration of human health considerations within health-determining sectoral plans (e.g. agriculture, water, disaster management, urban design) can support responses that address human health impacts, with a focus on prevention activities. Initiatives to reduce environmental risks, focusing on benefits across sectors, are consistent with the World Health Organization's (WHO) call for Health in All Policies (WHO 2014) and the development of tools for integrated environmental and health assessment (Fehr et al. 2016). The health sector must rapidly strengthen the way that it articulates messages on human health and emphasize that the majority of environmental pressures will ultimately have human health impacts.

More fundamental changes may be needed, for example "the redefinition of prosperity to focus on the enhancement of quality of life and delivery of improved health for all, together with respect for the integrity of natural systems" (Whitmee et al. 2015). This view resonates with intentions to keep the GEO-6 goal of Healthy Planet, Healthy People central to our understanding of genuine progress.

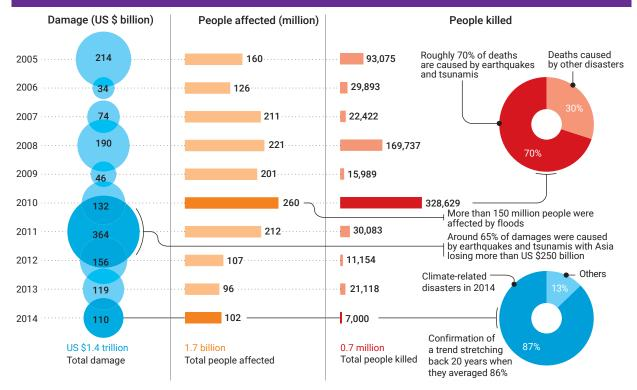
4.2.2 Environmental disasters

Hazards become disasters when they disrupt human communities. Therefore, the consequences of these disasters are as much a part of where and how people live as the presence of the hazard itself (Sun 2016, p. 30). This includes anthropogenic effects on the climate, but also disasters directly caused by human activities such as oil spills, accidents at nuclear power stations or other hazardous installations, and even earthquakes triggered by fracking and the building of large dams (Legere 2016). Sudden-onset disasters, such as earthquakes, tsunamis, landslides, flash floods and severe storms, are distinguished from slow-onset events, experienced as drought, desertification, sea level rise and coastal erosion. Slow-onset events comprise as much as 90 per cent of disasters worldwide and threaten growth, development and livelihoods (Lucard, Jaquemet and Carpentier 2011). Development and disaster risk are closely linked; decisions regarding the management of natural resources and development pathways determine patterns of vulnerability and exposure to a range of environmental hazards. Disasters, in turn, can set back development gains by years or even decades, at immense social and economic cost. Over the long or short term, these decisions and their management can act as drivers of migration and displacement (United Kingdom Government Office for Science 2011). They can also affect peace and security (Schilling et al. 2017).

Environmental disasters are affecting an increasing number of people globally and taking an ever-larger toll on societies and economies, particularly in the poorest communities and countries. Between 2005 and 2015, they affected more than 3 billion people (Centre for Research on the Epidemiology of Disasters 2017). This is partly due to an increase in frequency and magnitude of climate and hydrometeorological hazards



Figure 4.1: The economic and human impact of disasters in the last ten years



Source: United Nations Office for Disaster Risk Reduction (UNISDR) 2014

such as tropical cyclones, fires and floods. However, social and economic processes that increase exposure to hazards by placing more people, infrastructure and economic activities in harm's way significantly escalate disaster risk. For example, migration away from rural drought to overcrowded, poorly planned, coastal megacities in flood-prone zones can increase mortality, displacement, health and disaster risks in urban areas.

In some cases, disasters result from the combined effect of several interacting hazard events. The 2011 Tohoku disaster in Japan exemplified such a case when a sequence of cascading events occurred, including an earthquake, a tsunami and a nuclear power plant accident, all contributing to 15,893 casualties. The disaster forced more than 350,000 people into protracted displacement (i.e. displacement of more than one year) and cost an estimated US\$ 210 billion in direct damage. Disasters also disproportionately affect some of the most vulnerable populations; 54 per cent of fatalities from the Tohoku disaster were women and girls, and 56 per cent were above age 65 (Leoni 2012). To date, it remains the most expensive environmental disaster in history (Ranghiere and Ishiwatari eds. 2014, pp. 2, 269, 284).

The consequences of disasters are far-reaching and long lasting. In 2016 alone, 24.2 million people in 118 countries became newly internally displaced by sudden-onset disasters (Internal Displacement Monitoring Centre [IDMC] 2017, p. 10). They outnumbered those who were newly displaced by conflict and violence three to one (IDMC 2017). Precipitation shocks, droughts, floods and storms in Philippines, for example, correspond with significant intensifications of conflict

(Eastin 2016, p. 12). The Protection Agenda of the Nansen Initiative, endorsed by 109 governments in 2015, is a key instrument to foster the protection of the rights of those displaced across borders by disasters. The Platform on Disaster Displacement, established in 2016, is tasked with supervising implementation of the Agenda and following up on the work carried out by the Nansen Initiative between 2012 and 2015 (Disaster Displacement 2017). In many cases, drivers of displacement are difficult to disentangle from other destabilizing factors. The African Union's Kampala Convention, a legally binding protection instrument shielding those displaced by conflict, violence and human rights abuses alongside disasters, is an important step in recognizing these interactions (African Union 2009).

Learning from past disasters and shifting from a culture of disaster response to one of prevention, preparedness and resilience is imperative. While initiatives such as disaster response and recovery strategies have been formulated in many countries following disaster events, the number of countries that have incorporated prevention, mitigation and preparedness as part of a comprehensive disaster risk reduction strategy remains quite low (Ranghiere and Ishiwatari eds. 2014, p. xv). The Sendai Framework for Disaster Risk Reduction 2015-2030 (UNISDR 2015) represents a new opportunity to further improve disaster risk reduction efforts. Improvements can be achieved by mobilizing and prioritizing investments, enhancing policy and institutional coherence, promoting innovation and technological development, increasing collaboration and cooperation, and mainstreaming disaster risk reduction in development and climate change adaptation efforts.

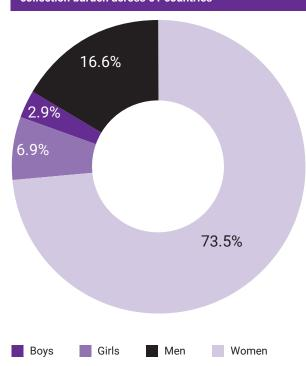
4.2.3 Gender

A gender approach redefines the environmental situation through the lens of social relationships and their reflection in human-environment interactions, instead of defining the state of the environment primarily in its physical or ecological forms. Gender analysis reveals that while systemic environmental problems typically manifest in physical landscapes and ecosystems, the state of the environment can only be explained by examining social, cultural and economic systems and arrangements. Those structures are 'gendered': they are shaped by socially constructed roles and relationships between women and men. For example, in *The State of Food and Agriculture 2010-11* paragraph 4.3.3 on 'Food systems' the role of women in agriculture is underlined (Food and Agriculture Organization of the United Nations [FAO] 2011).

Figure 4.2 shows that women's and girls' responsibilities in collecting water is much larger than that of men and boys (United Nations Entity for Gender Equality and the Empowerment of Women [UN-Women] UN Women 2015; Sagrario and Willoughby 2016; United Nations Environment Programme [UNEP] 2016a; WHO 2017).

Assessments of the economic value of environment-related sectors are often seriously distorted because women's contributions are overlooked (see also Section 4.1.3). For example, the economic work of women in fisheries continues to be undercounted, partly because fishing is often defined only as catching fish at sea with specialized equipment. This type of fishing is highly masculinized (Harper *et al.* 2013; UNEP 2016a; Harper *et al.* 2017). Women's tasks in the fishing sector focus on coastal fishing, fish processing and trade, and are often

Figure 4.2: Percentage distribution of the water collection burden across 61 countries



neglected (Lambeth *et al.* 2014). Throughout this publication, some other examples of the gender-environment relationship are included.



The scholarly and practitioner field of gender and environment has been developing since the 1980s and is now a large and robust domain of analysis and assessment (Skinner 2011; Aguilar, Granat and Owren 2015). Early directions in this field focused on identifying the gender-differentiated impacts of environmental change (Dankelman and Davidson 1988). Now, an emerging focus is examining the ways in which the drivers of environmental change are also gendered, rooted in socially constructed norms of masculinity and femininity, including in our economies, sciences and technologies (Harcourt and Nelson eds. 2015; UNEP 2016a). Revealing the gendered dimensions of environmental dynamics illuminates new aspects of environmental states and trends, as well as pointing out pathways for transformations and policy solutions that are sustainable. The Global Gender and Environment Outlook, which elaborates on the importance of gender in most environmental areas, provides the first comprehensive global assessment of the gender-environment nexus and offers a channel for gender analysis in GEO-6 (UNEP 2016a). Applying a gender lens to environmental assessment also creates awareness of the relevance of additional social dimensions and intersections in environmental use and management, such as differentiation by class, race or ethnicity, caste and age (Harris 2011).

Recent studies recognize the diverse roles of men and women in collecting forest products and their related diverse knowledge systems (Sunderland et al. 2014; Chiwona-Karltun et al. 2017). Evidence from studies on community forest management point to the understanding that women's participation in environmental assessment and resource management can enhance ecosystem conservation and sustainable use of natural resources (Agarwal 2010; Agarwal 2015).

Other evidence suggests that when women are accorded equal voice in environmental decision-making, public resources are more likely to be directed towards human development priorities and investments (Chattopadhyay and Duflo 2004; UN-Women 2014). Women's enhanced access to and control over productive agricultural resources helps create food security and sustainable livelihoods (FAO 2011; UN-Women 2014). The use of gender budgeting is another important approach to promote gender-responsive financing. The SDG framework reveals that sustainable development will not evolve, nor will environmental policies and initiatives be effective, if gender equality and women's empowerment are not enhanced (United Nations 2015a). Environmental sustainability and justice contribute significantly to SDG 5: achieving gender equality and empowering all women and girls, and to the gender targets of SDGs 1, 4, 8 and 10 (Agarwal 2010; UNEP et al. 2013; Agarwal 2015; United Nations 2015b; Dankelman 2016; UNEP 2016a). While gender equality can be tacitly read in all the other SDG goals, there are almost no explicit gender targets and indicators included in the environment-related SDGs.

Bringing gender perspectives to bear on environmental frameworks is not a matter of simply adding 'women' into environmental analyses. Approaching the environment through a gender lens means new and different questions in environmental assessment, emphasizing different dimensions of human-environment relationships and requiring gender-

Source: UNICEF and WHO (2017, p. 30).



responsive methodological tools and approaches, as well as gender-disaggregated data (Patt, Dazé and Suarez 2009; Doss 2014; Seager 2014; Bradshaw and Fordham 2015; Harcourt and Nelson eds. 2015; Jerneck 2018). Given the difficult state of the environment, the persistence of drivers of environmental change, and the severity of societal and ecological consequences that societies face, a gender-integrative approach is a precondition for more effective and transformative environmental policies and interventions.

4.2.4 Education

Education for Sustainable Development (ESD), a key area of education, reaching gender equality, developing healthier and more sustainable lifestyles, and creating more peaceful societies. However, this requires access to education for all and a high quality of education (United Nations Development Programme[UNDP] 2016; United Nations Educational, Scientific and Cultural Organization [UNESCO] 2017a). Despite all efforts to provide all children worldwide with access to education, this is still not a reality for all children. "Worldwide, 91 per cent of primary-school-age children were enrolled in school in 2015" (UNICEF 2018). "In 2015, there were 264 million primary and secondary age children and youth out of school: 61 million children of primary school age (9% of the age group), 62 million adolescents of lower secondary school age (16%), and 141 million youth of upper secondary school age (37%)" (UNESCO 2017a, p. 118). Also gender equality is still a major challenge: "While there is gender parity in education participation, global averages mask gaps between countries: only 66% have achieved gender parity in primary education, 45% in lower secondary and 25% in upper secondary" (UNESCO 2017a, p. 182). Education for Sustainable Development, a key area of education, aims to enable individuals to contribute to fostering sustainable development. Instead of promoting certain behaviours and ways of thinking (instrumental approach), an emancipatory concept of ESD concentrates in particular on the critical reflection on expert opinions, testing possibilities of sustainable development and exploring the trade-offs of a sustainable lifestyle (Wals 2015; UNESCO 2017b; Rieckmann 2018). It aims to empower individuals to act responsibly in order to contribute to the creation of sustainable societies, and to prepare them for disruptive thinking and the co-creation of new knowledge (Lotz-Sisitka et al. 2015; UNESCO 2017b), but also for exploring and using traditional and indigenous knowledge.

With the overall aim to develop cross-cutting sustainability competencies within learners (Wiek, Withycombe and Redman 2011; Rieckmann 2018), ESD is an important contribution to achieving the SDGs: it enables all people to contribute to achieving the SDGs by providing them, not only with the knowledge to understand what the SDGs are all about, but also the competencies to make a difference towards a more sustainable society (UNESCO 2017b).

The emancipatory ESD approach asks which key competencies are needed for learners to be 'sustainability citizens' (Wals and Lenglet 2016). Various key competencies essential to sustainable development have been outlined (e.g. Wiek, Withycombe and Redman 2011; Rieckmann 2012; Glasser and Hirsh 2016; Wiek et al. 2016) – describing what individuals need to be able to do to transform their own individual lifestyles to more sustainable ones and to contribute to societal transformation towards sustainability. In the international

ESD discourse, there is agreement that the following key competencies are of particular importance for thinking and acting in favour of sustainable development (UNESCO 2017b; Rieckmann 2018):

- Systems thinking competency
- Anticipatory competency
- Normative competency
- Strategic competency
- Collaboration competency
- Critical thinking competency
- Self-awareness competency
- Integrated problem-solving competency

However, while competencies describe the capacity or disposition of acting, they do not necessarily imply that an individual will act in a certain way in a specific situation. Sustainability-oriented performance depends on the interplay of knowledge and skills, values and motivational drivers, and opportunities (Biberhofer et al. 2018). The interrelation of these dimensions influences personal behaviour (Figure 4.3).

ESD is directly related to the other cross-cutting issues. It enables people, for example,

- "to act in favour of people threatened by climate change", and "to promote climate protecting public policies" (UNESCO 2017b, p. 36);
- "to develop a vision of a reliable, sustainable energy production, supply and usage in their country", and "to apply and evaluate measures in order to increase energy efficiency and sufficiency in their personal sphere and to increase the share of renewable energy in their local energy mix" (UNESCO 2017b, p. 24);
- "to communicate the need for sustainable practices in production and consumption", and "to challenge cultural and societal orientations" (UNESCO 2017b, p. 34);
- "to reflect on their own gender identity and gender roles", and "to plan, implement, support and evaluate strategies

Figure 4.3: Key competencies and performance of sustainability citizens



Source: Rieckmann (2018).



for gender equality" (UNESCO 2017b, p. 20); and
 "to encourage others to decide and act in favour of promoting health and well-being for all", and "to include health promoting behaviours in their daily routines" (UNESCO 2017b, p. 16).

ESD is at the heart of teaching and learning and should not be seen as a complement to the existing curriculum. "Mainstreaming ESD requires integrating sustainability topics into the curricula, but also sustainability-related intended learning outcomes" (UNESCO 2017b, p. 49). Since sustainability competencies cannot be taught or conveyed, but can only be developed by the learners themselves, an action-oriented transformative pedagogy is required (Mindt and Rieckmann 2017; UNESCO 2017b; Rieckmann 2018). In addition to the formal education curricula, ESD should also be promoted by non-formal and informal education. Community engagement and local learning can also play an important role, especially for involving traditional and indigenous knowledge into the learning process.

During the United Nations Decade for Education for Sustainable Development (2005-2014) (DESD) significant progress was made around the world with implementing ESD in all educational sectors (e.g. McKeown 2015; Watson 2015). Monitoring and evaluation of the DESD has shown many good examples of integrating ESD in curricula. Reviews of official curriculum documents show that "many countries now include sustainability and/or environmental themes as one of the general goals of education" (UNESCO 2014, p. 30). Most progress has been made in developing curricula towards ESD in primary and secondary education. "Close to 40% of Member States indicate that their greatest achievement over the DESD has been the integration of ESD into formal curricula, with another fifth describing specific school projects as being their most important contributions to ESD" (UNESCO 2014, p. 82). There has also been good progress with the implementation of ESD in higher education (Karatzoglou 2013; Lozano et al. 2015). This is particularly the case in Europe, where there has been a stronger interest in the integration of sustainable development in higher education institutions than in other parts of the world (Lozano et al. 2015; Barth and Rieckmann 2016).

However, upscaling of ESD is still needed in order to include it as a core element in the structures of educational systems (Singer-Brodowski et al. 2018). The Global Action Programme on Education for Sustainable Development, which was launched in 2014 at the UNESCO World Conference on ESD in Aichi-Nagoya, Japan, has five priority areas:

- 1. advancing policy;
- 2. transforming learning and training environments;
- 3. building capacities of educators and trainers;
- 4. empowering and mobilizing youth; and
- 5. accelerating sustainable solutions at local level.

It strives to scale up ESD, building on the DESD (Hopkins 2015; Mickelsson, Kronlid and Lotz-Sisitka 2018). Of particular importance in this context is the increased integration of ESD into (pre-service and in-service) teacher education. "Efforts to prepare teachers to implement ESD have not advanced sufficiently. More work still needs to be done to reorient teacher education to approach ESD in its content and its teaching and learning methods" (UNESCO 2017b, p. 51). For achieving

this reorientation of teacher education towards sustainable development, it is necessary to form strategic institutional alliances among national, regional and local governments, non-governmental organizations, universities and other educational institutions involved in teacher education. Further challenges for scaling up ESD are:

- integrating ESD in policies, strategies and programmes;
- integrating ESD in curricula and textbooks;
- delivering ESD in the classroom and other learning settings;
- and changing the ways ESD learning outcomes and the quality of ESD programmes are assessed (UNESCO 2017b).

In order for all learners to benefit from ESD and to develop sustainability competencies, policies are needed that eliminate economic and gender barriers to access to education.

4.2.5 Urbanization

As explained in Section 2.3, urbanization is a major driver shaping the economy, the environment, the planet and human well-being worldwide. About 54 per cent of the world's population lives in urban areas that collectively generate more than 80 per cent of the world's gross domestic product (GDP) (United Nations Human Settlements Programme [UN-Habitat] 2011; UN-Habitat 2016a). By the year 2050, about 6.7 billion people – some 66 per cent of the world total population of 9.7 billion – are expected to be living in cities, adding 3.1 billion to cities' populations over the short span of about 40 years (United Nations 2018). While all world regions (except polar regions) will continue to urbanize, 90 per cent of future urban population growth is expected to occur in Africa and Asia (UN-Habitat 2014).





Cities are centres of innovation and historically they experience economies of scale with GDP increasing linearly with city population numbers (Bettencourt 2013). This capacity for innovation and wealth-generation, enabled by proximity and activity-intensity, is one of the features that attracts migrants to cities (International Organization for Migration [IOM] 2015), and will lead to an expansion of urban population by 2050 (Figure 4.4). However, the wealth of cities is not distributed equally across the globe, with only 600 cities contributing more than 62 per cent of the global GDP (UN-Habitat 2011).

There is also significant inequality within cities, with a staggering 2 to 3 billion people –35 to 50 per cent of the urban population in 2050 – expected to be living in informal settlements (UN-Habitat 2014; UN-Habitat-2016a: UN-Habitat 2016b). Urbanization is associated with lower fertility rates, longer life expectancy, and better access to basic physical infrastructure and social amenities such as education and health care. However, inequality, crime and social exclusion are becoming characteristics of many urban areas, where living conditions are deteriorating in relation to the rural origins of many migrants (United Nations 2014).

Cities face huge challenges regarding social inclusion and improved provisioning of basic physical services. Energy, water, buildings, transportation and communication, food, public spaces and waste management emerge as key factors that shape the effect of cities on people, the environment and the planet.

The magnitude, scale and scope of contemporary urbanization is now so large as to be affecting global resource flows and planetary cycles. Urbanization is affecting the entire planet, not solely the areas defined as urban. Through networks of trade, migration and infrastructure, cities are influencing the natural environment well beyond their administrative

Figure 4.4: World urbanization trends 9.7 billion 6.5 billion 6.7 billion 3.6 billion 2-3 billion 0.9 billion 2010 2050 2050 2010 2050 Informal urban World Urban population population population

Source: Own elaboration based on (UN-Habitat 2014; UN-Habitat 2016a; UN-Habitat 2016b; United Nations 2018)

boundaries (Wiggington et al. 2016). For example, although directly occupying only 3 per cent of the world's land area, energy supply to cities contributes more than 70 per cent of the world's energy-related carbon emissions (Seto et al. 2014). Direct water supply to cities puts pressure on 42 per cent of the world's watersheds (McDonald et al. 2014). In addition, water embodied in food supplied to cities exceeds direct water requirements in urban areas by more than a factor of ten (Ramaswami et al. 2017).

Urban footprints that represent both the bounded and transboundary ramifications that cities have on natural resources and the environment are essential to characterize the consequences of different urban activities, such as household consumption, production and community-wide infrastructure provisioning, and to chart pathways towards a sustainable future. In some regions, urban areas are de-densifying: urban population growth at declining densities leads to urban land expansion, which, in ecologically sensitive regions, can cause habitat fragmentation and contribute to large-scale biodiversity loss (Seto, Guneralp and Hutyra 2012).

Cities also face management and technological transformative opportunities. Around 60 per cent of the urban area required to accommodate the urban population of 2050 is yet to be built (Secretariat of the Convention on Biological Diversity [SCBD] 2012). Once built, it will last for at least the next 40 years. The bases of urban structures (e.g. street networks, blocks) "can affect and lock in energy demand for long time periods" (Seto et al. 2016).

At the same time, existing cities in advanced economies are repairing or replacing ageing infrastructures. Several infrastructural innovations are on the horizon in cities of both developed and developing countries that can enhance equity, resource efficiency and environmental sustainability. These innovations include new strategies for shared mobility, in situ slum rehabilitation, a One-Water approach to urban water management, urban-industrial symbiosis based on sustainable production and consumption through a circular economy, electric and autonomous vehicles for mass transit and private trips, and distributed renewable energy to achieve a decarbonized and resilient grid. Cities around the world are experimenting with infrastructure involving technology, human behaviour, financing and novel governance arrangements. This provides a historic opportunity and the imperative to build inclusive and sustainable infrastructure (UNEP 2013a). Successful urbanization relies on human as well as infrastructural assets.

Urban areas will continue to act as generators of economic growth and, through fertility and migration, they will continue growing in population and size. This can result in increased impacts of cities, but also in potential decreases in impacts per unit of production and per capita. As stated in the Section 2.3 of this report, there are clear challenges and opportunities that urgently need to be understood and addressed. These are related as much to governance as to technology, as is highlighted in Part B of this report (UNEP 2017).

4.3 Changing environments

4.3.1 Climate change

As explained in Section 2.7, climate change is driven by modifications in atmospheric composition due to land-use change, primarily deforestation, and to greenhouse gas (GHG) emissions, such as CO_2 emitted through fossil fuel burning and methane released from agriculture and other sources, as well as the emissions of aerosol particles (Vaughan et al. 2013). The evidence of current global climate change is unequivocal (Vaughan et al. 2013).

Eight of the ten warmest years on record have occurred within the past decade (United States National Oceanic and Atmospheric Administration [NOAA] 2018). Within this period, 2016 was the warmest year in the history of instrumental observation (NOAA 2017), and 2017 was the warmest year without an El Niño influence (NOAA 2018). As a result, global warming has reached approximately 1.0±0.2°C above the preindustrial level (**Figure 4.5**, Haustein *et al.* 2017; Yin *et al.* 2017).

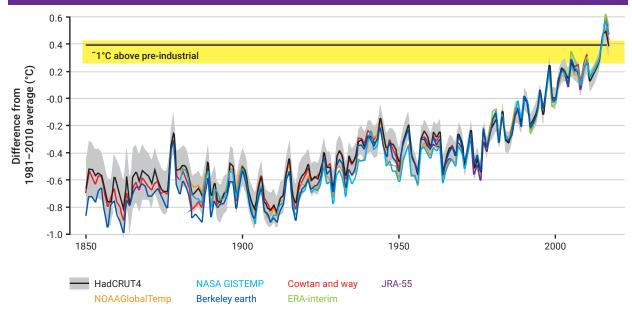
The current GHG emission rate, if it persists, will result in continuation of the current rate of global temperature increase of $\sim\!0.2^{\circ}\mathrm{C}$ per decade (e.g. Haustein et~al.~2017), crossing the $1.5^{\circ}\mathrm{C}$ Paris Agreement target by the 2040s (Leach et~al.~2018). While not unattainable, the goal of limiting warming to $1.5^{\circ}\mathrm{C}$ requires transformational changes leading to radical reduction of GHG emissions and expedited transition to carbon neutrality (Schellnhuber, Rahmstorf and Winkelmann 2016), that requires balancing of remaining anthropogenic CO_2 emissions with anthropogenic CO_2 removals.

Climate change modifies the water cycle by altering precipitation patterns and seasons. In general, dry areas are becoming drier, and wet areas are becoming wetter (Trenberth 2011;

Intergovernmental Panel on Climate Change [IPCC] 2014; Feng and Zhang 2015), but numerous exceptions exist. Additionally, the increased water-holding capacity of warmer air leads to more extreme rainstorms that arrive less frequently (Trenberth 2011). Higher temperatures increase evapotranspiration rates and shift precipitation from snow to rain. A warmer atmosphere also governs the growth, melt and discharge of glaciers (Bliss, Hock and Radić 2014). These hydrological modifications determine river flows and the risks of early spring flooding and summer drought (Seneviratne et al. 2012; Cook et al. 2014; Kundzewicz et al. 2014). Changes in flow patterns alter water availability and, at the same time, higher temperatures increase demands from and competition among agricultural, industrial and domestic users (Hanjra and Qureshi 2010; Jiménez-Cisneros et al. 2014).

Oceans play an important role in climate regulation, having stored 93 per cent of the additional heat absorbed by the earth system since 1955. During that period, land has taken up 3 per cent of the heat absorbed, ice another 3 per cent, and the atmosphere only 1 per cent (IPCC 2013; Levitus et al. 2012). Heat-induced expansion of ocean water contributes to the observed sea level rise that has been accelerating over the past two decades; this trend will continue into the future even if the warming is limited to 1.5°C (Schewe, Levermann and Meinshausen 2011). Higher sea levels increase risks from storm surges for vulnerable small islands, coastal communities and exposed infrastructure. Oceans also absorb CO₂ from the atmosphere. Estimates suggest that, of all the CO2 released to the atmosphere from human activities since the beginning of the industrial era, approximately 40 per cent has been absorbed by oceans (IPCC 2013; Khatiwala et al. 2013), resulting in a reduction of seawater pH (acidification), referred to as 'the other CO₂ problem' (Caldeira and Wickett 2003; Doney et al. 2009). This ocean acidification combines with warmer water temperatures and de-oxygenation processes to alter ocean

Figure 4.5: Global annual average temperature anomalies (relative to the long-term average for 1981-2010). Labelling designates different data sets; for explanation refer to the source



Source: United Kingdom Government Met Office (2018)



ecosystems (Achterberg 2014), most visibly as coral bleaching (see Chapter 7) when symbiotic algae are expelled from the reefs, reducing or ending their productivity (Fabry et al. 2008).

Estimates suggest that approximately 20 per cent of fossil-fuel CO₂ emissions are absorbed by land ecosystems (Arneth et al. 2017). Increased concentrations of CO₂ in the atmosphere may eventually benefit some C₃ crops¹, a category that includes wheat and beans, through carbon fertilization (McGrath and Lobell 2013). Warmer temperatures could bring yield gains in high-latitude regions, if soil and precipitation characteristics are suitable (IPCC 2014). Seventy per cent of global agriculture is rain-fed, and shifting rainfall patterns may benefit certain regions, but higher temperatures generally cause water stress that limits yields (Lobell, Schlenker and Costa-Roberts 2011; Challinor et al. 2014). Despite potential local yield increase, at a global level, yields are expected to suffer due to elevated risks from droughts and heat stress (Schlenker and Roberts 2009; Lobell and Gourdji 2012; Jiménez-Cisneros et al. 2014; Porter et al. 2014). Additionally, climate change, together with direct effects of rising atmospheric CO₂ concentration, has also been demonstrated to benefit invasive plant species (Ziska and Dukes eds. 2014).

Climate change also affects forest productivity, including increased stress from droughts, wildfires, insects, pathogens and windstorms (Williams et al. 2013; IPCC 2014). However, the influence of carbon fertilization on forest productivity is not well understood given the complexity of contributing factors (Norby et al. 2016). In combination with other human pressures, such as habitat destruction, climate change affects biodiversity at genetic, species and ecosystem levels. Seasonal changes can disrupt the timing of gestation, birth, hibernation, resource availability and optimal productivity. Species that are able are shifting their ranges, patterns and interactions on land, in fresh water and in oceans (IPCC 2014). There are possible shifts in infectious disease distributions in flora, fauna and humans (Lafferty 2009).

The shifts in weather patterns and extreme events, such as heat waves and droughts, and environmental disruptions, including crop failures, result in greater risks to human health and survival, especially among the poor and most vulnerable groups (Smith et al. 2014b). Climate change is also affecting the toxicity, environmental fate and behaviour of chemical toxicants by modifying physical, chemical and biological drivers of partitioning between the atmosphere, water, soil/sediment and biota, wet/dry deposition, and reaction rates with a potential of adverse impacts on biodiversity and human health (Noyes et al. 2009). Recent studies have examined the link between climate change and poverty in developing countries. In general, rural households in developing countries depend on crops, forest extraction and other income sources for their livelihoods, which tend to be extremely sensitive to climate change (Wunder, Noack and Angelsen 2018). The poor are more exposed to extreme climate conditions and experience greater rainfall fluctuations, while the poorest in dry regions experience the greatest forest loss (Angelsen and Dokken 2018). Poor people are often disproportionately exposed to droughts and floods, particularly in urban areas, and in many countries in Africa (Winsemius et al. 2018). Poorer households

The plants that utilize C3 photosynthesis (85% of all plants) have disadvantage in hot, dry conditions. C3 crops include wheat, rice, soybeans, and many others.



tend to be located in hotter locations within hot countries, and poorer individuals are more likely to work in occupations with greater exposure to increased temperatures across and within countries (Park et al. 2018). It is expected that by the end of the century global labour productivity may be reduced by 40 per cent (Dunne, Stouffer and John 2013).

The climate continues to change and the impacts on the natural and human system are increasingly recognized. Social responses such as population migration and displacement exacerbate health risks and threats to geopolitical stability (Adger *et al.* 2014); these risks increase with continuing warming beyond 1.5°C as detailed in chapters 3 and 5 of the IPCC 1.5°C report (IPCC 2018). Limiting the observed warming trend to 1.5°C requires transformational changes in policies, technologies and societal goals.

4.3.2 Polar regions and mountains

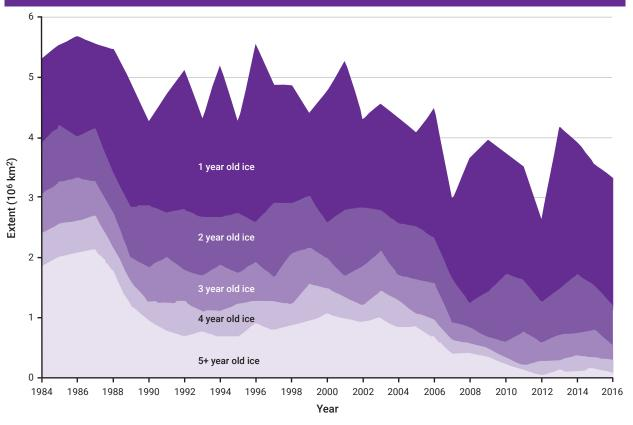
Covering approximately 20 per cent of the Earth's surface and containing the ice sheets of Greenland and Antarctica, the polar regions play a significant role in the global climate system. Land and sea ice not only regulate the energy balance of the climate system due to their high albedo, or reflectivity, but also store a record of climate information. In addition to their role as engines of global climate processes, the Arctic and Antarctic act as bellwethers of climate change because warming is amplified at their high latitudes (Taylor et al. 2013). Warming is also amplified at high altitudes, so mountain regions can be included in this discussion as a 'third pole' (Pepin et al. 2015).

Amplified warming affects all components of the polar climate system. Arctic Sea ice is shrinking in area and volume (Figure 4.6). Permafrost is thawing resulting in a release of greenhouse gases, including CO₂, and snow cover extent is decreasing. Ice sheets and mountain glaciers continue to lose mass, contributing significantly to sea level rise that threatens coastal regions at every latitude (Vaughan et al. 2013). These transformations have consequences for polar and highaltitude ecosystems and for the people who live there. Shifting environmental and socioeconomic conditions in the Arctic in particular are delivering consequences to environments and populations further south through teleconnections within the climate system (Francis, Vavrus and Cohen 2017) and through close geopolitical connections. In fact, polar regions are gaining politico-strategic importance. The Arctic has already been subjected to resource extraction and exploitation, from hydrocarbons to diamonds (Dodds 2010; Ruel 2011), and the Antarctic is becoming an area of strategic interest for countries looking at potential resource extraction in the future. At the same time, the Arctic and particularly the Antarctic, which has a treaty devoting the continent to peace and scientific cooperation, are regions of peaceful international coordination and enhanced environmental cooperation, exhibiting governance systems that can be exemplars for environmental protection in other regions.

The ecosystem services of the polar regions that relate to global climate regulation are further enhanced by the formation of super-dense Antarctic bottom water, and to a lesser extent of North Atlantic deep water, which are significant contributors to the thermohaline circulation. The cooler ocean waters of higher latitudes, especially the Southern Ocean, also represent important carbon sinks and areas of high marine productivity.

Figure 4.6: Arctic sea ice age and extent





Source: United States National Snow and Ice Data Center (2017).

They play a significant role in food production in the high latitudes and require careful management through agencies such as the North Atlantic Fisheries Organization and the Commission for the Conservation of Antarctic Marine Living Resources. Some high-latitude fisheries have been significantly affected by fishing activities in the last century as highlighted in the collapse of the Atlantic cod fishery (Villasante et al. 2011).

More than 70 per cent of the planet's fresh water is locked up in ice in the polar regions. If released, the water stored in the Greenland Ice Sheet would result in a 7.4 metre rise in sea level, the water in the Antarctic Ice Sheet would result in a 58.3 metre rise, and the water stored in all mountain glaciers would yield a 0.4 metre rise (Vaughan *et al.* 2013). In a scenario limiting temperature increase to below 2°C, the world would still see a mean rise of global sea levels by 0.4 to 0.6 metres. A business-as-usual scenario produces an average sea level rise of 0.7 to 1.2 metres by the end of the 21st century (Horton *et al.* 2014). As the latest IPCC report and multiple independent scientific studies indicate, mountain glaciers and polar ice sheets are already losing mass and are contributing on average the equivalent of 1.85 mm of sea level rise per year (Bamber *et al.* 2018).

As more fresh water is transported to the ocean from seasonal permafrost thaw, iceberg calving, glacier and ice sheet melt, and other fluvial discharge, the increase of silt, carbon and other nutrients will affect the polar regions'

primary productivity in the marine food chain. The source and quality of food for higher organisms will shift, with much less primary productivity originating from ice-related algae, so that species at higher trophic levels, such as krill and fish, will be challenged (Alsos et al. 2016; Frey et al. 2016). This, combined with invasive species shifting into newly tolerable conditions and their potential threats, requires humans to adapt to new economic and cultural livelihoods and may result in conflicts, especially with regard to resource use, governance, cultural concerns and marine protected areas (Conservation of Arctic Flora and Fauna [CAFF] and Protection of the Arctic Marine Environment [PAME] 2017). Nearly all of the world's glaciers are losing mass and some will vanish in the coming decades (Kaltenborn, Nellemann and Vistnes eds. 2010; Vaughan et al. 2013). More than a billion people rely on mountain glaciers for water, with the majority of these people living in Asia, which has around 100,000 km² of glaciers (Yao et al. 2012). Over 200 million people rely on water from the Hindu Kush Himalayan mountains with hundreds of millions more people downstream who are affected by reduced reliability of local water sources and increased hazards, including glacial lake outburst floods. Run-off is expected to decrease until 2050 in the Ganges, Brahmaputra and Mekong basins. At the same time, the Hindu Kush Himalaya region can expect higher variability in water flows and more water in pre-monsoon months leading to more floods and droughts. The Andes are already experiencing less run-off. Changes in temperature and precipitation will affect agriculture, water resources and health (Shrestha et al. eds. 2015).



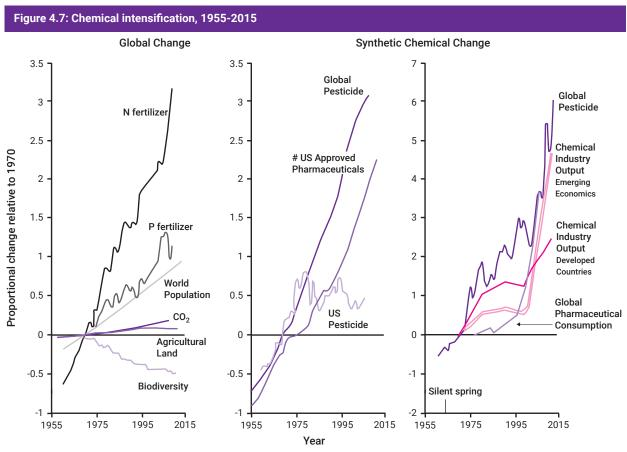
Further adjustment to new realities will warrant responses to increasing levels of contaminants that have been transported long distances and accumulate in the polar regions. Despite few local industrial sources, persistent environmental contaminants were detected decades ago in these remote locations and pose significant threats to local people and environments through polar food chains (Andrew 2014). Sea-ice melting will result in air-water exchange of persistent organic pollutants in areas of the Arctic that are no longer covered with ice. Likewise, melting of polar and alpine glaciers, ice sheets and shelves, and permafrost will also release persistent organic pollutants and mercury, enabling further air-soil exchange of these pernicious compounds (Arctic Monitoring and Assessment Programme [AMAP] 2015; Sun et al. 2017). Due to new regulations, the levels of many persistent organic pollutants are now declining, but new chemicals are a cause for increased concern, such as organophosphate-based flame retardants, phthalates, some siloxanes, and some currently used pesticides (AMAP 2017). Equally, microplastics have now been detected in all of the world's oceans (Thompson et al. 2004; Browne et al. 2011), including in deep-sea sediments (Barnes, Walters and Gonçalves 2010) and even in Arctic sea ice (Thompson et al. 2004; Browne et al. 2011; Ivar do Sul and Costa 2014; Obbard et al. 2014; Isobe et al. 2017; Waller et al. 2017). More research is needed to trace the distribution and impact of microplastics in the Antarctic, but their existence in the Southern Ocean (Isobe et al. 2017; Waller et al. 2017) and in the Ross Sea (Cincinelli et al. 2017) has already been confirmed.

Those who live at high latitudes and in mountain regions are vulnerable to the compounding effects of air pollution, and-use changes and other factors, as well as the threats from climate change. However, people in these areas, especially the indigenous peoples who have inhabited the Arctic and mountain regions for millennia, have a rich knowledge about their environment that provides crucial insights for effective adaptation strategies (Magga et al. eds. 2009; Nakashima et al. 2012).

4.3.3 Chemicals

Modern societies produce and inhabit the most chemical-intensive environment humans have ever experienced – today, it is estimated that there are more than 100,000 chemicals on the market of modern society (European Chemicals Agency [ECHA] 2018) – and now chemical pollution is considered a global threat (Barrows, Cathey and Petersen 2018). Common categories of chemicals include pharmaceutical and veterinary chemicals, pesticides, antibiotics, flame-retardants, plasticizers and nanomaterials (Tijani et al. 2016). Even the more familiar chemicals, used for generations in agriculture and industry, are now used so intensively and in such concentrations as to require responsible monitoring and evaluation programmes (Figure 4.7) (Bernhardt, Rossi and Gessner 2017).

Global chemical pollution has been raised as a problem that needs urgent action: calls for more active involvement of governments and industry and for more research are included



Source: Bernhardt, Rossi and Gessner (2017).



in all relevant studies and the existence of the problem is admitted in global change assessments and clarion calls (UNEP 2012; Stehle and Schulz 2015; Bernhardt, Rossi and Gessner 2017). However, the assimilative capacities for chemical burdens are largely categorized as undetermined and then ignored, even in efforts to inspire concern about planetary environmental issues (Diamond et al. 2015; Steffen et al. 2015). The global dimension of chemical pollution manifests as these substances spread to the most remote environments on the planet, including the polar regions (Andrew 2014), high mountain peaks (Ferrario, Finizio and Villa 2017) and the deepest oceans: persistent organic pollutants were detected in fauna found at more than 10,000 metres depth in the Pacific Ocean's Mariana Trench (Jamieson et al. 2017). However, there are currently ongoing efforts in developed countries to carry out regular monitoring programmes to mitigate the impact of chemicals, especially pesticides, on human and environmental health (Brouwer 2018).

Some chemicals that are persistent, toxic and bioaccumulating, and may travel long distances, are listed under international conventions, such as the Stockholm Convention (persistent organic pollutants) and Minimata Convention (mercury), but scientific evidence shows that more chemicals regularly made available for commercial use display the same properties as the regulated persistent organic pollutants (Strempel *et al.* 2012). Countless new chemicals, as well as old chemicals that were not well understood, are not regulated at all even though they are suspected of causing adverse effects (Petrie, Barden and Kasprzyk-Hordern 2015; Ferrario, Finizio and Villa 2017).

Pharmaceuticals are commonly mishandled 'from cradle to grave' with over 200 different substances reported in river waters globally (Petrie, Barden and Kasprzyk-Hordern 2015). Antibiotic-resistant bacteria have evolved and spread due to mismanagement of antibacterial drugs (Marti, Variatza and Balcazar 2014; Grenni, Ancona and Caracciolo 2017). Recent research indicates that the development of antimicrobial resistance in pathogens is accelerated and achieved at lower exposure concentrations, in the presence of heavy metals and other contaminants that are commonly found in the same contaminated reservoirs (The Lancet Planetary Health 2018). The presence of such contaminants in the natural environment results from the discharge of wastewater from treatment plants that are unequipped to effectively remove these dangerous compounds (Petrie, Barden and Kasprzyk-Hordern 2015) and from mismanagement of their use for agricultural production, particularly in livestock (Hamscher and Bachour 2018).

The effects of some endocrine-disrupting chemicals are of particular concern because of potential multigenerational effects on the health of humans and wildlife (Gore et al. 2015). Endocrine activity or disruption has been associated with a wide variety of compounds, including some persistent organic pollutants (Kabir, Rahman and Rahman 2015) and industrial chemicals (UNEP and WHO 2013). They are present in many pesticides that are designed to interfere with the life cycles of organisms and are highly valued for those abilities (Gore et al. 2015). Endocrine disruption potential has also been attributed to certain chemicals present in manufactured plastics (Schug et al. 2016).

Products used in everyday life may contain toxic compounds that interfere with human and environmental health, spanning cosmetics, plastic containers, and household cleaners and pesticides. Addressing the issue of chemicals in products may offer new opportunities in terms of innovation through green and sustainable chemistry efforts and could represent a valuable opportunity to improve sustainable consumption and production patterns and life cycle thinking. Application of the circular economy model to chemical production and consumption could establish some measure of control from the extraction of primary materials, through the design, formulation, production, use and final disposal of the substances and products that people use (Roschangar, Sheldon and Senanayake 2015). Chemicals in everyday products, as well as endocrine disruptors and nanomaterials, have been identified as emerging policy areas under the Strategic Approach to International Chemicals Management (SAICM) (UNEP 2013b). Highly hazardous pesticides, used in agricultural practices in developing countries, are another issue addressed by SAICM: alternative approaches rely on agroecological practices to promote substitution of hazardous pesticides by pest management approaches and products that pose less risk (FAO and WHO 2016), as well as demand reduction and non-chemical alternatives.

Nanotechnology, by decreasing the particle size of materials and increasing its reactivity, may give a material some interesting properties, but these may be toxic (Schulte *et al.* 2016). There remain a number of questions about the toxicity of nanoparticles to humans and the environment, but comparison of nanomaterials of certain size and shape with asbestos indicates similar toxicological potential (Nagai and Toyokuni 2012; Allegri *et al.* 2016).

Even those substances considered under control in some regions may be distributed in developing countries with no guidance on health and safety issues and proper use. The Global Chemical Outlook (UNEP 2013b; UNEP 2013c) estimates total health-related pesticide costs – the costs of inaction – for agricultural smallholders in sub-Saharan Africa from 2015 to 2020 at US\$90 billion, assuming a continued scenario of inadequate capacity for pesticide management.

Further studies evaluating the combined effects of chemical mixtures are critical, in addition to understanding the cumulative effects of chemicals over time. Equally, more information is needed on causal linkages between exposures to certain chemicals and related health effects (The Lancet Planetary Health 2018). Promoting safer and sustainable alternatives to chemicals, especially biodegradable replacements for plastics, and sound cradle-to-cradle chemicals management is essential. Institutions and instruments are available and coordination through United Nations agencies is an objective of SAICM. The costs of inaction to global society is high if measures are not taken to detoxify the environment and to create a safechemical future in coming decades (UNEP 2013c).





4.3.4 Waste and wastewater

The Global Waste Management Outlook (UNEP 2015) estimates the total 'urban' waste generation, including municipal solid waste, commercial and industrial waste, and construction and demolition waste, at around 7-10 billion tons per year. Waste generation rates are stabilizing in developed regions. However, Asia and Africa are expected to contribute significant amounts to global waste generation over the next century (UNEP 2015).

GEO-6 highlights key global waste management challenges consistent across the regional assessments prepared for it and prioritized in the Global Waste Management Outlook (UNEP 2015). These include food waste, marine litter, waste trafficking and crime, and the growing disparity in waste management between developed and developing countries.

Approximately one-third of the food produced for human consumption is wasted or lost annually, at a financial cost of US\$750 billion to US\$1 trillion (FAO 2013; FAO 2015; UNEP 2015). This wasted food could feed over 2 billion people, more than twice the number of undernourished people estimated globally (FAO 2013). Food losses and waste result in unnecessary greenhouse gas emissions, estimated at 3.3 gigatons of $\rm CO_2$ equivalent in 2007, or around 9 per cent of total global GHG emissions that year (UNEP 2015). This estimate does not take into account GHG emissions as a result of land-use changes. Considering land-use changes, GHG emissions from food waste would be 25-40 per cent higher. Even without counting land-use change, if food losses and waste all occurred in one country, it would rank as the third largest country in the world in terms of $\rm CO_2$ emissions (FAO 2013).

With increasing global demand for resources, the waste market has become a viable economic sector, estimated at US\$ 410 billion a year, from collection to recycling. In a context of increasing costs for the safe disposal of hazardous waste, weak environmental regulations and enforcement, and increasing resource scarcity, this market creates opportunities for waste trafficking and illegal activities. This is evident in large quantities of often hazardous waste being unlawfully

Figure 4.8: Global illegal waste traffic

exported to developing countries, with the potential to cause significant, and displaced, impacts (Figure 4.8) (Rucevska et al. 2015). The illegal trafficking of end-of-life electrical and electronic equipment has become an issue of global concern (UNEP 2015; UNEP 2016b).



Estatis frage
and shall

South and
Last
Last
And

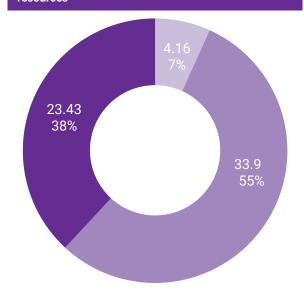
Source: Pravettoni (2015).

90 Setting the Stage

Developed countries have advanced their waste management systems to the point where they can consider strategies for integrating new and complex waste types; driving sustainable consumption and production; moving towards near zero waste schemes and a circular economy; and the adoption of emerging and potentially disruptive technologies on waste management. Developing countries are still grappling with basic waste management challenges, including uncontrolled dumping, open burning and inadequate access to waste services. Globally, 3 billion people lack access to controlled waste disposal facilities, according to United Nations estimates, with the potential to cause significant environmental, social and economic impacts from poor waste management (UNEP 2015). In the first seven months of 2016, an estimated 750 people died due to poor waste management at dumpsites (International Solid Waste Association [ISWA] 2016). In early 2017, some 115 people were killed in a waste landslide in Addis Ababa, Ethiopia (Gardner 2017) and 16 people were killed in the collapse of the Hulene Garbage Landfill in February 2018 in Maputo, Mozambique. A high percentage of the fatalities were women. Such dumpsites in developing countries are often home to millions of informal waste pickers (ISWA 2016; Duan, Li and Liu 2017). While developed countries chase the ideals of reduced waste, a circular economy and greater resource efficiency, developing countries must not be left behind.

Any circular economy plan incorporates wastewater in its design. This includes human sewage, industrial effluent and both agricultural and urban run-off (Mateo-Sagasta et al. 2013). Agriculture is the main contributor, accounting for 79 per cent of wastewater produced in arid West Asia, where it is discharged straight into the environment (Figure 4.9)

Figure 4.9: West Asia non-conventional annual water resources



Produced Desalinated Water (PDW)

Produced Agricultural Drainage (PAD)

Produced Municipal and Industrial Wastewater (PMIW)

Source: Abuzeid et al. (2014).

(AbuZeid and Elrawady 2014). It is estimated that in 2015, 68 per cent of the global population used at least some form of basic sanitation services (WHO and UNICEF 2017). However, 34 per cent of rural and only 26 per cent of urban sanitation and wastewater services actually prevent human contact with excreta along the entire sanitation chain in an effective manner (United Nations World Water Assessment Programme [WWAP] 2017). Moreover, 80 per cent of all wastewater produced globally is discharged into the environment without any treatment - wastewater contaminated with human faecal matter as well as all the pharmaceuticals and endocrine disruptors that are newly threatening human health and ecosystems (WWAP 2017). Although wastewater is a considerable resource for water and nutrients, it presents risks for public health and environmental integrity if not managed properly. Significant disease outbreaks and associated mortality (Saxena, Kaushik and Krishna Mohan 2015; Prüss-Ustün et al. 2016), eutrophication (Lewandowski et al. 2015) and soil salinization in arid lands (Qadir et al. 2014) are reported as main challenges associated with poorly managed wastewater.

4.4 Resources and materials

4.4.1 Resource use

Sustainable resource use requires sound management of renewable resources and aims to recycle non-renewable resources, leading to the concept of a circular economy in which a waste, the by-product of a process, becomes a raw material for another process. In a circular economy, efficient use of resources across their entire life cycle is critical: from extraction to manufacturing, through consumption and use, to recycling and reuse (Ellen MacArthur Foundation 2012; European Commission 2015).

From the 20th century, resource exploitation has grown considerably, especially of metals, such as iron and copper, and of minerals, such as sand and limestone for cement. Fossil fuel exploration and extraction, and its consumption, exemplify modern society's great advances, according to one narrative. However, fossil fuel exploitation has also created great challenges. The momentum of consumption has led to ever increasing scales of resource exploitation, leading to concerns over the cumulative and global consequences of such activities, as well as over local damage (Rockström et al. 2009).





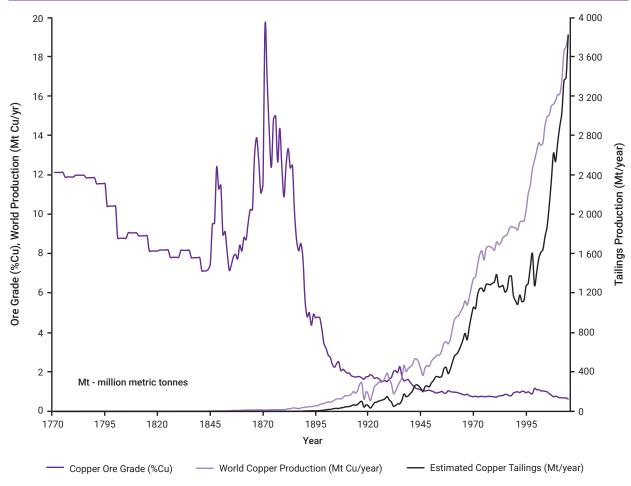
Traditionally, the discovery of new and accessible deposits of non-renewable resources has kept pace with or even outpaced growing extraction, so concern over the depletion of such resources would not be considered highly important (Mudd, Weng and Jowitt 2013; Mudd and Jowitt 2014; Weng et al. 2015; Mudd and Jowitt 2017). However, as a measure of their quality, the grades of most mined ores are in gradual decline, meaning that the most easily and economically refined ores have already been exploited (Ruth 1995; Mudd 2010). Larger amounts of lower grade ore have to be extracted and processed to meet global demands, as can be shown by tracking exploitation of copper ore deposits (Figure 4.10).

When declining ore grades are combined with the larger project scales needed to extract enough ore to supply market demand, greater risks threaten the natural environment. More land is cleared, or simply removed and shipped away, as mountain-top removal illustrates. Larger volumes of mine waste accumulate, with heavy metals and reactive agents recombining into noxious compounds. Water pollution risks, especially from acid and metalliferous drainage, increase. Threats to biodiversity become more complex. Energy demand intensifies, along with associated greenhouse gas emissions (Norgate and Haque 2010). To meet global demands in 2014, the global metals

and mining industry produced around 90 billion tons of mine waste, excluding construction materials (Mudd and Jowitt 2016). This massive mining scale requires an acute focus on environmental assessment, monitoring and management for primary resource extraction (Hudson-Edwards 2016; Mudd and Jewitt 2016). Currently, much of the mine waste is stored, exposed to changing environmental and management conditions. The 2015 Samarco tailings dam failure in Brazil, among other events, demonstrated how long-term storage strategies are not solutions (Philips 2016; Roche, Thygesen and Baker 2017).

Some mined resources are widely distributed around the world, including sand, gold, copper and lead-zinc; other resources, such as nickel, rare earth elements and phosphorous, are concentrated in a small number of countries. Given the fundamental contribution of mineral resources to modern social systems, technologies and infrastructure, these materials need to be assessed for their role in modern society. This analytical approach is known as criticality – examination of the potential implications of supply disruption, resource substitution, recyclability and environmental impacts (Graedel et al. 2015) For example, many metals such as iron, copper, gold and lead are recyclable. Other minerals, such

Figure 4.10: Example of ore grade decline over time for copper mining, showing world annual copper production and estimated tailings generated annually



Source: Ruth (1995); Crowson (2012); Mudd, Weng and Jowitt (2013); Mudd and Jowitt (2016).



as phosphorous, are dispersed in soils and water bodies, ultimately washing away and being effectively lost to any further use. That kind of material dissipation raises alarms over the eventual depletion of the essential resource (Ciacci et al. 2015; Nassar, Graedel and Harper 2015).

In contrast, when a metal is recycled, the environmental risks are typically much lower. For instance, fabricating a product from recycled aluminium uses one-twentieth of the energy than production from primary aluminium does. For the circular economy, this means that recycling should lead to reduced environmental pressures and risks, mainly due to lower energy and raw material needs (Wernick et al. 1996; Wernick and Ausubel 1997; Balke et al. 2017). The focus of a circular economy concentrates on sound product or infrastructure design, as well as on the systems in place to monitor resource use, waste and environmental repercussions (Ghisellini, Cialani and Ulgiati 2016). Other strategies may include variations of upcycling or recycling: refuse, rethink, reduce, reuse, repair, refurbish, remanufacture and repurpose. Here, environmental and sustainability education is crucial.

An important issue arising from resource use is that the environmental and social costs are typically greatest during extraction when land is cleared, or populations displaced, while the greatest benefits accrue at the other end of the supply chain. To fully appreciate the cost-benefit ratio and the actual value of a product, it is important to consider the environmental consequences of global trade in resources, including the repercussions for local communities in areas of resource extraction. Interest is growing in tracing the origins and added values of supplied resources through sustainable supply chain management. This traceability supports action on issues such as conflict minerals, chemical and pharmaceutical waste, food contamination and illegal trade in endangered species (Mundy and Sant 2015; Paunescu, Stark and Grass 2016; Tijani et al. 2016; Sauer and Seuring 2017). The availability and distribution of this type of information defines a connection between supplier and consumer and encourages more sustainable resource use choices. Recent research indicates, however, that humanity has overshot the safe operating space for certain planetary systems, specifically climate change, the rate of biodiversity loss and the biogeochemical flow of the nitrogen cycle (Rockström et al. 2009; Steffen et al. 2015). Some updated analyses would add phosphorus to that overshoot list (Carpenter and Bennett 2011; Cordell and Neset 2014).

The pressures upon our planet have therefore brought global society to a decisive crossroads: the continuation of a conventional process model to 'extract-make-use-discard' through a linear economy or the transformation into a circular economy with society focused on the entire life cycle of resource use and management. Some thinkers consider that it may already be too late (Urry 2010; Scheffer 2016). Others suggest the transition from a linear economy with wasteful resource management to a circular economy with sustainable resource management can be accomplished but requires new concepts of de-growth and a post-capitalistic economic vision (Jackson and Senker 2011; Kosoy et al. 2012; Krausmann et al. 2017).

The transition to a circular economy will provide many opportunities for technology innovation and deployment that also present many new business prospects. At heart, a circular economy will require sound policies for resource accounting

and waste management that create the demand for recycled resources and deliver a resource efficient and sustainable economy (Ghisellini, Cialani and Ulgiati 2016; Balke et al. 2017). Resource use is also intimately connected to energy technologies and policies, such as the materials required for various renewable energy technologies, highlighting the need to consider the links among material resources, energy and environmental outcomes (Akenji et al. 2016; McLellan 2017).

All 17 of the Sustainable Development Goals involve competition for natural resources, with many requiring efficient and sustainable use of resources and minimizing associated impacts – especially the metals considered critical for renewable energy and, consequently, for progress on climate change solutions (Arrobas *et al.* 2017; International Resource Panel 2017).

4.4.2 Energy

By 2015, global energy consumption reached around 13.5 billion tons of oil equivalent (International Energy Agency [IEA] 2018). That is expected to increase to around 19 billion tons by 2040 (IEA 2016). Much of this increase is attributed to consumption expected in developing economies that currently depend largely on fossil-based energy sources. This makes accelerated efficiency a crucial strategy to mitigate energy-related impacts. At the same time, nearly 1.2 billion people remain without access to electricity and 2.7 billion still resort to traditional fuels for cooking and heat, facing exposure to concentrated indoor air pollution (IEA 2016). Improved access to modern energy services is not only closely connected to all Sustainable Development Goals and indicators, including food security, health and quality education, but shifting to clean and efficient forms of energy also empowers women and other marginalised groups responsible for the collection and burning of primitive solid fuels (World Energy Council 2016).

Energy demand also leads to competition for water, land and even atmospheric limits; to inequitable distribution of these and other sets of natural capital, such as mineral resources and access to sensitive ecosystems; and to processes involving different approaches that often cause disputes and conflicts at several levels and magnitudes (Rodriguez et al. 2013; Jägerskog et al. 2014; McLellan 2017).

The competition between biofuels and food re-emphasizes the need to understand the nexus of energy, food, water and land use (see Chapter 8). Popp et al. (2014) discuss the impact of biofuel production on food supply, environmental health and land requirements, and highlight the need for integrated policies to manage the various components of the energy, food, water and land-use nexus.

The rise in water demand, while usable water reserves decline, accentuates the need to examine water-energy linkages against the backdrop of growing energy demand. Jägerskog et al. (2014) discuss the energy and environmental trade-offs related to hydropower. Rodriguez et al. (2013) also provide an overview of water requirements for generating power, particularly in the case of thermal power plants. Copeland and Carter (2017) address the energy requirement for delivering water to end users and for the disposal of wastewater in the United States of America.





At the global scale, greenhouse gas emissions amounted to 33 gigatons of ${\rm CO}_2$ equivalent in 2014 and may reach 38 gigatons in 2040, due mostly to the burning of fossil fuels (IEA 2015). Historical data demonstrate trends in decoupling through decarbonization and improved efficiency, but the current trend still indicates a global temperature increase beyond the 2°C threshold target of the Paris Agreement (**Figure 4.11**) (IEA 2015; United Nations 2015b; IEA 2016). This likely overshoot warrants bolder action.

The economics of transition to low-carbon energy sources have been greatly assisted by a dramatic reduction in the cost of renewables, especially wind and solar photovoltaic systems. Solar photovoltaic systems experienced a price decline of 23 per cent for each cumulative doubling of production over the last 35 years. In many cases these costs are now lower than those of conventional fossil fuel electricity generation technologies (International Renewable Energy Agency [IRENA] 2015). Further reductions are expected making them possibly the best economic-environmental option in practically every country in the world before 2025 (Figure 4.12).

Figure 4.11: Technology wedges to achieve the 2°C pathway

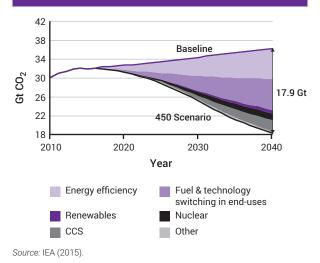


Figure 4.12: Ranges of levelized cost of electricity for different renewable power generation technologies, 2014 and 2025

2014 USD/kWh 0.4 0.3 0.2 0.1 Range of 2014 fossil fuel electricity costs 0.0 2074 2025 2014 2025 20251 2014 2025 2025 2025 2025 2025 2025 Wind onshore Wind offshore Solar PV-Grid CSP PTC (no storage) PTC (6 h storage) ST (6-15 h storage) Biomass-Stoker/BFB/CFB Biomass-Gasification Biomass-AD **Biomass Co-firing** Biomass non-OECD Hydropower Geothermal CSP

Source: IRENA (2015).

Education is crucial for developing energy literacy. Seen from the perspective of the SDGs, it enables individuals to apply and evaluate measures to increase energy efficiency and sufficiency in their own lives. It also influences public policies related to energy production, supply and usage (Aguirre-Bielschowsky et al. 2015; UNESCO 2017a).


4.4.3 Food systems

The global food system is central to sustainable development and to many of the SDGs. Across the complex interactions of activities including farming, fishing, food processing, retailing, preparing and consuming, and the multiple actors who perform them, the food system both significantly affects and is affected by environmental and social-economic dynamics (UNEP 2016c). Agriculture provides jobs for over 30 per cent of the global workforce, the majority in developing countries where 40 per cent of smallholder farmers and laborers are women (FAO 2011; FAO 2017a). Smallholder-dominated systems in developing countries produce more than half of all global food calories (Samberg et al. 2016) and contribute significantly to micronutrient production (Herrero et al. 2017). Fifty-seven million people work in fisheries and aquaculture. where women's roles are often invisible and underrecognized (Koralagama, Gupta and Pouw 2017), with many more in food manufacturing and retail (FAO 2016). A great number of these women and men live in poverty.

While the food system produces more than enough to feed the world's population adequately, it does not distribute it well. Over 800 million people are undernourished (FAO 2017a) and more than 2 billion suffer from micronutrient deficiencies (Global Panel on Agriculture and Food Systems for Nutrition 2016). However, over 2.3 billion people - about one-third of the human population – are obese or overweight (Abarca-Gómez et al. 2017). Diet-related diseases are globally pervasive, and many are associated with overconsumption of saturated fats and processed foods, such as type 2 diabetes, colorectal cancer and cardiovascular disease (Monteiro et al. 2013; Tilman and Clark 2014; UNEP 2016c). These diseases are becoming increasingly prevalent in low-income and middleincome countries, as animal protein and products high in fats and sugars become more widely available (Popkin 2006; McMichael et al. 2007).

The environmental footprint of the global food system is immense. It is estimated to account for 19-29 per cent of global greenhouse gas emissions (Vermeulen, Campbell and Ingram 2012). Farming is the most expansive human activity in the world, accounting for 38 per cent of global land area, and it is the principal user of fresh water, responsible for 70 per cent of withdrawals (FAO 2017a; FAO 2017b). Food production is the main driver of biodiversity loss (Kok et al. 2014). It is a major polluter of air, fresh water and seawater, particularly in farming systems that make heavy or poorly managed use of chemical pesticides and fertilizers (Popp, Petö and Nagy 2013; Sutton et al. 2013; Zhang, Zeiss and Geng 2015). Food production systems are also a leading source of soil degradation and deforestation (Amundson et al. 2015; Vanwalleghem et al. 2017; FAO 2017a). Yet the global food system is estimated to convert only 38 per cent of harvested energy and 28 per cent of harvested protein into required food consumption after accounting for losses from food waste, trophic losses from livestock and human overconsumption (Alexander et al. 2017).

Within the global food system's environmental footprint, the consequences of livestock raising are disproportionately large. While supplying only 18 per cent of calories and 40 per cent of protein to the world's food supply, the livestock sector accounts for about half of agriculture's greenhouse gas emissions (Gerber et al. 2013; FAO 2017a) and almost 80 per cent of agricultural land use – a third of all cropland is used to produce feed crops (FAO 2009). Due to the livestock sector, food production is the principal cause of habitat destruction (Machovina, Feeley and Ripple 2015) and the main disrupter of the nitrogen and phosphorous cycles that produce most of agriculture's pollution (Bouwman et al. 2013; Sutton et al. 2013). As with many resource extraction activities, the environmental burden of food production is localized, and often spatially dislocated from the consumption that drives demand. Around 20 per cent of cropland area and agricultural water use is devoted to agricultural commodities consumed in other countries (MacDonald et al. 2015). Similarly, overexploitation of wild fish stocks and intensive aquaculture have detrimental effects on marine and terrestrial ecosystems (see Chapter 7).

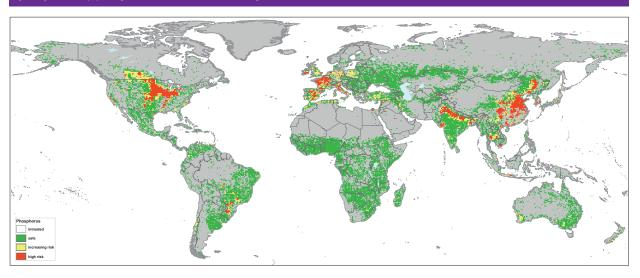


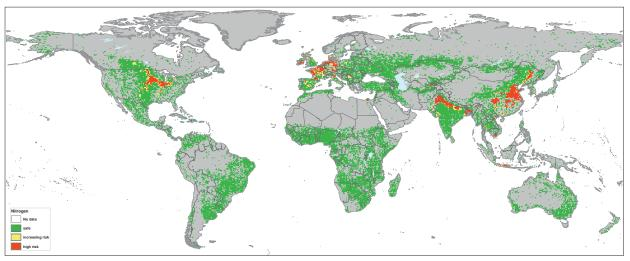


Current environmental pressures from the global food system cannot be sustained, yet to meet projected demand in 2050, with current efficiencies, world agricultural production would need to increase by 50 per cent from 2013 levels (FAO 2017a) with global crop demand forecast to increase 100-110 per cent over the same period (Tilman et al. 2011). Flows of nitrogen and phosphorous into the biosphere and oceans already exceed globally sustainable levels (Figure 4.13) (Steffen et al. 2015). On current trajectories, agricultural emissions are incompatible with a 2°C pathway. Action to reduce the volume and intensity of agricultural emissions, the amount of food waste and, most importantly, the share of animal products in diets will be necessary if the Paris Agreement's goal is to be achieved (Bajželj et al. 2014; Hedenus, Wirsenius and Johansson 2014; United Nations 2015b). On a global basis, diets with lower levels of animal products and higher levels of fruit, vegetables, pulses, whole grains and nuts are necessary to meet environmental and nutritional goals (Springmann et al. 2018), although particular requirements for dietary change will vary according to national context.

The food system is highly vulnerable to the pressures it is exerting on ecosystem services. Habitat loss is degrading pollinator services, with implications for crops important to human nutrition (Vanbergen 2013; Intergovernmental Science-Policy Platform on Biodiversity and Ecosystem Services 2016). Land degradation decreases crop yields, and abandonment rates of agricultural land due to that degradation appear to have increased (Gibbs and Salmon 2015; United Nations Convention to Combat Desertification 2017). Rising temperatures are thought to be diminishing crop yields rather than enhancing them in certain regions, especially for wheat and maize (Asseng et al. 2014; Porter et al. 2014; Moore and Lobell 2015; Schauberger et al. 2017). This trend is likely to have an increasingly detrimental effect on agriculture, particularly in low-latitude developing countries, although some temperate regions may benefit from warmer temperatures and longer growing seasons in the medium term, if soil and water characteristics are right (Deryng et al. 2014; Porter et al. 2014; Zhao et al. 2017). Water scarcity may limit the extent to which irrigation expansion can counter climate threats to crop yields;

Figure 4.13: The subglobal distributions and current status of the control variables for (A) biogeochemical flows of phosphorus; (B) biogeochemical flows of nitrogen





Source: Steffen et al. (2015).



in fact, it may force reversion to rain-fed agriculture in a number of important crop-producing regions by the end of this century, with further consequences for crop production (Elliott et al. 2013). Overexploitation is already compromising groundwater in several large aquifers critical to agriculture (Gleeson et al. 2012).

4.5 Conclusions



This GEO-6 assessment offers opportunities to identify crosscutting issues as entry points for further understanding the state of the global environment. By exploring the 12 crosscutting issues and how they relate to the Earth system topics, GEO can demonstrate where intersections and nexus issues will need synergistic solutions with the objective of achieving true transformative change.



References

Abarca-Gómez, L., Abdeen, Z.A., Hamid, Z.A., Abu-Rmeileh, N.M., Acosta-Cazares, B., Acuin, C. et al. (2017). Worldwide trends in body-mass index, underweight, overweight, and obesity from 1975 to 2016. A pooled analysis of 2416 population-based measurement studies in 1289 million children, adolescents, and adults. The Lancet 390(10113), 2627–2642. https://doi.org/10.1016/S0140-673617)32129-3.

AbuZeid, K., Elrawady, M., CEDARE and Arab Water Council (2014). 2nd Arab State of the Water report 2012. http://www.arabwatercouncil.org/images/Publications/Arab.state/2nd_Arab.State_of_the_Water_Report.pdf.

Achterberg, E.P. (2014). Grand challenges in marine biogeochemistry. Frontiers in Marine Science 1(7), 1-5. https://doi.org/10.3389/fmars.2014.00007.

Adger, W.N., Pulhin, J.M., Barnett, J., Dabelko, G.D., Hovelsrud, G.K., Levy, M. et al. (2014). Human security. In Climate Change 2014: Impacts, Adaptation, and Vulnerability. Part A: Global and Sectoral Aspects. Contribution of Working Group II to the Fifth Assessment Report of the Intergovernmental Panel on Climate Change. Field, C.B., Dokken, D.J., Mastrandrea, M.D., Mach, K.J., Bilir, T.E., Chatterjee, M. et al. (eds.). Cambridge: Cambridge University Press. chapter 12. 755-791. https://www.ipcc.ch/pdf/assessment-report/ar5/wg2/WGIIAR5-Chap12_FINAL.pdf.

African Union (2009). African Union Convention for the Protection and Assistance of Internally Displaced Persons in Africa (Kampala Convention). Kampala <a href="https://au.unt/en/treaties/african-union-convention-protection-and-assistance-internally-displaced-persons-africal-union-convention-protection-and-assistance-internally-displaced-persons-africal-union-convention-protection-and-assistance-internally-displaced-persons-africal-union-convention-protection-and-assistance-internally-displaced-persons-africal-unit-assistance-internally-displaced-persons-african-unit-assistance-internally-displaced-persons-african-unit-assistance-internally-displaced-persons-african-unit-assistance-internally-displaced-persons-african-unit-assistance-internally-displaced-persons-african-unit-assistance-internally-displaced-persons-african-unit-assistance-internally-displaced-persons-african-unit-assistance-internally-displaced-persons-african-unit-assistance-internally-displaced-persons-african-unit-assistance-internally-displaced-persons-african-unit-assistance-internally-displaced-persons-african-unit-assistance-internally-displaced-persons-african-unit-assistance-internally-displaced-persons-african-unit-assistance-internally-displaced-persons-african-unit-assistance-internally-displaced-persons-african-unit-assistance-internal-unit-ass

Agarwal, B. (2010). Gender and Green Governance: The Political Economy of Women's Presence Oxford: Oxford University Press. https://global.oup.com/academic/product/gender-and-greengovernance-9780199569687?cc=ke&lang=en&#.

 $Agarwal, B.\ (2015). \ The power of numbers in gender dynamics: Illustrations from community forestry groups. \ The \textit{Journal of Peasant Studies } 42(1), 1-20. \ \underline{https://doi.org/10.1080/03066150.2014.936007}.$

Aguilar, L., Granat, M. and Owren, C. (2015). Roots for The Future: The Landscape and Way Forward on Gender and Climate Change. Washington, D.C: International Union for Conservation of Nature and Global Gender Office. https://portals.iucn.org/library/sites/library/files/documents/2015-039.pdf.

Aguirre-Bielschowsky, I., Lawson, R., Stephenson, J. and Todd, S. (2015). Energy literacy and agency of New Zealand children. *Environmental Education Research* 23(6), 832–854. https://doi.org/10.1080/13504622.2015.1054262.

Akenji, L., Bengtsson, M., Bleischwitz, R., Tukker, A. and Schandl, H. (2016). Ossified materialism: Introduction to the special volume on absolute reductions in materials throughput and emissions. Journal of Cleaner Production 132, 1-12. https://doi.org/10.1016/j.jclepro.2016.03.071.

Alexander, P., Brown, C., Arneth, A., Finnigan, J., Moran, D. and Rounsevell, M.D.A. (2017). Losses, inefficiencies and waste in the global food system. *Agricultural Systems* 153, 190-200. https://doi.org/10.1016/j.ags.2017.01.014

Allegri, M., Bianchi, M.G., Chiu, M., Varet, J., Costa, A.L., Ortelli, S. et al. (2016). Shape-related toxicity of titanium dioxide nanofibres. *PLoS One* 11(3), e0151365. https://doi.org/10.1371/journpone.0151365.

Alsos, I.G., Ehrich, D., Seidenkrantz, M.S., Bennike, O., Kirchhefer, A.J. and Geirsdottir, A. (2016). The role of sea ice for vascular plant dispersal in the Arctic. *Biological Letters* 12(9). http://dx.doi.org/10.1098/rsbl.2016.0264.

Amundson, R., Berhe, A.A., Hopmans, J.W., Olson, C., Sztein, A.E. and Sparks, D.L. (2015). Soil and human security in the 21st century. *Science* 348(6235), 1261071. https://doi.org/10.1126.science.1261071

Andrew, R. (2014). Socio-Economic Drivers of Change in the Arctic. AMAP Technical Report No. 9. Oslo: Arctic Monitoring and Assessment Programme. https://www.amap.no/documents/

Angelsen, A. and Dokken, T. (2018). Climate exposure, vulnerability and environmental reliance: A cross-section analysis of structural and stochastic poverty. Environment and Development Economics 23(3), 257-278. https://doi.org/10.1017/S1355770X18000013.

Arctic Monitoring and Assessment Programme (2015). Summary for Policy-makers: Arctic Pollution Issues 2015. Persistent Organic Pollutants; Radioactivity in the Arctic; Human Health in the Arctic. Oslo.

Arctic Monitoring and Assessment Programme (2017). AMAP Assessment 2016: Chemicals of Emerging Arctic Concern. Oslo. https://www.amap.no/documents/download/3003.

Arneth, A., Sitch, S., Pongratz, J., Stocker, B.D., Ciais, P., Poulter, B. et al. (2017). Historical carbon dioxide emissions oaused by land-use changes are possibly larger than assumed. Nature Geoscience 10(2), 79–84. https://doi.org/10.1038/ngeo2882.

Arrobas, D., Hund, K., Mccormick, M., Ningthoujam, J. and Drexhage, J. (2017). The Growing Role of Minerals and Metals for a Low Carbon Future. Washington, D.C: World Bank. http://documents.banquemondiale.org/curated/fr/207371500386458722/pdf/117581-WP-P159838-PUBLIC: ClimateSmartMiningJuly.pdf.

Asseng, S., Ewert, F., Martre, P., Rötter, R.P., Lobell, D.B., Cammarano, D. et al. (2014). Rising temperatures reduce global wheat production. *Nature Climate Change* 5(2), 143-147. 10.1038/nclimate2470.

Ayres, J.G., Harrison, R.M., Nichols, G.L. and Maynard, R.L. (eds.) (2010). Environmental Medicine London: CRC Press. https://www.crcpress.com/Environmental-Medicine/Ayres-Harrison-Nichols Maynard-CBE/n/book/9780340946565.

Bajželj, B., Richards, K.S., Allwood, J.M., Smith, P., Dennis, J.S., Curmi, E. et al. (2014). Importance of food-demand management for climate mitigation. *Nature Climate Change* 4(), 924-929. https://doi.org/10.1038/ncjimate2353.

Balke, V., Evans, S., Rabbiosi, L. and Monnery, S.A. (2017). Promoting circular economies. In *Green Industrial Policy: Concept, Policies, Country Experiences*. Altenburg, T. and Assmann, C. (eds.). Nairobi: United Environment Environment Programme. chapter 8. 120-133. https://wedocs.unep.org/bitstream/handle/20.500.11822/22277/Green.industrial_policy.pdf/sequence=18isAllowed=y

Bamber, J.L., Westaway, R.M., Marzeion, B. and Wouters, B. (2018). The land ice contribution to sea level during the satellite era. *Environmental Research Letters* 13(6), 063008. https://doi.org/10.1088/1748-9326/aac2f0.

Barnes, D.K., Walters, A. and Gonçalves, L. (2010). Macroplastics at sea around Antarctica. Marine Environmental Research 70(2), 250-252. https://www.doi.org/10.1016/j.marenvres.2010.05.006.

Barrows, A.P.W., Cathey, S.E. and Petersen, C.W. (2018). Marine environment microfiber contamination: Global patterns and the diversity of microparticle origins. *Environmental Pollution* 237, 275-284. https://doi.org/10.1016/j.envpol.2018.02.062.

Barth, M. and Rieckmann, M. (2016). State of the art in research on higher education for sustainable development. In Routledge Handbook of Higher Education for Sustainable Development. Barth, M., Michelsen, G., Thomas, I. and Rieckmann, R. (eds.). London: Routledge. chapter 7. 100-113. https://www.taylorfrancis.com/books/e/9781317918110/chapters/10.4324%2F9781315852249-18

Bernhardt, E.S., Rossi, E.J. and Gessner, M.O. (2017). Synthetic chemicals as agents of global change. Frontiers in Ecology and the Environment 15 (2), 84–90. https://doi.org/10.1002/fee.1450.

Bettencourt, L. (2013). The origins of scaling in cities. Science 340(6139), 1438-1441. https://doi.org/10.1126/science.1235823.

Biberhofer, P., Lintner, C., Bernhardt, J. and Rieckmann, M. (2018). Facilitating work performance of sustainability-driven entrepreneurs through higher education. *The International Journal of Entrepreneurship and Innovation*. https://doi.org/10.1177/1465780318755881.

Bliss, A., Hock, R. and Radić, V. (2014). Global response of glacier runoff to twenty-first century climate change. *Journal of Geophysical Research: Earth Surface* 119(4), 717-730. https://doi.org/10.1002/2013JF002931.

Bouwman, L., Goldewijk, K.K., Van Der Hoek, K.W., Beusen, A.H.W., Van Vuuren, D.P., Willems, J. et al. (2013). Exploring global changes in nitrogen and phosphorus cycles in agriculture induced by livestock production over the 1900–2050 period. Proceedings of the National Academy of Sciences 110(52), 21195-21196. https://doi.org/10.1073/pnas.1012878108.

Bradshaw, S. and Fordham, M. (2015). Double disaster: Disaster through a gender lens. In *Hazards, Risks and Disasters in Society*. London: Elsevier. 233-251. http://nrl.northumbria.ac.uk/21075/.

Brouwer M. (2018). Progress in Pesticide Exposure Assessment: The Case of Parkinson's Disease in the Netherlands. Utrecht University https://www.ris.uu.nl/ws/files/41629133/Brouwer.pdf

Browne, M.A., Crump, P., Niven, S.J., Teuten, E., Tonkin, A., Galloway, T. et al. (2011). Accumulation of microplastic on shorelines woldwide: Sources and sinks. Environmental Science & Technology 45(21), 9175-9179. https://www.doi.org/10.1021/es201811s.

Buse, C.G., Oestreicher, J.S., Ellis, N.R., Patrick, R., Brisbois, B., Jenkins, A.P. et al. (2018). Public health guide to field developments linking ecosystems, environments and health in the Anthropocene. Journal of Epidemiology and Community Health 72(5), 420-425. http://dx.doi.org/10.1136/jech-2017-210082.

Caldeira, K. and Wickett, M.E. (2003). Oceanography: Anthropogenic carbon and ocean pH. Nature 425(6956), 365-365. https://doi.org/10.1038/425365a.

Carpenter, S.R. and Bennett, E.M. (2011). Reconsideration of the planetary boundary for phosphorus. Environmental Research Letters 6(1), 014009. https://doi.org/10.1088/1748-9326/6/1/014009.

Centre for Research on the Epidemiology of Disasters (2017). EM-DAT: The International Disaster Database. Centre for Research on the Epidemiology of Disaster. https://www.emdat.be/database (Accessed: 20 August 2017).

Challinor, A.J., Watson, J., Lobell, D.B., Howden, S.M., Smith, D.R. and Chhetri, N. (2014). A metaanalysis of crop yield under climate change and adaptation. *Nature Climate Change* 4, 287-291. https://doi.org/10.1038/nclimate/153

Chang, K., M., Hess, J., J., Balbus, J.M., Buonocore, J.J., Cleveland, D.A., Grabow, M.L. et al. (2017). Ancillary health effects of climate mitigation scenarios as drivers of policy uptake: A review of air quality, transportation and diet co-benefits modeling studies. *Environmental Research Letters* 12(11), 113001. https://doi.org/10.1088/1748-9326/aa8f7b.

Chattopadhyay, R. and Duflo, E. (2004). Women as policy makers: Evidence from a randomized policy experiment in India. Econometrica 72(5), 1409-1443. https://doi.org/10.1111/j.1468-0625.2004.00539.x.

Chiwona-Karltun, L., Kimanzu, N., Clendenning, J., Lodin, J.B., Ellingson, C., Lidestav, G. et al. (2017). What is the evidence that gender affects access to and use of forest assets for food security? A systematic map protocol. Environmental Evidence 6(2). https://doi.org/10.1186/s1375-016-0080-9

Ciacci, L., Reck, B.K., Nassar, N.T. and Graedel, T.E. (2015). Lost by design. Environmental Science & Technology 49(16), 9443-9451. https://doi.org/10.1021/es505515z.

Cincinelli, A., Scopetani, C., Chelazzi, D., Lombardini, E., Martellini, T., Katsoyiannis, A. et al. (2017). Microplastic in the surface waters of the Ross Sea (Antarctica): Occurrence, distribution and characterization by FTIR. Chemosphere 175, 391-400. https://doi.org/10.1016/j chemosphere.2017.02.024.

Cohen, A.J., Brauer, M., Burnett, R., Anderson, H.R., Frostad, J., Estep, K. et al. (2017). Estimates and 25-year trends of the global burden of disease attributable to ambient air pollution: An analysis of data from the Global Burden of Diseases Study 2015. The Lancet 389(10082), 1907-1918. https://doi.org/10.1016/S0140-6736(17)30505-6

Conservation of Arctic Flora and Fauna and Protection of the Arctic Marine Environment (2017). Arctic Invasive Alien Species: Strategy and Action Plan 2017. Akureyri. https://www.doi.gov/sites/dogov/files/uploads/arias-27april/2017 web.pdf.

Cook, B.I., Smerdon, J.E., Seager, R. and Coats, S. (2014). Global warming and 21st century drying Climate Dynamics 43(9-10), 2607-2627. https://doi.org/10.1007/s00382-014-2075-v.

Copeland, C. and Carter, N.T. (2017). Energy-Water Nexus: The Water Sector's Energy Use. Congressional Research Service. https://fas.org/sgp/crs/misc/R43200.pdf.

Cordell, D. and Neset, T. (2014). Phosphorus vulnerability: A qualitative framework for assessing the vulnerability of national and regional food systems to the multi-dimensional stressors of phosphorus scarcity. Global Environmental Change 24, 108-122. https://doi.org/10.1016/j.gloenvcha.2013.11.005.

Coutts, C. and Hahn, M. (2015). Green infrastructure, ecosystem services, and human health. International Journal of Environmental Research and Public Health 12(8), 9768-9798. https://doi.org/10.3390/jierah120809768.

Crowson, P. (2012). Some observations on copper yields and ore grades. *Resources Policy* 37(1), 59-72. https://doi.org/10.1016/j.resourpol.2011.12.004.

Dankelman, I. (2016). Action Not Words: Confronting Gender Equality Through Climate Change Action and Disaster Risk Reduction in Asia. An overview of progress in Asia with Evidence from Bangladesh, Cambodia and Viet Nam. hijpira, C., Kidd, A., Regugers, A., Fordham, M., Shreve, C. and Burnett, A. (eds.) United Nations Entity for Gender Equality and the Empowerment of Women. https://www2.unwomen.org/-/media/field%;20office%;20eseasia/docs/publications/2017/04/ccdrr_130317-s.pdf/la=en&vs=5239.

Dankelman, I. and Davidson, J. (1988). Women and the Environment in the Third World: Alliance for the Future. 1st edn. London: Earthscan. https://www.popline.org/node/381129.

Deng, H.-M., Liang, Q.-M., Liu, L.-J. and Anadon, L.D. (2018). Co-benefits of greenhouse gas mitigation: a review and classification by type, mitigation sector, and geography. *Environmental Research Letters* 12(12), 12301. https://doi.org/10.1088/1748-9326/jaa98d2.

Deryng, D., Conway, D., Ramankutty, N., Price, J. and Warren, R. (2014). Global crop yield response to extreme heat stress under multiple climate change futures. *Environmental Research Letters* 9(3)

Diamond, M.L., de Wit, C.A., Molander, S., Scheringer, M., Backhaus, T., Lohmann, R. et al. (2015). Exploring the planetary boundary for chemical pollution. *Environment International* 78, 8-15. https://doi.org/10.1016/j.envint.2015.02.001.



Setting the Stage

Disaster Displacement (2017). Platform on disaster displacement. [Disaster Displacement https://disasterdisplacement.org//Accessed: 27 September 2018)

Dodds, K. (2010). A polar Mediterranean? Accessibility, resources and sovereignty in the Arctic Ocean. Global Policy 1(3), 303-311. https://doi.org/10.1111/j.1758-5899.2010.00038.x.

Doney, S.C., Fabry, V.J., Feely, R.A. and Kleypas, J.A. (2009). Ocean acidification: The other CO² problem. *Annual review of marine science* 1, 169-192. https://doi.org/10.1146/annurevmarine.0109081.63834

Doss, C. (2014). Data needs for gender analysis in agriculture. In *Gender in agriculture: Closing the knowledge gap*. Quisumbing, A.R., Meinzen-Dick, R., Raney, T.L., Croppenstedt, A., Behrman, J.A. and Peterman, A. (eds.). Dordrecht: Springer. 55-68. https://link.springer.com/book/10.1007/978-94-017-8616-4

Duan, H., Li, J. and Liu, G. (2017). Developing countries: Growing threat of urban waste dumps. *Nature* 546(7660), 599-599. https://doi.org/10.1038/546599b.

Dunne, J., Stouffer, R. and John, J. (2013). Reductions in labour capacity from heat stress under climate warming. *Nature Climate Change* 3(3), 563-566. https://doi.org/10.1038/nclimate1827.

Eastin, J. (2016). Hell or high water: Precipitation shocks and conflict violence in the Philippines. Political Geography 63, 116-134. https://doi.org/10.1016/j.polgeo.2016.12.001.

Ellen MacArthur Foundation (2012). Towards the Circular Economy. Economic and Business Rationale for an Accelerated Transition. https://www.ellenmacarthurfoundation.org/assets/downloads/publications/Ellen-MacArthur-Foundation-Towards-the-Circular-Economy-vol.1.pdf.

Elliott, J., Deryng, D., Müller, C., Frieler, K., Konzmann, M., Gerten, D. et al. (2013). Constraints and potentials of future irrigation water availability on agricultural production under climate change. Proceedings of the National Academy of Sciences 111(9), 3239-3244. https://doi.org/10.1073/.pnas.1222474110.

European Chemicals Agency (2018). Sostanze registrate. https://echa.europa.eu/it/information-on-chemicals/registered-substances.

European Commission (2015). Communication from the Commission to the European Parliament, the Council, the European Economic and Social Committee and the Committee of the Regions. Closing the Loop - An EU Action Plan for the Circular Economy COM/2015/0614 final. Brussels https://europe.eu/legal-content/FN/TXT/viri=CFLFX-52015DC0614

Fabry, V.J., Seibel, B.A., Feely, R.A. and Orr, J.C. (2008). Impacts of ocean acidification on marine fauna and ecosystem processes. *ICES Journal of Marine Science* 65(3), 414-432. https://doi.org/10.1093/icesims/fsn048.

Fehr, R., Mekel O.C.L., Hurley, J.F., Mekel, O.C. and Mackenbach, J.P. (2016). Health impact assessment: A survey of quantifying tools. *Environmental Impact Assessment Review* 57, 178-186. http://dx.doi.org/10.1016/j.eiar.2016.01.001.

Feng, H. and Zhang, M. (2015). Global land moisture trends: Drier in dry and wetter in wet over land. Scientific Reports 5(18018), 1-6. https://doi.org/10.1038/srep18018.

Ferrario, C., Finizio, A. and Villa, S. (2017). Legacy and emerging contaminants in meltwater of three Alpine glaciers. Science of The Total Environment 574, 350-357. https://www.doi.org/10.1016/j.scitotenv.2016.09.067.

Finley, R.L., Collignon, P., Larsson, D.G.J., Mcewen, S.A., Li, X.Z., Gaze, W.H. et al. (2013). The scourge of antibiotic resistance: The important role of the environment. *Clinical Infectious Diseases* 57(5), 704–710. https://doi.org/10.1093/cid/cia1355.

Food and Agriculture Organization of the United Nations (2009). The State of Food and Agriculture 2009: Livestock in the Balance. Rome. http://www.fao.org/docrep/012/i0680e/i0680e.pdf.

Food and Agriculture Organization of the United Nations (2011). The State of Food and Agriculture 2010–11. Women in Agriculture: Closing the Gender Gap for Development. Rome. http://www.fao.org/docrep/013//2050e//2050e.pdf.

Food and Agriculture Organization of the United Nations (2013). Food Wastage Footprint. Impacts on Natural Resources. Rome. http://www.fao.org/docrep/018/i3347e/i3347e.pdf.

Food and Agriculture Organization of the United Nations (2015). Global Initiative on Food Loss and Waste Reduction. Rome. http://www.fao.org/3/a-i4068e.pdf.

Food and Agriculture Organization of the United Nations (2016). The State of World Fisheries and Aquaculture 2016: Contributing to Food Security and Nutrition for All. Rome. http://www.fao.org/3/a-i5558-pdf

Food and Agriculture Organization of the United Nations (2017a). The Future of Food and Agriculture. Trends and Challenges. Rome. http://www.fao.org/3/a-i6583e.pdf.

Food and Agriculture Organization of the United Nations (2017b). FAOStat. http://www.faostat.org/en (Accessed: 20 July 2017).

Food and Agriculture Organization of the United Nations and World Health Organization (2016). International Code of Conduct on Pesticide Management: Guidelines on Highly Hazardous Pesticides. Rome. http://apps.who.int/riis/bitstream/handle/10665/205561/9789241510417_engndf?sequence=18isAllowed=v

Francis, J.A., Vavrus, S.J. and Cohen, J. (2017). Amplified Arctic warming and mid-latitude weather. New perspectives on emerging connections. Wiley Interdisciplinary Reviews: Climate Change 8(5), e474. https://doi.org/10.1002/wcc.474.

Frey, K.E., Comiso, J.C., Cooper, L.W., Gradinger, R.R., Grebmeier, J.M. and Tremblay, J.-É. (2016). Arctic Ocean Primary Productivity. Arctic Report Card 2016Arctic Program. http://arctic.noaa.gov/Report-Card/Report-Card-2016/ArtMID/5022/ArticleID/284/Arctic-Ocean-Primary-Productivity.

Gardner, T. (2017). 'Ethiopia's deadly rubbish dump landslide sparks landrights battle'. Reuters 3 May 2017 https://www.tuters.com/article/us-ethiopia-landslide-landrights/ethiopias-deadly-rubbish:dump-landslide-sparks-landrights-battle-dibSKBN17210.

Gerber, P.J., Steinfeld, H., Henderson, B., Mottet, A., Opio, C., Dijkman, J. et al. (2013). Tackling Climate Change Through Livestock: A Global Assessment of Emissions and Mitigation Opportunities. Rome: Food and Agriculture Organization of the United Nations. http://www.lao.org/3/a-13437e.pdf.

Ghisellini, P., Cialani, C. and Ulgiati, S. (2016). A review on circular economy: The expected transition to a balanced interplay of environmental and economic systems. *Journal of Cleaner Production* 114(11-32). https://doi.org/10.1016/j.jclepro.2015.09.007.

Gibbs, H.K. and Salmon, J.M. (2015). Mapping the world's degraded lands. Applied Geography 57, 12-21. https://doi.org/10.1016/j.apgeog.2014.11.024.

Glasser, H. and Hirsh, J. (2016). Toward the development of robust learning for sustainability core competencies. Sustainability: The Journal of Record 9(3), 121-134. https://doi.org/10.1089/SUS.2016.29054.hd.

Glatzer, W., Camfield, L., Møller, V. and Rojas, M. (eds.) (2015). Global Handbook of Quality of Life: Exploration of Well-Being of Nations and Continents. Dordrecht: Springer. https://www.springer.com/

Gleeson, T., Wada, Y., Bierkens, M.F.P. and van Beek, L.P.H. (2012). Water balance of global aquifers revealed by groundwater footprint. *Nature* 488(7410), 197–200. https://doi.org/10.1038/nature11295.

Global Panel on Agriculture and Food Systems for Nutrition (2016). Food Systems and Diets: Facing the Challenges of the 21st Century, London, http://glopan.org/sites/default/files/ForesightReport.pdf

Gore, A.C., Chappell, V.A., Fenton, S.E., Flaws, J.A., Nadal, A., Prins, G.S. et al. (2015). Executive summary to EDC–2: The endocrine society's second scientific statement on endocrine disrupting chemicals. Endocrine Reviews 36(6), 593–602. https://doi.org/10.1210/er.2015-1093

Graedel, T.E.H., Harper, E.M., Nassar, N.T. and Reck, B.K. (2015). On the materials basis of modern society. *Proceedings of the National Academy of Sciences* 112(20), 6295-6300. https://www.doi.org/10.1073/nas.1317525110.

Grellier, J., White, M.P., Albin, M., Bell, S., Elliott, L.R., Gascon, M. et al. (2017). Bluehealth: A study programme protocol for mapping and quantifying the potential benefits to public health and well-being from Europe's blue spaces. BMJ Open 7(6), e016188. http://dx.doi.org/10.1136/bmjopen:2017-016188.

Grenni, P., Ancona, V. and Caracciolo, A.B. (2018). Ecological effects of antibiotics on natural ecosystems: A review. *Microchemical Journal* 136, 25-39. https://www.doi.org/10.1016/j.microc.2017.02.006.

Haines, A. (2017). Health co-benefits of climate action. The Lancet Planetary Health 1(1), e4-e5. https://doi.org/10.1016/S2542-5196(17)30003-7.

Hamscher, G. and Bachour, G. (2018). Veterinary drugs in the environment: Current knowledge and challenges for the future. *Journal of Agricultural and Food Chemistry* 66(4), 751-752. https://www.doi.org/10.1021/acs.jafc.7b05601.

Hanjra, M.A. and Qureshi, M.E. (2010). Global water crisis and future food security in an era of climate change. Food Policy 35(5), 365-377. https://doi.org/10.1016/j.foodpol.2010.05.006.

Harcourt, W. and Nelson, I.L. (eds.) (2015). Practising Feminist Political Ecologies: Moving Beyond the Green Economy. Chicago, IL: University of Chicago Press. http://press.uchicago.edu/ucp/books/book/distributed/P/bo20504936.html.

Harper, S., Grubb, C., Stiles, M. and Sumaila, U.R. (2017). Contributions by women to fisheries economies: Insights from five maritime countries. Coastal Management 45(2), 91-106. https://doi.org/10.1080/08920753.2017.1278143.

Harper, S., Zeller, D., Hauzer, M., Pauly, D. and Sumaila, U.R. (2013). Women and fisheries: Contribution to food security and local economies. *Marine Policy* 39, 56-63. <a href="https://doi.org/10.1016/j.mar.1016/10.1016/j.mar.10

Harris, G.L.A. (2011). The quest for gender equity. *Public Administration Review* 71(1), 123-126. https://doi.org/10.1111/j.1540-6210.2010.02315.x.

Hassell, J.M., Begon, M., Ward, M.J. and Fèvre, E.M. (2017). Urbanization and disease emergence: Dynamics at the wildlife–livestock–human interface. *Trends in Ecology & Evolution* 32(1), 55-67. https://doi.org/10.1016/j.tree.2016.09.012.

Haustein, K., Allen, M.R., Forster, P.M., Otto, F.E.L., Mitchell, D.M., Matthews, H.D. et al. (2017). A real-time global warming index. Scientific Reports 7(15417). https://doi.org/10.1038/s41598-017-14828-5

Hedenus, F., Wirsenius, S. and Johansson, D.J.A. (2014). The importance of reduced meat and dair consumption for meeting stringent climate change targets. *Climatic Change* 124(1-2), 79-91. https://doi.org/10.1007/s10584-014-1104-5.

Herrero, M., Thornton, P.K., Power, B., Bogard, J.R., Remans, R., Fritz, S. et al. (2017). Farming and the geography of nutrient production for human use: A transdisciplinary analysis. *The Lancet Planetary Health* 1(1), e33-e42. https://doi.org/10.1016/S2542-5196(17)30007-4.

Hopkins, C. (2015). Beyond the decade: The global action program for education for sustainable development. *Applied Environmental Education & Communication* 14(2), 132-136. https://doi.org/10.1080/1533015X.2015.1016860.

Horton, B.P., Rahmstorf, S., Engelhart, S.E. and Kemp, A.C. (2014). Expert assessment of sea-level rise by AD 2100 and AD 2300. *Quaternary Science Reviews* 84, 1-6. https://doi.org/10.1016/j.

Hudson-Edwards, K.A. (2016). Tackling mine wastes. Science Magazine 35(6283), 288-290.

Intergovernmental Panel on Climate Change (2013). Climate Change 2013: The Physical Science Basis. Contribution of Working Group I to the Fifth Assessment Report of the Intergovernmental Panel on Climate Change. Stocker, TF, Qin, D., Plattner, G.-K., Tignor, M., Allen, S.K., Boschung, J. et al. (eds.). Cambridge, MA: Cambridge University Press. http://www.climatechange2013.org/images/report/

Intergovernmental Panel on Climate Change (2014). Climate Change 2014: Impacts, Adaptation, and Vulnerability. Part B. Regional Aspects. Contribution of Working Group II to the Fifth Assessment Report of the Intergovernmental Panel on Climate Change. Field, C.B., Dokken, D.J., Mastrandrea, M.D., Mach, K.J., Billi; T.E., Chatterjee, M. et al. (eds.). Cambridge: Cambridge University Press. http://www.ipoc.ch/

Intergovernmental Panel on Climate Change (2018). Global Warming of 1.5°C. http://www.ipcc.ch/

Intergovernmental Science-Policy Platform on Biodiversity and Ecosystem Services (2016). The Assessment Report of the Intergovernmental Science-Policy Platform on Biodiversity and Ecosystem Services on Pollinators, Pollination and Food Production. Potts, S.G., Imperatriz-Fonseca, V.L. and Ngo, H.T. (eds.). Bonn. https://www.ipbes.net/sites/default/files/downloads/pdf/individual_chapters_ pollination_20173035.pdf

Internal Displacement Monitoring Centre (2017). GRID 2017: Global Report on Internal Displacement Monitoring Centre and Norwegian Refugee Council. http://www.internal-displacement.org/clobal-reort/prid2017/pdfs/2017-GRID off.

International Energy Agency (2015). World Energy Outlook 2015. Paris. https://www.iea.org/

International Energy Agency (2016). World Energy Outlook 2016. Paris. https://webstore.iea.org/world-energy-outlook-2016.

International Energy Agency (2018). Statistics. https://www.iea.org/statistics/?country=WORLD&year = 2016&category=Key%20indicators/stindicator=TPESbySource&mode=chart&categoryBrowse=false&dataTable=BALANCES&showDataTable=false (Accessed: 17 August 2018).

International Organization for Migration (2015). World Migration Report 2015. Migrants and Cities: New Partnerships to Manage Mobility. Geneva. http://publications.iom.int/system/files/wmr2015_en.pdf.

International Renewable Energy Agency (2015). Renewable Power Generation Costs in 2014. Abu Dhabi. http://www.irena.org/DocumentDownloads/Publications/IRENA_RE_Power_Costs_2014_

International Resource Panel (2017). Green Technology Choices: The Environmental and Resource Implications of Low-Carbon Technologies. A Report of the International Resource Panel. Suh, S., Bergesen, J., Gibon, T.J., Hertwich, E. and Taptich M. (eds.). Nairobi: United Nations Environment Programme. http://www.resourcepanel.org/reports/green-technology-choices.

International Solid Waste Association (2016). A Roadmap for Closing Waste Dumpsites: The World's most Polluted Places. Vienna. https://www.iswa.org/fileadmin/galleries/About'%20ISWA/SWAROAdmap.Report.pdf.





Isobe, A., Uchiyama-Matsumoto, K., Uchida, K. and Tokai, T. (2017). Microplastics in the southern ocean. Marine Pollution Bulletin 114(1), 623-626. https://doi.org/10.1016/j.marpolbul.2016.09.037

Jackson, T. and Senker, P. (2011). Prosperity without growth: Economics for a finite planet. Energy & Environment 22(7), 1013-1016. https://doi.org/10.1260/0958-305X.22.7.1013.

Jägerskog, A., Clausen, T.J., Holmgren, T. and Lexén, K. (2014). Energy and Water: The Vital Link for a Sustainable Future. Stockholm: Stockholm International Water Institute. https://www.worldwaterweek.ord/wo-content/fuoloads/2014/08/2014 WWW Report web-2.ndf.

Jamieson, A.J., Malkocs, T., Piertney, S.B., Fujii, T. and Zhang, Z. (2017). Bioaccumulation of persistent organic pollutants in the deepest ocean fauna. *Nature Ecology & Evolution* 1. <a href="https://doi.org/10.1038/

Jerneck, A. (2018). What about gender in climate change? Twelve feminist lessons from development. Sustainability 10(3), 627. https://doi.org/10.3390/su10030627.

Jiménez-Cisneros, B.E., Oki, T., Arnell, N.W., Benito, G., Cogley, J.G., Döll, P. et al. (2014). Freshwater resources. In Climate Change 2014. Impacts, Adaptation, and Vulnerability. Part A: Global and Sectoral Aspects. Contribution of Working Group II to the Fifth Assessment Report of the Intergovernmental Panel on Climate Change. Field, C.B., Dokken, D.J., Mastrandrea, M.D., Mach, K.J., Bilir, T.E., Chatterjee, M. et al. (eds.). Cambridge. Cambridge University Press. chapter 3. 229-269. https://www.ipcc.ch/pdf/assessment-report/afs/wpq/WGIJABS-Chang3. FINAL_pdf.

Kabir, E.R., Rahman, M.S. and Rahman, I. (2015). A review on endocrine disruptors and their possible impacts on human health. *Environmental toxicology and pharmacology* 40(1), 241-258. https://doi.org/10.1016/j.etap.2015.06.009.

Kaltenborn, B.P., Nellemann, C. and Vistnes, I.I. (eds.) (2010). High mountain glaciers and climate change – Challenges to human livelihoods and adaptation: United Nations Environment Programme and GRID-Arendal. http://wedocs.unep.org/bitstream/handle/20.500.11822/81011-High%20 mountain%20glaciers%20and%20dimate%20change%20-%20Challenges%20to%20human%20 livelihoods%20adaptation-20101128.pdf?sequence=28isAllowed=y.

Karatzoglou, B. (2013). An in-depth literature review of the evolving roles and contributions of universities to education for sustainable development. *Journal of Cleaner Production* 49, 44-53. https://doi.org/10.1016/j.jclepro.2012.07.043.

Khatiwala, S., Tanhua, T., Fletcher, S.M., Gerber, M., Doney, S.C., Graven, H.D. et al. (2013). Global ocean storage of anthropogenic carbon. *Biogeosciences* 10 (4), 2169-2191. https://doi.org/10.5194/bg-10-2169-2013.

Kok, M., Alkemade, R., Bakkenes, M., Boelee, E., Christensen, V., van Eerdt, M. et al. (2014). How sectors can contribute to sustainable use and conservation of biodiversity. CBD Technical Series No 79PBL Netherlands Environmental Assessment Agency. https://www.cbd.int/doc/publications/cbd ts-79-en.pdf.

Koralagama, D., Gupta, J. and Pouw, N. (2017). Inclusive development from a gender perspective in small scale fisheries. Current Opinion in Environmental Sustainability 24, 1-6. https://doi.org/10.1016/j.

Kosoy, N., Brown, P.G., Bosselmann, K., Duraiappah, A., Mackey, B., Martinez-Alier, J. et al. (2012). Pillars for a flourishing earth: Planetary boundaries, economic growth delusion and green economy. Current Opinion in Environmental Sustainability 4(1), 74–79. https://doi.org/10.1016/j.

Krausmann, F., Schandl, H., Eisenmenger, N., Giljum, S. and Jackson, T.D. (2017). Material flow accounting: Global material use and sustainable development. *Annual Review of Environment and Resources* 42, 647-675. https://doi.org/10.1146/annurev-environ-102016-060726.

Kundzewicz, Z.W., Kanae, S., Seneviratne, S.I., Handmer, J., Nicholls, N., Peduzzi, P. et al. (2014). Flood risk and climate change: Global and regional perspectives. *Hydrological Sciences Journal* 59(1), 1–28. https://doi.org/10.1080/02626667.2013.857411.

Lafferty, K.D. (2009). The ecology of climate change and infectious diseases. *Ecology* 90(4), 888-900. https://doi.org/10.1890/08-0079_1.

Lambeth, L., Hanchard, B., Aslin, H., Fay-Sauni, L., Tuara, P., Rochers, K.D. et al. (2014). An overview of the Involvement of women in fisheries activities in Oceania. In Global Symposium on Women in Fisheries Williams, M.J., Chao, N.H., Choo, P.S., Matics, K., Nandeesh, M.C., Shariff, M. et al. (eds.). Penang: ICLARM — The World Fish Center. 127-142. https://www.researchgate.net/profile/Heather-Aslin/publication/23550943. An overview of the involvement of women in fisheries activities in Oceania/links/00463525cdb0453fc7000000/An-overview-of-the-involvement-of-women in-fisheries-activities-in-Oceania.pdf

Landrigan, P.J., Fuller, R., Acosta, N.J.R., Adeyi, O., Arnold, N.N., Baldé, A.B. et al. (2017). The Lancet Commission on pollution and health. *The Lancet* 391(10119), 1-57. https://doi.org/10.1016/S0140673617(32345-0.

Leach, N.J., Millar, R.J., Haustein, K., Jenkins, S., Graham, E. and Allen, M.R. (2018). Current level and rate of warming determine emissions budgets under ambitious mitigation. *Nature Geoscience* 11(8), 574-579. https://doi.org/10.1038/s41561-018-0156-y

Legere, L. (2016). 'State seismic network helps tell fracking quakes from natural ones'. Pittsburgh Post Gazette June 25 2016 http://powersource.post-gazette.com/powersource/policy-powersource/2016/06/26/State-seismic-network-helps-tell-fracking-quakes-from-natural-ones/stories/2016.06210014

Leoni, B. (2012). Japan quake took toll on women and elderly. [United Nations Office for Disaster Risk Reduction https://www.unisdr.org/archive/25598.

Levitus, S., Antonov, J.I., Boyer, T.P., Baranova, O.K., Garcia, H.E., Locarnini, R.A. et al. (2012). World ocean heat content and thermosteric sea level change (0-2000 m), 1955-2010. Geophysical Research Letters 39(10), 1-5. https://doi.org/10.1029/2012GL051106.

Lewandowski, J., Meinikmann, K., Nützmann, G. and Rosenberry, O. (2015). Groundwater the disregarded component in lake water and nutrient budgets. Part 2: Effects of groundwater on nutrients. *Hydrological processes* 29(13), 2922-2955. https://doi.org/10.1002/hpy.10384.

Lindahl, J.F. and Grace, D. (2015). The consequences of human actions on risks for infectious diseases: A review. *Infection Ecology & Epidemiology* 5(1). https://doi.org/10.3402/iee.v5.3004

Lobell, D.B. and Gourdji, S.M. (2012). The influence of climate change on global crop productivity. Plant Physiology 160(4), 1686-1697. https://doi.org/10.1104/pp.112.208298.

Lobell, D.B., Schlenker, W. and Costa-Roberts, J. (2011). Climate trends and global crop production since 1980. Science 333(6042), 616-620. https://doi.org/10.1126/science.1204531.

Lotz-Sisitka, H., Wals, A.E.J., Kronlid, D. and McGarry, D. (2015). Transformative, transgressive social learning. Rethinking higher education pedagogy in times of systemic global dysfunction. *Current Opinion in Environmental Sustainability* 16, 73-80. https://doi.org/10.1016/j.cosust.2015.07.018.

Lozano, R., Ceulemans, K., Alonso-Almeida, M., Huisingh, D., Lozano, F.J., Waas, T. et al. (2015). A review of commitment and implementation of sustainable development in higher education: Results from a worldwide survey. Journal of Cleaner Production 108(Part A), 1-18. https://doi.org/10.1016/j.iclepro.2014.09.048.

Lucard, M., Jaquemet, I. and Carpentier, B. (2011). Out of sight, out of mind. The Magazine of the International Red Cross and Red Crescent Movement. http://www.redcross.int/EN/mag/magazine2011_2/18-23.html

MacDonald, G.K., Brauman, K.A., Sun, S., Carlson, K.M., Cassidy, E.S., Gerber, J.S. et al. (2015). Rethinking agricultural trade relationships in an era of globalization. *BioScience* 65(3), 275-289 https://doi.org/10.1093/biosci/biu/225.

Machovina, B.K., Feeley, J. and Ripple, W.J. (2015). Biodiversity conservation: The key is reducing meat consumption. Science of the Total Environment 536, 419-431. https://doi.org/10.1016/j.scitotenv.2015.07.022.

Magga, O.H., Mathiesen, S.D., Corell, R.W. and Oskal, A. (2009). Reindeer Herding, Traditional Knowledge, Adaptation to Climate Change and Loss of Grazing Land. Arctic Council. http://reindeerherding.org/wp-content/uploads/2013/06/EALAT-Final-Report.pdf.

Maggino, F. (2015). Assessing the subjective wellbeing of nations. In *Global Handbook of Quality of Life*. Glatzer, W., Camfield, L., Møller, V. and Rojas M. (eds.). Springer. 803–822. https://link.springer.com/chapter/10.1007/978-94-017-9178-6.37

Marti, E., Variatza, E. and Balcazar, J.L. (2014). The role of aquatic ecosystems as reservoirs of antibiotic resistance. *Trends in Microbiology* 22(1), 36-41. https://www.doi.org/10.1016/j.tim.2013.11.00.1

Mateo-Sagasta, J., Medlicott, K., Manzoor, Q., Raschid-Sally, L., Drechsel, P. and Liebe, J. (2013). Proceedings of the UN-Water project to the Safe use of wastewater in agriculture: Proceedings of the UN-Water project. Liebe, J. and Ardakanian, R. (eds.). Bonn: UN-Water Decade Programme on Capacity Development (UNW-PDC). http://www.ais.unwater.org/ais/pluginfile.php/62/course/section/29/proceedinas-no-11 WEB.pdf

McDonald, R.I., Weber, K., Padowski, J., Flörke, M., Schneider, C., Green, P.A. et al. (2014). Water on an urban planet: Urbanization and the reach of urban water infrastructure. Global Environmental Change 27, 96-105. https://doi.org/10.1016/j.gloenvcha.2014.04.022.

McGrath, J.M. and Lobell, D.B. (2013). Regional disparities in the CO₂ fertilization effect and implications for croy pields. *Environmental Research Letters* 8(1), 1-9. https://doi.org/10.1088/1748-9326/8/1/014054

McKeown, R. (2015). What happened during the UN decade of education for sustainable development? Applied Environmental Education & Communication 14(2), 67-69. https://doi.org/10.10 80/1533015X.2014.971979.

McLellan, B.C. (2017). The minerals-energy nexus: Past, present and future. In Sustainability Through Innovation in Product Life Cycle Design. Matsumoto, M., Masui, K., Fukushige, S. and Kondoh, S. (eds.). Singapore: Springer. 619-631. https://link.springer.com/chapter/10.1007/978-981-10-0471-1_42

McMichael, A.J., Powles, J.W., Butler, C.D. and Uauy, R. (2007). Food, livestock prodution, energy, climate change, and health. The Lancet 370(9594), 1253-1263. https://doi.org/10.1016/S0140-6736(07)61255-2

Mickelsson, M., Kronlid, D.O. and Lotz-Sisitka, H. (2018). Consider the unexpected: Scaling ESD as a matter of learning. *Environmental Education Research*, 1-16. https://doi.org/10.1080/13504622.201

Mills, J.E. and Cumming, O. (2016). The Impact of Water, Sanitation and Hygiene on Key Health and Social Outcomes: Review of Evidence. Barahman, V. and Poirier, P. (eds.)Sanitation and Hygiene Applied Research for Equity, https://www.unicef.org/wash/files/The-Impact.of WASH on Key. Social and Health Outcomes Review of Evidence odf.

Mindt, L. and Rieckmann, M. (2017). Developing competencies for sustainability-driven entrepreneurship in higher education. A literature review on teaching and learning methods. Teoria de la Educación. Revista Interuniversitaria 29(1), 129-159. https://doi.org/10.14201/teoredu291129159.

Monteiro, C.A., Moubarac, J.-C., Cannon, G., Ng, S.W. and Popkin, B. (2013). Ultra-processed products are becoming dominant in the global food system. *Obesity Reviews* 14(2), 21-28. https://doi.org/10.1111/bbr12107.

Moore, F.C. and Lobell, D.B. (2015). The fingerprint of climate trends on European crop yields. Proceedings of the National Academy of Sciences of the United States of America 112(9), 2670-2675. https://doi.org/10.1073/pnas.1409606112.

Mudd, G.M. (2010). The environmental sustainability of mining in Australia: Key mega-trends and looming constraints. Resources Policy 35(2), 98-115. https://doi.org/10.1016/j.resourpol.2009.12.001

Mudd, G.M. and Jowitt, S.M. (2014). A detailed assessment of global nickel resource trends and endowments. *Economic Geology* 109(7), 1813-1841. https://doi.org/10.2113/econgeo.109.7.1813

Mudd, G.M. and Jowitt, S.M. (2016). From mineral resources to sustainable mining - The key trends to unlock the holy grail? In Proceedings The Third AuslMM International Geometallurgy Conference (GeoMet) 2016. Melbourne: The Australasian Institute of Mining and Metallurgy. 37–54. https://www.ausimm.com.au/publications/epublication.aspx/10=16949

Mudd, G.M. and Jowitt, S.M. (2017). Global resource assessments of primary metals: An optimistic reality check. *Natural Resources Research* 27(2), 229-240. https://doi.org/10.1007/s11053-017-9349-

Mudd, G.M., Weng, Z. and Jowitt, S.M. (2013). A detailed assessment of global Cu resource trends and endowments. *Economic Geology* 108(5), 1163-1183. http://dx.doi.org/10.2113/econgeo.108.5.1163.

Mundy, V. and Sant, G. (2015). Traceability Systems in the CITES context: A Review of Experiences, Best Practices and Lessons Learned for the Traceability of Commodities of CITES-listed Shark Species Geneva: Secretariat of the Convention on International Trade in Endangered Species of Wild Fauna and Flora. https://cites.org/sites/default/files/eng/prog/shark/docs/Bodyofinf12_ddf.

Nagai, H. and Toyokuni, S. (2012). Differences and similarities between carbon nanotubes and asbestos fibers during mesothelial carcinogenesis: Shedding light on fiber entry mechanism. *Cancer* Science 103(8), 1378-1390. https://www.doi.org/10.1111/j.1349-7006.2012.02362.x

Nakashima, D.J., Galloway McLean, K., Thulstrup, H.D., Ramos Castillo, A. and Rubis, J.T. (2012). Weathering Uncertainty: Traditional Knowledge for Climate Change Assessment and Adaptation. Paris United Nations Educational, Scientific and Cultural Organization and United Nations University. http://unesdoc.unesco.org/images/0021/002166/216618e.pdf.

Nassar, N.T., Graedel, T.E. and Harper, E.M. (2015). By-product metals are technologically essential but have problematic supply. Science Advances 1(3), e1400180. https://doi.org/10.1126/sciady.1400180.

Norby, R.J., De Kauwe, M.G., Domingues, T.F., Duursma, R.A., Ellsworth, D.S., Goll, D.S. et al. (2016). Model-data synthesis for the next generation of forest free-air CO₂ enrichment (FACE) experiments New Phytologist 209(1), 17-28. https://doi.org/10.1111/nph.13593.

Norgate, T.E. and Haque, N. (2010). Energy and greenhouse gas impacts of mining and mineral processing operations. *Journal of Cleaner Production* 18(3), 266-274. https://doi.org/10.1016/j.jclepro.2009.09.020.

Noyes, P.D., McElwee, M.K., Miller, H.D., Clark, B.W., Van Tiem, L.A., Walcott, K.C. et al. (2009). The toxicology of climate change: Environmental contaminants in a warming world. Environment International 35(6), 971-986. https://doi.org/10.1016/j.envint.2009.02.006.



Obbard, R.W., Sadri, S., Wong, Y.Q., Khitun, A.A., Baker, I. and Thompson, R.C. (2014). Global warming releases microplastic legacy frozen in Arctic Sea ice. *Earth's Future* 2(6), 315-320. https://doi.org/10.1002/2014EF000240.

Ostfeld, R.S. (2009). Biodiversity loss and the rise of zoonotic pathogens. *Clinical Microbiology and Infection* 15(1), 40-43. https://doi.org/10.1111/j.1469-0691.2008.02691.x.

Park, J., Bangalore, M., Hallegatte, S. and Sandhoefner, E. (2018). Households and heat stress Estimating the distributional consequences of climate change. Environment and Development Economics 23(3), 349-368. https://doi.org/10.1017/S13557/DX1800013X.

Patt, A., Dazé, A. and Suarez, P. (2009). Gender and climate change vulnerability. What's the problem what's the solution? In Distributional Impacts of Climate Change and Disasters: Concepts and Cases. Ruth, M. and Ibarraran, M.E. (eds.). Cheltenham: Edward Elgar. chapter 5. https://www.e-elgar.com/shop/distributional-impacts-of-climate-change-and-disasters

Paunescu, D., Stark, W.J. and Grass, R.N. (2016). Particles with an identity: Tracking and tracing in commodity products. *Powder Technology* 291, 344-350. https://www.doi.org/10.1016/j.powtee.2015.12.035.

Pepin, N., Bradley, R.S., Diaz, H.F., Baraër, M., Caceres, E.B., Forsythe, N. et al. (2015). Elevation-dependent warming in mountain regions of the world. *Nature Climate Change* 5(5), 424-430. https://doi.org/10.1038/nclimate2563.

Petrie, B., Barden, R. and Kasprzyk-Hordern, B. (2015). A review on emerging contaminants in wastewaters and the environment: Current knowledge, understudied areas and recommendations for future monitoring. *Water Research* 72, 3-77. https://doi.org/10.1016/j.waters.2014.08.053.

Phillips, D. (2016). Samarco dam collapse: One year on from Brazil's worst environmental disaster. The Guardian, Guardian News and Media Limited https://www.theguardian.com/sustainablebusiness/2016/oct/15/samarco-dam-collapse-brazil-worst-environmental-disaster-bhp-billiton-valemining.

Popkin, B.M. (2006). Global nutrition dynamics: The world is shifting rapidly toward a diet linked with noncommunicable diseases. American Journal of Clinical Nutrition 84(2), 289-298. https://doi.org/10.1093/aicn/84.2.289.

Popp, J., Lakner, Z., Harangi-Rakos, M. and Fari, M. (2014). The effect of bioenergy expansion: Food, energy, and environment. *Renewable and Sustainable Energy Reviews* 32. https://doi.org/10.1016/j.rser.2014.01.056.

Popp, J., Petö, K. and Nagy, J. (2013). Pesticide productivity and food security: A review. Agronomy for Sustainable Development 33(1), 243-255. https://doi.org/10.1007/s13593-012-0105-x.

Porter, J.R., Xie, L., Challinor, A.J., Cochrane, K., Howden, S.M., Iqbal, M.M. et al. (2014). Food security and food production systems. In Climate Change 2014: Impacts, Adaptation, and Vulnerability. Part A: Global and Sectoral Aspects. Contribution of Working Group II to the Fifth Assessment Report of the Intergovernmental Panel on Climate Change. Field, C.B., Dokken, D.J., Mastrandrea, M.D., Mach, K.J., Billir, T.E., Chatterjee, M. et al. (eds.). Cambridge: Cambridge University Press. 485-533. http://www.ipcc.ch/report/ar5/wg2/

Pravettoni, R. (2015). Global Illegal Waste Traffic. GRID-Arendal, Arendal. http://www.grida.no/resources/8061

Prüss-Ustün, A., Bartram, J., Clasen, T., Colford, J.M., Cumming, O., Curtis, V. et al. (2014). Burden of disease from inadequate water, sanitation and hygiene in low- and middle-income settings: A retrospective analysis of data from 145 countries. Tropical Medicine & International Health 19(8), 894-905. https://doi.org/10.1111/tmi.12329.

Prüss-Ustün, A., Wolf, J., Corvalán, C., Bos, R. and Neira, M. (2016). Preventing Disease Through Healthy Environments: A Global Assessment of the Burden of Disease from Environmental Risks. Geneva: World Health Organization. http://apps.who.int/iris/bitstream/10665/204585/1/9789241565196.eng.pdf?ua=1.

Qadir, M., Quillerou, E., Nangia, V., Murtaza, G., Singh, M., Thomas, R.J. et al. (2014). Economics of slat-induced land degradation and restoration. *Natural Resources Forum* 38 (4), 282-295. https://doi.org/10.1111/1477-8947.12054.

Quam, V., Rocklöv, J., Quam, M. and Lucas, R. (2017). Assessing greenhouse gas emissions and health co-benefits: A structured review of lifestyle-related climate change mitigation strategies. International Journal of Environmental Research and Public Health 14(5), 468. https://doi.org/10.3390/ijerph14050468

Ramaswami, A., Boyer, D., Nagpure, A., Fang, A., Bogra, S., Bakshi, B. et al. (2017). An urban systems framework to assess the transboundary food-energy-water nexus: Implementation in Delhi, India. Environmental Research Letters 12(2), 1-14. https://doi.org/10.1088/1748-9326/as3555.

Ranghiere, F. and Ishiwatari, M. (eds.) (2014). Learning from Megadisasters: Lessons from the Great East Japan Earthquake. Washington, D.C. World Bank. https://openknowledge.worldbank.org/ bitstream/handle/10986/19884/9781464801532.pdf*sequence=18isAllowed=y

Rieckmann, M. (2012). Future-oriented higher education: Which key competencies should be fostered through university teaching and learning? Futures 44(2), 127-135. https://doi.org/10.1016/j.futures.2011.09.005.

Rieckmann, M. (2018). Learning to transform the world: Key competencies in ESD. In Issues and Trends in Education for Sustainable Development: Education on the Move. Leicht, A., Heiss, J. and Byun, W.J. (eds.). Paris: United Nations Educational, Scientific and Cultural Organization. chapter 2. 39-59. http://unesdoc.unesco.org/images/0026/002614/261445E.pdf

Roche, C., Thygesen, K. and Baker, E. (eds.) (2017). Mine Tailings Storage: Safety is no Accident A UNEP Rapid Response Assessment. Nairobi: United Nations Environment Programme and GRID-Arendal. https://gridarendal-website-live.s3.amazonaws.com/production/documents/sdocument/371/original/RRA MineTailings_lores.pdf?1510660693.

Rockström, J., Steffen, W., Noone, K., Persson, Å., Chapin, F.S., Lambin, E.F. et al. (2009). A safe operating space for humanity. *Nature* 461(7263), 472-475. https://doi.org/10.1038/461472a.

Rodriguez, D., Delgado, A., DeLaquil, P. and Sohns, A. (2013). Thirsty Energy: Securing Energy in a Water-Constrained World. World Bank working paper. Washington, D.C: World Bank. http://documents.worldbank.org/curated/en/835051468168842442/pdf/789230REPLACEM0sty0Energy0204014web.pdf.

Roschangar, F., Sheldon, R.A. and Senanayake, C.H. (2015). Overcoming barriers to green chemistry in the pharmaceutical industry—the Green Aspiration Level $^{\text{\tiny M}}$ concept. Green Chemistry 17(2), 752-768. <u>https://doi.org/10.1039/C4GC01563K.</u>

Rucevska, I., Nellemann, C., Isarin, N., Yang, W., Liu, N., Yu, K. et al. (2015). Waste Crime – Waste Risks: Gaps in Meeting the Global Waste Challenge. A UNEP Rapid Response Assessment. Nairobi: United Nations Environment Programme. http://apps.unep.org/publications/index.php?option=compub8task=download8file-011703 en.

Ruel, G.K. (2011). The (Arctic) show must go on. International Journal: Canada's Journal of Global Policy Analysis 66(4), 825-833. https://doi.org/10.1177/002070201106600411.

Ruth, M. (1995). Thermodynamic constraints on optimal depletion of copper and aluminum in the United States: A dynamic model of substitution and technical change. *Ecological Economics* 15(3), 197-213. https://doi.org/10.1016/0921-8009(95)00053-4.

Sagrario, M.F. and Willoughby, J. (2016). Feminist economics and the analysis of the global economy. The challenge that awaits us. *The Fletcher Forum of World Affairs* 40(2), 15-27. https://static/spacespace.com/static/579fc2ad725e253a86230610/t/57ec6a1d5016e1636a21dc ad/1475111454239/FletcherForum_Sum16_40-2_15-27_FLORO_WILLOUGHBY.pdf.

Samberg, L.H., Gerber, J.S., Ramankutty, N., Herrero, M. and West P.C. (2016). Subnational distribution of average farm size and smallholder contributions to global food production. *Environment Research Letters* 11(12). https://doi.org/10.1088/1748-9326/11/12/124010.

Sauer, P.C. and Seuring, S. (2017). Sustainable supply chain management for minerals. *Journal of Cleaner Production* 151, 235-249. https://doi.org/10.1016/j.jclepro.2017.03.049.

Saunders, L.E., Green, J.M., Petticrew, M.P., Steinbach, R. and Roberts, H. (2013). What are the health benefits of active travel? A systematic review of trials and cohort studies. *PLoS One* 8(8), e69912. https://doi.org/10.1371/journal.pone.0069912.

Saxena, T., Kaushik, P. and Krishna Mohan, M. (2015). Prevalence of E colid 0157:H7 in water sources An overview on associated diseases, outbreaks and detection methods. *Diagnostic Microbiology and Infectious Diseases* 82(3), 249-264. https://doi.org/10.1016/diagnicrobio.2015.03.015

Schauberger, B., Archontoulis, S., Arneth, A., Balkovic, J., Ciais, P., Deryng, D. et al. (2017). Consistent negative response of US crops to high temperatures in observations and crop models. *Nature Communications* 8(13931). https://doi.org/10.1038/ncomms13931.

Scheffer, M. (2016). Anticipating societal collapse: Hints from the stone age. Proceedings of the National Academy of Sciences 113(39), 10733-10735. https://doi.org/10.1073/pnas.1612728113

Schellnhuber, H.J., Rahmstorf, S. and Winkelmann, R. (2016). Why the right climate target was agreed in Paris. Nature Climate Change 6, 649-653. https://doi.org/10.1038/nclimate3013.

Schewe, J., Levermann, A. and Meinshausen, M. (2011). Climate change under a scenario near 1.5 C of global warming: Monsoon intensification, ocean warming and steric sea level rise. Earth System Dynamics 2, 25-258. https://doi.org/10.5194/esd-2-25-2011

Schilling, J., Ide, T., Scheffran, J. and Froese, R. (2017). Resilience and environmental security: Towards joint application in peacebuilding. *Global Change, Peace & Security* 29(2), 1-30. https://doi.org/10.1080/14781158.2017.1305347.

Schlenker, W. and Roberts, M.J. (2009). Nonlinear temperature effects indicate severe damages to US crop yields under climate change. Proceedings of the National Academy of sciences 106(37), 15594-15598. https://doi.org/10.1073/pnas.090685106

Schug, T.T., Johnson, A.F., Birnbaum, L.S., Colborn, T., Guillette, L.J., Jr., Crews, D.P. et al. (2016). Minireview: Endocrine disruptors: Past lessons and future directions. *Molecular Endocrinology* 30(8), 838-847. https://doi.org/10.1210/me.2016-1096.

Schulte, P.A., Roth, G., Hodson, L.L., Murashov, V., Hoover, M.D., Zumwalde, R. *et al.* (2016). Taking stock of the occupational safety and health challenges of nanotechnology: 2000–2015. *Journal of Nanoparticle Research* 18(159), 1–21. https://doi.org/10.1007/s11051-016-3459-1.

Seager, J. (2014) Background and Methodology for Gender Global Environmental Outlook. http://www.unep.org/sites/default/files/ggeo/documents/GGEO_Multi-stakehoder_consultation Background_document_final.pdf

Secretariat of the Convention on Biological Diversity (2012). Global Biodiversity Outlook 4: A Mid-Term Assessment of Progress Towards the Implementation of the Strategic Plan for Biodiversity 2011-2020. Montréal https://www.bd.int/doi/ofbot/foublication/foubd-en.pdf.

Seneviratne, S.I., Nicholls, N., Easterling, D., Goodess, C.M., Kanae, S., Kossin, J. et al. (2012). Changes in climate extremes and their impacts on the natural physical environment: An overview of the IPCC SREX report. EGU General Assembly. Vienna, 22-27 April 2012. 12566 http://adsabs.harvard.edu/abs/2012EGU6A.14125665.

Seto, K., Guneralp, B. and Hutyra, L. (2012). Global forecasts of urban expansion to 2030 and direct impacts on biodiversity and carbon pools. *Proceedings of the National Academy of Sciences of the United States of America* 109(40), 16083-16088. https://doi.org/10.1073/pnas.1211658109.

Seto, K., Shakal, S., Bigio, A., Blanco, H., Delgado, G.C., Dewar, D. et al. (2014). Human settlements, infrastructure and spatial planning. In Climate Change 2014: Mitigation of Climate Change. Contribution of Working Group III to the Fifth Assessment Report of the Intergovernmental Panel on Climate Change. Edenhofer, O., Pichs-Madruga, R., Sokona, Y., Farahani, E., Kadner, S., Seyboth, K. et al. (eds.). Cambridge. chapter 12. 923-1000. http://www.ipcc.ch/pdf/assessment-report/ar5/wg3/ipcc.wg3.ar5.chapter12.pdf

Seto, K.C., Davis, S.J., Mitchell, R.B., Stokes, E.C., Unruh, G. and Ürge-Vorsatz, D. (2016). Carbon lock-in: Types, causes, and policy implications. *Annual Review of Environment and Resources* 41(1), 425-452. https://doi.org/10.1146/annurev-environ-110615-085934.

Sharma, B.M., Bharat, G.K., Tayal, S., Nizzetto, L., Cupr, P. and Larssen, T. (2014). Environment and human exposure to persistent organic pollutants (POPs) in India: A systematic review of recent and historical data. Environmental International 66, 48-64. https://doi.org/10.1016/j.envirt.2014.01.022.

Shrestha, A.B., Agrawal, N.K., Alfthan, B., Bajracharya, S.R., Maréchal, J. and van Oort, B. (eds.) (2015). The Himalayan Climate and Water Atlas: Impact of Climate Change on Water Resources in Five of Asia's Major River Basins. https://diatendal-webstelive.83. amazonaws.com/production/documents/:s.document/20/original/HKHwateratlas2016.screen.pdf?1483646266.

Singer-Brodowski, M., Brock, A., Etzkorn, N. and Otte, I. (2018). Monitoring of education for sustainable development in Germany – insights from early childhood education, school and higher education. Environmental Education Research, 1-16. https://doi.org/10.1080/13504622.2018.1440380.

Skinner, E. (2011). Gender and Climate Change: Overview Report. Brighton: Institute of Development Studies. http://docs.bridge.ids.ac.uk/vfile/upload/4/document/1211/Gender_and_CC_for_web.pdf.

Smith, K.R., Bruce, N., Balakrishnan, K., Adair-Rohani, H., Balmes, J., Chafe, Z. et al. (2014b). Millions dead: How do we know and what does it mean? Methods used in the comparative risk assessment of household air pollution. Annual Review of Public Health 35, 185-206. https://doi.org/10.1146/annurey-publihealth-032013-182356.

Smith, K.R., Woodward, A., Campbell-Lendrum, D., Chadee, D.D., Honda, Y., Liu, Q. et al. (2014a). Human health: Impacts, adaptation, and co-benefits. In Climate Change 2014: Impacts, Adaptation, and Vulnerability, Part A: Global and Sectoral Aspects. Contribution of Working Group II to the Fifth Assessment Report of the Intergovernmental Panel on Climate Change. Field, C.B., Dokken, D.J., Mastrandrea, M.D., Mach, K.J., Billir, T.E., Chattlerjee, M. et al. (eds.). Cambridge: Cambridge University Press. 709-754. http://www.ipoc.ch/pdf/assessment-report/ar5/wg2/WGiJIAR5-Chap11_FINAL.pdf

Solomon, G.M., Morello-Frosch, R., Zeise, L. and Faust, J.B. (2016). Cumulative environmental impacts: Science and policy to protect communities. *Annual Review of Public Health* 37, 83-96. https://doi.org/10.1146/annure-publihealth-032315-021807.

Springmann, M., Clark, M., Mason-D'Croz, D., Wiebe, K., Bodirsky, B.L., Lassaletta, L. et al. (2018). Options for keeping the food system within environmental limits. *Nature* 562, 519–525. https://doi.org/10.1038/s41586-018-0594-0.

Steffen, W., Richardson, K., Rockström, J., Cornell, S.E., Fetzer, I., Bennett, E.M. et al. (2015). Planetary boundaries: Guiding human development on a changing planet. Science 347(6223), 1259855-1259810. https://www.doi.org/10.1126/science.1259855.

Stehle, S. and Schulz, R. (2015). Agricultural insecticides threaten surface waters at the global scale. Proceedings of the National Academy of Sciences 112(18), 5750-5755. https://doi.org/10.1073/ pnas.1500232112.

Strempel, S., Scheringer, M., Ng, C.A. and Hungerbuhler, K. (2012). Screening for PBT chemicals among the "existing" and "new" chemicals of the EU. *Environmental Science and Technology* 46(11), 5680-5687. https://doi.org/10.1021/es3002713.



101



Sun, L.G. (2016). Climate change and the narrative of disaster. In *The Role of International Environmental Law in Disaster Risk Reduction*. Peel, J. and Fisher, D. (eds.). Leiden: Brill. 27-48 http://booksandjournals.brillonline.com/content/books/b9789004318816. 003

Sun, X., Wang, K., Kang, S., Guo, J., Zhang, G., Huang, J. et al. (2017). The role of melting alpine glaciers in mercury export and transport: An intensive sampling campaign in the Qugaqie Basin, inland Tibetan Plateau. Environmental Pollution 220, 936-945. https://doi.org/10.1016/j.envpol.2016.10.079.

Sunderland, T., Achdiawan, R., Angelsen, A., Babigumira, R., Ickowitz, A., Paumgarten, F. et al. (2014). Challenging perceptions about men, women, and forest product use: A global comparative study. World Development 64, S56-S66. http://dx.doi.org/10.1016/j.worlddev.2014.03.003.

Sutton, M.A., Bleeker, A., Howard, C.M., Bekunda, M., Grizzetii, B., de Vries, W. et al. (2013). Our Nutrient World: The Challenge to Produce More Food and Energy with Less Pollution. Edinburgh: Centre for Ecology and Hydrology. http://nora.nerc.ac.uk/id/eprint/500700/1/N500700BK.pdf.

Taylor, P., Cai, M., Hu, A., Meehl, J., Washington, W. and Zhang, G.J. (2013). A decomposition of feedback contributions to polar warming amplification. *American Meteorological Society* 26, 7023-7043. https://doi.org/10.1175/JCI-ID-12-00696.1.

The American Society of Human Genetics, The American Society for Reproductive Medicine, The Endocrine Society, The Genetics Society of America, The Society for Developmental Biology, The Society for Pediatric Urology et al. (2011). Assessing chemical risk: Societies offer expertise. Science 331(6021), 1136. https://doi.org/10.1126/science.331.6021.1136-a.

The Lancet Planetary Health (2018). The natural environment and emergence of antibiotic resistance. The Lancet Planetary Health 2(1). https://doi.org/10.1016/S2542-5196(17)30182-1.

Thompson, R.C., Olsen, Y., Mitchell, R.P., Davis, A., Rowland, S.J., John, A.W.G. et al. (2004). Lost at Sea: Where is all the Plastic? Science 304(5672), 838. https://doi.org/10.1126/science.1094559.

Tijani, J.O., Fatoba, O.O., Babajide, O.O. and Petrik, L.F. (2016). Pharmaceuticals, endocrine disruptors, personal care products, nanomaterials and perfluorinated pollutants: A review. Environmental Chemistry Letters 14(1), 27-49. https://doi.org/10.1007/s.1031-1015-0537-z.

Tilman, D., Balzer, C., Hill, J. and Befort, B.L. (2011). Global food demand and the sustainable intensification of agriculture. *Proceedings of the National Academy of Sciences* 108(50), 20260-20264. https://doi.org/10.1073/pnas.1116437108.

Tilman, D. and Clark, M. (2014). Global diets link environmental sustainability and human health. Nature 515(7528), 518-522. https://doi.org/10.1038/nature13959.

Trenberth, K.E. (2011). Changes in precipitation with climate change. Climate Research 47(1/2), 123-138. https://doi.org/10.3354/cr00953

United Kingdom Government Met Office (2018). An overview of global surface temperatures in 2017.

United Kingdom Government Office for Science (2011). Migration and Global Environmental Change: Future Scenarios. London. https://www.gov.uk/government/uploads/system/uploads/attachment_dataffile/288793/11-1117-migration-global-environmental-change-scenarios.pdf.

United Nations (2014). World Urbanization Prospects: The 2014 Revision, Highlights. ST/ESA/ SER.A/352. New York, NY. https://esa.un.org/unpd/wup/publications/files/wup2014-highlights.pdf

United Nations (2015a). Transforming Our World: The 2030 Agenda For Sustainable Development. New York, NY: United Nations. http://www.un.org/ga/search/view_doc.asp?symbol=A/RES/70/1&Lang=E_.

United Nations (2015b). The World's Women 2015: Trends and Statistics. New York, NY. https://unstats.un.org/unst/gender/downloads/worldswomen/2015_report_ndf

United Nations (2018). World Urbanization Prospects: The 2018 Revision. New York, NY. https://population.un.org/wup/Publications/Files/WUP2018-KeyFacts.pdf.

United Nations Children's Fund (2018). Primary education. https://data.unicef.org/topic/education/

United Nations Children's Fund and World Health Organization (2017). Safely Managed Drinking Water, Geneva. https://data.unicef.org/wp-content/uploads/2017/03/safely-managed-drinking-water

United Nations Convention to Combat Desertification (2017). Global Land Outlook. Bonn. https://knowledge.unccd.int/sites/default/files/2018-06/GL0%20English_Full_Report_rev1.pdf.

United Nations Development Programme (2016). Human Development Report 2016. Human Development for Everyone. New York, NY. http://hdr.undp.org/sites/default/files/2016. human-development-report.ddf.

United Nations Educational Scientific and Cultural Organization (2014). Shaping the Future We Want: UN Decade of Education for Sustainable Development (2005-2014). Paris. https://sustainabledevelopment.un.org/content/documents/1682Shaping%20the%20future%20 we%20want.pdf.

United Nations Educational Scientific and Cultural Organization (2017a). Global Education Monitoring Report 2017/8. Accountability in Education: Meeting our Commitments. Paris. http://unesdoc.unesco.

United Nations Educational Scientific and Cultural Organization (2017b). Education for Sustainable Development Goals: Learning Objectives: Paris. https://europa.eu/capacity4dev/file/69191/download?bkm=Jw3cLunL.

United Nations Entity for Gender Equality and the Empowerment of Women (2014). The World Survey on The Role Of Women In Development 2014: Gender Equality and Sustainable Development. New York NY. https://gest.unu.edu/static/files/world-survey-on-the-role-of-women-in-development-2014.pdf.

United Nations Entity for Gender Equality and the Empowerment of Women (2015). Progress of The World's Women 2015–2016: Transforming Economies, Realizing Rights. New York, NY. http://progress.unwomen.org/en/2015/pdf/UNW.progressreport.pdf.

United Nations Environment Programme (2012). Progress Report on the Chemicals in Products Project, including Proposed Recommendations for Further International Cooperative Action. International Conference on Chemicals Management. Nairob. http://www.saicm.org/Portals/12/doc/MCM3.15.EN.pdf. documents/meetinas/ICDM3/doc/SAICH_ICDM3.15. EN.pdf.

United Nations Environment Programme (2013a). City-Level Decoupling: Urban Resource Flows and the Governance of Infrastructure Transitions. A Report of the International Resource Panel. Swilling, M., Robinson, B., Marvin, S. and Hodson, M. (eds.). Nairobi. http://wedocs.unep.org/handle/20.500.11822/8488.

United Nations Environment Programme (2013b). Global Chemicals Outlook: Towards Sound Management of Chemicals Nairobi. https://sustainabledevelopment.un.org/conterdocuments/1966(bloal%20Chemical.pdf)

United Nations Environment Programme (2013c). Costs of Inaction on the Sound Management of Chemicals. Nairobi. http://wedocs.unep.org/bitstream/handle/20.500.11822/8412/-Costs%20 of%20inaction%20om%20the%20sound%20management%20of%20chemicals-2013Report_Cost_of_inaction_Feb2013.pdf?sequence=3&isAllowed-y.

United Nations Environment Programme (2015). Global Waste Management Outlook. Nairobi. http://apps.unep.org/publications/index.php?ontion=com_pub8task=download&file=011782_en

United Nations Environment Programme (2016a). Global Gender and Environment Outlook. Nairobi. http://wedocs.unep.org/bitstream/handle/20.500.11822/14764/GLOBAL%20GENDER%20AND%20ENVIRONMENT%20OUTLOOK.pdf?sequence=1&isAllowed=v.

United Nations Environment Programme (2016b). GEO-6 Regional Assessment for West Asia. Nairobi. http://wedocs.unep.org/bistream/handle/20.500.11822/7668/GEO West Asia. 201611 pdf?isAllowed-y&sequence=1.

United Nations Environment Programme (2016c). Food Systems and Natural Resources: A Report of the Working Group on Food Systems of the International Resource Panel. Westhoek, H., Ingram, J., Van Berkum, S., Özay, L. and Hajer M. (eds.). Nairobi. <a href="https://www.resourcepanel.org/file/133/dwwn.resourcepanel.org/f

United Nations Environment Programme (2017). Towards a Pollution-Free Planet: Background Report. Nairobi: https://wedocs.unep.org/bitstream/handle/20.500.11822/21800/UNFA.towardspollution_ long%20version_Web.pdf?sequence=1&isAllowed=y.

United Nations Environment Programme, United Nations Entity for Gender Equality and the Empowerment of Women, United Nations Peacebuilding Support Office and United Nations Development Programme (2013). Women and Natural Resources: Unlocking the Peacebuilding Potential. Nairobi. https://reliefweb.int/sites/reliefweb.int/sites/reliefweb.int/sites/resources/UNEP_UN-Women_PBSO_UNDP_gender_NRM_peacebuilding_report%20pdf.pdf.

United Nations Environment Programme and World Health Organization (2013). State of the Science of Endocrine Disrupting Chemicals - 2012. Bergman, Å., Jerrold J. Heindel., Jobling, S., Kidd, K.A. and Zoeller, R.T. (eds.). https://www.who.int/iris/bitstream/10665/78101/1/9789241505031_eng.

United Nations Human Settlements Programme (2011). The Economic Role of Cities. The Global Urban Economic Dialogue Series. Nairobi. https://unhabitat.org/books/economic-role-of-cities/#

United Nations Human Settlements Programme (2014). Sustainable Urban Development and Agenda 2030: UN-Habitat's Programme Framework: PSUP, Transforming the Lives of One Billion Slum Dwellers. Nairobi. https://unhabitat.org/sustainable-urban-development-and-agenda-2030-un-habitats-programme-framework-psup-transforming-the-lives-of-one-billion-slum-dwellers/#

United Nations Human Settlements Programme (2016a). Urbanization and Development: Emerging Future. World Cities Report 2016. Nairobi. https://unhabitat.org/wp-content/uploads/2014/03/.
WCD-8/00/EUR-Deport-0/16 pdf

United Nations Human Settlements Programme (2016b). Pretoria Declaration on Informa. Settlements. Nairobi. https://unhabitat.org/pretoria-declaration-on-informal-settlements/a

United Nations Office for Disaster Risk Reduction (2014). The Economic and human impact of disasters in the last ten years. https://www.unisdr.org/files/42862.economichumanimpact20052014.unisdr.pdf

United Nations Office for Disaster Risk Reduction (2015). Sendai Framework for Disaster Risk Reduction 2015-2030. http://www.unisdr.org/files/43291_sendaiframeworkfordrren.pdf.

United Nations World Water Assessment Programme (2017). The United Nations World Water Development Report 2017. Wastewater: The Unitenped Resource. Paris: United Nations Educational, Scientific and Cultural Organization. http://unesdoc.unesco.org/images/0024/002471/224158e.pdf

United States National Oceanic and Atmospheric Administration (2017). 2016 marks three consecutive years of record warmth for the globe. National Oceanic and Atmospheric Administration http://www.noaa.gov/stories/2016-marks-three-consecutive-years-of-record-warmth-for-globe

United States National Oceanic and Atmospheric Administration (2018). 2017 was 3rd warmest year on record for the globe. http://www.noaa.gov/news/noaa-2017-was-3rd-warmest-year-on-record-for

United States National Snow and Ice Data Center (2017). Arctic sea ice 2017: Tapping the brakes in September. [National Snow and Ice Data Center http://nsidc.org/arcticseaicenews/2017/10/(Accessed: I November 2018).

Urry, J. (2010). Consuming the planet to excess. Theory, Culture & Society 27(2-3), 191-212. https://doi.org/10.1177/0263276409355999.

Vanbergen, A.J. (2013). Threats to an ecosystem service: Pressures on pollinators. Frontiers in Ecology and the Environment 11(5), 251-259. https://doi.org/10.1890/120126.

Vanwalleghem, T., Gómez, J.A., Infante Amate, J., González de Molina, M., Vanderlinden, K., Guzmán, G. et al. (2017). Impact of historical land use and soil management change on soil erosion and agricultural sustainability during the Anthropocene. Anthropocene 17, 13-29. https://www.doi.org/10.1016/j.jancene.2017.01.002.

Vaughan, D.G., Comiso, J.C., Allison, I., Carrasco, J., Kaser, G., Kwok, R. et al. (2013). Observations: Cryosphere. In Climate Change 2013: The Physical Science Basis. Contribution of Working Group I to the Fifth Assessment Report of the Intergovernmental Panel on Climate Change. Stocker, T.F., Qin, D., Plattner, G.-K., Tignor, M., Allen, S.K., Boschung, J. et al. (eds.). Cambridge: Cambridge University Press. chapter 4. 317-382. http://www.ipcc.ch/pdf/assessment-report/ar5/wg1/WG1AR5. Chapter04.

Vermeulen, S.J., Campbell, B.M. and Ingram, J.S.I. (2012). Climate change and food systems. Annual Review of Environment and Resources 37, 195-222. https://doi.org/10.1146/annurev-environ-020411-130608.

Villasante, S., do Carme García-Negro, M., González-Laxe, F. and Rodríguez, G.R. (2011). Overfishing and the common fisheries policy: (Un)successful results from TAC regulation? Fish and Fisheries 12(1), 34-50. https://doi.org/10.1111/j.1467-2979.2010.00373.x

von Schneidemesser, E., Monks, P.S., Allan, J.D., Bruhwiler, L., Forster, P., Fowler, D. et al. (2015). Chemistry and the linkages between air quality and climate change. *Chemical Reviews* 115(10), 3856-3897. https://doi.org/10.1021/acs.chemrev.5b00089.

Walker, C.L., Rudan, I., Liu, L., Nair, H., Theodoratou, E., Bhutta, Z.A. et al. (2013). Global burden of childhood pneumonia and diarrhoea. Lancet 381(9875), 1405-1416. https://doi.org/10.1016/S0140-6736(13)60222-6.

Wall, B., Derham, J. and O'Mahony, T. (eds.) (2016). Ireland's Environment 2016: An Assessment. Wexford: Ireland Environmental Protection Agency. http://www.epa.ie/pubs/reports/indicators/ SoE_Report_2016.pdf.

Waller, C.L., Griffiths, H.J., Waluda, C.M., Thorpe, S.E., Loaiza, I., Moreno, B. et al. (2017). Microplastics in the Antarctic marine system: An emerging area of research. Science of The Total Environment 598, 220-227. https://www.doi.org/10.1016/j.scitotenv.2017.03.283.

Wallinga, D., Rayner, G. and Lang, T. (2015). Antimicrobial resistance and biological governance: Explanations for policy failure. *Public Health* 129(10), 1314-1325. https://doi.org/10.1016/j.puhe.2015.08.012.

Wals, A.E.J. (2015). Beyond Unreasonable Doubt. Education and Learning For Socio-Ecological Sustainability in the Anthropocene. Wageningen: Wageningen University. <u>https://arjen.wals.files.wordpress.com/2016/02/8412100972.vb.inauquratie-wals.oratieboekje.v02.pdf</u>.

Wals, A.E.J. and Lenglet, F. (2016). Sustainability citizens: Collaborative and disruptive social learning. In Sustainability Citizenship in Cities: Theory and Practice. Horne, R., Fien, J., Beza, B. and Nelson, A. (eds.). London: Routledge. chapter 5. https://www.taylorfrancis.com/books/e/9781317391081/chapters/10.4324%2P9781315678405-14



Watson, M. (2015). The UN decade of ESD. What was achieved in Scotland 2005–2014. Applied Environmental Education & Communication 14(2), 90-96. https://doi.org/10.1080/153301 5X.2014.971980.

Weng, Z., Jowitt, S.M., Mudd, G.M. and Haque, N. (2015). A detailed assessment of global rare earth element resources: Opportunities and challenges. Economic Geology 110(8), 1925-1952. http://dx.doi.org/10.2113/econgeo.110.8.1925.

Wernick, I.K. and Ausubel, J.H. (1997). Industrial Ecology: Some Directions for Research. New York, NY: The Rockefeller University. https://phe.rockefeller.edu/ie_agenda/.

Wernick, I.K., Herman, R., Govind, S. and Ausubel, J.H. (1996). Materialization and dematerialization: Measures and trends. *Daedalus* 125(3), 171-198. https://phe.rockefeller.edu/Daedalus/Demat/.

Whitmee, S., Haines, A., Beyrer, C., Boltz, F., Capon, A.G., de Souza Dias, B.F. et al. (2015). Safeguarding human health in the Anthropocene epoch: Report of The Rockefeller Foundation—Lancet Commission on planetary health. The Lancet 386(10007), 1973-2028. https://doi.org/10.1016/S0140-6736(15)60901-1.

Wiek, A., Bernstein, M.J., Foley, R.W., Cohen, M., Forrest, N., Kuzdas, C. et al. (2016). Operationalising competencies in higher education for sustainable development. In Routledge Handbook of Higher Education for Sustainable Development. Barth, M., Michelsen, G., Thomas, I. and Rieckmann, M. (eds.). London: Routledge, chapter 16. 241-260. https://www.routledgehandbooks.com/doi/10.4324/9781315852249.ch16

Wiek, A., Withycombe, L. and Redman, C.L. (2011). Key competencies in sustainability: A reference framework for academic program development. Sustainability Science 6(2), 203-218. https://doi.org/10.1007/s11625-011-0132-6.

Wiggington, N., Fahrenkamp-Uppenbrink, J., Wible, B. and Malakoff, D. (2016). Cities are the future. Science 352(6288), 904-905. https://doi.org/10.1126/science.352.6288.904.

Williams, A.P., Allen, C.D., Macalady, A.K., Griffin, D., Woodhouse, C.A., Meko, D.M. et al. (2013). Temperature as a potent driver of regional forest drought stress and tree mortality. *Nature Climate Change* 3(3), 292-297. https://doi.org/10.1038/nclimate1693.

Winsemius, H.C., Jongman, B., Veldkamp, T.I.E., Hallegatte, S., Bangalore, M. and Ward, P.J. (2018). Disaster risk, climate change, and poverty. Assessing the global exposure of poor people to floods and droughts. *Environment and Development Economics* 23(3), 328-348. https://doi.org/10.1017/S1355770X17000444.

Wolf, K.L. and Robbins, A.S.T. (2015). Metro nature, environmental health, and economic value. Environmental Health Perspectives 123(5), 390-398. https://doi.org/10.1289/ehp.1408216.

Wolk, A. (2017). Potential health hazards of eating red meat. *Journal of Internal Medicine* 281(2), 106-122. https://doi.org/10.1111/joim.12543.

World Energy Council (2016). World Energy Trilemma: Defining measures to accelerate the energy transition. London: https://www.worldenergy.org/wp-content/uploads/2016/05/World-Energy-Trilemma: lull-report 2016 web.pdf.

World Health Organization (1948). Constitution of the World Health Organization. Geneva http://www.who.int/governance/eb/who_constitution_en.pdf

World Health Organization (2008). Closing the Gap in a Generation: Health Equity Through Action on the Social Determinants of Health. Geneva. http://apps.who.int/iris/ bitstream/10665/43943/1/9789241563703_eng.pdf.

World Health Organization (2014). Health in All Policies: Helsinki Statement. The 8th Global Conference on Health Promotion. Helsinki, 10-14 June 2013. World Health Organization, Geneva http://apps.who.int/fiss/blstream/10665/1126361/19789241506908.eng.pdf/2ua=1

World Health Organization and United Nations Children's Fund (2017). Progress on Drinking Water, Sanitation and Hygiene: 2017 Update and SDG Baselines. Geneva. https://www.unicef.org/publications/files/Progress on Drinking Water Sanitation.and Hygiene...2017.pdf.

Wunder, S., Noack, F. and Angelsen, A. (2018). Climate, crops, and forests: A pan-tropical analysis of household income generation. *Environment and Development Economics* 23(3), 279-297. https://doi.org/10.1017/S1355770X18000116.

Yao, T., Thompson, L., Yang, W., Yu, W., Gao, Y., Guo, X. et al. (2012). Different glacier status with atmospheric circulations in Tibetan Plateau and surroundings. Nature Climate Change 2, 663-667. https://doi.org/10.1038/nclimate1580.

Yin, J., Overpeck, J., Peyser, C. and Stouffer, R. (2018). Big jump of record warm global mean surface temperature in 2014-2016 related to unusually large oceanic heat releases. Geophysical Research Letters 45(2), 1069-1078. https://doi.org/10.1002/2017Gl.076500.

Zhang, M., Zeiss, M.R. and Geng, S. (2015). Agricultural pesticide use and food safety. California's model. *Journal of Integrative Agriculture* 14(11), 2340-2357. https://doi.org/10.1016/S2095-3119(15)61126-1.

Zhao, C., Liu, B., Piao, S., Wang, X., Lobell, D.B., Huang, Y. et al. (2017). Temperature increase reduces global yields of major crops in four independent estimates. *Proceedings of the National Academy of Sciences of the United States of America* 114(35), 9326-9331. https://doi.org/10.1073/pnas.1701762114

Ziska, L.H. and Dukes, J.S. (eds.) (2014). Invasive Species and Global Climate Change CABI Invasives Series. https://www.cabi.org/bookshop/book/9781780641645.

