# International Journal of Microwave and Wireless Technologies

cambridge.org/mrf

# **Research Paper**

**Cite this article:** Stanley M *et al.* (2024) RF and microwave metrology for quantum computing – recent developments at the UK's National Physical Laboratory. *International Journal of Microwave and Wireless Technologies*, 1–9. https://doi.org/10.1017/ S1759078724000369

Received: 12 December 2023 Revised: 5 March 2024 Accepted: 14 March 2024

#### **Keywords:**

cryogenic; dilution refrigerator; microwave calibration; microwave metrology; probe station; quantum computing; S-parameter

**Corresponding author:** Manoj Stanley; Email: manoj.stanley@npl.co.uk

© The Author(s), 2024. Published by Cambridge University Press in association with The European Microwave Association. This is an Open Access article, distributed under the terms of the Creative Commons Attribution licence (http://creativecommons. org/licenses/by/4.0), which permits unrestricted re-use, distribution and reproduction, provided the original article is properly cited.



# RF and microwave metrology for quantum computing – recent developments at the UK's National Physical Laboratory

Manoj Stanley (), Xiaobang Shang, Murat Celep, Martin Salter, Sebastian de Graaf, Tobias Lindstrom, Sang-Hee Shin, James Skinner, Dilbagh Singh, Daniel Stokes, Manognya Acharya and Nick Ridler

National Physical Laboratory, Teddington, UK

#### Abstract

Development of large-scale quantum computing systems will require radio frequency (RF) and microwave technologies operating reliably at cryogenic temperatures down to tens of milli-Kelvin (mK). The quantum bits in the most promising quantum computing technologies such as the superconducting quantum computing are designed using principles of microwave engineering and operated using microwave signals. The control, readout, and coupling of qubits are implemented using a network of microwave components operating at various temperature stages. To ensure reliable operation of quantum computing systems, it is critical to ensure optimal performance of these microwave components and qubits at their respective operating temperatures, which can be as low as mK temperatures. It is, therefore, critical to understand the microwave characteristics of waveforms, components, circuits, networks, and systems at cryogenic temperatures. The UK's National Physical Laboratory (NPL) is focussed on developing new microwave measurement capabilities through the UK's National Quantum Technologies Programme to address various microwave test and measurement challenges in quantum computing. This includes the development of various measurement capabilities to characterize the microwave performance of quantum and microwave devices and substrate materials at cryogenic temperatures. This paper summarizes the roadmap of activities at NPL to address these microwave metrology challenges in quantum computing.

## Introduction

Quantum technologies, such as quantum computing, utilize quantum mechanical principles such as superposition and entanglement to achieve significant advances in computing power. This requires the development of quantum components such as qubits and microwave and electro-optic components that function at extremely low temperatures to implement, observe, and manipulate these phenomena in a precisely controlled manner. The development of quantum computing technologies must also be underpinned at every level with traceable metrology to ensure consistent capability and market confidence.

The most promising quantum computing technologies poised to achieve near-term quantum advantage rely on RF and microwave waveforms, components, circuits, systems, and networks operating reliably at temperatures from room temperature down to tens of milli-Kelvin (mK) to perform quantum operations [1]. The performance of these RF elements needs be characterized at their operating temperature by measuring various electrical parameters such as scattering (S-) parameters, power, and noise. Some aspects of microwave metrology applicable to quantum computing are summarized in Fig. 1.

The quantum operations are orchestrated using pulsed RF signals (waveforms) from control and test equipment, typically, operating at room temperature which pass through various cryogenic temperature stages to the quantum processors deployed at temperatures down to tens of mK as shown in Fig. 2. Consequently, this control and readout chain utilizes a network of RF components and circuits operating at various temperatures including cryogenic temperatures. For example, the control system consisting of RF signal generators and analyzers (for qubit control and readout) is typically operated at room temperatures, whereas low noise amplifiers (used to improve qubit readout fidelity) are operated at around 3 K while qubits and parametric amplifiers are operated at mK temperatures. It is critical to characterize the microwave performance of such devices at their operating temperature to ensure optimal performance of quantum computers developed using such components.

RF metrology capabilities at room temperatures have been developed principally to address measurement challenges in telecommunications and defense industries. Recently,



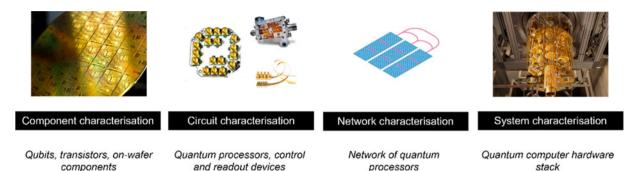


Figure 1. Aspects of RF metrology in quantum computing.

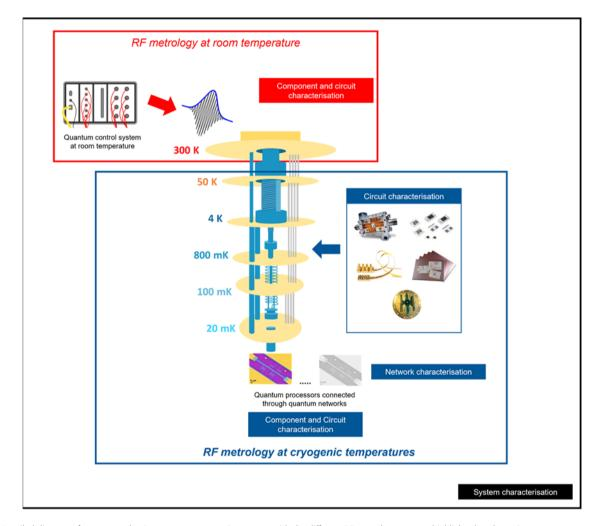


Figure 2. Detailed diagram of a superconducting quantum computing system with the different RF metrology aspects highlighted at the various stages.

research labs have been adapting these measurement facilities to support quantum computing applications. While RF and microwave metrology at room temperatures are mostly well understood and at an advanced stage of maturity, its implementation at cryogenic temperatures requires a lot more understanding and development to address the measurement challenges at these temperatures. This paper summarizes the measurement facilities at National Physical Laboratory (NPL) to facilitate RF and microwave-related metrology requirements for quantum computing.

# Challenges in RF characterization at cryogenic temperatures

Accurate characterization of microwave devices in the cryogenic environment benefits quantum computing by supporting the development of active and passive cryo-electronic devices, cables and interconnects, multiplexers, quantum and RF integrated circuits (ICs), flux quantum electronics, cryo-CMOS technologies, quantum hardware packaging, and parametric amplifiers. Typical

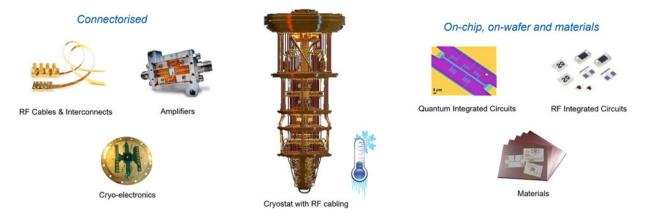


Figure 3. Typical RF and microwave components used in quantum computing.

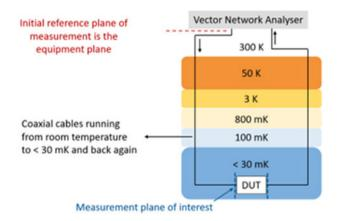


Figure 4. Typical interfacing of DUTs at cryogenic temperatures.

RF and microwave components used in quantum computers are shown in Fig. 3.

Recent research in this area has focused on developing measurement systems to characterize microwave and quantum devices at temperatures down to tens of mK. These include the S-parameter measurement system to characterize coaxial connectorized devices [2–6], on-chip devices [7–9], on-wafer devices [10], and substrate materials [11]. These devices under test (DUTs) are typically operated inside a cold, isolated environment such as a dilution refrigerator and interfaced with room temperature test equipment such as a Vector Network Analyzer (VNA) using microwave cabling and components. Such a setup is shown in the schematic in Fig. 4. The cryogenic device measurements are usually adversely affected by the cables and other components inside the dilution refrigerator, which need to be "corrected" using specialized calibration techniques to gain a better understanding of the device behavior.

## S-parameter characterization

The RF performance of components used in quantum computers can be characterized by measuring their S-parameters. These describe the relationship between different ports of the electrical network at RF frequencies in terms of the amplitude and phase change of the transmitted and reflected signals as a function of frequency, rather than the voltage and current representation used at lower frequencies. These can be utilized to extract other useful information such as the electrical properties of transmission lines, equivalent circuit models, material properties, crosstalk, and losses. A comprehensive characterization of active and nonlinear devices also requires RF power and noise measurement capabilities in addition to S-parameter characterization.

In order to measure the "true" S-parameters of the DUT, a calibration scheme that shifts the reference planes of the measurement to the terminals of the DUT needs to be implemented. In this way, imperfections in the VNA itself as well as effects due to the intervening passive and active components up to the ports of the VNA are de-embedded from the measured results. The Sparameter calibration process implemented at room temperature typically involves connection of calibration standards, either manually or automatically using an electronic calibration (ECal) kit, to the measurement reference planes. Mechanical connection of calibration standards to perform calibration at cryogenic temperatures requires multiple cooling cycles to perform complete measurement of standards and devices. This is not a very practical approach and creates drift-related measurement errors. ECal units consist of electronics devices and standards which could change in performance at cryogenic temperatures. Hence, it is not practical to implement either of these approaches at cryogenic temperatures. Instead, specially developed calibration standards and techniques are deployed close to the DUT to perform calibrated S-parameter measurements at cryogenic temperatures.

Various capabilities and techniques have been developed at NPL to characterize accurate calibrated S-parameter measurements of devices at room temperature at RF and microwave frequencies. These capabilities are useful to understand the variation in performance of RF and microwave devices due to variations in temperature. In addition to this, there are extended capabilities at millimeter wave and sub-terahertz frequencies at room temperature to characterize coaxial connectorized devices (up to 90 GHz), waveguide connectorized devices (up to 750 GHz), on-chip and on-wafer devices (up to 750 GHz), and dielectric materials (up to 750 GHz). Most of the quantum computing applications are currently utilizing RF and microwave frequencies (40 GHz and below) or optical frequencies to control and readout qubits. However, with advancements in test and instrumentation capabilities at millimeter-wave frequencies due to requirements in 6G + communication systems, it is possible that future quantum computing systems would utilize intermediate millimeter-wave frequencies to address some of the scaling challenges in quantum computing. This is evident from

recently published research trials for testing wireless interface in these frequency bands [12].

Recently, NPL has initiated programs to develop S-parameter measurements systems at cryogenic temperatures down to mK temperatures. The S-parameters of the devices can be characterized at cryogenic temperatures using two approaches - cryostat-based in-situ characterization and characterization using cryogenic probe station. The respective approach is chosen based on the application, type of device packaging, measurement temperature, and accuracy requirement. For example, the cryostat-based approach is useful when the device requires continuous characterization as the quantum computer is in operation. Examples include the characterization of qubits and readout amplifiers which vary in performance due to operating conditions. Coaxial connectorized devices can only be characterized using the cryostat-based approach. Both approaches can be utilized for characterizing on-chip and on-wafer devices and dielectric materials. Characterizing on-wafer devices and materials using a cryogenic probe station has the potential to achieve better accuracy due to direct probing, eliminating the effects of interconnects used to interface DUTs to fixture such as bond wires. Currently, the cryostat-based approach can be used to perform device characterization down to temperatures of tens of mK, whereas characterization using probe station is typically limited to 2 K. Recently, an automated probing system inside the mK stage of a dilution refrigerator was implemented at NIST for characterization of on-wafer devices, which enabled on-wafer measurements at mK temperatures using a hybrid approach [10].

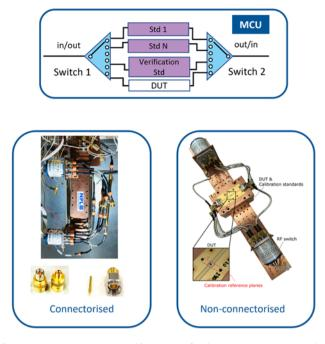
#### Cryostat-based in-situ measurements

The core of NPL's cryogenic S-parameter characterization capability lies in the microwave calibration units (MCUs) that are deployed inside a dilution refrigerator that interfaces with a VNA operating at room temperature. This enables calibrated S-parameter measurements of DUTs at cryogenic temperatures down to tens of mK. The calibration unit houses the cryogenic compatible calibration standards and DUTs.

The dilution refrigerator (Bluefors XLD series) used for our cryogenic measurements is split into six stages of decreasing temperatures (~300 K, ~50 K, ~3 K, ~800 mK, ~100 mK, and 30 mK) and consists of thermalized and attenuated RF lines and DC lines running through each of these stages. The RF lines are realized as semi-rigid microwave cables and contain various microwave components such as attenuators, filters, and amplifiers from the input side to the output side to support operation of quantum circuits.

Different measurement architectures have been developed to characterize S-parameters of classical RF and microwave devices [2–7] and quantum devices [8, 9] with up to two ports. These have been compared and summarized in paper [13]. There is ongoing activity at NPL to characterize devices with up to four ports at cryogenic temperatures down to tens of mK. This would help to characterize the performance of quantum processors and multiport microwave devices such as switches, circulators, etc. with more than two ports. When characterizing quantum devices at mK temperatures, high attenuation coaxial lines are used to minimize thermal radiation to the DUT to observe quantum phenomenon. This reduces the dynamic range of measurements and requires usage of broadband amplifiers and directional couplers to facilitate broadband S-parameter measurements [9].

Microwave switches that are operated by means of electrical pulses are used in NPL's calibration units to select the respective standard/DUT during the measurements as shown in Fig. 5.



**Figure 5.** Cryogenic microwave calibration unit for characterizing connectorized devices [5] and non-connectorized devices (on-chip, on-wafer, and materials) [7, 11] using cryostat-based approach.

The calibration standards are designed and implemented inside the MCU depending on the type of DUT packaging. For example, coaxial connectorized calibration standards have been developed for characterizing devices packaged using coaxial connectors. Substrate-based transmission line standards have been developed to characterize non-connectorized on-chip devices or substrate materials as shown in Fig. 5. An MCU deployed inside the mK stage of a dilution refrigerator to characterize on-chip devices is shown in Fig. 6(a). A 2 dB cryogenic attenuator IC was characterized as an example. The calibrated transmission coefficient measurements of the device at 15 mK is shown in Fig. 6(b). Reduced transmission can be observed at around 5 GHz, for the results at mK temperatures. This is due to the degradation of the bond wires connected to one of the device ports due to the low temperature, thereby, creating a strong impedance mismatch. The measurements demonstrated that calibrated S-parameters can shed light on the DUT performance as well as temperature-related effects on the DUT interfacing. The use of switches introduces systematic errors due to the differences in electrical length and loss of the microwave switch paths and the cables connected to it. These errors are not present in typical room temperature applications as switches are not used in metrology grade setup to perform device characterization. Currently, there is an ongoing effort to quantify and correct for this effect to improve these measurements at cryogenic temperatures.

The effective permittivity of a grounded coplanar waveguide (GCPW) line on the substrate material has been characterized at mK temperatures [11]. This was achieved by observing the experimentally determined propagation constant of the transmission lines after the calibration process. The effective permittivity was then extracted from the observed propagation constant. This technique was used to characterize the performance Rogers RO4350B substrate at mK temperatures as shown in Fig. 7. This substrate material is commonly used in high-frequency applications.

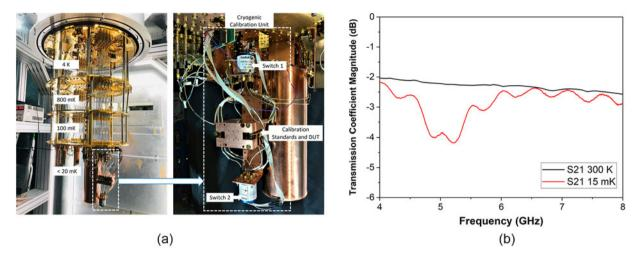
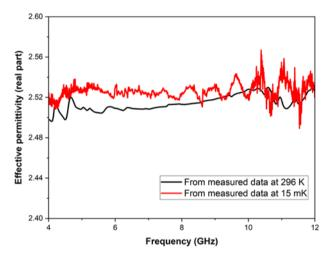


Figure 6. (a) The NPL S-parameter measurement system for characterization of non-connectorized devices with calibration unit deployed inside the mK stage of a dilution refrigerator [7]; (b) calibrated transmission coefficient of a 2 dB attenuator IC.



**Figure 7.** Comparison of the effective permittivity of a GCPW line on the substrate material (Rogers RO4350B) from measurement results at room temperature and cryogenic temperature [11].

## On-wafer probe station-based measurements

The realization of fully scaled-up quantum computers, based on many qubits, will require microwave on-wafer measurements of on-chip or wafer-level planar ICs. With cryogenic on-wafer measurements, the DUT can be characterized at cryogenic temperatures directly, without the need for additional connectors or interfaces. Figure 8 exhibits on-wafer S-parameter measurement of a coplanar waveguide (CPW) transmission line, with the reference planes indicated. These reference planes can be shifted through proper de-embedding. On-wafer S-parameter measurement at cryogenic temperatures has been reported in prior work, including those at 4 K [14, 15] and less than 20 mK [10] temperatures.

NPL has been developing cryogenic on-wafer S-parameter measurement capability, in collaboration with Royal Holloway, University of London (RHUL). More specifically, the adaptation and improvement of a cryogenic probe station for microwave probing (at around 4 K), and the development of bespoke calibration and verification standards based on CPW structures. These standards were fabricated from high-resistivity silicon substrates

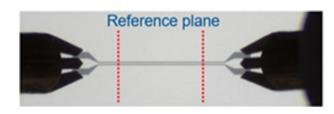


Figure 8. Microscopic image of an on-wafer S-parameter measurement of a CPW transmission line.

and selectively metallized using niobium and gold. Figure 9 shows CAD drawings of the wafer. Such cryogenic on-wafer measurement capabilities will help facilitate current and future developments in commercial quantum computers.

Development of this new cryogenic probing capability is facilitated by NPL's extensive knowledge and experience with on-wafer measurements at room temperature. Compared to on-wafer measurements at room temperature, measurements at cryogenic temperatures require more preparation time (to meet the vacuum and temperature requirements) and pose other challenges. These challenges include considerable vibrations generated from the cooling system, limited visibility during probing in that lights from the microscope increases the chuck temperature, and difficulty in landing the probes that are far away from the positioners. Additional efforts are also required to determine the expected behavior of the cryogenic calibration standards, which usually involve thin-film structures and substrates whose properties at cryogenic temperatures need to be characterized/understood beforehand. The room temperature probing system at NPL, shown in Fig. 10, enables accurate S-parameter measurement of planar passive or active circuits operating at frequencies as high as 750 GHz. Such measurements facilitate the development of monolithic microwave ICs for millimeter-wave and terahertz wireless communication systems, which are also being utilized for quantum computing applications [16]. The cryogenic probe station being developed at RHUL is shown in Fig. 11.

#### **RF** power characterization

Microwave power is one of the critical parameters for characterization of active and nonlinear microwave devices such as amplifiers,

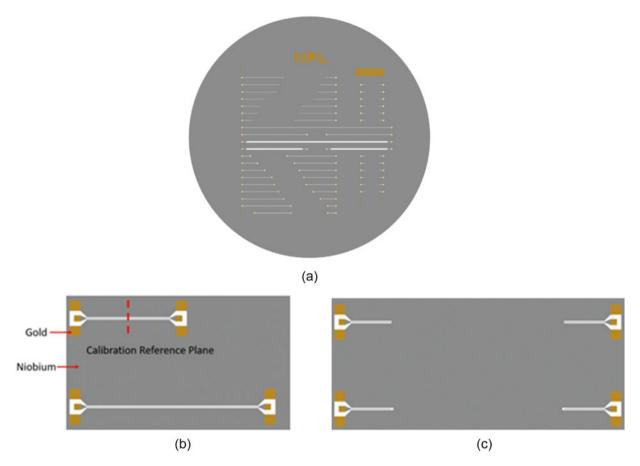


Figure 9. CAD drawing (a) layout of cryogenic on-wafer calibration standards; (b) thru, including reference plane indicator (top) and line (bottom); and (c) reflect standards: open (top) and short (bottom).

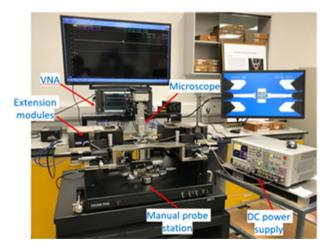


Figure 10. Photograph of the probing system for room temperature measurements at NPL.

filters, mixers, etc. It is also essential to know input and output powers which are necessary to operate the systems effectively and with confidence. Microwave power is defined through characterizing a measurement standard known as a thermistor mount or power sensor using a DC substitution method. The traceable dc parameters are voltage and resistance which are obtained using Josephson junction and quantum Hall measurement systems respectively.

The application of power metrology at room temperature is well known, and research has been ongoing for more than 60 years [17-20]. Capabilities have been developed at NPL to perform traceable and accurate power measurements for coaxial devices up to 50 GHz and waveguide devices up to 110 GHz. RF power measurements at cryogenic temperatures are needed to facilitate characterization of active and nonlinear devices for quantum computing. It is not possible to use the room temperature techniques directly for cryogenic applications. This is because of change in performance of the standards at cryogenic temperatures. This includes changes in impedance of resistors used in thermal-based sensors, response of power sensors (e.g., thermocouple or thermistor response), etc. There is very little published research on power measurement standards and methods to define microwave power with SI traceability at cryogenic temperature. One method is to produce microwave power in the cryogenic ambient. Reference [21] proposes to obtain microwave power from a Josephson arbitrary waveform synthesizer. This method is newly proposed and is currently at an early stage of development. Another method is to measure microwave power using a quantum-based power sensor. This method has been proposed in paper [22] to measure power from -110 dBm to -90 dBm. The power sensor uses dc power for SI traceability. Capabilities are also being developed at NPL to perform RF power measurements at cryogenic temperatures. This work includes power measurement at cryogenic temperatures down to 15 mK using various thermal-based sensing techniques. Another approach involving the transfer of known




Figure 11. Measurement setup showing the cryogenic probe station: (a) internal view showing the probe arms and the DUT chuck and (b) external view.

power at room temperature to cryogenic temperatures is also being investigated. This technique can be implemented by measuring loss in the transmission line using the S-parameter measurement techniques discussed previously.

# **Noise characterization**

Noise in a receiving system obscures weak signals and sets a limit to the smallest signal that the system can reliably process, i.e., to the system sensitivity. In superconducting quantum computing low-noise amplifiers play a significant role in accurately inferring the qubit state. Accurate noise measurements are important for controlling and verifying the noise added by system components. Noise power is often expressed as a noise temperature. The noise added by an amplifier is expressed in terms of either noise figure or effective input noise temperature. The dependence of amplifier noise on source impedance is quantified by the noise parameters [23–25].

At NPL, amplifier noise figure (or, equivalently, effective input noise temperature) is measured at room temperature by the cold source method implemented using a VNA [26]. The S-parameters of the amplifier under test (AUT) are first measured using the VNA which allows the gain of the AUT to be computed. With the RF source in the VNA turned off, noise power at the output of the amplifier is measured for several different source impedances presented to the input of the amplifier. The different source impedances are realized by an ECal unit connected at the input to the amplifier. The noise figure of the AUT is extracted for each source impedance by de-embedding the noise figure of the noise receiver. The gain, bandwidth, and noise figure of the receiver are determined in a calibration step. From the measurements of noise figure of the AUT versus source impedance, the noise parameters of the AUT are determined. The noise figure of the AUT corresponding to any source impedance can be computed from the noise parameters. An alternative commonly used method for measuring amplifier noise, the Y-factor method, requires two noise sources with different known noise temperatures (a "hot" source and a "cold" source) to be connected in turn to the input of the amplifier and for the output noise to be measured for each. The two noise sources are assumed to have the same reflection coefficient. The Y-factor method can be applied in combination with varying the source impedance.

Implementing noise measurement system at cryogenic temperatures relies on the development of calibrated noise source and variable impedance generators suitable for cryogenic temperatures. Currently, NPL is investigating methods for measuring the matched noise properties of the amplifier which include (i) the cold attenuator method [27] in which an attenuator is placed at the amplifier input inside the cryostat with hot and cold noise sources applied at the input to the cryostat; (ii) the Y-factor method applied using a termination at the amplifier input inside the cryostat fitted with a heater and thermometer to control and monitor its temperature to provide different levels of noise [27]; and (iii) an application of the cold source method using a source termination at the input to the amplifier inside the cryostat with auxiliary measurements being used to characterize the amplifier gain and the properties of the input and output lines [28]. Methods for measuring the noise parameters of cryogenic amplifiers place the source impedance tuner either outside [29] or inside [30] the cryostat. With the source impedance tuner outside of the cryostat, losses in the input line may restrict the range of impedances that can be presented to the input of the amplifier. The receiver used to measure noise at the output of the AUT is generally placed outside the cryostat at the RF output port while the noise source(s) connected to the input of the AUT could be placed either outside or inside the cryostat. Implementing these techniques at cryogenic temperatures will require development and deployment of automated measurement and calibration techniques inside the cryostat.

## Conclusion

The UK's NPL is currently developing new microwave measurement capabilities at cryogenic temperatures through the UK's National Quantum Technologies Programme to address the shortage of cryogenic microwave test and measurement facilities in the UK. This includes the development of capabilities to characterize S-parameters, power, and noise of various devices at temperatures down to tens of mK. The capabilities will help to characterize coaxial connectorized devices and non-connectorized devices such as on-chip, on-wafer devices, and substrate materials. These cryogenic measurement capabilities will be used to support industry and academia in creating new and improved devices for quantum computing. Acknowledgements. This work was supported by the UK government's Department for Science, Innovation and Technology (DSIT) through the UK National Quantum Technologies Programme. The authors would like to thank Prof. Vladimir Antonov (Royal Holloway, University of London) for supporting the cryogenic on-wafer measurement work.

**Competing interests.** The authors report no conflict of interest.

#### References

- 1. Bardin JC, Slichter DH and Reilly DJ (2021) Microwaves in quantum computing. *IEEE Journal of Microwaves* 1(1), 403–427.
- Ranzani L, Spietz L, Popovic Z and Aumentado J (2013) Two-port microwave calibration at millikelvin temperatures. *Review of Scientific Instruments* 84, 034704.
- Simbierowicz S, Monarkha VY, Singh S, Messaoudi N, Krantz P and Lake RE (2022) Microwave calibration of qubit drive line components at millikelvin temperatures. *Applied Physics Letters* 120, 054004.
- Skinner J, Stanley M, Urbonas J, de Graaf S, Lindström T and Ridler NM (2023) Characterizing precision coaxial air lines as reference standards for cryogenic S-parameter measurements at milli-Kelvin temperatures. In *IEEE MTT-S International Microwave Symposium*, USA, 561–564.
- Stanley M, Shin S-H, Skinner J, Urbonas J and Ridler NM (2023) Characterising scattering parameters of coaxial microwave devices at millikelvin temperatures for quantum computing technologies. In *European Microwave Conference (EuMC)*, Berlin, Germany.
- 6. Shin S-H, Stanley M, Skinner J, de Graaf S and Ridler NM (2024) Broadband coaxial S-parameter measurements for cryogenic quantum technologies. *IEEE Transactions on Microwave Theory and Techniques* (*Early Access*).
- Stanley M, Parker-Jervis R, de Graaf S, Lindström T, Cunningham JE and Ridler NM (2022) Validating S-parameter measurements of RF integrated circuits at milli-Kelvin temperatures. *Electronics Letters* 58, 614–616.
- Ranzani L, Spietz L and Aumentado J (2013) Broadband calibrated scattering parameters characterization of a superconducting quantum interference device amplifier. *Applied Physics Letters* 103, 022601.
- Stanley M, de Graaf S, Hönigl-Decrinis T, Lindström T and Ridler NM (2022) Characterizing scattering parameters of superconducting quantum integrated circuits at milli-Kelvin temperatures. *IEEE Access* 10, 43376–43386.
- Wei EM, Chamberlin RA, Kilmer N, Kast J, Connors JA and Williams D (2023) On-wafer vector-network-analyzer measurements at mK temperatures. *IEEE Journal of Microwaves* 3(2), 587–598.
- 11. Stanley M, Parker-Jervis R, Skinner J, de Graaf S, Lindström T, Cunningham JE and Ridler NM (2023) Determination of the permittivity of transmission lines at milli-Kelvin temperatures. *IEEE Access* 11, 60626–60634.
- Wang J, Ibrahim MI, Harris IB, Monroe NM, Khan MI, Yi X, Englund DR and Han R (2023) THz cryo-CMOS backscatter transceiver: A contactless 4 Kelvin-300 Kelvin data interface. In *IEEE International Solid-State Circuits Conference (ISSCC)*, San Francisco, CA, USA, 504–506.
- Stanley M, de Graaf S, Shin S-H, Skinner J, Lindstrom T and Ridler NM (2023) Recent progress in microwave metrology at milli-Kelvin temperatures for quantum technologies at the UK's National Physical Laboratory. ARMMS.
- West JT, Kurlej A, Wynn A, Rogers C, Gouker MA and Tolpygo SK (2022) Automatic 4 K cryogenic probe station for DC and microwave measurements on 150-mm and 200-mm wafers. In *IEEE/MTT-S International Microwave Symposium*, Denver, CO, USA, 237–240.
- Shokrolahzade E, Sebastiano F, Mubarak F, Babaie M and Spirito M (2023) Impedance standard substrate characterization and EM model definition for cryogenic and quantum-computing applications. In *IEEE/MTT-S International Microwave Symposium - IMS 2023*, San Diego, CA, USA, 557–560.
- 16. Wang J, Ibrahim MI, Harris IB, Monroe NM, Khan MIW, Yi X, Englund DR and Han R (2023) 34.1 THz cryo-CMOS backscatter

transceiver: A contactless 4 Kelvin-300 Kelvin data interface. In *IEEE International Solid-State Circuits Conference (ISSCC)*, San Francisco, CA, USA, 504–506.

- 17. Macpherson AC and Kerns DM (1955) A microwave microcalorimeter. *Review of Scientific Instruments* **26**, 27–33.
- Oldfield LC, Ide JP and Griffin EJ (1985) A multistate reflectometer. *IEEE Transactions on Instrumentation and Measurement* 34(2), 198–201.
- Clark RF (1986) The microcalorimeter as a national microwave power standard. Proceedings of the IEEE, 74(1), 102–104.
- 20. Fantom AE (1990) Radio frequency and microwave power measurement. *IEE Electrical Measurement Series* 7, 1.
- Brevik JA, Boaventura AS, Babenko AA, Castellanos-Beltran MA, Flowers-Jacobs NE, Fox AE, Hopkins PF, Dresselhaus PD, Williams DF and Benz SP (2020) Cryogenic calibration of the RF Josephson arbitrary waveform synthesizer. In *Conference on Precision Electromagnetic Measurements (CPEM)*, Denver, CO, USA, 1–2.
- 22. Girard JP, Lake RE, Liu W, Kokkoniemi R, Visakorpi E, Govenius J and Möttönen M (2023) Cryogenic sensor enabling broad-band and traceable power measurements. *Review of Scientific Instruments* **94**, 054710.
- 23. Randa J (2023) Precision Measurement of Microwave Thermal Noise. New Jersey: Wiley.
- 24. Kerr AR and Randa J (2010) Thermal noise and noise measurements—A 2010 update. *IEEE Microwave Magazine* 11, 40–52.
- (1983) Fundamentals of RF and microwave noise figure measurements. Hewlett Packard Application Note 57-1. https://www.keysight.com/gb/ en/assets/7018-06808/application-notes/5952-8255.pdf (accessed 1 July 2023).
- (2014) High-accuracy noise figure measurements using the PNA-X series network analyzer, Keysight Technologies, https://www.keysight.com/gb/ en/assets/7018-02539/application-notes/5990-5800.pdf (accessed 1 June 2023).
- Fernandez JE (1998) A noise-temperature measurement system using a cryogenic attenuator. TMO Progress Report 42-135.
- Randa J, Gerecht E, Gu D and Billinger RL (2006) Precision measurement method for cryogenic amplifier noise temperatures below 5 K. *IEEE Transactions on Microwave Theory & Techniques* 54(3), 1180–1189.
- 29. Rolfes I, Musch T and Schiek B (2001) Cryogenic noise parameter measurements of microwave devices. *IEEE Transactions on Instrumentation and Measurement* 50(2), 373–376.
- Sheldon A, Belostotski L, Mani H, Groppi CE and Warnick KF (2021) Cryogenic noise-parameter measurements: Recent research and a fully automated measurement application. *IEEE Microwave Magazine* 22, 52–64.



**Manoj Stanley** (Member, IEEE) completed his Ph.D. degree in electrical engineering from the University of Liverpool in 2019. Currently, he is working at the UK's National Physical Laboratory as a Senior Research Scientist in the Electromagnetic Technologies group. He has led and supported the development of metrology for next-generation computing and communication technologies and high-frequency electronic

applications. Currently, he is developing high-frequency metrology capabilities to characterize quantum and microwave devices at cryogenic temperatures for quantum computing applications.



Xiaobang Shang (Senior Member, IEEE) is a Principal Scientist at the National Physical Laboratory (NPL), Teddington, UK. He has authored or coauthored more than 110 scientific articles on microwave measurements and microwave circuits. Dr. Shang is a member of IEEE MTT-S Technical Committee (TC)-3 and TC-21 and an Associate Editor for the IEEE Microwave and Wireless Technology Letters. He is the representative of Group 4 countries

(UK, Ireland, Gibraltar, and Malta) on the European Microwave Association (EuMA) General Assembly, for a 3-year term (2022–2024).



**Murat Celep** (Senior Member, IEEE) received the technician degree from the Tekirdag Vocational Schools of University of Trakya, Edirne, Turkiye, in 1992, the B.Eng. degree from the Department of Electronics and Communication Engineering, Kocaeli University, Kocaeli, Turkiye, in 1999, and the M.Sc. and Ph.D. degrees from the Department of Electronics and Communication Engineering, Kocaeli University, in 2004 and 2013, respectively.

He was with the National Metrology Institute of Turkey (TUBITAK UME) from 1997 to 2020. Since 2020, he has been with the National Physical Laboratory (NPL), Teddington, UK. His research interest includes power, S-parameters, impedance, attenuation, and noise measurements at RF and microwave frequencies.



**Martin Salter** (Member, IEEE) is a Senior Research Scientist in the Electromagnetic Technologies Group at the National Physical Laboratory in Teddington, UK. He received a B.Sc. degree in physics from the University of Manchester, UK and an M.Sc. degree in microwave engineering from University College London, UK. His interests include precision high-frequency electrical measurements.

Sebastian De Graaf works at National Physical Laboratory.



**Tobias Lindstrom** received a degree in engineering physics from Chalmers University of Technology in 2000 and his Ph.D. degree in physics in 2005. He is currently a Principal Scientist in the Department of Quantum Technology at the National Physical Laboratory. His main research interests are in the field of superconducting quantum circuits, in particular superconducting quantum processors.



Sang-hee Shin (Member, IEEE) was born in Seoul, South Korea, in 1992. He received the M.Eng. degree in aeronautical engineering and the Ph.D. degree in electrical and electronic engineering from Imperial College London, London, UK, in 2018 and 2022, respectively. He joined the National Physical Laboratory, UK, as a Higher Research Scientist with the Department of Electromagnetic and Electrochemical Technologies. His research interests include designing and manufacturing RF

and quasi-optical devices for microwave and millimeter-wave applications using additive manufacturing techniques.



James Skinner (Member, IEEE) joined the Electromagnetic Measurements group at UK's National Physical Laboratory in 2016. He specializes in impedance metrology and VNA calibration. He is involved in the maintenance of Primary National Standards for impedance measurements and the maintenance & development of traceability to the SI for S-parameter measurement systems operating at frequencies ranging from a few kHz

to sub-THz.

**Dilbagh Singh** is a Research Scientist for the National Physical Laboratory in Teddington, UK, in the Department of Electromagnetic and Electrochemical Technologies. He has more than 25 years' experience working in industrial, academic, and government scientific research establishments. He received the B.Eng. in electrical and electronic engineering in 1995 and earned his Ph.D. degree in microwave and millimeter-wave active antennas in 1998 from the University of Birmingham in Birmingham, UK. His main area of interest is in the development of methods for making accurate electrical measurements of active devices at very high frequencies.





**Daniel Stokes** (Member, IEEE) received the M.Phys. degree in physics with astrophysics from the University of Kent, Canterbury, UK, in 2012. He is currently a Higher Research Scientist with the Electromagnetic Measurements Group, National Physical Laboratory (NPL), Teddington, UK, with a focus on S-parameters and power traceability in guided wave mediums.

Manognya Acharya is a Higher Scientist working in the Quantum Computing Circuits group at the National Physical Laboratory, UK. Her research interests include many aspects of superconducting qubits. This involves calibrating and scaling quantum circuits and developing metrological methods to characterize large-scale quantum circuits. Manognya obtained her M.Sc. in electrical engineering and information technology from Darmstadt University of Applied Sciences,

Germany, in 2021 prior to joining NPL.



Nick M. Ridler received the B.Sc. degree from King's College London, University of London, London, UK, in 1981. He is currently Head of Science for Electromagnetic and Electrochemical Technologies at the UK's National Physical Laboratory (NPL). He is also an Honorary Professor at the Universities of Glasgow and Liverpool, UK, and a Visiting Professor at the Universities of Kent, Leeds, and Strathclyde, UK. He is also a Non-Executive Director of LA

Techniques Ltd. He has more than 40 years of experience working in industrial, government, and academic research establishments. His main area of research is accurate high-frequency electromagnetic measurements (from 1 kHz to 1 THz). He is an NPL Fellow and a Fellow of the Institute of Electrical and Electronics Engineers (IEEE), the Institution of Engineering and Technology (IET), and the Institute of Physics (IOP). He was the General Chair of the 2021 European Microwave Week.