The first inspiration of life, therefore, is a very complicated process: the glottis must be opened, the posterior wall of the trachea must contract, and by its contraction unfold the curled cartilages, converting a closed into an open tube.

The bearing of these points on the judicious use of artificial respiration is obvious. The glottis must be opened, the tracheal surfaces separated, and then only is artificial respiration possible by methods like Silvester's.

\*\*Archer Ryland.\*\*

Hektoen, L., and Rappaport, B. (Chicago).—The Use of Kaolin to remove Bacteria from the Throat and Nose. "Journ. Amer. Med. Assoc.," June 12, 1915.

From investigations made with kaolin in the Durand Hospital for Infectious Diseases, Drs. Hektoen and Rappaport found that when applied in the form of a dry powder kaolin removes not only diphtheria bacilli, but practically all bacteria from the nose and throat in the course of three to four days. The success of this treatment is due to the great absorptive power of kaolin and appears to depend largely on the free and thorough distribution of kaolin over the mucous surfaces. For this purpose the kaolin is blown into the nose six or seven times a day at two hour intervals, and for application to the throat the patient is instructed to swallow as slowly possible one third teaspoonful of kaolin four or five times an hour during the day. Kaolin is not irritative, and when taken into the mouth it gives rise to a feeling of grittiness.

Birkett (Rogers).

McIntyre, Donald.—The Vaccine Treatment of Scarlet Fever. "Brit. Journ. of Children's Diseases," No. 131, vol. xi, November, 1914.

A statistical record of a number of cases, including those complicated by nasal and aural discharges. In most cases no attempt was made to isolate all the organisms present. The cultures were made on ordinary agar and incubated for twenty-four hours. The organisms were then suspended in normal saline to which 0.5 per cent. carbolic acid had been added, and afterwards heated in a bath at 60° C. for an hour.

An initial dose of 100 millions was given; this was repeated at intervals of five days, the number of organisms being increased at each successive injection, until a maximum of 1600 millions was reached.

The author is of opinion that the success of vaccine treatment in scarlatinal cases with nasal and aural discharges is difficult to prove; but from his experience he is led to the conclusion that, with regard to nasal discharges, a cure is accelerated by vaccine treatment. Its comparative failure in aural cases he attributes to the multiplicity of organisms—especially diphtheroid organisms—often present in the discharge.

J. B. Horgan.

### NOTES AND QUERIES.

The Managers of the Royal Infirmary, Glasgow, have appointed Dr. Peter Napier Grant, Glasgow, Surgeon to the Out-patient Department for Diseases of the Throat and Nose.

### BISMUTH IN ŒSOPHAGEAL THERAPEUTICS.

"I have noticed that patients suffering from ulcerating cancers or from ulcers resulting from the impaction of foreign bodies or from injuries, and from other forms of acute œsophagitis, have been relieved by the swallowing of bismuth paste which has been given in connection with a radiographic examination. Bismuth emulsion or bismuth made into a paste with a little water is therefore the ideal medium or base for the administration of analgesic powders."—Dr. Wm. Hill.

### NOW READY.

33rd Year. About 1,000 pages. 10/- net. Enriched with many Illustrations in the Text, and 71 Plates in Colour and Black and White.

A new and very legible type is used in the production of this issue, and in every respect its contents fully maintain the high reputation won by its predecessors.

### THE

# MEDICAL ANNUAL, 1915.

A YEAR BOOK OF TREATMENT, AND PRACTITIONER'S INDEX.

A DICTIONARY OF MODERN THERAPEUTICS, A DICTIONARY OF NEW TREATMENT, with a Special Section for NAVAL & MILITARY SURGERY.

### Contributors:

E. WYLLYS ANDREWS, A.M., M.D., Chicago. SIR CHAS. BENT BALL, BART., M.D., F.R.C.S. JOSEPH G. BLUMFELD, B.A., M.D. FRANCIS D. BOYD, c.m.g., M.D., F.R.C.P. FRANCIS J. CHARTERIS, M.B., B.CH. G. LENTHAL CHEATLE, c.v.o., c.b., f.r.c.s. JOHN D. COMRIE, M.A., M.D. CAREY F. COOMBS, M.D., M.R.C.P. JOHN S. FRASER, M.B., CH.B., F.R.C.S. HERBERT FRENCH, M.A., M.D., F.R.C.P. BRYDEN GLENDINING, M.S., M.B., F.R.C.S. EDWARD W. GOODALL, M.D., B.S. FRANCIS W. GOYDER, B.A., M.B., F.R.C.S. ERNEST W. HEY GROVES, M.D., M.S., F.R.C.S. OSKAR C. GRUNER, M.D. Lond. C. THURSTAN HOLLAND, M.R.C.S., L.R.C.P. ROBERT HUTCHISON, M.D., F.R.C.P.

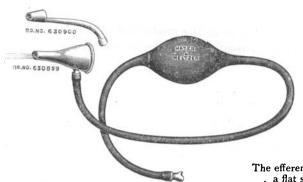
COL. LOUIS A. LA GARDE, U.S.A. Army Medical Corps (Retired). FREDERICK LANGMEAD, M.D., F.R.C.P. E. G. GRAHAM LITTLE, M.D., F.R.C.P. CHARLES FRED. MARSHALL, M.D., F.R.C.S. KEITH W. MONSARRAT, M.B., F.R.C.S. JOS. J. PERKINS, M.A., M.B., F.R.C.P. BEDFORD PIERCE, M.D., F.R.C.P. JOSEPH PRIESTLEY, B.A., M.D., D.P.H. SIR LEONARD ROGERS, Lt.-Col. 1.M.S., M.D., F.R.C.S., Calcutta. A. RENDLE SHORT, M.D., B.S., F.R.C.S. PURVES STEWART, M.A., M.D., F.R.C.P. A. HUGH THOMPSON, M.A., M.D. J. W. THOMSON WALKER, F.R.C.S. A. GASCOIGNE WILDEY, Dep. Surg.-Gen., R.N. JOHN H. YEARSLEY, F.R.C.S.

Lancet.—"We have nothing but praise for this Annual."

BRISTOL, ENG.: JOHN WRIGHT & SONS, LTD. LONDON: SIMPKIN, MARSHALL, HAMILTON, KENT & CO., ALTD.

## MAYER & MELTZER,

Surgical Instrument Makers.



# "Emandem" Aural Syringe

Devised by P. FERGUSON, F.R.C.S.Eng.

The efferent tube fitted into a speculum gives . a flat stream of water.

The outflow from the speculum being greater than the ingoing stream, considerable force may be used without danger.

The operator has the meatus under inspection while syringing, and can manœuvre to remove any foreign body.

The smaller nozzle shown in engraving forms a safe syringe to entrust to a patient for self-use.

"Emandem"

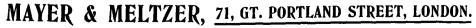
## Improved Metallic

## Filament Lamp.

(Registered Design.)

Gives a light of intense brilliancy (40-50 c.p.), almost equal to the Nernst Lamp, which is now unobtainable.

Full particulars on application.

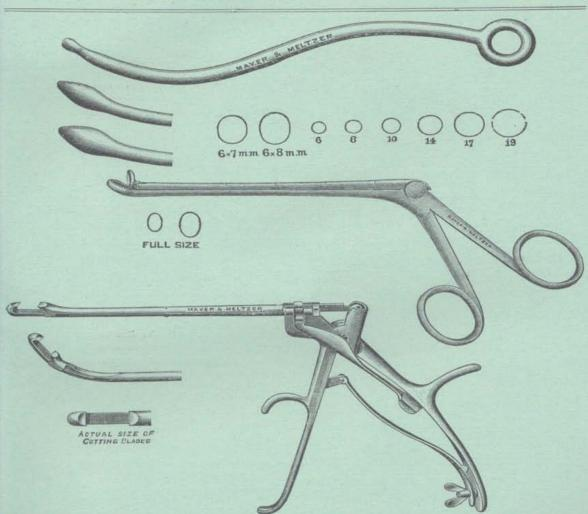


And at MELBOURNE, CAPETOWN, JOHANNESBURG.

MAYER & MELTZEP

## MAYER & MELTZER,

Surgical Instrument Makers.
ESTABLISHED OVER FIFTY YEARS.



Instruments as used by Dr. Watson-Williams for the Intra-Nasal Operation for Frontal Sinus Suppuration.

(See JOURNAL OF LARYNGOLOGY, May, 1914.

Full Particulars on application.

MAYER & MELTZER, 71, GREAT PORTLAND ST., LONDON.

Branches: MELBOURNE: CAPE TOWN; JOHANNESBURG.

## The "Allenburys" (MARK) (MEDICATED) Throat Pastilles

Efficient



Palatable

The basis of the "Allenburys" Throat Pastilles is a special pâte de jujube. The pastilles are demulcent, soluble and palatable, and contain accurate amounts of pure active drugs. They dissolve slowly and uniformly, so ensuring the thorough suffusion of the mucous membrane, and the prolonged continuous direct effect of the active ingredients.

The following pastilles are largely used, and have been found from long practical experience to be very efficacious.

No. 9. Menthol, Cocaine and Red Gum

Menthol, gr. 1/20th; Cocaine, gr. 1/20th; Red Gum, gr. 2

No. 23. Eucalyptus and Red Gum

Eucalyptus, & minim of the Oil; Red Gum, gr. 1

No. 28. Compound Guaiacum

Guaiacum, gr. 1; Chlorate of Potash, gr. 2; Red Gum, gr. 4

No. 29. Compound Rhatany Extract of Rhatany, gr. 2; Cocaine Hydrochlor, gr. 1/20th

No. 38. Chlorate of Potash, Borax and Cocaine Chlorate of Potash, gr. 2; Borax, gr. 1; Cocaine, gr. 1/20th

No. 75. Formaldehyde and Menthol

Formaldehyde, min. 1; Menthol, gr. 1/40th

No. 77. Formaldehyde and Cinnamon Oil

Formaldehyde, min. 1; Ol. Cinnamon, min. 1

1/- box of any variety, with detailed list, free to Medical Men in Great Britain.

IMPORTANT.—To ensure the supply of these active and reliable medicinal products, medical men should designate the "ALLENBURYS" Pastilles in their prescriptions.

## Allen & Hanburys Ltd. London