Epidemiology and Psychiatric Sciences

cambridge.org/eps

Original Article

Cite this article: Marchi M, Travascio A, Uberti D, De Micheli E, Grenzi P, Arcolin E, Pingani L, Ferrari S, Galeazzi GM (2023). Post-traumatic stress disorder among LGBTQ people: a systematic review and meta-analysis. *Epidemiology and Psychiatric Sciences* **32**, e44, 1–10. https://doi.org/ 10.1017/S2045796023000586

Received: 19 January 2023 Revised: 15 June 2023 Accepted: 19 June 2023

Keywords

LGBTQ; mental health; post-traumatic stress disorder; trauma

Corresponding author: Gian Maria Galeazzi; Email: gianmaria.galeazzi@unimore.it

© The Author(s), 2023. Published by Cambridge University Press. This is an Open Access article, distributed under the terms of the Creative Commons Attribution-NonCommercial-ShareAlike licence (http:// creativecommons.org/licenses/by-nc-sa/4.0), which permits non-commercial re-use, distribution, and reproduction in any medium, provided the same Creative Commons licence is used to distribute the re-used or adapted article and the original article is properly cited. The written permission of Cambridge University Press must be obtained prior to any commercial use.



Post-traumatic stress disorder among LGBTQ people: a systematic review and meta-analysis

Mattia Marchi^{1,2} , Antonio Travascio¹, Daniele Uberti¹, Edoardo De Micheli¹, Pietro Grenzi¹, Elisa Arcolin², Luca Pingani^{1,2}, Silvia Ferrari^{1,2} and Gian M. Galeazzi^{1,2}

¹Department of Biomedical, Metabolic and Neural Sciences, University of Modena and Reggio Emilia, Modena, Italy and ²Dipartimento ad Attività Integrata di Salute Mentale e Dipendenze Patologiche, Azienda USL-IRCCS di Reggio Emilia, Reggio Emilia, Italy

Abstract

Aims. Lesbian, gay, bisexual, transgender and queer people (LGBTQ) are at increased risk of traumatization. This systematic review aimed to summarize data regarding the risk of post-traumatic stress disorder (PTSD) for LGBTQ people and their subgroups.

Methods. Medline, Scopus, PsycINFO and EMBASE were searched until September 2022. Studies reporting a comparative estimation of PTSD among LGBTQ population and the general population (i.e., heterosexual/cisgender), without restrictions on participants' age and setting for the enrolment, were identified. Meta-analyses were based on odds ratio (OR and 95% confidence intervals [CI]), estimated through inverse variance models with random effects.

Results. The review process led to the selection of 27 studies, involving a total of 31,903 LGBTQ people and 273,842 controls, which were included in the quantitative synthesis. Overall, LGBTQ people showed an increased risk of PTSD (OR: 2.20 [95% CI: 1.85; 2.60]), although there was evidence of marked heterogeneity in the estimate ($I^2 = 91\%$). Among LGBTQ subgroups, transgender people showed the highest risk of PTSD (OR: 2.52 [95% CI: 2.22; 2.87]) followed by bisexual people (OR: 2.44 [95% CI: 1.05; 5.66]), although these comparisons are limited by the lack of data for other sexual and gender minorities, such as intersex people. Interestingly, the risk of PTSD for bisexual people was confirmed also considering lesbian and gay as control group (OR: 1.44 [95% CI: 1.07; 1.93]). The quality of the evidence was low.

Conclusions. LGBTQ people are at higher risk of PTSD compared with their cisgender/heterosexual peers. This evidence may contribute to the public awareness on LGBTQ mental health needs and suggest supportive strategies as well as preventive interventions (e.g., supportive programs, counselling, and destigmatizing efforts) as parts of a tailored health-care planning aimed to reduce psychiatric morbidity in this at-risk population.

Introduction

Despite continuing actions put to achieve social recognition and legal rights, in many areas of the world, sexual minorities are still highly exposed to traumatization (International Lesbian, Gay, Bisexual, Trans and Intersex Association, 2015). A growing body of evidence underlined that the lesbian, gay, bisexual, transgender and queer people (LGBTQ) are more exposed to traumatic events in life, including hate crimes, intimate partner violence and sexual assaults (Mongelli et al., 2019; Roberts et al., 2010; Seelman et al., 2017; Trombetta and Rollè, 2022; Walters et al., 2013). Also, a higher prevalence of childhood abuse was found among sexual minority children, which accounted for up to half of mental health disparities by sexual orientation, especially for post-traumatic stress disorder (PTSD) (Roberts et al., 2012). According to the diagnostic criteria, PTSD is developed in response to events that overpower the adaptative ability of the person, and the listed traumatic experiences entail being directly exposed to death, threatened death or severe personal damage, including physical or sexual assault (Long et al., 2008). The core clinical features of PTSD are that people tend to re-experience the traumatic event intrusively, with detrimental consequences on personal functioning and high psychological suffering (Pai et al., 2017; Sareen, 2014). In addition, PTSD revealed as a multidimensional disorder, with different neurobiological underpinnings, including alterations of the sympathetic nervous system (De Berardis et al., 2015, 2020). Over the years, the literature identified as traumatic also less intense situations, but for which the traumatic potential consists in the systematic repetition of the experience, such as being persecuted and discriminated against, especially for invariable personal characteristics such as race, religious beliefs, gender and sexual orientation

(Alessi et al., 2013; Auxéméry, 2018; Keating and Muller, 2020; Livingston et al., 2022; Solomon et al., 2021). The Minority Stress Model proposed by Meyer (2003), provides a theoretical framework for understanding the ways in which repeated traumas can lead to an increased prevalence of mental disorders among sexual minorities. Research showed that sexual minorities' minority stress can lead to emotional dysregulation, social and interpersonal conflicts and negative cognition that can mediate the association with poor mental health outcomes (Hatzenbuehler, 2009; Marchi et al., 2022a; Mongelli et al., 2019). Moreover, internalized homophobia has been shown to predict PTSD symptom severity in sexual minorities with a history of trauma (Gold et al., 2011). LGBTQ groups are also at increased risk of suicidal behaviours, and that has been hypothesized to be a consequence of the experience of repeated discrimination (Livingston et al., 2022; Marchi et al., 2022a). Therefore, recognizing and addressing PTSD may have an impact on psychopathology translationally.

Our study aimed to explore the risk of PTSD in the LGBTQ population compared with non-LGBTQ individuals, independent of the type or intensity of the trauma to which individuals may have been exposed. The secondary goal was to detail the risk of PTSD among different subgroups such as gay, lesbian, bisexual, transgender, intersex and queer individuals, compared with cisgender heterosexual ones.

Methods

This systematic review and meta-analysis was performed according to the Preferred Reporting Items for Systematic Reviews and Meta-Analyses (PRISMA) guidelines (Page *et al.*, 2021). The protocol of this study was registered with PROSPERO (CRD42022354616).

Data sources and search strategy

We searched the PubMed (Medline), Scopus, PsycINFO and EMBASE databases until September 30, 2022, using the strategy outlined in the Supplementary Table S1 of the Appendix. With the aim to maximize the number of studies included, no restrictions regarding the language of publication or publication date were set.

Eligibility criteria

We included observational studies reporting a comparative estimation of rate of PTSD among the LGBTQ population vs. the general population (i.e., heterosexual cisgender—controls), without any restriction on participants' age or setting of the enrolment.

We excluded reviews, case reports, case series and studies that did not report data for the measurements of the outcome in the targeted population. We only included studies published in peerreviewed journals, excluding conference abstracts and dissertations. If data from the same sample were published in multiple works, we considered only that study reporting more exhaustive information. Sample overlap was ruled out through a careful check of the registration codes as well as the place and year(s) of sampling.

Terms and definitions

LGBTQ status was defined as self-reported. PTSD diagnosis had to be defined according to standard operational diagnostic criteria (i.e., according to the Diagnostic and Statistical Manual of Mental Disorders [DSM] (American Psychiatric Association, 2013) or the International Classification of Diseases [ICD] (World Health Organization, 2018)). We also included studies where PTSD diagnosis was made according to the score on validated psychometric tools, operationalized to ICD or DSM definition.

Data collection and extraction

Four authors (MM, DU, EDM and AT) preliminarily reviewed titles and abstracts of retrieved articles. The initial screening was followed by the analysis of full texts to check compliance with inclusion/exclusion criteria. A standardized form was used for data extraction. Information concerning the year of publication, country, setting, name of the study/cohort, characteristics of study participants (sample size, age, percentages of men and women), LGBTQ status and PTSD rates among the LGBTQ groups and the controls were collected by two authors (MM and PG) independently. Extraction sheets for each study were cross-checked for consistency, and any disagreement was resolved by discussion within the research group.

Statistical analyses

The meta-analysis was performed by comparing PTSD rates between controls vs. overall LGBTQ people and controls vs. each LGBTQ subgroup. Pooled odds ratios (ORs) with 95% confidence intervals (95% CIs) were generated using inverse variance models with random effects (DerSimonian and Laird, 1986). The results were summarized using forest plots. Standard Q tests and the I^2 statistic (i.e., the percentage of variability in prevalence estimates attributable to heterogeneity rather than sampling error or chance, with values of $I^2 \ge 75\%$ indicating high heterogeneity) were used to assess between-study heterogeneity (Higgins and Thompson, 2002). Leave-one-out analysis and metaregression were performed to examine sources of between-study heterogeneity.

If the meta-analysis included more than 10 studies (Sterne *et al.*, 2011), funnel plot analysis and the Egger test were performed to test for publication bias. The Egger test quantifies bias captured in the funnel plot analysis using the value of effect sizes and their precision (i.e., the standard errors) and assumes that the quality of study conduct is independent of study size. If analyses showed a significant risk of publication bias, the 'trim and fill' method was employed to estimate the number of missing studies and the adjusted effect size (Duval and Tweedie, 2000; Sterne *et al.*, 2008; Sutton, 2000; Terrin *et al.*, 2003). All the analyses were performed in R (RStudio Team, 2021) using *meta* and *metafor* packages (Balduzzi *et al.*, 2019; Viechtbauer, 2010). Statistical tests were two-sided and used a significance threshold of *p*-value < 0.05.

Risk of bias assessment and the GRADE

Bias risk in the included studies was independently assessed by five reviewers (AT, DU, EDM, PG and EA), using the Cochrane risk of bias tool (Higgins *et al.*, 2011). Each item on the risk of bias assessment was scored as high, low or unclear, and the GRADE tool was used to assess the overall certainty of evidence (Schünemann *et al.*, 2013). Further information is available in the Supplementary Appendix.

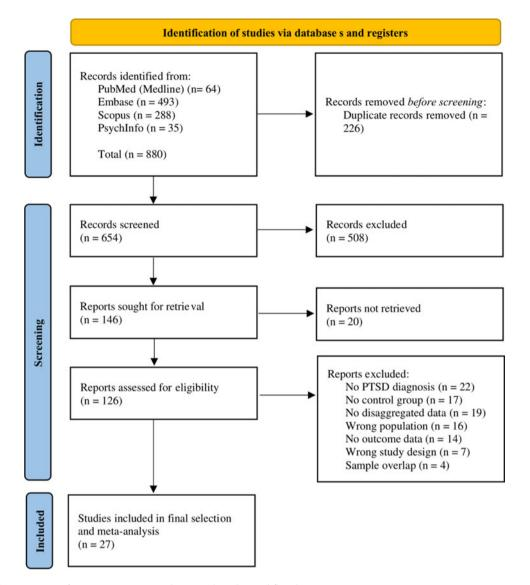


Figure 1. Preferred reporting items for systematic reviews and meta-analyses (PRISMA) flow diagram.

Results

Study characteristics

Figure 1 summarizes the paper selection process: from 654 records screened on title and abstract, 126 full texts were analysed. The review process led to the selection of 27 studies (Alba *et al.*, 2022; Bettis *et al.*, 2020; Brewerton *et al.*, 2022; Brown and Jones, 2016; Burns *et al.*, 2015; Caceres *et al.*, 2019; Carey *et al.*, 2022; Evans-Polce *et al.*, 2020; Flentje *et al.*, 2019; Carey *et al.*, 2021; Harper *et al.*, 2021; Hatzenbuehler *et al.*, 2009; Holloway *et al.*, 2021; Jeffery *et al.*, 2021; Lehavot and Simpson, 2014; Livingston *et al.*, 2022; Lucas *et al.*, 2012; Rodriguez-Seijas *et al.*, 2019; Schefter *et al.*, 2022; Terra *et al.*, 2022; Walukevich-Dienst *et al.*, 2019; Wang *et al.*, 2021; Weiss *et al.*, 2015; Whitbeck *et al.*, 2004), referring to 27 different samples, leading to a total of 273,842 controls (i.e., heterosexual or cisgender) and 31,903 LGBTQ people, which were included in the quantitative synthesis.

On average across the studies, the assigned sex at birth was female for 53.5% of participants (range: from 0% to 100%).

The mean age of participants across the studies ranged from 14.7 to 60 years old (median age across the studies was 26.4). The selected studies were conducted in four countries: US (n = 24; 88.9%), Australia, Brazil and Kenya (n = 1 each; 3.7%). All the studies included were published in the last 20 years. Data collection begun after 2000 for most of the studies (n = 20; 74.1%), before 2000 for three studies (11.1%), and not reported in four studies (14.8%). PTSD was defined according to DSM (n = 16; 59.3%), ICD (n = 3; 11.1%), self-reported (n = 3; 11.1%) and validated psychometric scales (n = 5; 18.5%). Sample weights ranged from 6.3% to 1.3%.

All study characteristics are summarized in Table 1.

Narrative synthesis of the type of trauma reported across the studies

Besides PTSD diagnosis, 16 (59.3%) studies also collected information about the type of trauma experienced by participants. However, it is worth noting that the studies investigated traumatic experiences without necessarily establishing a temporal or

Author, year	Country	Date	Study design	N LG (% females)	N B (% females)	NT (% females)	N other SM (% females)	N LGBTQ+ (% females)	N controls (% females)	Females (%)	Age, mean (range)
Alba <i>et al.</i> , 2022	Australia	2017	Cross-sectional	756 (32.1)	NR	NR	NR	756 (32.1)	NR	NR	NR (NR)
Bettis <i>et al.</i> , 2020	NSA	2017-2019	Cross-sectional	38	125	NR	15	178	266	57.5	14.7 (NR)
Brewerton <i>et al.</i> , 2022	NSA	2017-2019	Cross-sectional	29	69	NR	29	127	415	96.7	25.0 (NR)
Brown <i>et al.</i> 2016	NSA	1996-2013	Cohort	NR	NR	5135	NR	5135	15,405	30	55.8 (NR)
Burns <i>et al.</i> , 2015	NSA	2009-2013	Longitudinal Cohort	329	96	NR	24	449	NR	0	18.9 (NR)
Caceres <i>et al.</i> , 2019	USA	2010-2012	Longitudinal Cohort	323	137	NR	87	547	0	100	NR (18-75)
Carey et al., 2022	USA	2014-2016	Cross-sectional	1824 (64)	1614 (59.6)	NR	NR	3438 (61.9)	93,492 (28)	29.2	40 (NR)
Evans-Polce <i>et al.</i> , 2020	USA	2012-2013	Cross-sectional	NR	NR	NR	NR	3203	32,593	NR	NR (≥18)
Flentje <i>et al.</i> , 2016	NSA	2015	Cross-sectional	100 (56)	88 (75)	49 (67.3)	54 (38.9)	242 (59.1)	714 (27)	35.1	41.8 (NR)
Hao <i>et al.</i> , 2021	USA	2017-2018	Cross-sectional	26	25	m	2	56	44	28	21.7 (NR)
Harper <i>et al.</i> , 2021	Kenya	NR	Cross-sectional	196	250	62	16	524	NR	NR	NR (≥18)
Hatzenbuehler <i>et al.</i> , 2009	NSA	2004-2005	Retrospective Cohort	NR	NR	NR	NR	577 (51.3)	34,076 (52.1)	NR	NR (≥25)
Holloway <i>et al.</i> , 2021	USA	2017-2018	Cross-sectional	NR	NR	58	187	245	295	29.8	27.7 (NR)
Jeffery et al., 2021	USA	2015	Cross-sectional	424 (73.6)	439 (71.7)	NR	NR	863	13,542 (35.3)	37.6	NR (NR)
Lehavot <i>et al.</i> 2014	USA	2013	Cross-sectional	209	55	NR	NR	264	442	100	49.8 (NR)
Livingston <i>et al.</i> , 2022	NSA	1999–2021	Cohort	NR	NR	9995	NR	9995	29,985	35.5	NR (NR)
Lucas et al., 2018	NSA	2014-2015	Cross-sectional	NR	NR	NR	NR	110	330	39.1	NR (≥18)
McDonald <i>et al.</i> , 2020	NSA	2016	Cross-sectional	NR	NR	NR	NR	67 (56.7)	573 (23.1)	26.6	NR (≥18)
Mustanski <i>et al.</i> , 2010	NSA	2007-2008	Cross-sectional	152	70	20	NR	246	NR	50.8	18.3 (NR)
Roberts et al., 2012	NSA	2007	Longitudinal Cohort	196	172	NR	NR	368	7828	62.8	NR (19–27)
Rodriguez-Seijas <i>et al.</i> , <mark>2019</mark>	NSA	2012-2013	Cross-sectional	581	581	NR	NR	1162	32,425	56.3	NR (18–90)
Schefter <i>et al.</i> , 2022	NSA	2017-2020	Cross-sectional	14	8	1	NR	22	379	100	60 (NR)
Terra <i>et al.</i> , 2022	Brazil	NR	Cross-sectional	60	151	6	1	221	1241	47.8	NR (NR)
Walukevich-Dienst <i>et al.</i> , 2019	NSA	NR	Cross-sectional	13	31	NR	2	46	393	100	20.7 (NR)
Wang <i>et al.</i> , 2021	USA	2000-2012	Cohort	NR	NR	2890 (30.9)	NR	2890 (30.9)	8670 (6.3)	12.4	NR (≥18)
Weiss et al., 2015	NSA	1995-2007	Cross-sectional	38	57	NR	14	109	368	100	36.1 (NR)
Whither at al 2001		4		:	1	1	4				

Abbreviations: LG: lesbian and gay; B: bisexual; T: transgender; SM: other sexual minorities; USA: United States of America; NR: not reported.

https://doi.org/10.1017/S2045796023000586 Published online by Cambridge University Press

	L	GBTQ	с	ontrols		Odds Ratio	Odds Ratio
Study	Events	Total	Events	Total	Weight	MH, Random, 95% (CI MH, Random, 95% CI
Bettis et al. 2020	56	178	51	266	4.4%	1.94 [1.25; 3.00]	
Brewerton et al. 2022	80	127	188	415	4.6%	2.06 [1.37; 3.09]	
Brown et al. 2016	1989	5135	2770	15405	6.2%	2.88 [2.69; 3.09]	+
Carey et al. 2022	332	3438	5312	93492	6.1%	1.77 [1.58; 1.99]	
Evans-Polce et al. 2020	430	3203	1575	32593	6.1%	3.05 [2.73; 3.42]	
Flentje et al. 2016	70	242	194	714	5.1%	1.09 [0.79; 1.51]	
Hao et al. 2021	46	56	33	44	2.1%	1.53 [0.58; 4.03]	
Hatzenbuehler et al. 2009	75	577	2180	34076	5.5%	2.19 [1.71; 2.80]	
Holloway et al. 2021	38	245	18	295	3.6%	2.83 [1.57; 5.09]	
Jeffery et al. 2021	88	863	1110	13542	5.6%	1.27 [1.01; 1.60]	
Lehavot et al. 2014	103	264	141	442	5.1%	1.37 [0.99; 1.88]	
Livingston et al. 2022	4691	9995	8127	29985	6.3%	2.38 [2.27; 2.49]	•
Lucas et al. 2018	40	110	81	330	4.3%	1.76 [1.11; 2.79]	
McDonald et al. 2020	10	67	41	573	2.8%	2.28 [1.08; 4.79]	— —
Roberts et al. 2012	126	368	830	7828	5.6%	4.39 [3.50; 5.51]	
Rodriguez-Seijas et al. 2019	437	1162	4183	32425	6.1%	4.07 [3.60; 4.60]	
Schefter et al. 2022	3	22	13	379	1.3%	4.45 [1.17; 16.93]	
Terra et al. 2022	11	221	28	1241	3.0%	2.27 [1.11; 4.63]	
Walukevich-Dienst et al. 2019	10	46	48	393	2.8%	2.00 [0.93; 4.28]	
Wang et al. 2021	562	2890	824	8670	6.1%	2.30 [2.05; 2.58]	
Weiss et al. 2015	95	109	281	368	3.5%	2.10 [1.14; 3.87]	
Whitbeck et al. 2004	30	63	122	366	3.8%	1.82 [1.06; 3.12]	
Total (95% CI)		29381		273842	100.0%	2.20 [1.85; 2.60]	•
Heterogeneity: $Tau^2 = 0.1184$; Cl							
		-,		.,,.			0.1 0.5 1 2 10
							Favours LGBTQ Favours cont

Figure 2. Forest plot of PTSD among LGBTQ people compared with controls (heterosexual or cisgender).

etiological association with the current PTSD status; rather they often reported that information seemingly for descriptive purposes. The reported type of trauma consisted of childhood maltreatment or adverse childhood experiences in three studies, sexual abuse in five studies, interpersonal violence and sexual and violence related to gender minorities in three studies and a cancer diagnosis in one study. Two studies examined violence experienced during both childhood and adulthood, while two veteran studies did not specify the type of traumatic experience, although it is reasonable to assume exposure to military and war-related trauma in these cases. For a more comprehensive overview of the exposure to traumatic experiences across the studies, see Supplementary Table S2.

Analysis of PTSD rate among LGBTQ and controls

Twenty-two studies (81.5%) reported outcome data about PTSD among LGBTQ and controls. As displayed in Fig. 2, LGBTQ people showed an increased risk of PTSD compared with matched non-LGBTQ controls, though with significant evidence of between-study heterogeneity (pooled OR: 2.20 [95%CI: 1.85; 2.60]; $I^2 = 91\%$; p < 0.001).

Analysis of PTSD rate among lesbian and gay and controls

Four (14.8%) studies detailed data on PTSD for the lesbian and gay subgroups. Meta-analyses indicated that lesbian and gay people displayed increased risk of PTSD (pooled OR: 1.96 [95% CI: 1.13; 3.39]), though the estimate was affected by significant between-study heterogeneity ($I^2 = 93\%$; p < 0.001). The results are displayed in Fig. 3.

Furthermore, two studies (7.4%) compared the risk of PTSD among lesbian and gay: one study detected significant increased

risk for lesbian, the other did not find significant differences between the two groups. The pooled estimate was indicating increased risk for lesbian than gay, but the CIs crossed zero (pooled OR: 1.79 [95% CI: 0.74; 4.33]), and there was evidence of high between-study heterogeneity ($I^2 = 89\%$; p < 0.001). The results are displayed in the Supplementary Figure S1.

Analysis of PTSD rate among bisexual and controls

Four studies (14.8%) detailed data on PTSD for the bisexual subgroup. Meta-analyses showed that bisexual people displayed increased risk of PTSD (pooled OR: 2.44 [95% CI: 1.05; 5.66]), with significant between-study heterogeneity affecting the estimate ($I^2 = 95\%$; p < 0.001). The results are displayed in Fig. 4.

Analysis of PTSD rate among lesbian and gay and bisexual

Seven studies (25.9%) provided data on PTSD rate among lesbian, gay and bisexual. Meta-analysis of the comparison of the PTSD risk among the two groups showed increased risk for bisexual than lesbian and gay (pooled OR: 1.44 [95% CI: 1.07; 1.93]). The between-study heterogeneity was moderate, though statistically significant ($I^2 = 61\%$; p = 0.02). The results are displayed in Supplementary Figure S2.

Analysis of PTSD rate among transgender and controls

Seven studies (25.9%) reported outcome data about PTSD among transgender and cisgender controls. As displayed in Fig. 5, transgender people showed an increased risk of PTSD compared with matched cisgender controls, though with significant evidence of between-study heterogeneity (pooled OR: 2.52 [95% CI: 2.22; 2.87]; $I^2 = 79\%$; p < 0.001).

LG Controls Odds Ratio Total Weight MH, Random, 95% CI Study **Events Total Events** Carey et al. 2022 136 1824 5312 93492 26.4% 1.34 [1.12; 1.60] Flentje et al. 2016 30 100 194 714 22.9% 1.15 [0.73; 1.82] Jeffery et al. 2021 73 424 1110 13542 25.6% 2.33 [1.80; 3.02] 25.0% 3.99 [2.93; 5.44] Roberts et al. 2012 63 196 830 7828 Total (95% CI) 2544 115576 100.0% 1.96 [1.13; 3.39] Heterogeneity: $Tau^2 = 0.2890$; $Chi^2 = 43.96$, df = 3 (P < 0.01); l² = 93%

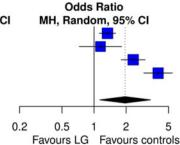
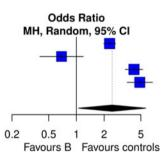


Figure 3. Forest plot of PTSD among LG people compared with controls (heterosexual or cisgender).

		в	c	ontrols		Odds Ratio
Study	Events	Total	Events	Total	Weight	MH, Random, 95% CI
Carey et al. 2022	196	1614	5312	93492	25.8%	2.29 [1.97; 2.67]
Flentje et al. 2016	18	88	194	714	23.5%	0.69 [0.40; 1.19]
Jeffery et al. 2021	120	439	1110	13542	25.6%	4.21 [3.39; 5.24]
Roberts et al. 2012	63	172	830	7828	25.1%	4.87 [3.54; 6.70]
Total (95% CI) Heterogeneity: Tau ² =	= 0.7074;	2313 Chi ² =	57.17, df	115576 = 3 (P < 0		



		т	Co	ontrols		Odds Ratio
Study	Events	Total	Events	Total	Weight	MH, Random, 95% CI
Brown et al. 2016	1989	5135	2770	15405	30.0%	2.88 [2.69; 3.09]
Flentje et al. 2016	28	49	265	962	4.3%	3.51 [1.96; 6.28]
Harper et al. 2021	40	62	236	462	4.7%	1.74 [1.00; 3.02]
Holloway et al. 2021	18	58	20	187	2.9%	3.76 [1.82; 7.75]
Livingston et al. 2022	4691	9995	8127	29985	31.5%	2.38 [2.27; 2.49]
Mustanski et al. 2010	2	20	22	222	0.7%	1.01 [0.22; 4.65]
Wang et al. 2021	562	2890	824	8670	25.9%	2.30 [2.05; 2.58]
Total (95% CI) Heterogeneity: Tau ² = 0		18209 i ² = 28.0	02, df = 6		100.0% (1); I ² = 79	2.52 [2.22; 2.87] 9%



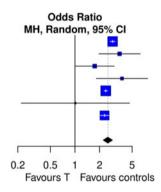


Figure 5. Forest plot of PTSD among T people compared with heterosexual controls.

Analysis of PTSD rate among queer and controls

Since only one study (3.7%) provided outcome data about queer and controls, meta-analysis was not performed on that outcome, even though the study reported an increased risk for the queer group (OR: 1.84 [95% CI: 1.04; 3.25]).

Publication bias and meta-regression

There was no evidence of publication bias in the primary estimate as shown by Egger's test p-value > 0.05 and by the funnel plots displayed in the Supplementary Figure S3.

Leave-one-out analysis, in which the meta-analysis of PTSD among LGBTQ and controls was serially repeated after the exclusion of each study, showed that irrelevant changes in the pooled estimate were obtained by excluding each one study. When the study from Flentje et al. (Flentje *et al.*, 2016) was excluded from the analysis, there was a decrease in the amount of heterogeneity, which, however, was not statistically significant because the value of $I^2 = 76\%$ still indicated high between-study heterogeneity. Therefore, there was no evidence of significant outlier effect played

by any of the study (leave-one-out data available in Supplementary Table S3).

Meta-regression analyses were performed on the following variables, potentially associated with heterogeneity: (1) the percentage of females in the total sample; (2) the mean age of participants; (3) the country where the study was conducted; (4) assessment of PTSD applied; and (5) the year of publication. In the univariable meta-regression model the variables that resulted significantly correlated with the variance in the risk of PTSD were the country where the study was performed (USA, B: 0.786 [95% CI: 0.611; 0.960]) and the PTSD assessment applied (DSM or ICD, B: 0.996 [95% CI: 0.779; 1.21]; validated psychometric scale, B: -0.402 [95% CI: -0.721; -0.084]). Univariable meta-regression results are displayed in Supplementary Table S4.

GRADE of the evidence

A summary on the risk of bias in all 27 trials is reported in the Supplementary Figures S4 and S5, along with an assessment of the quality of the evidence (Supplementary Table S5). In the GRADE system, the evidence from observational studies is initially set to low, there are then criteria that can be used either to downgrade or upgrade (see further information in the Supplementary Material). The quality of the evidence was rated low for the main analysis of LGBTQ vs. controls. For the secondary analyses, the evidence was rated from low to very low.

Discussion

This systematic review and meta-analysis aimed to describe the risk of PTSD among LGBTQ people. Our results indicate that LGBTQ people are at increased risk of PTSD compared to matched non-LGBTQ controls. These findings confirm the relationship between sexual variant status and exposure to trauma (International Lesbian, Gay, Bisexual, Trans and Intersex Association, 2015; Livingston et al., 2022; Marchi et al., 2022a; Walters et al., 2013). For example, violence provoked by the same partner and sexual assault in adulthood are disproportionately more prevalent among minorities of sexual orientation (Trombetta and Rollè, 2022), and individuals with minority sexual orientation reported a high frequency, severity and persistence of physical and sexual abuses during childhood (Roberts et al., 2012). Interestingly, research evidence on the psychological consequences of the exposure to trauma, including adverse childhood experience, are not limited to PTSD (Elkrief et al., 2021; Marchi et al., 2022b, 2020). In this perspective, the association between the sexual variant status and experiences of traumatization may be relevant also for other forms of psychopathology. Intersectionality may be another appropriate model for understanding the different impact of trauma on LGBTQ people. In our review, we included six studies conducted on samples of veterans (Brown and Jones, 2016; Carey et al., 2022; Holloway et al., 2021; Jeffery et al., 2021; Livingston et al., 2022; McDonald et al., 2020), all showing that LGBTQ veterans are at increased risk of PTSD compared to their non-LGBTQ peers, independent of the experience of traumatization to which they may have been exposed. Such higher risk of PTSD has been observed also in other LGBTQ people belonging to vulnerable populations, such as with HIV or part of racial and ethnic minorities (Glynn et al., 2021). For these populations, treatment seeking and adherence are still a challenge, and suffering from mental health problems, such as PTSD, may be playing as a mediator (Marchi et al., 2022c; Oni et al., 2019).

Although the comparison of the PTSD risk between the sexual and gender minority groups was limited by the lack of data from some less studied populations, such as intersex, our data suggest that among LGBTQ groups, the highest risk of PTSD was found for transgender people, followed by bisexuals. This is consistent with previous evidence estimating increased risk of interpersonal violence for transgender people, as well as higher risk of depression, anxiety, substance use and suicidality (Valentine and Shipherd, 2018). Research on bisexual individuals, instead, suggested that they may be potentially excluded from LGBTQ community initiatives, due to the stereotypes according to which bisexuals are promiscuous or that bisexuality is 'just a phase'. Indeed, from a social perspective, bisexuality-and to some extent also intersexuality-challenges binary thinking and normative assumptions. Invisibility and lack of community support could explain the higher incidence of mental health problems, including PTSD (Baams et al., 2015). Embracing an ethical perspective able to account for fluidity and multiplicity, such as queer ethics, might create a more inclusive framework that accounts for the experiences of all members of the LGBTQ communities (Däumer, 1992).

By looking at the contribution of each study in the analyses, it is possible to observe that the studies from Flentje et al. (Flentje et al., 2016) and Mustanski et al. (Mustanski et al., 2010) provided estimates that were less coherent with the others. This can be due to the sampling strategies implemented: Mustanski et al. enrolled a sample made only of sexual minority individuals and observed a small number of cases of PTSD; Flentje et al. made comparison of PTSD rates by sexual orientation or by gender identity; therefore, the comparison of PTSD risk by sexual orientation could include also transgender individuals. This intuition is supported by the fact that the comparison between transgender and cisgender provided by Flentje et al. was coherent with the others. In addition, the sample by Flentje et al. was made of homeless people, which is already a population with relevant vulnerabilities for mental health. This is supported also by the results of another study included in this review and conducted on a sample of homeless people (Hao et al., 2021) providing estimates with CI crossing 1. Consequently, the estimate of higher risk of PTSD for transgender homeless compared to cisgender homeless people provided by Flentje et al. is consistent with the intersectionality model proposed above in this section. The analysis of the forest plot of the primary comparison showed substantial between-study heterogeneity. Despite this, leave-one-out analysis did not detect significant outlier effects. Univariable meta-regression found that the pooled estimate of PTSD risk was affected by the country, although with much imbalance in the distribution of the classes (i.e., 21 out of 22 studies were conducted in USA) and the assessment of PTSD applied. Specifically, studies assessing PTSD by applying diagnostic manuals criteria (i.e., DSM or ICD) could provide lower effect size for the pooled odds of PTSD among LGBTQ. This is consistent with previous evidence of only moderate diagnostic agreement between the systems used, with likely stricter definition of PTSD applied in the diagnostic manuals (Elmose Andersen et al., 2022; Murphy et al., 2017). Nevertheless, the high heterogeneity detected would not seem to be a limitation but a possible indicator of the trend of PTSD in LGBTQ people through time and in its possible declination across different samples. The low detection of publication bias seems to support this interpretation.

Limitations

The present study yielded robust findings; however, it should be interpreted considering some limitations. First, the heterogeneity on the PTSD assessment used in the studies. Most of the studies considered DSM and ICD definitions of PTSD, which consisted, respectively, in the presence of a traumatic event involving exposure to real or threatened death, serious injury or sexual violence (criterion A of DSM) or a protracted response to a stressful event or situation of an exceptionally threatening or catastrophic nature, which is likely to cause distress to almost anybody (ICD). Evaluations tailored on specific stress experienced by LGBTQ people (e.g., consistent with the Minority Stress Model) are lacking. These could lead to more accurate understanding of the risk of post-traumatic stress to which this population is exposed. Second, some studies included in the final selection did not provide all information about the sample composition (i.e., four studies did not report participants age and two studies did not report the sex assigned at birth of participants). This lack of information might have affected the results of meta-regression. Third, although the Egger test did not detect publication bias in any of the analyses, the funnel plot of the primary comparison seems to suggest that publication bias might be present. That may be due to between-study

heterogeneity, which can give that plotting especially for those studies with large standard error. In addition, the number of the studies included in the subgroups meta-analyses was <10, which was not enough to inform about publication bias (Sterne *et al.*, 2011). Finally, we could not achieve our initial aim to detail PTSD risk for each LGBTQ group (i.e., lesbian, gay, bisexual, transgender and queer) because many studies did not consider these separated groups. In addition, there is limited research with enough participants that could be used to validate these findings for other sexual and gender minority groups, such as intersex people. There is an important need for international research to explore this area further.

Implications for research and practice

Traumatization and post-traumatic stress among sexual minorities are unaddressed issues. Critically, the concept of trauma should be investigated also beyond that considered by the diagnostic systems, especially for minority populations, such as LGBTQ. For instance, the literature is highlighting the negative effect of repeated interpersonal microaggressions. These are verbal expressions, attitudes and behaviours, which, intentionally or unintentionally, communicate hostile, derogatory, negative, prejudicial and offensive messages towards members of minority groups (Johnston and Nadal, 2010; Nadal et al., 2016). The prefix micro does not describe the quality or the impact of these aggressions but rather the subtle way in which this type of discrimination occurs, making microaggressions very difficult to recognize, study and demonstrate, eluding the available diagnostic criteria. Microaggression may be considered benign or harmless by the perpetrator, with the risk to become pervasive and automatic in daily interactions. Research has shown that experiencing microaggressions can damage people's mental health and lead to chronic stress, depression, anxiety and low self-esteem (Flentje et al., 2020; Nicholson et al., 2022).

On a primary prevention level, programs and guidelines should be developed and employed in violence prevention to strengthen protective factors and foster resilience. Such efforts should be intensified for LGBTQ people with the aim of reducing minority stress and the barriers to disclosure and seeking help among the victims. For example, psychoeducation campaigns aimed at reducing victim-blaming and promoting intervening behaviours by bystanders has shown to be an effective mean of preventing interpersonal violence in societal settings (Fischer et al., 2011; Wijaya et al., 2022). Also, awareness and education campaigns, associated with severe sentences for sexual minority-related crimes, could be valid responses to reduce the risk of violence and increase the security of LGBTQ people. Arguably, intersectional analysis would make it possible to give a modern reading of social discrimination phenomena. Embracing this would allow better understanding of systemic, institutional and social disparities contributing to the experiences of discrimination of the LGBTQ communities (Bendl *et al.*, 2015).

Supplementary material. The supplementary material for this article can be found at https://doi.org/10.1017/S2045796023000586

Availability of data and materials. The codes for reproducing the analyses can be accessed here: https://github.com/MattiaMarchi/Meta-Analysis-PTSD-Among-LGBTIQ-people.

Financial support. His research received no specific grant from any funding agency, commercial or not-for-profit sectors.

Competing interests. None

References

- Alba B, Lyons A, Waling A, Minichiello V, Hughes M, Barrett C, Fredriksen-Goldsen K, Edmonds S, Savage T, Pepping CA and Blanchard M (2022) Factors associated with self-reported PTSD diagnosis among older lesbian women and gay men. *Journal of Gerontological Social Work* 65, 129–142.
- Alessi EJ, Meyer IH and Martin JI (2013) PTSD and sexual orientation: An examination of Criterion A1 and Non-Criterion A1 events. *Psychological Trauma: Theory, Research, Practice, and Policy* 5, 149–157.
- American Psychiatric Association (2013) *Diagnostic and Statistical Manual* of Mental Disorders: DSM-5, 5th edn. Arlington, VA: American Psychiatric Association.
- Auxéméry Y (2018) Post-traumatic psychiatric disorders: PTSD is not the only diagnosis. La Presse Médicale Paris 1983 47, 423–430.
- Baams L, Grossman AH and Russell ST (2015) Minority stress and mechanisms of risk for depression and suicidal ideation among lesbian, gay, and bisexual youth. *Developmental Psychology* 51, 688–696.
- Balduzzi S, Rücker G and Schwarzer G (2019) How to perform a meta-analysis with R: A practical tutorial. Evidence Based Mental Health 22, 153–160.
- Bendl R, Bleijenbergh I, Henttonen E and Mills AJ (eds.) (2015) *The Oxford Handbook of Diversity in Organizations*. Oxford, UK: Oxford University Press.
- Bettis AH, Thompson EC, Burke TA, Nesi J, Kudinova AY, Hunt JI, Liu RT and Wolff JC (2020) Prevalence and clinical indices of risk for sexual and gender minority youth in an adolescent inpatient sample. *Journal of Psychiatric Research* **130**, 327–332.
- Brewerton TD, Suro G, Gavidia I and Perlman MM (2022) Sexual and gender minority individuals report higher rates of lifetime traumas and current PTSD than cisgender heterosexual individuals admitted to residential eating disorder treatment. *Eating and Weight Disorders – Studies on Anorexia, Bulimia and Obesity* 27, 813–820.
- **Brown GR and Jones KT** (2016) Mental health and medical health disparities in 5135 transgender veterans receiving healthcare in the veterans health administration: A case-control study. *LGBT Health* **3**, 122–131.
- Burns MN, Ryan DT, Garofalo R, Newcomb ME and Mustanski B (2015) Mental health disorders in young urban sexual minority men. *Journal of* Adolescent Health 56, 52–58.
- Caceres BA, Veldhuis CB, Hickey KT and Hughes TL (2019) Lifetime trauma and cardiometabolic risk in sexual minority women. *Journal of Women's Health* 28, 1200–1217.
- Carey FR, Leard-Mann CA, Lehavot K, Jacobson IG, Kolaja CA, Stander VA and Rull RP (2022) Health disparities among lesbian, gay, and bisexual service members and veterans. *American Journal of Preventive Medicine* 63, 521–531.
- **Däumer ED** (1992) Queer Ethics; or, the challenge of bisexuality to Lesbian Ethics. *Hypatia* **7**, 91–105.
- De Berardis D, Marini S, Serroni N, Iasevoli F, Tomasetti C, de Bartolomeis A, Mazza M, Tempesta D, Valchera A, Fornaro M, Pompili M, Sepede G, Vellante F, Orsolini L, Martinotti G and Di Giannantonio M (2015) Targeting the noradrenergic system in posttraumatic stress disorder: A systematic review and meta-analysis of prazosin trials. *Current Drug Targets* 16, 1094–1106.
- De Berardis D, Vellante F, Fornaro M, Anastasia A, Olivieri L, Rapini G, Serroni N, Orsolini L, Valchera A, Carano A, Tomasetti C, Varasano PA, Pressanti GL, Bustini M, Pompili M, Serafini G, Perna G, Martinotti G and Di Giannantonio M (2020) Alexithymia, suicide ideation, affective temperaments and homocysteine levels in drug naïve patients with posttraumatic stress disorder: An exploratory study in the everyday 'real world' clinical practice. *International Journal of Psychiatry in Clinical Practice* 24, 83–87.
- DerSimonian R and Laird N (1986) Meta-analysis in clinical trials. *Controlled Clinical Trials* 7, 177–188.
- **Duval S and Tweedie R** (2000) Trim and fill: A simple funnel-plot-based method of testing and adjusting for publication bias in meta-analysis. *Biometrics, Journal of the International Biometric Society* **56**, 455–463.

- Elkrief L, Lin B, Marchi M, Afzali MH, Banaschewski T, Bokde ALW, Quinlan EB, Desrivières S, Flor H, Garavan H, Gowland P, Heinz A, Ittermann B, Martinot J-L, Martinot M-LP, Nees F, Orfanos DP, Paus T, Poustka L, Hohmann S, Fröhner JH, Smolka MN, Walter H, Whelan R, Schumann G, Luykx J, Boks MP and Conrod PJ and the IMAGEN Consortium (2021) Independent contribution of polygenic risk for schizophrenia and cannabis use in predicting psychotic-like experiences in young adulthood: Testing gene × environment moderation and mediation. *Psychological Medicine* 53, 1–11.
- Elmose Andersen T, Hansen M, Lykkegaard Ravn S and Bjarke Vaegter H (2022) The association of probable PTSD at baseline and pain-related outcomes after chronic pain rehabilitation: A comparison of DSM-5 and ICD-11 criteria for PTSD. *European Journal of Pain* **26**, 709–718.
- Evans-Polce RJ, Kcomt L, Veliz PT, Boyd CJ and McCabe SE (2020) Alcohol, tobacco, and comorbid psychiatric disorders and associations with sexual identity and stress-related correlates. *American Journal of Psychiatry* 177, 1073–1081.
- Fischer P, Krueger JI, Greitemeyer T, Vogrincic C, Kastenmüller A, Frey D, Heene M, Wicher M and Kainbacher M (2011) The bystander-effect: A meta-analytic review on bystander intervention in dangerous and non-dangerous emergencies. *Psychological Bulletin* 137, 517–537.
- Flentje A, Heck NC, Brennan JM and Meyer IH (2020) The relationship between minority stress and biological outcomes: A systematic review. *Journal of Behavioral Medicine* 43, 673–694.
- Flentje A, Leon A, Carrico A, Zheng D and Dilley J (2016) Mental and physical health among homeless sexual and gender minorities in a Major Urban US City. *Journal of Urban Health: Bulletin of the New York Academy of Medicine* 93, 997–1009.
- Glynn TR, Mendez NA, Jones DL, Dale SK, Carrico AW, Feaster DJ, Rodriguez AE and Safren SA (2021) Trauma exposure, PTSD, and suboptimal HIV medication adherence among marginalized individuals connected to public HIV care in Miami. *Journal of Behavioral Medicine* 44, 147-158.
- Gold SD, Feinstein BA, Skidmore WC and Marx BP (2011) Childhood physical abuse, internalized homophobia, and experiential avoidance among lesbians and gay men. *Psychological Trauma: Theory, Research, Practice, and Policy* **3**, 50–60.
- Hao J, Beld M, Khoddam-Khorasani L, Flentje A, Kersey E, Mousseau H, Frank J, Leonard A, Kevany S and Dawson-Rose C (2021) Comparing substance use and mental health among sexual and gender minority and heterosexual cisgender youth experiencing homelessness. *PLoS One* 16, e0248077.
- Harper GW, Crawford J, Lewis K, Mwochi CR, Johnson G, Okoth C, Jadwin-Cakmak L, Onyango DP, Kumar M and Wilson BDM (2021) Mental health challenges and needs among sexual and gender minority people in western Kenya. *International Journal of Environmental Research and Public Health* 18, 1–22.
- Hatzenbuehler ML (2009) How does sexual minority stigma "Get Under the Skin"? A psychological mediation framework. *Psychological Bulletin* 135, 707–730.
- Hatzenbuehler ML, Keyes KM and Hasin DS (2009) State-level policies and psychiatric morbidity in lesbian, gay, and bisexual populations. *American Journal of Public Health* **99**, 2275–2281.
- Higgins JPT, Altman DG, Gøtzsche PC, Jüni P, Moher D, Oxman AD, Savović J, Schulz KF, Weeks L and Sterne JAC (2011) The Cochrane Collaboration's tool for assessing risk of bias in randomised trials. *British Medical Journal* 343, d5928.
- Higgins JPT and Thompson SG (2002) Quantifying heterogeneity in a metaanalysis. *Statistics in Medicine* 21, 1539–1558.
- Holloway IW, Green D, Pickering C, Wu E, Tzen M, Goldbach JT and Castro CA (2021) Mental health and health risk behaviors of active duty sexual minority and transgender service members in the United States Military. *LGBT Health* **8**, 152–161.
- International Lesbian, Gay, Bisexual, Trans and Intersex Association (2015) State-sponsored homophobia: A world survey of laws: Criminalisation, protection and recognition of same-sex love. (No. 10th Ed). Geneva, CH.

- Jeffery DD, Beymer MR, Mattiko MJ and Shell D (2021) Health behavior differences between male and Female U.S. Military personnel by sexual orientation: The importance of disaggregating lesbian, gay, and bisexual groups. *Military Medicine* **186**, 556–564.
- Johnston MP and Nadal KL (2010) Multiracial microaggressions: Exposing monoracism in everyday life and clinical practice. In Sue, DW (ed.), *Microaggressions and Marginality: Manifestation, Dynamics, and Impact* Hoboken, NJ: John Wiley & Sons, Inc, 123–144.
- Keating L and Muller RT (2020) LGBTQ+ based discrimination is associated with PTSD symptoms, dissociation, emotion dysregulation, and attachment insecurity among LGBTQ+ adults who have experienced Trauma. *Journal* of *Trauma & Dissociation ISSD* **21**, 124–141.
- Lehavot K and Simpson TL (2014) Trauma, posttraumatic stress disorder, and depression among sexual minority and heterosexual women veterans. *Journal of Counseling Psychology* **61**, 392–403.
- Livingston NA, Lynch KE, Hinds Z, Gatsby E, DuVall SL and Shipherd JC (2022) Identifying posttraumatic stress disorder and disparity among transgender veterans using nationwide veterans health administration electronic health record data. *LGBT Health* 9, 94–102.
- Long ME, Elhai JD, Schweinle A, Gray MJ, Grubaugh AL and Frueh BC (2008) Differences in posttraumatic stress disorder diagnostic rates and symptom severity between Criterion A1 and non-Criterion A1 stressors. *Journal of Anxiety Disorders* **22**, 1255–1263.
- Lucas CL, Goldbach JT, Mamey MR, Kintzle S and Castro CA (2018) Military sexual assault as a mediator of the association between posttraumatic stress disorder and depression among lesbian, gay, and bisexual veterans. *Journal of Traumatic Stress* **31**, 613–619.
- Marchi M, Arcolin E, Fiore G, Travascio A, Uberti D, Amaddeo F, Converti M, Fiorillo A, Mirandola M, Pinna F, Ventriglio A and Galeazzi GM (2022a) Self-harm and suicidality among LGBTIQ people: A systematic review and meta-analysis. *International Review of Psychiatry* 34, 1–17.
- Marchi M, Artoni C, Longo F, Magarini FM, Aprile G, Reggianini C, Florio D, Fazio GLD, Galeazzi GM and Ferrari S (2020) The impact of trauma, substance abuse, and psychiatric illness on suicidal and self-harm behaviours in a cohort of migrant detainees: An observational, prospective study. *International Journal of Social Psychiatry* **68**, 514–524.
- Marchi M, Elkrief L, Alkema A, van Gastel W, Schubart CD, van Eijk KR, Luykx JJ, Branje S, Mastrotheodoros S, Galeazzi GM, van Os J, Cecil CA, Conrod PJ and Boks MP (2022b) Childhood maltreatment mediates the effect of the genetic background on psychosis risk in young adults. *Translational Psychiatry* **12**, 1–10.
- Marchi M, Magarini FM, Chiarenza A, Galeazzi GM, Paloma V, Garrido R, Ioannidi E, Vassilikou K, de Matos MG, Gaspar T, Guedes FB, Primdahl NL, Skovdal M, Murphy R, Durbeej N, Osman F, Watters C, van den Muijsenbergh M, Sturm G, Oulahal R, Padilla B, Willems S, Spiritus-Beerden E, Verelst A and Derluyn I (2022c) Experience of discrimination during COVID-19 pandemic: The impact of public health measures and psychological distress among refugees and other migrants in Europe. BMC Public Health 22, 942.
- McDonald JL, Ganulin ML, Dretsch MN, Taylor MR and Cabrera OA (2020) Assessing the well-being of sexual minority soldiers at a military academic institution. *Military Medicine* 185, 342–347.
- Meyer IH (2003) Prejudice, social stress, and mental health in lesbian, gay, and bisexual populations: Conceptual issues and research evidence. *Psychological Bulletin* 129, 674–697.
- Mongelli F, Perrone D, Balducci J, Sacchetti A, Ferrari S, Mattei G and Galeazzi GM (2019) Minority stress and mental health among LGBT populations: An update on the evidence. *Minerva Psychiatry* 60, 27–50.
- Murphy D, Ross J, Ashwick R, Armour C and Busuttil W (2017) Exploring optimum cut-off scores to screen for probable posttraumatic stress disorder within a sample of UK treatment-seeking veterans. *European Journal of Psychotraumatology* **8**, 1398001.
- Mustanski BS, Garofalo R and Emerson EM (2010) Mental health disorders, psychological distress, and suicidality in a diverse sample of lesbian, gay, bisexual, and transgender youths. *American Journal of Public Health* **100**, 2426–2432.

- Nadal KL, Whitman CN, Davis LS, Erazo T and Davidoff KC (2016) microaggressions toward lesbian, gay, bisexual, transgender, queer, and genderqueer people: A review of the literature. *The Journal of Sex Research* 53, 488–508.
- Nicholson AA, Siegel M, Wolf J, Narikuzhy S, Roth SL, Hatchard T, Lanius RA, Schneider M, Lloyd CS, McKinnon MC, Heber A, Smith P and Lueger-Schuster B (2022) A systematic review of the neural correlates of sexual minority stress: Towards an intersectional minority mosaic framework with implications for a future research agenda. *European Journal of Psychotraumatology* **13**, 2002572.
- Oni O, Glynn TR, Antoni MH, Jemison D, Rodriguez A, Sharkey M, Salinas J, Stevenson M and Carrico AW (2019) Post-traumatic stress disorder, cocaine use, and HIV persistence. *International Journal of Behavioral Medicine* 26, 542–550.
- Page MJ, McKenzie JE, Bossuyt PM, Boutron I, Hoffmann TC, Mulrow CD, Shamseer L, Tetzlaff JM, Akl EA, Brennan SE, Chou R, Glanville J, Grimshaw JM, Hróbjartsson A, Lalu MM, Li T, Loder EW, Mayo-Wilson E, McDonald S, McGuinness LA, Stewart LA, Thomas J, Tricco AC, Welch VA, Whiting P and Moher D (2021) The PRISMA 2020 statement: An updated guideline for reporting systematic reviews. British Medical Journal 372, n71.
- Pai A, Suris AM and North CS (2017) Posttraumatic stress disorder in the DSM-5: Controversy, change, and conceptual considerations. *Behavioral Sciences* 7, 7.
- Roberts AL, Austin SB, Corliss HL, Vandermorris AK and Koenen KC (2010) Pervasive trauma exposure among US sexual orientation minority adults and risk of posttraumatic stress disorder. *American Journal of Public Health* **100**, 2433–2441.
- Roberts AL, Rosario M, Corliss HL, Koenen KC and Austin SB (2012) Elevated risk of posttraumatic stress in sexual minority youths: Mediation by childhood abuse and gender nonconformity. *American Journal of Public Health* 102, 1587–1593.
- Rodriguez-Seijas C, Eaton NR and Pachankis JE (2019) Prevalence of psychiatric disorders at the intersection of race and sexual orientation: Results from the National Epidemiologic Survey of Alcohol and Related Conditions-III. *Journal of Consulting and Clinical Psychology* **87**, 321–331.
- RStudio Team (2021) RStudio: Integrated Development Environment for R. Boston, MA: RStudio, PBC, http://www.rstudio.com/.
- Sareen J (2014) Posttraumatic stress disorder in adults: Impact, comorbidity, risk factors, and treatment. *Canadian Journal of Psychiatry* 59, 460–467.
- Schefter A, Thomaier L, Jewett P, Brown K, Stenzel AE, Blaes A, Teoh D and Vogel RI (2022) Cross-sectional study of psychosocial well-being among lesbian, gay, bisexual, and heterosexual gynecologic cancer survivors. *Cancer Reports* 5, e1461.
- Schünemann H, Brożek J, Guyatt G and Oxman A (2013) GRADE handbook for grading quality of evidence and strength of recommendations. https:// gdt.gradepro.org/app/handbook/handbook.html (accessed 7 June 2022).
- Seelman KL, Woodford MR and Nicolazzo Z (2017) Victimization and microaggressions targeting LGBTQ college students: Gender identity as a moderator of psychological distress. *Journal of Ethnic & Cultural Diversity in Social Work* 26, 112–125.

- Solomon DT, Combs EM, Allen K, Roles S, DiCarlo S, Reed O and Klaver SJ (2021) The impact of minority stress and gender identity on PTSD outcomes in sexual minority survivors of interpersonal trauma. *Psychology & Sexuality* **12**, 64–78.
- Sterne JA, Egger M and Moher D (2008) Addressing reporting biases. In Cochrane Handbook for Systematic Reviews of Interventions. Hoboken, NJ: John Wiley & Sons, Inc., 297–333.
- Sterne JAC, Sutton AJ, Ioannidis JPA, Terrin N, Jones DR, Lau J, Carpenter J, Rücker G, Harbord RM, Schmid CH, Tetzlaff J, Deeks JJ, Peters J, Macaskill P, Schwarzer G, Duval S, Altman DG, Moher D and Higgins JPT (2011) Recommendations for examining and interpreting funnel plot asymmetry in meta-analyses of randomised controlled trials. *British Medical Journal* 343, d4002.
- Sutton AJ (2000) Empirical assessment of effect of publication bias on metaanalyses. BMJ 320, 1574–1577.
- Terra T, Schafer JL, Pan PM, Costa AB, Caye A, Gadelha A, Miguel EC, Bressan RA, Rohde LA and Salum GA (2022) Mental health conditions in lesbian, gay, bisexual, transgender, queer and asexual youth in Brazil: A call for action. *Journal of Affective Disorders* **298**, 190–193.
- Terrin N, Schmid CH, Lau J and Olkin I (2003) Adjusting for publication bias in the presence of heterogeneity. *Statistics in Medicine* **22**, 2113–2126.
- Trombetta T and Rollè L (2022) Intimate partner violence perpetration among sexual minority people and associated factors: A systematic review of quantitative studies. Sexuality Research and Social Policy 8, 1–50.
- Valentine SE and Shipherd JC (2018) A systematic review of social stress and mental health among transgender and gender non-conforming people in the United States. *Clinical Psychology Review* **66**, 24–38.
- Viechtbauer W (2010) Conducting meta-analyses in R with the metafor package. Journal of Statistical Software 36, 1–48.
- Walters ML, Chen J and Breiding MJ (2013) The National Intimate Partner and Sexual Violence Survey (NISVS): 2010 findings on victimization by sexual orientation. Atlanta, GA: National Center for Injury Prevention and Control, Centers for Disease Control and Prevention.
- Walukevich-Dienst K, Dylanne Twitty T and Buckner JD (2019) Sexual minority women and Cannabis use: The serial impact of PTSD symptom severity and coping motives. *Addictive Behaviors* **92**, 1–5.
- Wang KH, McAvay G, Warren A, Miller ML, Pho A, Blosnich JR, Brandt CA and Goulet JL (2021) Examining health care mobility of transgender veterans across the veterans health administration. *LGBT Health* 8, 143–151.
- Weiss BJ, Garvert DW and Cloitre M (2015) PTSD and trauma-related difficulties in sexual minority women: The impact of perceived social support. *Journal of Traumatic Stress* 28, 563–571.
- Whitbeck LB, Chen X, Hoyt DR, Tyler KA and Johnson KD (2004) Mental disorder, subsistence strategies, and victimization among gay, lesbian, and bisexual homeless and runaway adolescents. *Journal of Sex Research* 41, 329–342.
- Wijaya CN, Roberts LD and Kane RT (2022) Attribution theory, bystander effect and willingness to intervene in intimate partner violence. *Journal of Interpersonal Violence* 37, NP12453–NP12474.
- World Health Organization (2018) *ICD-11*. Zurich: World Health Organization.