cambridge.org/jhl

## **Centenary Review**

**Cite this article:** Marcogliese DJ (2023). Major drivers of biodiversity loss and their impacts on helminth parasite populations and communities. *Journal of Helminthology* **97**, e34, 1–20. https://doi.org/10.1017/ S0022149X2300010X

Received: 7 January 2023 Revised: 14 February 2023 Accepted: 14 February 2023

#### **Keywords:**

environmental stress; habitat change; overexploitation; climate change; invasive species; pollution; bioindicators; transmission; life cycles

Author for correspondence: D.J. Marcogliese, E-mail: david.marcogliese@dfo-mpo.gc.ca

© The Author(s), 2023. Published by Cambridge University Press. This is an Open Access article, distributed under the terms of the Creative Commons Attribution licence (http://creativecommons.org/licenses/by/4.0/), which permits unrestricted re-use, distribution and reproduction, provided the original article is properly cited.



# Major drivers of biodiversity loss and their impacts on helminth parasite populations and communities

# D.J. Marcogliese 回

Aquatic Contaminants Research Division, Water Science and Technology Directorate, Science and Technology Branch, Environment and Climate Change Canada, Montreal, QC, Canada

## Abstract

The world's biodiversity is in peril. The major threats to biodiversity globally are habitat change, overexploitation, climate change, invasive species and pollution. Not only do these stressors impact free-living organisms, but they affect parasitic ones as well. Herein, this perspective examines the potential consequences of these anthropogenic perturbations on helminth populations and communities, with emphasis on significant developments over the past decade. Furthermore, several case studies are examined in more detail for each of these threats to biodiversity. While effects are widespread and diverse, for the most part all these environmental stressors have negative effects on parasite populations and communities. Those parasites with complex life cycles that are trophically transmitted are often more at risk, although larval parasites with a wide host spectrum, and directly transmitted ectoparasites, appear less threatened and may even benefit. However, differential effects on hosts and parasites, on parasite life cycle stages and on host-parasite interactions made specific predictions difficult and context-dependent. Experimental laboratory and mesocosm studies on specific parasites that test effects on the different life cycle stages, hosts and host-parasite interactions, permitting the determination of net effects of an environmental stressor, yield insightful and sometimes counterintuitive results, although they remain a simplification of real-world complexity. Recent advances in the use of parasites as bioindicators of effects also are discussed.

## Introduction

The world's biodiversity is under siege. A high percentage of numerous groups of organisms are considered in danger of extinction (Díaz et al., 2019). These include mammals, birds, reptiles, amphibians, fishes, insects and other arthropods, all of which are experiencing significant population declines (Stuart et al., 2004; Ceballos et al., 2015; Grant et al., 2016; Rosenberg et al., 2019; Seibold et al., 2019; Albert et al., 2021; Pacoureau et al., 2021; Lees et al., 2022). While there are numerous causes of biodiversity loss, the major direct drivers, in order of importance, are habitat change, overexploitation, climate change, invasive species and pollution (Intergovernmental Science-Policy Platform on Biodiversity and Ecosystem Services, 2019; World Wide Fund for Nature, 2020). These, however, may vary among taxa (Pelletier & Coltman, 2018). In addition, they are not mutually exclusive or independent and may contribute synergistically to biodiversity loss (Brook et al., 2008; Pelletier & Coltman, 2018). Furthermore, climate change can modulate habitat changes, host and parasite species' distributions, invasive species ranges and pollution (Marcogliese, 2001, 2008, 2016). Habitat change and overexploitation account for more than 50% of impacts in or on the land, fresh water and the oceans, although the relative importance due to these two drivers differs among those realms (Intergovernmental Science-Policy Platform on Biodiversity and Ecosystem Services, 2019).

Given that all species are considered to be infected with at least one parasite species (Price, 1980) and total parasite species numbers could account for one-third to over one-half of all the species on earth (Poulin, 2014), parasites undoubtedly make up an important component of biodiversity in any habitat. Focusing on helminths, estimates of the global species richness vary from 75,000–300,000 (Poulin & Morand, 2004). Dobson *et al.* (2008) tallied 76,930 described helminth species, and more recently, Carlson *et al.* (2020) tallied 103,078 described helminth species, which accounted for an estimated 15% of all helminths. In several ecosystems, parasite species richness was correlated with host species richness for a number of host taxa (Hechinger & Lafferty, 2005; Hechinger *et al.*, 2007; Kamiya *et al.*, 2014; Johnson *et al.*, 2016). Presuming this is a general relationship, a decline in the biodiversity of free-living organisms is expected to be accompanied by a decline in parasite diversity. Theoretical studies demonstrate that life cycle complexity and host specificity contribute to loss of parasites with a reduction in bio-diversity (Lafferty, 2012). Food web models further suggest that parasite diversity declines

more than previously believed with biodiversity loss, with parasites on specialist hosts and those high in the food chain being the most susceptible (Lafferty, 2012). Rohr *et al.* (2020) posited that multi-host parasites, especially those with complex life cycles and free-living infectious stages, should be affected by changes in biodiversity more than directly-transmitted specialists. These, of course, include the parasitic helminths. However, effects of biodiversity loss on individual parasites could be positive or negative (Keesing *et al.*, 2010; Rohr *et al.*, 2020). Indeed, parasites may increase or decrease in abundance and diversity in response to various stressors (Marcogliese, 2001, 2004, 2005, 2016).

The study of effects of anthropogenic environmental perturbations on host-parasite interactions has been considered a landmark advance in ecological parasitology (Poulin, 2021). Global changes resulting from anthropogenic activity affect host-parasite interactions at multiple scales of biological organization, ranging from the biochemical through physiological and immunological to the ecological (Wells & Flynn, 2022). In this perspective, concentrating on the higher organizational scales, I evaluate the potential ecological consequences of the five major drivers of biodiversity loss listed above for helminth parasite populations and communities, focusing on developments during the past decade or so. In addition, further insights will be derived from recent results of novel and informative studies on selected host-parasite systems.

#### Habitat change

Habitat change refers to loss of habitat, modifications in land use, degradation and fragmentation of habitats, or reduction in quality of key habitat for any specific species or group of organisms (Pelletier & Coltman, 2018; World Wide Fund for Nature, 2020). For both terrestrial and freshwater ecosystems, this is considered the leading cause of biodiversity decline (Intergovernmental Science-Policy Platform on Biodiversity and Ecosystem Services, 2019).

While fragmentation is well-documented to affect numerous terrestrial and freshwater organisms such as birds (Lees et al., 2022), amphibians (Stuart et al., 2004), insects (Seibold et al., 2019) and freshwater organisms in general (Albert et al., 2021), its effects on helminth parasites are less well-studied. In a series of studies on gastrointestinal nematodes in wild primates, nematode prevalence generally was related negatively to fragment size or reduced in fragments compared to the main forest (Chapman et al., 2006; Gillespie & Chapman, 2006; Mbora & McPeek, 2009; Valdespino et al., 2010). It should be noted that most of these nematodes had direct life cycles. A study of gastrointestinal nematodes infecting four-striped mice (Rhabdomys pumilio) from fragmented habitats in agricultural landscapes and from natural areas revealed interesting patterns. Species richness and overall abundance of gastrointestinal helminths was higher in the fragmented habitats, an effect attributed to the high density of mice in these areas (Froeschke et al., 2013), similar to results of studies on primates described above. Another pattern emerged from the mouse study: those species with high abundance were generalists with a free-living stage, while those that were less abundant in fragmented areas were more commonly associated with other species of definitive host (Froeschke et al., 2013). Theoretically, for pathogens with direct life cycles, without considering confounding factors such as reservoir hosts, host density should increase at least in the initial stages in small fragments, promoting transmission (McCallum & Dobson, 2002).

In a rare experimental study of effects of fragmentation on parasites, a long-term study on the nematode Hedruris wogwogensis in intermediate host amphipods (Arcitalitrus sylvaticus) and definitive host skinks (Lampropholis guichenoti) yielded intriguing results. While establishing a pine (Pinus radiata) plantation, a forested area covered by Eucalyptus was cut back, but fragments of various sizes were left untouched within the pine plantation in the Wog Wog Habitat Fragmentation Experiment in south-eastern Australia (Bitters et al., 2022). The experiment spanned three decades. During 1985-1999, nematodes had completely disappeared from the plantation and the skinks from the Eucalyptus fragments were rarely infected. By 2010-2013, there was only limited recovery of nematodes in the skinks in the forest fragments (Bitters et al., 2022). Nematode abundance was lower in skinks in both the fragments and the plantation than in the continuous Eucalyptus forest during both time periods. The decline in infection in the plantation and forest fragments was attributed to a reduction in the abundance of the amphipod host during the first decade, due to loss of shade and drying in the modified landscape. However, amphipod populations recovered by 2010-2013, but skink populations declined in 2010-2013 due to increasing shadiness in the pine plantation (Bitters et al., 2022). Thus, the decline in parasites following landscape fragmentation was due to the decline of one of the hosts in the life cycle, but these differed between the two time periods (Bitters et al., 2022). These results support theoretical models, where life cycle complexity and host susceptibility to extinction were two important factors governing a parasite's ability to withstand biodiversity loss (Lafferty, 2012).

Agricultural development is the most widespread type of habitat change affecting terrestrial and freshwater ecosystems (Intergovernmental Science-Policy Platform on Biodiversity and Ecosystem Services, 2019) and thus a major threat to biodiversity. A series of studies from independent laboratories on the effects of the atrazine and other herbicides on parasites of anurans from agricultural wetlands also yielded significant relationships between helminth populations and communities and agricultural landscape variables. While these studies also examined the effects of pesticides on parasite populations and communities, the landscape relationships are emphasized in this section.

The combined prevalence of trematode infections in grey tree frog (Hyla versicolor) tadpoles correlated positively with agricultural activity in south-western Ontario wetlands (Koprivnikar et al., 2006). While no cause could be determined, these effects may result from environmental effects resulting from agricultural practices, including pesticide application and nutrient runoff, enhancing conditions for intermediate hosts and/or parasite transmission. There was no relationship between total trematode infection and surrounding forest cover or road density. However, the prevalence of Alaria sp. correlated positively with forest cover at 100 m surrounding the ponds, an effect these authors presumed was the result of habitat suitability of forest cover for the canid definitive hosts (Koprivnikar et al., 2006). A follow-up study in agricultural ponds in the same region demonstrated that prevalence of cercarial release of Echinostoma trivolvis from snails was positively related to area of forest cover within 100 m, which was attributed to habitat suitability for avian definitive hosts (Koprivnikar et al., 2007). In a related study on agricultural localities exposed to the herbicide glyphosate, grey tree frogs from the non-agricultural ponds had higher levels of Alaria sp. than those from the agricultural localities, similar to results described above (Koprivnikar & Redfern, 2012). However,

echinostome trematodes, which are host generalists, were more abundant in the agricultural ponds (Koprivnikar & Redfern, 2012). In a subsequent study, larval grey tree frogs and spring peepers (*Pseudacris crucifer*) from agricultural sites had a higher prevalence, but lower mean abundance, of trematodes compared to those from non-agricultural sites (Koprivnikar *et al.*, 2017). The closer the nearest forest and the mean distance to forested areas, the greater was the occurrence of trematodes in tadpoles, but the lower in odonate intermediate hosts (Koprivnikar *et al.*, 2017). Furthermore, this study emphasized the importance of considering multiple hosts when assessing environmental impacts on parasites.

Another series of studies focusing on atrazine uncovered habitat effects on parasites of leopard frogs (Lithobates pipiens). Helminth infracommunity species richness was negatively correlated with the agricultural and urban areas surrounding ponds at a 500 m scale in south-western Quebec, Canada (King et al., 2007). Furthermore, parasite species that matured in frogs or in birds or mammals tended to be much less abundant in agricultural wetlands (King et al., 2007). Mean total parasite abundance was negatively correlated with forest area. Habitat modification through agriculture or urbanization may: (a) restrict access of vertebrate definitive hosts to wetlands due to a reduction in habitat suitability and accessibility; (b) reduce the diversity and abundance of invertebrate intermediate hosts due to loss of forest cover; and/or (c) reduce the diversity of amphibian hosts of those frog parasites with direct life cycles (King et al., 2007, and references therein). The generalist echinostomes were common at all locations, regardless of agricultural status (King et al., 2007). These parasites may be able to persist in degraded habitats because they can infect a wide variety of amphibian intermediate and mammalian definitive hosts (King et al., 2007; Koprivnikar & Redfern, 2012). In a study of American bullfrog (Lithobates catesbeianus) parasites, also in south-western Quebec, parasite species richness and diversity were lower in agricultural wetlands compared to reference wetlands (King et al., 2010). The number of parasite species per frog increased with forest area surrounding the ponds at a 500 m scale, while the number of species per locality decreased with the agricultural area at a 100 m scale. Notably, there were few parasites with birds or mammals as definitive hosts at the intensive agricultural sites, whereas they were common at forested localities (King et al., 2010). These results are consistent with those of King et al. (2007) and support the notion that agricultural development leads to habitat fragmentation, restricting access of terrestrial vertebrate hosts. A seasonal study in the leopard frog system revealed that component community and infracommunity species richness in leopard frogs were lowest in the most developed agricultural and urban landscapes compared to a pristine wetland (King et al., 2008). However, the abundance of monoxenous nematodes increased to a greater extent in agricultural wetlands (King et al., 2008).

In another study on northern leopard frogs, parasites were examined from 18 wetlands in the Eastern Broadleaf Forest Province of Minnesota, United States (Schotthoefer *et al.*, 2011). In this part of the state, natural areas are highly fragmented due to agriculture and wetlands varied from low (<20%) to high (>35%) areas of surrounding farmland. Abundance, richness and diversity of helminths in frogs increased with the area of forested and woody wetland habitat, proximity to other woody wetlands and the occurrence of nearby small open water patches (Schotthoefer *et al.*, 2011). Larval trematodes appeared to be most

3

influenced by wetland and local (1 km) landscape factors, while adult helminths were affected by local and regional (10 km) landscape variables (Schotthoefer *et al.*, 2011). These authors concluded that the loss of habitat and reduced connectivity between them were associated with declines in helminth richness and abundance. In contrast to the studies described above, echinostomes appeared to be negatively associated with agriculture (Schotthoefer *et al.*, 2011). Importantly, all the anuran studies described above find some effects due to pesticide contamination, but also changes in parasite populations and communities due to changes in habitat at the landscape level.

In a major parasite survey of 846 amphibian populations belonging to 31 species from 448 lentic water bodies across the continental United States between 2000 and 2014, species richness was positively related to wetland area and land cover diversity, among other factors (Johnson & Haas, 2021). Combined parasite abundance also correlated with land cover diversity within 1 km as well as wetland area to some extent (Johnson & Haas, 2021). Land cover diversity was the area of land dedicated to either wetland, forest, or development. Heterogeneous landscapes are believed to promote spatial overlap and/or interactions among the various hosts involved in helminth life cycles (Johnson & Haas, 2021). Curiously, the amount of forested or developed area was not significant in the overall analysis. This may be due to the large spatial scale employed, compared to the studies described above. Landscape changes also have been shown to affect fish-parasite systems, particularly in rivers and streams (see Sures et al., 2017).

In freshwater ecosystems, habitat alterations, fragmentation and loss imperil aquatic biodiversity and ecosystem function (Vörösmarty et al., 2004). Dams and reservoir construction affect helminth populations and communities in fishes (Izyumova, 1987; Marcogliese, 2001; Morley, 2007). The formation of reservoirs is well known to increase the habitat of snails that are intermediate hosts for Schistosoma spp., the cause of schistosomiasis (Steinmann et al., 2006). The prevalence of Schistosoma haematobium and especially Schistosoma mansoni in humans has increased drastically in numerous parts of Africa following dam construction. In some cases, S. mansoni has appeared in areas where it was previously absent (Steinmann et al., 2006). However, the actual cause of the increase in snail habitat is unclear, in part due to the multitude of complex changes in aquatic ecosystems associated with dams (Sokolow et al., 2017). Recently, an examination of published data associated with 14 dam projects in sub-Saharan Africa found that increases in schistosomiasis were associated with prawn habitat. Native river prawns (Macrobrachium spp.) consume the gastropod intermediate hosts of schistosomes. These prawns are migratory and their movements are blocked by dam construction, thus reducing predation on the snail intermediate hosts (Sokolow et al., 2017). Furthermore, the prevention of biotic interactions that normally controlled snail abundance and thus parasite transmission ultimately leads to increased disease. This study also exemplifies the importance on indirect effects of habitat alterations on predators that are not involved in a parasite's life cycle on transmission.

A meta-analysis of effects of urbanization on parasitism in terrestrial mammals illustrates the importance of transmission mode and host type (Werner & Nunn, 2020). Specifically, prevalence of parasites with complex life cycles, including helminths, was lower in urban carnivores and primates compared to non-urban populations, while no effect was found on parasites of rodents or marsupials. In addition, there was no difference in prevalence of parasites with direct life cycles between urban and non-urban populations of any host type (Werner & Nunn, 2020).

It appears that for the most part parasites with direct life cycles or those with a wide host spectrum are more common in disturbed and fragmented landscapes than those with complex life cycles or specialist host distributions. Nevertheless, results may vary with the nature of the disturbance and time since the disturbance occurred, as well as the life cycle stage of the parasite. Furthermore, indirect effects of any perturbation on other components of the ecosystem may affect helminth transmission.

## Overexploitation

Overexploitation is the most important driver of biodiversity loss in the marine realm (Intergovernmental Science-Policy Platform on Biodiversity and Ecosystem Services, 2019). Indeed, fishing affects approximately 900 of 1271 marine species-at-risk (O'Hara et al., 2021). Fishing not only drives declines in fish abundance, but affects marine mammals, sea turtles and seabirds (Burgess et al., 2018). Biomass of large predatory fish in the coastal and open oceans are 10% that of pre-industrial levels (Myers & Worm, 2003) and the overall abundance of sharks and rays has declined 71% due to increased fishing pressure since 1970 (Pacoureau et al., 2021). In marine realms, fishing has led to a shortening in food chain length due to removal of top predators (Pauly et al., 1998, 2000; Dobson et al., 2006). Subsequently, due to reduced availability, global fishing efforts have transitioned from piscivorous demersal fish found high in the food chain to invertebrates and pelagic fishes occurring lower down the food chain (Pauly et al., 1998, 2000).

Clearly, shortening of food chain length and removal of top predators should have noticeable effects on parasite populations and transmission. Marcogliese (2002) proposed that fishing activities should affect parasites through their cascading effects on marine food webs. Predictions included changes in parasite species composition and declines in parasites using top predators as definitive hosts, along with increases in parasites of elasmobranchs and shifts in the parasite fauna from a speciose benthic fauna to a more impoverished pelagic assembly in certain North Atlantic fisheries (Marcogliese, 2002).

Fisheries that reduce host abundance should lead to a decline in disease transmission, especially those of directly transmitted parasites (McCallum et al., 2005; Wood et al., 2010). Several mechanisms have been proposed to explain how fishing can affect parasitism, either positively or negatively, in the world's oceans. In terms of host populations, fisheries: (a) may target hosts, reducing and/or fragmenting their populations, lowering infection rates; (b) may select infected hosts, reducing parasite populations; or (c) select uninfected hosts, which can either reduce host densities or increase the populations of infected hosts (Wood et al., 2010). In terms of host communities, fishing may: (a) reduce food web complexity, limiting transmission opportunities of parasites with complex life cycles; (b) select for host prey, thus reducing host density; (c) select specific hosts, leading to compensatory increases in alternative host populations; or (d) select for a host's predators or competitors, increasing the host population (Wood et al., 2010). A meta-analysis that compared parasite abundance and diversity in hosts between fished and unfished areas proved insightful. Parasite diversity was lower in hosts from exploited areas, but effects on abundance also varied depending on the parasite life cycle (Wood & Lafferty, 2015). For parasites with complex life cycles (helminths), abundance decreased in fished hosts, but increased in unfished hosts, in exploited areas. For parasites with direct life cycles, including the monogeneans, abundance increased in exploited areas whether the host was fished or not (Wood & Lafferty, 2015). Thus, the response of fish parasites to fishing pressure varies with the type of life cycle and whether the host is exploited or not (Wood & Lafferty, 2015).

Most studies comparing fish parasites from exploited and unexploited areas are single species studies that are not replicated (Wood & Lafferty, 2015). However, there are a series of studies from the Line Islands chain in the central Pacific, with good replication and increasing complexity, that demonstrate the effect of fishing on fish-parasite communities. Lafferty et al. (2008) compared the parasite communities of five species of fish between two coral atolls in this island chain. For all host species, parasite species richness was higher at the relatively pristine atoll compared to the heavily fished atoll. Furthermore, at the pristine atoll, parasites tended to have higher infracommunity species richness, prevalence and abundance than parasites from fishes in the exploited atoll. These authors speculated that the reduced rates of infection at the exploited atoll reflected a simplified food web that resulted from overfishing (see above). Low biodiversity would hinder transmission of parasites with complex life cycles, particularly those of sharks, which were fished heavily (Lafferty et al., 2008). These results were augmented by a more expansive study that examined parasites of seven fish species from three fished and three unfished islands (Wood et al., 2014). Fish from exploited islands had lower parasite species richness, in part due to the presence of rare parasites at unfished localities (Wood et al., 2014). However, parasite abundance in fish hosts varied between types of islands, depending on their life cycles. Parasites with direct life cycles were more common in fish from fished islands, while those with complex life cycles that were trophically transmitted were more abundant at unfished islands. Presumably, those with complex life cycles infected top predators whose populations were reduced by fishing, while those with direct life cycles responded to increases in host density, indirectly caused by harvesting their predators (Wood et al., 2014). Curiously, cestodes and nematodes, but not trematodes, increased in abundance at unfished islands. Some trematodes (Stephanostomum spp.) responded positively to fishing, while others did not, possibly due to indirect effects of fishing on their molluscan intermediate hosts (Wood et al., 2014). Further analysis across the archipelago showed that three of four nematode taxa and seven of nine trematode taxa, excluding Stephanostomum spp., occurred only at unfished islands (Wood et al., 2018). In addition, parasite diversity was correlated with host diversity in unfished habitats, but not in exploited waters, driven mainly by the presence of cestodes and trematodes which were largely absent at the latter (Wood et al., 2018). This result differed from previous studies where the abundance of trematodes, excluding Stephanostomum spp., was not affected by fishing. Overall, fishing pressure results in an impoverished fauna of directly transmitted parasites unrelated to changes in host diversity (Wood et al., 2018).

Other studies also examined the effects of commercial fishing on parasites in exploited and protected areas, although degrees of replication and study design vary. Nevertheless, a few are worth examining in detail (see table 1 for other examples). Four exploited host species, two fishes and two invertebrates, were compared between three marine protected areas and three unprotected areas (Wood *et al.*, 2013). Almost all parasite species,

Protected area	Location	Host	Time protected	Main results	Reference
Cerbère-Banyuls Marine Reserve	South-eastern France	Bucchich's goby (Gobius bunchichii)	Prior to 1979	Only adult helminths considered. Results equivocal	Sasal <i>et al.</i> (1996)
Cerbère-Banyuls Marine Reserve	South-eastern France	White sea bream ( <i>Diplodus sargus</i> )	Prior to 1979	Only monogeneans ( <i>Lamellodiscus</i> spp.) considered. Communities similar inside and out of protected area. Most common and least specific species more abundant in protected area	Sasal <i>et al.</i> (2004)
Scandola Nature Reserve	Corsica, France	63 fish species	Since at least 1986	Diversity of trematodes much greater than in other parts of the Mediterranean	Bartoli <i>et al.</i> (2005)
Bonifacio Strait Marine Reserve	Corsica, France	Six fish species	Reserve established 1999	Parasite distribution did not appear to be affected by protection status, but by host specificity	Ternengo <i>et al.</i> (2009)
Medes Islands MPA	Catalonia, Spain	White seabream (Diplodus sargus sargus)	MPA established 1983	Monoxenous parasite diversity higher in fished areas, but more abundant in NTZ. Richness and abundance of heteroxenous parasites higher in NTZ	Isbert <i>et al.</i> (2018)
Celestun Biosphere Reserve, Dzilam and Alacranes National Park	Yucatán, Gulf of Mexico	Black grouper (Mycteroperca bonaci)	Unknown	Three distinct intestinal helminth communities in the three areas varying in protection levels	Villegas-Hernández et al. (2022)
Bienener Altrhein Natural Reserve	North Rhine-Westphalia, Germany	15 snail species	Unknown	Trematode diversity and prevalence similar to unprotected areas in Europe	Schwelm <i>et al.</i> (2021)

MPA, marine protected area; NTZ, no take zone.

including some monogeneans and trematodes, had higher density (number of parasites/m<sup>2</sup>) in the protected areas. However, only one parasite (a monogenean on one of the fishes) had higher abundance on fish from the protected areas. These authors attributed the decline in parasite density to a reduction in parasite habitat and resources (host population) in fished host populations, although effects on abundance at the infrapopulation level were less common (Wood *et al.*, 2013).

Braicovich *et al.* (2021) used a different approach, comparing parasites of the Brazilian flathead (*Percophis brasiliensis*) before and after closure of a fishery off Argentina. They observed significant changes in parasite community structure and composition after several years of closure, resulting from increased abundances of several parasites, all of which were generalists. A number of these parasites infected elasmobranchs as definitive hosts, whose populations have benefitted from the closure (Braicovich *et al.*, 2021). Others use marine mammals, which have also benefited from a cessation of harvesting (Braicovich *et al.*, 2021).

Overall, it appears that exploitation results in lower parasite species richness, a reduced abundance of trophically-transmitted parasites and an increased abundance of direct life cycle parasites. It is noteworthy that these results parallel general observations of effects of pollution on fish parasites, where parasite diversity decreases with increased pollution, with those parasites with complex life cycles experiencing reductions and those directlytransmitted experiencing increases, although any particular parasite species may increase or decrease in abundance (Poulin, 1992; MacKenzie, 1999; Marcogliese, 2004, 2005).

Comparable studies do not exist for freshwater ecosystems, but results of managed fisheries yield information that highlights effects of fishing as well. For example, intensive fishing of whitefish (Coregonus lavaretus) and pike (Esox lucius) for three years successfully reduced levels of Triaenophorus crassus, but not Dibothriocephalus ditremus (formerly Diphyllobothrium ditremum), in whitefish (Amundsen & Kristoffersen, 1990). The former cestode matures in pike and the latter in birds. These authors concluded that T. crassus abundance declined following removal of the pike definitive host (Amundsen & Kristoffersen, 1990). These results parallel those above in that removal of a top predator reduced the abundance of a parasite with a complex life cycle. In another study that examined the effects of exploitation of a fish stock on parasitism, two of three trophically transmitted helminths increased in an intensively-fished population of brook trout (Salvelinus fontinalis) in northern Quebec, Canada (Albert & Curtis, 1991). This increase in parasite recruitment may have been due to increased feeding of younger fish cohorts due to competitive release following selective removal of an older cohort of fish (Albert & Curtis, 1991).

#### **Climate change**

Over the last two decades, there have been numerous reviews and perspectives on the effects of climate change on parasitism and disease (Dobson & Carper, 1992; Harvell *et al.*, 1999, 2002; Marcogliese, 2001, 2008, 2016; Lafferty, 2009; Altizer *et al.*, 2013; Dobson *et al.*, 2015; Byers, 2020, 2021; Cohen *et al.*, 2020; Rohr & Cohen, 2020; among others). Effects of climate change globally are complex and multi-faceted and vary regionally, with knock-on ramifications for myriad other environmental phenomena, including other drivers of biodiversity loss (Marcogliese, 2001, 2008, 2016). Among parasites, effects also can be species and stage specific. For example, temperature has different effects on the same life cycle stage of closely-related parasites, or even strains within a species (Marcogliese, 2001; Morley, 2011), as well as different stages within the same species' life cycle (Morley & Lewis, 2015).

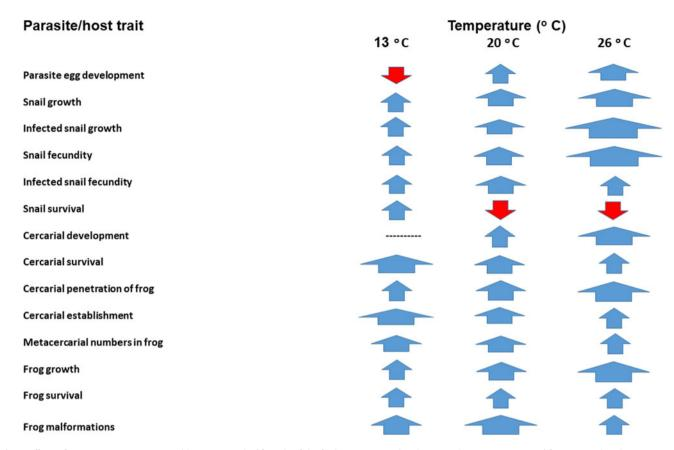
Rohr & Cohen (2020) highlight major advancements in our understanding of climate change and disease. These include improved mechanistic disease models, the recognition of the importance of climate variability to disease dynamics and the significance and consequences of thermal mismatches between host and parasites. Predictive models describing the effects of climate change on helminth parasites of wildlife using a metabolic approach to generate thermal performance curves can be parameterized using body size of parasites and their hosts and temperature (Dobson et al., 2015; Molnár et al., 2017). For example, by incorporating the metabolic theory of ecology into host-macroparasite population models, Molnár et al. (2013) were able to determine the fundamental thermal niche of an Arctic nematode (Ostertagia gruehneri), the most common gastrointestinal parasite of caribou (Rangifer tarandus), illustrating that climate change effectively partitions a continuous transmission season running from spring to autumn into two distinct transmission periods (see Marcogliese, 2001 for other examples of changing seasonal transmission dynamics).

Variability in temperature is an important consideration in elucidating host-parasite interactions because it better simulates natural conditions (Marcogliese, 2016). Temperature variability affects both parasite and host traits of trematodes infecting invertebrate and vertebrate hosts including cercarial productivity, cercarial infection rate, host survival and components of the host immune system, all of which affect parasite population dynamics (reviewed in Marcogliese, 2016). Climate change also leads to a decrease in diurnal temperature range, as night-time temperatures will warm faster than during the day (Rohr & Cohen, 2020).

The thermal mismatch hypothesis proposes that as environmental temperatures shift away from those normally experienced by parasites and hosts, parasites will often perform better than their hosts. In this case, parasites will achieve their highest infection levels at these temperatures rather than those where they do best in isolation. The hypothesis predicts that disease risk should increase with global warming in hosts from cooler climates (Rohr & Cohen, 2020). The thermal mismatch hypothesis received general support in a global analysis of parasitism and disease in over 7000 wildlife populations. Effects were observed in both terrestrial and freshwater host populations, but were stronger in ectotherms (Cohen et al., 2020). Parasite prevalence was greatest when ectothermic hosts from cool and warm climates experienced warm and cool conditions, respectively. Effects were stronger in parasites with direct life cycles, compared to those with complex life cycles (Cohen et al., 2020). Helminth prevalence was directly related to temperature across all climatic zones, but effects were most apparent in the cool climates of the temperate zone. These authors suggested that helminths might benefit from climate change more than other types of parasites (Cohen *et al.*, 2020).

In addition to the conceptual and applied progress in climate change research into effects on parasites and disease eloquently described by Rohr & Cohen (2020), other important developments in our understanding of host-parasite interactions include the idea of phenological disruption of parasite and host life history traits under a changing climate (Marcogliese, 2001, 2016). Warming can affect timing of transmission events at key points in a parasite's life cycle. Laboratory experiments demonstrated that high temperatures promoted intermediate host snail growth, egg production and mortality, as well as egg development in the trematode Ribeiroia ondatrae, a parasite responsible for malformations in its intermediate hosts (Paull & Johnson, 2011). Such changes would result in earlier transmission of the trematode to snails and subsequently to the amphibian second intermediate host, termed a phenological mismatch. At these earlier life history stages, the anuran hosts are more susceptible to the pathological effects (limb deformities and mortality) of the parasite (Paull & Johnson, 2011). McDevitt-Galles et al. (2020) examined host-parasite interactions along an altitudinal cline to examine the phenological synchrony of R. ondatrae and Pacific chorus frogs (Pseudacris regilla) and subsequent parasite-induced pathology. At low elevations, synchrony was high and the probability of severe limb malformations caused by an established trematode increased by 33% compared to a high-elevation area. Consequently, after controlling for parasite intensity, the risk of pathology increased by 50% in the low-elevation habitat (McDevitt-Galles et al., 2020). These authors concluded that climatic warming could lead to increased rate of malformations due to the interaction between infection intensity and phenological synchronicity.

Given that there are differential effects of temperature on the various stages of parasite life cycles, their hosts and host-parasite interactions in different hosts, it is imperative to examine net effects of temperature increases and variability on transmission dynamics across a parasite's life cycle and the subsequent host response (Marcogliese, 2016). Few studies have taken such a holistic perspective, but relevant examples were reviewed from both freshwater and marine ecosystems (Marcogliese, 2016). In a marine trematode that uses snails and amphipods as intermediate hosts, heat waves accounting for temperature variability should lead to increased cercarial productivity and establishment in the amphipod host (Studer & Poulin, 2013). In the freshwater R. ondatrae-amphibian system, experiments at the level of the gastropod intermediate host (Planorbella trivolvis) and the second intermediate anuran host (P. regilla) displayed differential effects on parasites and hosts at higher temperatures, revealing nonlinearities in pathological effects due to temperature (fig. 1; Paull & Johnson, 2011; Paull et al., 2012). Snail growth and development increased with temperature, but survival declined. Development of parasite eggs and cercariae increased, but survival declined. Infected snail survival plateaued at the intermediate temperature (Paull & Johnson, 2011). Cercarial infectivity to tadpoles increased with temperature, but cercarial establishment and total numbers in tadpoles decreased at different rates (Paull et al., 2012). Consequently, the level of malformations in tadpoles was highest at intermediate temperatures, while infection intensities were lowest at the highest temperature (fig. 1). These studies highlight the importance of examining effects of temperature at



**Fig. 1.** Effects of temperature on parasite and host traits in the life cycle of the freshwater trematode *Ribeiroia ondatrae* in its gastropod first intermediate host (*Planorbella trivolvis*) and tadpoles of its anuran second intermediate host (*Pseudacris regilla*). The width of the arrow reflects the intensity of the effect. Net effects indicate that metacercarial numbers are lowest in tadpoles at the highest temperature, while pathology peaks at the intermediate temperature. A dashed line indicates no effect. Diagram based on table 2 in Marcogliese (2016) and the results from Paull & Johnson (2011) and Paull *et al.* (2012).

all parasite life cycle stages, on the host and on the host-parasite interactions in the different hosts (e.g. host resistance). Differential effects of temperature on development of parasites and hosts and on their interactions renders the predictability of effects of climate change on parasite infections and their consequences problematic (Paull *et al.*, 2012).

Few other studies on net effects of temperature on different stages and hosts within a parasite's life cycle have been undertaken. Another marine trematode, Himasthla elongata, infects the snail Littorina littorina as first intermediate host and the mussel Mytilus edulis sensu lato as the second intermediate host, with an avian final host (fig. 2). Snails died faster at the warmer temperatures (22°C and 28°C), and trematode infection further increased susceptibility of the snail to an elevated temperature (22°C) typical of warm summers in the south-western Baltic Sea (Díaz-Morales et al., 2022). Furthermore, exposure of infected snails to that temperature optimized cercarial emergence and infectivity, although survival was reduced. Successful establishment in the mussels was maximized at 22°C and lowest at 28°C. Overall, higher temperatures resulted in net negative effects on trematode transmission to the second intermediate host mussel due to the snail first intermediate host's sensitivity to those temperatures, along with the accompanying reduced cercarial survival (Díaz-Morales et al., 2022). These authors concluded that it is imperative to examine the most fragile links in a parasite's life cycle and that H. elongata performance may be reduced in a warming ocean.

Interestingly, using an innovative approach involving the examination of preserved hosts held in natural history collections, Wood *et al.* (2023) revealed a decline in parasite abundance in fishes from Puget Sound, Washington, United States, over a 100-year period. Declines in numerous species were correlated with an increase in temperature over the same period. Furthermore, population declines occurred in helminth parasites that had three or more hosts in their life cycles, but not those with only one or two hosts, suggesting that life cycle complexity is a contributing factor to parasite vulnerability to environmental change (Wood *et al.*, 2013).

A number of studies, mainly in intertidal ecosystems, demonstrate potential ecosystem-wide effects resulting from changes in parasite-host dynamics with increases in temperature (reviewed in Mouritsen & Poulin, 2002; Mouritsen et al., 2005; Marcogliese, 2008; Byers, 2020, 2021). Using experimental mesocosms, Mouritsen et al. (2018) examined effects of increasing temperature on a diverse community of intertidal amphipods serving as second intermediate hosts for the trematode Maritrema novaezealandensis. A temperature increase from 17°C to 21°C resulted in huge changes in community structure. Density of four epibenthic amphipods, but not the two infaunal species, declined significantly, as did species diversity in the presence of the parasite. At 19°C, negative effects on the parasitized amphipod community were similar to those at 21°C on amphipods without parasites. A simulated heat wave at 25°C nearly eliminated the entire amphipod community in the presence of

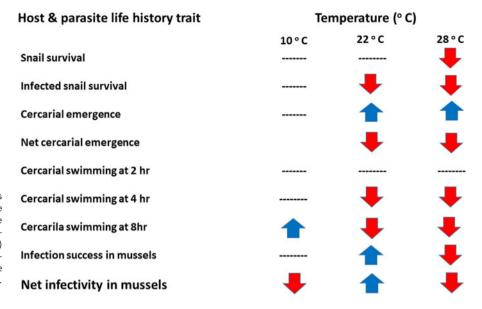


Fig. 2. Effects of temperature deviations on components of the life cycle and host-parasite interactions, relative to ambient temperature (18°C) in the trematode *Himasthla elongata*, infecting the first snail (*Littorina littorea*) and second mussel (*Mytilus edulis sensu lato*) intermediate hosts. Optimal temperature for transmission and infection success is 22°C. Dotted lines indicate no effect. Based on results from Díaz-Morales *et al.* (2022).

the trematode, favouring the infaunal species (Mouritsen *et al.*, 2018). Corroborative field studies showed that there was a significant negative relationship between amphipod species richness and prevalence of *M. novaezealandensis* in the first intermediate host mud snails (*Zeacumantus subcarinatus*) across a dozen sites (Mouritsen *et al.*, 2018). Although temperature and parasitism both had negative effects on amphipod diversity, these effects were not identical, and their combined effects were unpredictable. These authors predict that their synergistic effects will lead to drastic changes in the coastal amphipod community with climate change.

Another freshwater mesocosm experiment tested interactive effects of infection by two species of parasite larvae and temperature on four species of crustacean hosts (Friesen et al., 2021). Hosts included two amphipods (Paracalliope fluviatilis and Paracorophium excavatum) and two isopods (Austridotea annectens and Austridotea lacustris). These hosts share four trematode species, two of which were used in this experiment (Maritrema poulini and Coitocaecum parvum). Both parasites use the mud snail Potamopyrgus antipodarum as first intermediate host and the former infects waterfowl as definitive host while the latter uses fish. Factors involved in the experiment included two temperatures (ambient and elevated) and continuous parasite exposure or no continuous exposure. Parasite exposure and temperature had interactive effects on community structure. Abundance of the amphipod P. fluviatilis declined significantly at elevated temperature and continuous parasite exposure. The other amphipod suffered parasite-induced mortality at the higher temperature. Comparatively, abundance of isopods was affected to a much lesser degree by parasite exposure or temperature (Friesen et al., 2021). Results suggest that trematode parasitism in a warming climate will affect benthic invertebrate community structure by reducing the abundance of amphipods in the ecosystem, which could have knock-on effects on other organisms (Friesen et al., 2021).

#### **Invasive species**

Global losses due to invasive species along with remediation and management expenses are estimated at 26.8 billion US\$ annually

(Diagne et al., 2021). Agriculture, forestry and fisheries, along with other sectors of the economy, all have been impacted (Pimentel et al., 2005). Invasive fishes alone in the United States have inflicted damage estimated at 5.4 billion US\$ annually (Pimentel et al., 2005). Invasive species also include parasites. For example, there are numerous well-documented cases of parasites causing serious problems for fish and fisheries around the world. Among the best-known helminths are the monogenean Gyrodactylus salmonis in Norwegian salmonids, the swim bladder nematode Anguillicoloides (formerly Anguillicola) crassus in the Europen eel (Anguilla anguilla) and the Asian fish tapeworm Schyzocotyle (formerly Bothriocephalus) acheiolognathi in numerous freshwater fish globally. The parasitic problems associated with invasive species have been illustrated extensively in numerous excellent reviews (Prenter et al., 2004; Taraschewski, 2006; Dunn, 2009; Peeler et al., 2011; Poulin et al., 2011; Dunn et al., 2012; Hatcher et al., 2012; Telfer & Bown, 2012; Goedknegt et al., 2016; Médoc et al., 2017). Although many of these focus on disease problems arising associated with invasive species, the sublethal and indirect effects of parasites on hosts, populations and ecosystems have been the focus of much attention.

In terms of helminth populations and communities, there are various outcomes associated with invasive species. They may establish without their native pathogens and parasites in their introduced range, having left their parasites behind in their native range (Torchin et al., 2003; Torchin & Mitchell, 2004). Termed the enemy release hypothesis (ERH), such a phenomenon may be the result of small propagule pressure or unsuitable conditions for the parasite in the introduced range. However, invasive species may import invasive parasites, which then may be transferred to native hosts, termed spillover (Prenter et al., 2004; Dunn, 2009; Tompkins et al., 2011). Invasive species may acquire native parasites and successfully participate in their transmission, so that their populations are enhanced, termed amplification or spillback (Kelly et al., 2009; Poulin et al., 2011; Tompkins et al., 2011). Lastly, they may not be competent hosts for native parasites and act as a sink or dead end, breaking the transmission cycle, termed dilution or transmission interference (Johnson & Thieltges, 2010; Tompkins et al., 2011; Goedknegt et al., 2016). These ideas were developed further by Chalkowski et al. (2018).

Invasive species also may contribute to spillback not only by amplification but indirectly, without being infected themselves, through habitat alteration or physical transfer by acting as mechanical vectors. In addition, the expansion and range of invasive species may be limited by a native or invasive parasite or pathogen, termed suppressive spillover (Chalkowski *et al.*, 2018). Herein, three case studies of helminth parasites in invasive fish and amphibians are presented to illustrate some key issues and developments for the consequences of species invasions for helminth populations and communities.

A series of studies examining patterns of aggregation in parasites of invasive and native hosts lends some insight into the mechanisms behind the ERH. The so-iuy mullet (Liza haematocheilus), native to the Amur River estuary and Sea of Japan, was deliberately introduced into the Black and Azov Seas in the 1970-1980s, where it lives sympatrically with the native flathead mullet (Mugil cephalus), and other mullets (Sarabeev, 2015a). The so-iuy mullet displays reduced infracommunity species richness in the introduced range compared to its native range, in support of the ERH (Sarabeev, 2015a). Truncated parasite abundance distributions suggested that parasite-induced host mortality of juvenile so-iuv mullet accounted for the low proportion of invasive mullets infected (Sarabeev, 2015b). Total parasite mean abundance was over 15 times lower in mullets in the invasive range compared to their native range, although the difference was less for co-introduced monogeneans compared to acquired trematodes (Sarabeev et al., 2017). In addition, aggregation was lower for acquired endohelminths in the invasive mullets, but not co-introduced monogeneans, compared to their native range. Patterns of parasite aggregation may explain the success of the invasive hosts, with fewer susceptible hosts (Sarabeev et al., 2017). Both acquired mullet specialists and generalists infected a low proportion of invasive mullets at low abundance, unlike the co-introduced monogeneans. Essentially, there were fewer hosts in the invasive population susceptible to native parasites (Sarabeev et al., 2017, 2018). Strict host specificity and a direct life cycle were the parasite characteristics permitting exploitation of a large proportion of the invasive host population. These authors concluded that co-introduced and acquired parasites use invasive host populations in fundamentally different ways (Sarabeev et al., 2018). In a subsequent study, these authors conjectured that infection patterns were due to a high rate of host-induced parasite mortality in susceptible hosts along with a high degree of resistance to acquired parasites among a large portion of the host population in the invaded range (Sarabeev et al., 2019). A network analysis showed that the invasive mullet played a peripheral role in host-parasite networks in the invaded range, compared to its native range as well as compared to another native mullet that inhabited both the invaded and native areas (Llopis-Belenguer et al., 2020). Taking these data a step further, significant differences occurred between parasite networks of the so-iuy mullet in connectedness, nestedness and modularity in the invaded and native areas (Llaberia-Robledillo et al., 2022). These network properties differed between actively-transmitted and trophically-transmitted parasites, varying not only between the parasites themselves but between invaded and native ranges (Llaberia-Robledillo et al., 2022). Integrating data together at different organizational and hierarchical scales and comparing ectoparasite and endoparasite subsets between the regions in a macroecological approach, Sarabeev et al. (2022) proposed fundamental differences in parasites between those co-introduced and those acquired in an invaded range that include abundance-variance and abundance-occupancy relationships, core-satellite species, patterns of aggregation and prevalence frequency distributions, infrapopulation size, and infracommunity species richness. Lastly, they interpreted results to support the idea that infections with acquired larval trematodes induce mortality in juvenile invasive fish, which essentially is suppressive spillover (Chalkowski et al., 2018), while a large proportion of the population remained resistant to infection in the invaded area (Sarabeev et al., 2022).

Further insights can be derived from an examination of parasitological studies on another invasive species, the round goby (Neogobius melanostomus). This species has been a widespread invader in European waters, close to its place of origin, and North America. Comparisons of parasites in both the round goby and native hosts on these two continents yield interesting and illuminating differences (table 2). The round goby is native south-eastern Europe and found naturally in the to Ponto-Caspian region, including the Black Sea (Kornis et al., 2012). Along with some other goby species, this fish has expanded its range throughout Europe via both ballast water transport and canal systems (Kornis et al., 2012; Kvach & Ondračková, 2020). The fish has spread throughout large river systems. To the east, the fish colonized south-eastern Europe and Russia via the Don and Volga Rivers in the 1960s. It spread into central and northern

Table 2. Comparison of characteristics of helminth parasitological communities in invasive round gobies (*Neogobius melanostomus*) between North America and European fresh waters.

Parasites	North America	Europe
Parasite loss (support for enemy release hypothesis)	Yes	No
Parasite species richness vs. native range	Lower	Higher, but decreases with distance
Parasite species richness with time	Increases	Increases
Co-invasive parasites	No	Yes
Spillover	No	Yes
Acquired parasites in invaded range	Yes	Yes
Type of acquired parasites	Larval generalists	Larval generalists
Spillback with amplification	No	Yes
Dilution (encounter reduction)	Yes	No

Europe via the Dnieper and Vistula Rivers in the 1980s and 1990s. Westward expansion followed the Danube and Rhine River corridors in the 1990s to present day (Kvach & Ondračková, 2020). Numerous studies in European waters show that invasive round gobies are infected with both acquired parasites in the invaded range and co-invasive parasites at similar levels of species richness to their native range (Ondračková et al., 2005, 2010; Molnár, 2006; Mühlegger et al., 2010). In contrast to predictions of the ERH, parasite infracommunity richness was higher in invasive round gobies compared to that in its native range in the Bulgarian portion of the Danube River (Ondračková et al., 2010). This was attributed to the fact that the round goby is native to the southern part of the Danube River and was considered susceptible to parasites in the invasive range (Ondračková et al., 2010). Studies of round gobies in recently-invaded habitats further away from their native range yield results more in line with the ERH. Parasite abundance and species richness were lower in recently-introduced round gobies collected from the Rhine and Elbe Rivers, compared to its native range (Ondračková et al., 2015). Most acquired parasites were larvae or subadults with low host specificity in both systems. Round gobies may be involved at least partially in spillback of the nematode Raphidascaris acus in German rivers (Hohenadler et al., 2019). Abundance of this parasite has increased since the invasion of the round goby and other gobies. A longitudinal study of parasites of both native and invasive round gobies along the Danube River revealed that 29 metazoan parasite species, 24 of which were helminths, infected the round goby in the river, 12 of which occurred in both the native and non-native fish. With eight species restricted to the native range in Bulgaria and nine to the invasive range in Slovakia and Austria, losses of parasites and parasite acquisition in the invaded range were not considered significant (Francová et al., 2011). Curiously, parasite species diversity was higher at the invaded sites compared to the native sites (Francová et al., 2011). A comprehensive study examined which parasites were shared between five invasive goby species and native fishes in three European river basins, including the Vistula, Morava and Rhine Rivers. Invasive gobies in general acquired about half the parasites found in local host fishes, all of which were larval/subadult generalists (Ondračková et al., 2021). Species richness of infracommunities and component communities was lower in the invasive gobies compared to native fishes. Shared local hosts were phylogenetically or ecologically similar to the gobies, and parasite community composition was strongly related to regional affiliation (Ondračková et al., 2021). Among helminths, trematode metacercariae occurred at the highest prevalence, suggesting that invasive gobies may play important roles in their transmission (Ondračková et al., 2021). In addition, mean parasite abundance and species richness were positively related to the time since a host species was introduced among four species of goby, including the round goby, in the Danube River (Ondračková et al., 2015).

The pattern of parasitization of invasive round gobies in North America is very different from that observed in Europe (table 2). Round gobies were introduced into the Great Lakes and associated waters via ships' ballast, being first observed in 1990 (Kornis *et al.*, 2012). Early parasitological studies in these waters indicated that the round gobies were infected by relatively few parasites, with no co-invasive helminths (Muzzall *et al.*, 1995; Pronin *et al.*, 1997; Camp *et al.*, 1999; Kvach & Stepien, 2008). Kvach & Stepien (2008) noted some parallels with the situation in Europe, as all the helminths found but one were larvae, with trematodes being

the most common. They also observed no increase in infections of round gobies in the decade following their introduction. There were far fewer parasite species compared to the round goby's native range, supporting the ERH (Kvach & Stepien, 2008). First seen in the upstream section of the St Lawrence River in 2004, the round goby was parasitized by relatively few species in 2007-2009, also supporting the ERH (Gendron et al., 2012). All species were larval and generalists, common to native fishes, and species richness was much lower than in sympatric native fishes and in round gobies from their native range. However, Gendron et al. (2012) also examined round gobies from Lake St Clair, the site of its original introduction and first parasitological study (Muzzall et al., 1995). Interestingly, parasite abundance and species richness in the round goby have more than doubled and infracommunity species richness has increased to levels similar to native fishes within 15 years. These results suggest that any advantages posed to invasive species such as the round goby due to the ERH may be lost over time (Gendron et al., 2012). Further studies in this system provided support for dilution or encounter reduction, due to the presence of the round goby. Round gobies in the St Lawrence River were commonly infected with cystacanths of Neoechinorhynchus tenellus, a parasite of piscivorous fish whose larvae are commonly found in assorted prey species. However, over half the cystacanths in the livers of round gobies were degraded and dead, compared to very few in native fishes (Gendron & Marcogliese, 2016). In addition, levels of infection in a native fish, the johnny darter (Etheostoma nigrum), were low when sympatric with the round goby and much higher at a goby-free site, supporting possible encounter reduction due to the presence of the round goby. However, the rate of cystacanth degradation was negatively correlated with time since colonization across several sites, including Lake St Clair, lead to the suggestion that a dilution effect caused by an invasive species due to parasite-host incompatibility might also wane over time (Gendron & Marcogliese, 2016). Prior to the round goby invasion, Diplostomum spp. was the most common and abundant parasite in fishes in the St Lawrence River (Marcogliese et al., 2006). However, since the appearance of the round goby, its mean abundance has plummeted drastically to extremely low levels at all sites where the round goby also was found in spottail shiners (Notropis hudsonius), golden shiners (Notemigonus crysoleucas) and yellow perch (Perca flavescens), but not at those where the goby was absent (Gendron & Marcogliese, 2017). These authors examined different hypotheses for the puzzling decline, including: (a) reduced abundance of snail intermediate hosts due to goby predation; (b) possible hydrological changes impacting transmission of free-living stages; (c) gobies acting as decoys for cercariae; (d) poor parasite survival in the invasive host; (f) potential decline in abundance of the final gull host; and (g) a diet shift in the definitive host towards less-parasitized gobies. Note that these are not necessarily mutually exclusive. Published information and their own data on other fish parasites that require snail intermediate hosts led to the conclusion that hypotheses a, b, f and g were not well supported (Gendron & Marcogliese, 2017). Efficiency of transmission of cercariae to round gobies may be low and interfere with transmission to native fishes, or survival and proper development of metacercariae in the goby may be reduced (Gendron & Marcogliese, 2017). Nevertheless, as round gobies carry infections and are prey for the definitive host gulls, they may still help maintain Diplostomum spp. in the system at a low level, a form of spillback (Marcogliese & Locke, 2021).

A final case study examines parasite-host relationships in invasive and native hosts across an ongoing invasion front, providing interesting insights into both co-invasive and native parasites in invasive and native hosts. Cane toads (Rhinella marina), which are distributed from the southern United States to South America, were introduced from Hawai'i into Queensland, Australia, in 1935 and continue to spread through northern tropical and subtropical regions there (Selechnik et al., 2017). Like many invasive species, they left most of their parasites behind and are infected with fewer species than in their native range presumably due to the low number of introduced toads in the founding population (Selechnik et al., 2017). For example, in Australia, they are infected with five local species of larval spirurid nematodes, while more than 30 species have been found in their native range (Kelehear & Jones, 2010). Cane toads experimentally exposed to eight Australian species became infected by all eight. However, most of the parasites were encapsulated and subsequently destroyed by the host response, unlike native frogs (Kelehear & Jones, 2010). This host response in an invasive species is similar to that observed in invasive round gobies in North America (see above). Cane toads also brought with them an invasive lungworm, Rhabdias pseudosphaerocephala (Selechnik et al., 2017). Experimental infections of this nematode in cane toads and three species of native frogs yielded higher infections in the cane toad than in the frogs. However, few worms managed to migrate to the lungs in the native frogs and infections led to inflammatory reactions (Pizzatto et al., 2010). Cane toads and native frogs maintain separate but common lungworm faunas, the cane toad being infected with the co-invader R. pseudosphaerocephala and local frogs hosting four species of the Rhabdias hylae complex, despite over 75 years of co-existence (Pizzatto et al., 2012; Selechnik et al., 2017). There is no spillover or spillback from the invasive toads (Selechnik et al., 2017). Distribution of the invasive lungworms varies across the range of the cane toad in Australia. Toads on the invasion front are uninfected, as R. pseudosphaerocephala lag behind the expanding cane toad range by one to three years (Phillips et al., 2010). There are large populations of the lungworm in cane toads from a slowly spreading invasion front but not at a fast-spreading invasion front. Further laboratory studies demonstrated that R. pseudosphaerocephala from toads at the invasion front colonized within the last five years had higher infectivity and establishment in the lungs than those from the core part of the range, inhabited for over 80 years. Yet toads from the invasion front were more resistant to lungworm infection than were those from the core distribution (Mayer et al., 2021). Furthermore, populations of lungworms of any species were smaller in native frogs sympatric with invasive toads compared to those from areas yet to be colonized (Lettoof et al., 2013). Thus, neither spillover nor spillback seem to occur in the invaded areas. The native nematodes may experience dilution due to the invasive cane toad's immune response (Lettoof et al., 2013). Laboratory experiments confirmed that while native lungworms can infect cane toads, they do not reach the lungs and do not survive in the invasive host (Nelson et al., 2015). Results suggest that the immune response of the cane toad varies along its invasive range (see Becker et al., 2020).

At the same time, a parallel study revealed novel interactions between the invasive cane toad and another invasive parasite, the tongue-worm or pentastome *Raillietiella frenata*. Despite their common name, these worms are not really helminths, but related to arthropods. This parasite colonized Australia approximately 30 years ago in its invasive host, the Asian house gecko (*Hemidactylus frenatus*). The tongue worm uses a cockroach as intermediate host and both host and parasite are currently limited to urbanized areas around Darwin (Kelehear *et al.*, 2013). Cane toads near Darwin are also infected, and laboratory experiments confirmed that they are competent hosts. Thus, cane toads may facilitate the spread of another invasive parasite that entered Australia independently (Kelehear *et al.*, 2013).

The three case studies share some common ground, but also provide interesting contrasts. Two of these invasive species are colonized by generalist larval helminths; they all tend to show resistance to some native helminths; and two invasive hosts co-introduced host-specific helminths, with no spillover. There appears to be a dilution or encounter reduction effect in two cases. However, in one of these (the round goby), the effect is observed in North America but not in Europe. Indeed, in the cases presented here, the immune response to native parasites appears to be more effective in invasive species far from their native range.

#### Pollution

The effects of pollution on parasitism have been the subject of numerous reviews (e.g. Khan & Thulin, 1991; Poulin, 1992; Overstreet, 1993; MacKenzie et al., 1995; Lafferty, 1997; MacKenzie, 1999; Williams & MacKenzie, 2003; Sures, 2004, 2008; Marcogliese, 2005; Sures et al., 2017; Sures & Nachev, 2022). Indeed, the question has been examined analytically through the use of meta-analysis (Lafferty, 1997; Blanar et al., 2009; Vidal-Martínez et al., 2010; Gilbert & Avenant-Oldewage, 2021), although the latter only considered monogeneans. A comparison of the contemporary analyses of Blanar et al. (2009) and Vidal-Martínez et al. (2010) yields some interesting patterns. Both studies examined effects of various types of pollutants on different groups of parasites, but there are some interesting differences between them. Unlike Blanar et al. (2009), Vidal-Martínez et al. (2010) not only looked at helminths and microparasites, but also crustacean and terrestrial parasites. Furthermore, the latter also considered trematode cercariae in laboratory studies as a separate group, along with the bioaccumulation of contaminants by parasites as a category of bioindicator. Aside from these and some other procedural differences, these two studies also posed very different questions. Vidal-Martínez et al. (2010) concerned themselves with methodological issues, while Blanar et al. (2009) tested biological questions. Both studies demonstrated effects of some contaminants on specific groups of parasites. However, effects of contaminants not only varied among parasite groups in both studies, but were highly variable within groups (Blanar et al., 2009). Vidal-Martínez et al. (2010) found that field and laboratory studies generated results differently. Furthermore, each group of parasites provided distinct information on effects of contaminants, such that these authors suggested that groups should not be pooled, except for eutrophication effects on communities. Blanar et al. (2009) examined effects of contaminants on parasites based on their level of organization (populations vs. communities), life cycle complexity (direct vs. complex), the type of exposure (indirect, for endoparasites vs. direct, for ectoparasites and free-living stages) and habitat (marine vs. freshwater). Effects of contaminants on parasites were negative for both populations and communities, negative for ectoparasites but not endoparasites and negative for freshwater parasites but not marine ones (Blanar et al., 2009).

Sures et al. (2017) provided the most recent comprehensive review of effects of pollution on parasites, an aspect of a broader area of study they refer to as 'environmental parasitology.' Generally, effects of contaminants on parasites are often negative and can be direct, as on ectoparasites and free-living stages, or indirect, acting on the intermediate and definitive hosts of endoparasites (Sures et al., 2017; Sures & Nachev, 2022). There have been several studies on pollution and parasites since that review, and a few are deserving of special mention. While most studies of effects of pollution on parasites examine a limited number of stages, Monte et al. (2016) examined effects of glyphosate on multiple stages in the life cycle of Echinostoma paraensei. Three different realistic concentrations of the commercial formulation Roundup® were tested experimentally on eggs, miracidia, cercariae, metacercariae and adults of different ages. A 24 hr exposure of eggs to the herbicide significantly reduced miracidial hatching rate only for newly embryonated eggs, but not developing or fully developed miracidia within eggs (Monte et al., 2016). Sensitivity of both miracidial and cercarial mortality increased with herbicide concentration, although miracidia were more sensitive than cercariae. Metacercarial excystment of parasites raised in vitro from the first intermediate host, the gastropod Biomphalaria glabrata, was negatively related to herbicide concentration. The number of adult parasites removed from experimentally infected hamsters (Mesocricetus auratus) and in vitro egg production were not affected by herbicide exposure of metacercariae. (Monte et al., 2016). From these sorts of experiments, vulnerable points in a parasite's life cycle may be determined, that in turn may be used to explain results from field studies that would be hard to interpret otherwise (Marcogliese, 2005).

Comprehensive, holistic approaches such as the one described above yield much better understanding of the relationship between parasite abundance and pollution. Rohr *et al.* (2008a) experimentally exposed different stages of the trematode *Echinostoma trivolvis* and its intermediate hosts (the snail *Planorbella trivolvis* and tadpoles of the green frog, *Lithobates clamitans*) to four different pesticides, including atrazine, glyphosate, carbaryl and malathion, at four concentrations each. They examined effects of pesticide exposure on snail survival, snail growth and fecundity, cercarial infectivity, cercarial survival, tadpole survival and tadpole susceptibility (fig. 3). Pesticides in general reduced cercarial survival, but only atrazine at the highest concentration did so significantly. None of the pesticides affected snail survival, growth or fecundity, or tadpole survival. Cercarial infectivity was not affected by pesticides, but pesticide exposure of tadpoles increased their susceptibility to infection (Rohr et al., 2008a). The result was that the reduction in exposure due to pesticide-induced cercarial mortality was less than the pesticide-induced increase in tadpole susceptibility, leading to the conclusion that the net effect of exposure of both hosts and E. trivolvis to pesticides would be an increase in the infection levels (Rohr et al., 2008a). Another mesocosm experiment where snails and tadpoles were exposed to atrazine demonstrated that not only did atrazine suppress the immune response in tadpoles, but it led to an increase in periphyton, snail egg masses and numbers (Rohr et al., 2008b). The result was an increase in numbers of plagiorchid trematode metacercariae in green frogs, due to direct ecotoxicological and indirect ecological effects.

A series of multidisciplinary experimental and analytical studies investigated the direct and indirect ecological effects of agrochemicals on risk of infection by Schistosoma spp. These studies were not directly examining the effects of contaminants on parasites, but searching for agrochemical applications in agricultural landscapes that would reduce the risk of schistosomiasis. Nevertheless, the results are intuitively useful and could be applied to other trematode systems. Halstead et al. (2018) tested the indirect ecological effects of an herbicide (atrazine), an insecticide (chlorpyrifos), a fertilizer and their mixtures on gastropod intermediate hosts. Herbicides and fertilizer have the potential to increase infection risk by promoting the growth of periphyton, which serves as food for the snails (a bottom-up effect). Insecticides may eliminate insects and crayfish, which can be snail predators (a top-down effect). As expected, the insecticide reduced predator densities, indirectly increasing snail density. Ultimately, combined factor and path analysis revealed that topdown effects were greater than bottom-up effects (Halstead et al., 2018). In sum, exposure to these agrochemicals all served to increase snail density and infection risk by Schistosoma spp. (Halstead et al., 2018) and presumably other trematodes as well. In a follow-up study, indirect effects of a fertilizer, six insecticides

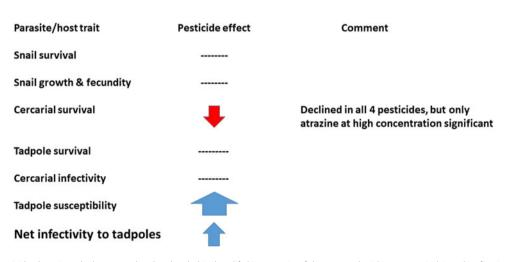


Fig. 3. Effects of four pesticides (atrazine, glyphosate, carbaryl and malathion) on life history traits of the trematode *Echinostoma trivolvis* and its first intermediate host, the snail *Planorbella trivolvis*, and the green frog tadpole, *Lithobates clamitans*. The width of the arrows indicates relative magnitude of the effect. The net effect is that exposure of this host-parasite system to pesticides would increase infection levels in the tadpoles. Dotted lines indicate no effect. Based on results from Rohr *et al.* (2008a).

and six herbicides were examined on snails belonging to two genera primarily responsible for transmitting Schistosoma spp. (Haggerty et al., 2022). Four of six of the insecticides increased snail biomass by reducing snail predators. This top-down effect overshadowed any effects of herbicides as there were so few snails remaining after application. In the absence of predators, herbicides had negative effects on snails through reduction in submergent vegetation that serves as snail habitat, although atrazine and acetochlor increased infected snail biomass and total snail biomass, respectively. Fertilizer treatment led to increased submerged vegetation and periphyton, which serves as snail food, increasing snail population growth (Haggerty et al., 2022). This in turn was associated with greater infected snail biomass and cercarial production, and thus, risk of Schistosoma spp. infection. Haggerty et al. (2022) concluded that fertilizers and insecticides would promote schistosomiasis more than do herbicides.

Hoover et al. (2020) used mathematical models of doseresponse relationships between life cycle components and agrochemical concentration to estimate transmission risk and exposure of humans to Schistosoma haemotobium (fig. 4). Modelling results showed that herbicides increase parasite transmission through bottom-up effects on the snail intermediate hosts (see above), but decrease transmission through effects on miracidial survival, snail reproduction and snail survival. Insecticides increase transmission through top-down effects on snail predators (see above) and may decrease infection via effects on survival of miracidia and cercariae and snail reproduction and survival (Hoover et al., 2020). Results vary among the pesticides. Even accounting for treatment and intervention regimes, results indicated that agrochemicals increase human mortality due to S. haematobium. In general, the direct negative effects of pesticides on parasites and snails are more than compensated for by the indirect effects on snail predators and snail resources that serve to increase intermediate host densities (Hoover et al., 2020).

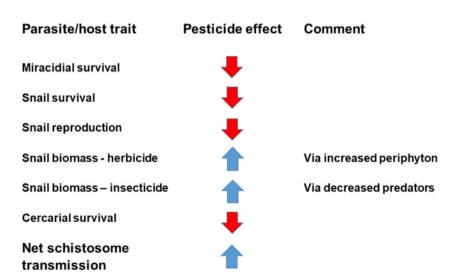
As in studies of effects of climate change on parasites, interesting and useful information is derived from experimental laboratory and mesocosm studies on effects of pollution on different host and parasite life history traits. Such studies then permit the determination of net effects of exposure on parasite transmission. They also permit an evaluation of indirect ecological effects on parasite transmission. Nevertheless, they must be interpreted cautiously as they represent a simplification of natural ecosystems.

#### **Parasites as indicators**

Parasites with complex life cycles found in a host rely on the presence in the ecosystem of a variety of different organisms that serve as intermediate and definitive hosts, as well as trophic interactions required for transmission. Free-living transmission stages and those found on the external surface of a host are directly exposed to environmental conditions. For these reasons, parasites may be affected directly or indirectly by environmental conditions and have been proposed as good bioindicators of pollution and environmental stress (Overstreet, 1993; MacKenzie et al., 1995; Lafferty, 1997; MacKenzie, 1999; Marcogliese, 2005; Sures et al., 2017). Indeed, it has been suggested that healthy ecosystems are rich in parasites and that parasites may be good indicators of overall environmental health (Marcogliese, 2005; Hudson et al., 2006). Advances and developments in the field were reviewed most recently and comprehensively by Sures et al. (2017) and herein emphasis is placed on novel developments since that review or those relatively neglected up until now.

It is imperative to choose any parasite indicator wisely, depending on the biology of the system in question (Marcogliese, 2005; Blanar *et al.*, 2009). Appropriate targets in a host can be parasite communities or particular components of those communities, such as parasite populations, higher taxa, or functional groups based on life history characteristics (Marcogliese, 2005; Blanar *et al.*, 2009; Sures *et al.*, 2017). However, while functional traits have been used to explain several ecological questions and mechanisms related to diversity, their application in parasitology is rare (Llopis-Belenguer *et al.*, 2019). To that end, these authors proposed a list of seven functional traits that are related to parasite dispersal, establishment and persistence that should be applied in parasitology.

Parasite communities were examined from numerous sites on the Yucatan shelf in relation to 46 environmental variables, including hydrocarbons, heavy metals and physicochemical variables (Vidal-Martínez *et al.*, 2022). Using functional groups based on biological characteristics of 48 species of parasite, parasite communities of the dusky flounder (*Syacium papillosum*) were condensed into 15 functional groups. In this case, the functional traits used were adapted from Llopis-Belenguer *et al.* (2019), including body tegument, life cycle, transmission, feeding mode, reproductive mode, specificity and attachment (Vidal-Martínez



**Fig. 4.** Generalized overall effects of agrochemicals (insecticides and herbicides) on gastropod intermediate host and parasite life history traits and net risk of infection to humans by *Schistosoma haematobium*. Results varied among individual pesticides. Information tabulated and summarized in Hoover *et al.* (2020).

*et al.*, 2022). These results were compared to those of a previous study on the same system that utilized infracoummunity abundance, diversity and richness metrics (Vidal-Martínez *et al.*, 2019). The most important functional groups turned out to be both larval and adult trematodes and tetraphyllidean larvae. Notably, analysis of functional groups explained a similar level of variation in parasite community structure as did species level analyses, but at a much lower cost in terms of labour and financial cost (Vidal-Martínez *et al.*, 2022). Nevertheless, these authors caution that any analysis using functional traits should be validated for the system in question with species-level data for the proper interpretation of ecological patterns.

Numerous authors have called for the integration of multiple techniques in environmental evaluations (Marcogliese, 2005; Vidal-Martínez, 2007; Sures et al., 2017). To that end, Erasmus et al. (2022) employed a relatively unique approach to examine impacts of anthropogenic activities on the klipfish (Clinus superciliosus) along the South African coast. Fish were examined for ectoparsites and endoparasites and host tissues were analysed for metals. Sites included those receiving anthropogenic inputs and those exposed to natural contamination from geochemical weathering. Infection with certain parasites was associated with concentrations of specific metals in the same host. The most significant finding was that these authors could use parasites to discriminate anthropogenic from natural contamination, which they attributed to the evolution of tolerance in the parasites exposed to natural contamination over long periods of time (Erasmus et al., 2022). While this approach is not novel (see Landsberg et al., 1998; Vidal-Martínez et al., 2003, 2006), this type of multidisciplinary research is far too rare.

One area relatively neglected until recently, but receiving more attention, is the use of parasites as indicators of environmental restoration in ecosystems (Sures et al., 2017). Indeed, parasite communities in American eels were shown to recover after streams suffering from acidification were artificially limed to restore pH (Cone et al., 1993; Marcogliese, 2005). These results were considered to be due to recovery in the populations of molluscs that serve as intermediate hosts for trematodes and are pH-sensitive (Cone et al., 1993). Similarly, parasite communities of roach (Rutilus rutilus) and perch (P. fluviatilis) appeared to recover and resemble those from more pristine lakes following a reduction in pollution loading from a pulp mill in a lake in Finland (Valtonen et al., 2003). Specifically, Rhipidocotyle spp. showed signs of recovery. These parasites use anodontid mussels as their first intermediate host. Trematode parasites were monitored in the California horn snail (Cerithidea californica) prior to and for six years following a restoration project in Carpinteria Salt Marsh, in California, United States. Trematode prevalence increased almost four-fold and species richness doubled over the study, with significant differences seen within two years (Huspeni & Lafferty, 2004). These authors attributed the rise in trematodes to the increased bird use with habitat improvement. Taken together, these studies suggest that trematodes are good indicators of recovery because of the sensitivity of their molluscan first intermediate hosts.

An experimental study of parasites of killifish (*Fundulus heteroclitus*) in four salt marshes experiencing different degrees of restoration demonstrated the importance of time since restoration for the recovery of parasite communities. Following anthelmintic treatment, killifish were placed in cages in the four marshes and their parasite communities monitored for several weeks. Sites that were restored ten and 20 years earlier had similar mean parasite species richness as an unrestored site, while the richness was

significantly lower in a newly restored marsh, where only directlytransmitted parasites were found (Anderson & Sukhdeo, 2013). Yet, overall animal diversity was high at the sites restored ten and 20 years earlier, but low at the unrestored site. The longer time since restoration was considered important in establishing stability in the system, similar to the unrestored site, allowing the persistence of parasites with complex life cycles that rely on stable predator-prey relationships for transmission, independent of parasite species richness (Anderson & Sukhdeo, 2013).

A series of studies over time proved enlightening. By comparing parasite communities before and after an environmental disaster, Pérez-del Olmo et al. (2007) detected alterations in community structure in the bogue (Boops boops) in 2004-2005, two and three years after the Prestige oil spill off the coast of Spain in November 2002. Overall species richness, infracommunity species richness, the numbers of monoxenous species and individuals and the numbers of heteroxenous species and individuals all increased following the oil spill. The monogenean Microcotyle erythrini was identified as a key contributor to the differences pre-oil spill and post-oil spill, possibly resulting from immunosuppression in the fish due to exposure to polycyclic aromatic hydrocarbons (Pérez-del Olmo et al., 2007). The unexpected increase in heteroxenous parasites, largely due to hemiurid and lepocreadid trematodes, may have been due to organic enrichment of the sediments, thus enhancing benthic intermediate host populations. A follow-up study in 2005-2006 yielded similar results, although a trend in community structure towards pre-oil spill parasite abundance and richness was detected (Pérez-del Olmo et al., 2009). More recently, parasite community structure in the bogue 12-13 years after the oil spill in 2014-2015 was significantly different from that in 2005-2006, but less so from pre-spill times (Pérez-del Olmo et al., 2022). Results show that recovery from an environmental disaster such as an oil spill can take over a decade.

Other examples of parasites used as indicators of recovery from a variety of different natural and anthropogenic disturbances are provided in table 3. From these studies and the ones described above, it appears that: mollusc-trematode systems provide good indicators of recovery; that time to recovery varies among ecosystems and perturbations; and that restoration failures may be detected, which can then lead to revised and improved management strategies. Essentially, parasites are also excellent tools that inform on numerous threats to animal conservation (Gagne *et al.*, 2022).

#### Summary and conclusions

The major threats to biodiversity worldwide (habitat change, overexploitation, climate change, invasive species and pollution) all have major consequences for helminth populations and communities. In general, effects on parasite communities are negative, but difficult to predict. Each of these stressors has differential impacts on parasites, their hosts, and their interactions that vary among species, between life cycle stages, and among ecosystems. Those parasites with complex life cycles that are trophically transmitted often experience declines, although larval generalist parasites with a wide host spectrum and directly transmitted ectoparasites may display population increases in disturbed situations. Excellent insight has been gained from comprehensive laboratory and mesocosm experiments that test effects on the various parasite stages in different hosts in a life cycle that ultimately calculate the net effect of the stressor in question on parasite abundance

Table 3. Selected examples of helminth parasites used as indicators of recovery	from various natural and anthropogenic perturbations to ecosystems.
---------------------------------------------------------------------------------	---------------------------------------------------------------------

Environmental perturbation	Location	Host species	Time since perturbation or restoration	Main results	Reference
Canal closure in 1949 (disrepair and neglect)	Basingstoke Canal, United Kingdom	Molluscs	Restoration 1973– 1991; canal re-opened 1991	Prevalence and diversity of trematodes decreased during restoration; modest recovery by 2003	Morley & Lewis (2006)
Fire in 1992	Serra Calderona Natural Park, Spain	Wood mouse (Apodemus sylvaticus)	Post-fire regeneration started in 1994; sampling 2–5 years post-fire	Higher prevalence and abundance in burned area compared to control area, especially for parasites with free larval stages; possibly due to aggregation of hosts in burned area	Fuentes <i>et al.</i> (2007)
Fire in 1992	Serra Calderona Natural Park, Spain	Wood mouse (Apodemus sylvaticus)	Post-fire regeneration started in 1994; sampling 2–10 years post-fire	Results similar to above, with tendency towards similarity with control area, due to post-fire regeneration process	Fuentes <i>et al.</i> (2010)
Fire in 1992	Serra Calderona Natural Park, Spain	Wood mouse (Apodemus sylvaticus)	Post-fire regeneration started in 1994; sampling 2–10 years post-fire	After 10 years, more similarity in populations of certain helminths between burned and control areas. Authors conclude that wood mouse and parasites are good indicators	Sáez-Durán <i>et al</i> (2018)
Fire in 1992	Serra Calderona Natural Park, Spain	Wood mouse (Apodemus sylvaticus)	Post-fire regeneration started in 1994; sampling 2–18 years post-fire	After 18 years, differences between communities in burned and control areas related to climate effects on post-regeneration process	Sáez-Durán et al (2021)
Oil spill in 2007	Campeche Sound, Gulf of Mexico	Flatfish (Cyclopsetta chittendeni)	Sampling five and nine months afterwards, in 2008	Parasite prevalence, abundance declined near spill but recovered within five months, due to rescue effect from non-impacted areas	Centeno-Chalé <i>et al.</i> (2015)
Hurricane Isidore in 2002	Celestún Lagoon, Yucatán, Mexico	Horn snail (Cerithidea pliculosa)	Monthly sampling 20 months before (2001– 2002) and 87 months after (2002–2009) hurricane	No snails observed for six months after storm; no trematodes for 14 months. Recovery took 4–5 years	Aguirre-Macedo et al. (2011)
Earthquake tsunami in 2011	Sendai Bay, Tohoku, Japan	Mud snail (Batillaria attramentaria)	Sampling before (2005–2006) and after (2012–2019) tsunami	Trematode parasitism increased following tsunami, but not fully recovered after 8 years. Recovery requires more time	Miura <i>et al.</i> (2019)
Oyster reef habitat decline	Rachel Carson National Estuarine Research Reserve, North Carolina	Mud snails, crustaceans, benthic fishes	Sampling 3–5 months prior and twelve months after artificial reef restoration	Parasite richness increased post-restoration. Abundance of trematodes, nematodes and cestodes increased over time. Response varied between restoration techniques, but was rapid overall	Moore <i>et al.</i> (2020)
Mangrove destruction	Terminos Lagoon, Yucatán, Gulf of Mexico	Sailfin molly (Poecilia velifera)	Sampling five years after restoration in 2010	No difference in parasite prevalence, abundance or communities between degraded and conserved sites	Morales-Serna et al. (2019)

and pathology in any specific host, although results still should be interpreted cautiously. Use of natural history collections may prove a useful approach to examine long-term changes in parasite abundance and species composition as a result of climate change, pollution, species introductions or other environmental factors (Wood & Vanhove, 2023). While the use of parasites as indicators may still be somewhat contentious, trematodes often are useful due to the sensitivity of their molluscan intermediate hosts. An oft-neglected, but potentially useful component of habitat remediation is the use of parasites as indicators to assist habitat restoration efforts.

Acknowledgements. I thank the numerous students, technical staff and postdoctoral students whose dedication led to some of the results presented herein, especially Andrée Gendron and Kayla King. In addition, the staff of Reference and Research Services (Library Services) at Environment and Climate Change Canada provided excellent bibliographic support to aid in the completion of this manuscript. I also thank two anonymous reviewers for their constructive comments. Finally, I thank Robert Poulin for the opportunity to write this Centenary Review to help celebrate the 100th anniversary of the *Journal of Helminthology*.

Financial support. None.

Competing interests. None.

Ethical standards. Not applicable.

## References

- Aguirre-Macedo ML, Vidal-Martínez VM and Lafferty KD (2011) Trematode communities in snails can indicate impact and recovery from hurricanes in a tropical coastal lagoon. *International Journal for Parasitology* **41**(13–14), 1403–1408.
- Albert E and Curtis MA (1991) Prevalence and abundance of helminth parasites in an intensively fished population of brook trout (*Salvelinus fontinalis*) at a small subarctic lake. *Canadian Journal of Zoology* 69(3), 691–697.
- Albert JS, Destouni G, Duke-Sylvester SM, Magurran AE, Oberdorff T, Reis RE, Winemiller KO and Ripple WJ (2021) Scientists' warning to humanity on the freshwater biodiversity crisis. *Ambio* 50(1), 85–94.
- Altizer S, Ostfeld RS, Johnson PTJ, Kutz S and Harvell CD (2013) Climate change and infectious diseases: from evidence to a predictive framework. *Science* 341(6145), 514–519.
- Amundsen P-A and Kristoffersen R (1990) Infection of whitefish (*Coregonus lavaretus* L. s.l.) by *Triaenophorus crassus* Forel (Cestoda: Pseudophyllidea): a case study in parasite control. *Canadian Journal of Zoology* 68(6), 1187–1192.
- Anderson TK and Sukhdeo MVK (2013) Qualitative community stability determines parasite establishment and richness in estuarine marshes. *PeerJ* 1(1), e92.
- Bartoli P, Gibson DI and Bray RA (2005) Digenean species diversity in teleost fish from a nature reserve off Corsica, France (Western Mediterranean), and a comparison with other Mediterranean regions. *Journal of Natural History* 39(1), 47–70.
- Becker DJ, Albery GF, Kessler MK, Kessler MK, Lunn TJ, Falvo CA, Czirják GÁ, Martin LB and Plowright RK (2020) Macroimmunology: the drivers and consequences of spatial patterns in wildlife immune defence. *Journal of Animal Ecology* 89(4), 972–995.
- Bitters ME, Meyers J, Resasco J, Sarre SD, Tuff KT and Davies KF (2022) Experimental habitat fragmentation disrupts host-parasite interaction over decades via life-cycle bottlenecks. *Ecology* 103(9), e3758.
- Blanar CA, Munkittrick KR, Houlahan J, MacLatchy DL and Marcogliese DJ (2009) Pollution and parasitism in aquatic animals: a meta-analysis of effect size. Aquatic Toxicology 93(1), 18–28.
- Braicovich PE, Irigoitia MM, Bovcon ND and Timi JT (2021) Parasites of Percophis brasiliensis (Percophidae) benefited from fishery regulations: indicators of success for marine protected areas? Aquatic Conservation: Marine and Freshwater Ecosystems 31(1), 139–152.
- Brook B, Sodhi N and Bradshaw C (2008) Synergies among extinction drivers under global change. Trends in Ecology & Evolution 23(8), 453–460.
- Burgess MG, McDermott GR, Owashi B, et al. (2018) Protecting marine mammals, turtles, and birds by rebuilding global fisheries. Science 359 (6381), 1255–1258.
- Byers JE (2020) Effects of climate change on parasites and disease in estuarine and nearshore environments. *PLOS Biology* **18**(11), e3000743.
- Byers JE (2021) Marine parasites and disease in the era of global climate change. Annual Review of Marine Science 13(1), 397-420.
- Camp JW, Blaney LM and Barnes DK (1999) Helminths of the round goby, Neogobius melanostomus (Perciformes: Gobiidae), from southern Lake Michigan, Indiana. Journal of the Helminthological Society of Washington 66(1), 70–72.
- Carlson CJ, Dallas TA, Alexander LW, Phelan AL and Phillips AJ (2020) What would it take to describe the global diversity of parasites? Proceedings of the Royal Society B: Biological Sciences 287(1939), 20201841.
- Ceballos G, Ehrlich PR, Barnosky AD, García A, Pringle RM and Palmer TM (2015) Accelerated modern human-induced species losses: entering the sixth mass extinction. *Science Advances* 1(5), e1400253.

- Centeno-Chalé OA, Aguirre-Macedo ML, Gold-Bouchot G and Vidal-Martínez VM (2015) Effects of oil spill related chemical pollution on helminth parasites in Mexican flounder *Cyclopsetta chittendeni* from the Campeche Sound, Gulf of Mexico. *Ecotoxicology and Environmental Safety* **119**(1), 162–169.
- Chalkowski K, Lepczyk CA and Zohdy S (2018) Parasite ecology of invasive species: conceptual framework and new hypotheses. *Trends in Parasitology* 34(8), 655–663.
- Chapman CA, Wasserman MD, Gillespie TR, Speirs ML, Lawes MJ, Saj TL and Ziegler TE (2006) Do food availability, parasitism, and stress have synergistic effects on red colobus populations living in forest fragments? *American Journal of Physical Anthropology* 131(4), 525–534.
- Cohen JM, Sauer EL, Santiago O, Spencer S and Rohr JR (2020) Divergent impacts of warming weather on wildlife disease risk across climates. *Science* 370(6519), eabb1702.
- Cone DK, Marcogliese DJ and Watt WD (1993) Metazoan parasite communities of yellow eels (*Anguilla rostrata*) in acidic and limed rivers of Nova Scotia. *Canadian Journal of Zoology* 71(1), 177–184.
- Díaz-Morales DM, Bommarito C, Vajedsamiei J, Grabner DS, Rilov G, Wahl M and Sures B (2022) Heat sensitivity of first host and cercariae may restrict parasite transmission in a warming sea. *Scientific Reports* 12(1), 1174.
- Intergovernmental Science-Policy Platform on Biodiversity and Ecosystem Services (2019) 56 pp. Summary for policymakers of the global assessment report on biodiversity and ecosystem services of the Intergovernmental Science-Policy Platform on Biodiversity and Ecosystem Services. In Díaz S, Settele J, Brondízio ES, et al. (Eds). Bonn, Germany, Intergovernmental Science-Policy Platform on Biodiversity and Ecosystem Services Secretariat.
- Díaz S, Settele J, Brondízio ES, *et al.* (2019) Pervasive human-driven decline of life on Earth points to the need for transformative change. *Science* **366** (6471), eaax3100.
- Diagne C, Leroy B, Vaissière A-C, Gozlan RE, Roiz ED, Jarić I, Salles J-M, Bradshaw CJA and Courchamp F (2021) High and rising economic costs of biological invasions worldwide. *Nature* 592(7855), 571–576.
- **Dobson A and Carper R** (1992) Global warming and potential changes in host-parasite and disease-vector relationships. pp. 201–217. In Peters RL and Lovejoy TE (Eds) *Global warming and biological diversity*. New Haven, CT, Yale University Press.
- Dobson A, Lafferty KD, Kuris AM, Hechinger RF and Jetz W (2008) Homage to Linnaeus: how many parasites? How many hosts? *Proceedings* of the National Academy of Sciences of the United States of America **105** (Suppl 1), 11482–11489.
- Dobson A, Molnár PK and Kutz S (2015) Climate change and Arctic parasites. Trends in Parasitology 31(5), 181–188.
- Dobson A, Lodge D, Alder J, et al. (2006) Habitat loss, trophic collapse, and the decline of ecosystem services. Ecology 87(8), 1915–1924.
- Dunn AM (2009) Parasites and biological invasions. Advances in Parasitology 68(1), 161–184.
- Dunn AM, Torchin ME, Hatcher MJ, et al. (2012) Indirect effects of parasites in invasions. Functional Ecology 26(6), 1262–1274.
- Erasmus A, Wepener V, Zimmermann S, Nachev M, Hadfield KA, Smit NJ and Sures B (2022) High element concentrations are not always equivalent to a stressful environment: differential responses of parasite taxa to natural and anthropogenic stressors. *Marine Pollution Bulletin* 184(1), 114110.
- Francová K, Ondračková M, Polačik M and Jurajda P (2011) Parasite fauna of native and non-native populations of *Neogobius melanostomus* (Pallas, 1814) (Gobiidae) in the longitudinal profile of the Danube River: parasite fauna of native and non-native populations of *Neogobius melanostomus*. *Journal of Applied Ichthyology* 27(3), 879–886.
- Friesen O, Poulin R and Lagrue C (2021) Temperature and multiple parasites combine to alter host community structure. *Oikos* 130(9), 1500–1511.
- **Froeschke G, van der Mescht L, McGeoch M and Matthee S** (2013) Life history strategy influences parasite responses to habitat fragmentation. *International Journal for Parasitology* **43**(14), 1109–1118.
- Fuentes MV, Sainz-Elipe S and Galán-Puchades MT (2007) Ecological study of the wood mouse helminth community in a burned Mediterranean

ecosystem in regeneration five years after a wildfire. *Acta Parasitologica* **52** (4), 403–413.

- Fuentes MV, Sainz-Elipe S, Sáez-Durán S and Galán-Puchades MT (2010) The helminth community of the wood mouse *Apodemus sylvaticus* in a Mediterranean ecosystem in regeneration ten years after a wildfire. *Journal of Helminthology* **84**(1), 39–48.
- Gagne RB, Crooks KR, Craft ME, Chiu ES, Fountain-Jones NM, Malmberg JL, Carver S, Funk WC and VandeWoude S (2022) Parasites as conservation tools. *Conservation Biology* 36(1), e13719.
- **Gendron A and Marcogliese D** (2016) Reduced survival of a native parasite in the invasive round goby: evidence for the dilution hypothesis? *Aquatic Invasions* **11**(2), 189–198.
- Gendron AD and Marcogliese DJ (2017) Enigmatic decline of a common fish parasite (*Diplostomum* spp.) in the St. Lawrence River: evidence for a dilution effect induced by the invasive round goby. *International Journal for Parasitology: Parasites and Wildlife* 6(3), 402–411.
- Gendron AD, Marcogliese DJ and Thomas M (2012) Invasive species are less parasitized than native competitors, but for how long? The case of the round goby in the Great Lakes–St. Lawrence Basin. *Biological Invasions* 14(2), 367–384.
- Gilbert BM and Avenant-Oldewage A (2021) Monogeneans as bioindicators: a meta-analysis of effect size of contaminant exposure toward Monogenea (Platyhelminthes). *Ecological Indicators* **130**(1), 108062.
- Gillespie TR and Chapman CA (2006) Prediction of parasite infection dynamics in primate metapopulations based on attributes of forest fragmentation. *Conservation Biology* 20(2), 441–448.
- Goedknegt MA, Feis ME, Wegner KM, Luttikhuizen PC, Buschbaum C, Camphuysen KCJ, van der Meer J and Thieltges DW (2016) Parasites and marine invasions: ecological and evolutionary perspectives. *Journal of Sea Research* 113(1), 11–27.
- **Grant EHC, Miller DAW, Schmidt BR,** *et al.* (2016) Quantitative evidence for the effects of multiple drivers on continental-scale amphibian declines. *Scientific Reports* **6**(1), 25625.
- Haggerty CJE, Halstead NT, Civitello DJ and Rohr JR (2022) Reducing disease and producing food: effects of 13 agrochemicals on snail biomass and human schistosomes. *Journal of Applied Ecology* **59**(3), 729–741.
- Halstead NT, Hoover CM, Arakala A, *et al.* (2018) Agrochemicals increase risk of human schistosomiasis by supporting higher densities of intermediate hosts. *Nature Communications* **9**(1), 837.
- Harvell CD, Mitchell CE, Ward JR, Altizer S, Dobson AP, Ostfeld RS and Samuel MD (2002) Climate warming and disease risks for terrestrial and marine biota. *Science* 296(5576), 2158–2162.
- Harvell CD, Kim K, Burkholder JM, et al. (1999) Emerging marine diseases– climate links and anthropogenic factors. Science 285(5433), 1505–1510.
- Hatcher MJ, Dick JTA and Dunn AM (2012) Disease emergence and invasions. Functional Ecology 26(6), 1275–1287.
- Hechinger RF and Lafferty KD (2005) Host diversity begets parasite diversity: bird final hosts and trematodes in snail intermediate hosts. *Proceedings of* the Royal Society B: Biological Sciences 272(1567), 1059–1066.
- Hechinger RF, Lafferty KD, Huspeni TC, Brooks AJ and Kuris AM (2007) Can parasites be indicators of free-living diversity? Relationships between species richness and the abundance of larval trematodes and of local benthos and fishes. *Oecologia* **151**(1), 82–92.
- Hohenadler MAA, Nachev M, Freese M, Pohlmann JD, Hanel R and Sures B (2019) How Ponto-Caspian invaders affect local parasite communities of native fish. *Parasitology Research* 118(9), 2543–2555.
- Hoover CM, Rumschlag SL, Strgar L, Arakala A, Gambhir M, de Leo GA, Sokolow SH, Rohr JR and Remais JV (2020) Effects of agrochemical pollution on schistosomiasis transmission: a systematic review and modelling analysis. *The Lancet Planetary Health* 4(7), e280–e291.
- Hudson PJ, Dobson AP and Lafferty KD (2006) Is a healthy ecosystem one that is rich in parasites? *Trends in Ecology and Evolution* **21**(7), 381–385.
- Huspeni TC and Lafferty KD (2004) Using larval trematodes that parasitize snails to evaluate a saltmarsh restoration project. *Ecological Applications* 14(3), 795–804.
- Isbert W, Montero FE, Pérez-del-Olmo A, López-Sanz À, Reñones O and Orejas C (2018) Parasite communities of the white seabream *Diplodus sar*gus sargus in the marine protected area of Medes Islands, northwest Mediterranean Sea. Journal of Fish Biology 93(4), 586–596.

- Izyumova NA (1987) Parasitic fauna of reservoir fishes of the USSR and its evolution. 325 pp New Delhi, Amerind Publishing Co. Pvt. Ltd.,
- Johnson P and Haas SE (2021) Why do parasites exhibit reverse latitudinal diversity gradients? Testing the roles of host diversity, habitat and climate. *Global Ecology and Biogeography* **30**(9), 1810–1821.
- Johnson PTJ and Thieltges DW (2010) Diversity, decoys and the dilution effect: how ecological communities affect disease risk. *Journal of Experimental Biology* **213**(6), 961–970.
- Johnson PTJ, Wood CL, Joseph MB, Preston DL, Haas SE and Springer YP (2016) Habitat heterogeneity drives the host-diversity-begets-parasitediversity relationship: evidence from experimental and field studies. *Ecology Letters* 19(7), 752–761.
- Kamiya T, O'Dwyer K, Nakagawa S and Poulin R (2014) Host diversity drives parasite diversity: meta-analytical insights into patterns and causal mechanisms. *Ecography* 37(7), 689–697.
- Keesing F, Belden LK, Daszak P, *et al.* (2010) Impacts of biodiversity on the emergence and transmission of infectious diseases. *Nature* **468**(7324), 647–652.
- Kelehear C and Jones HI (2010) Nematode larvae (Order Spirurida) in gastric tissues of Australian anurans: a comparison between the introduced cane toad and sympatric native frogs. *Journal of Wildlife Diseases* 46(4), 1126–1140.
- Kelehear C, Brown GP and Shine R (2013) Invasive parasites in multiple invasive hosts: the arrival of a new host revives a stalled prior parasite invasion. Oikos 122(9), 1317–1324.
- Kelly DW, Paterson RA, Townsend CR, Poulin R and Tompkins DM (2009) Parasite spillback: a neglected concept in invasion ecology? *Ecology* **90**(8), 2047–2056.
- Khan RA and Thulin J (1991) Influence of pollution on parasites of aquatic animals. *Advances in Parasitology* **30**(1), 201–238.
- King KC, Gendron AD, McLaughlin JD, Pauli BD, Giroux I, Rondeau B, Boily M, Juneau P and Marcogliese DJ (2007) Impacts of agriculture on the parasite communities of northern leopard frogs (*Rana pipiens*) in southern Quebec, Canada. *Parasitology* 134(14), 2063–2080.
- King KC, Gendron AD, McLaughlin JD, Giroux I, Brousseau P, Cyr D, Ruby SM, Fournier M and Marcogliese DJ (2008) Short-term seasonal changes in parasite community structure in northern leopard froglets (*Rana pipiens*) inhabiting agricultural wetlands. *Journal of Parasitology* 94(1), 13–22.
- King KC, Mclaughlin JD, Boily M and Marcogliese DJ (2010) Effects of agricultural landscape and pesticides on parasitism in native bullfrogs. *Biological Conservation* 143(2), 302–310.
- Koprivnikar J and Redfern JC (2012) Agricultural effects on amphibian parasitism: importance of general habitat perturbations and parasite life cycles. *Journal of Wildlife Diseases* 48(4), 925–936.
- Koprivnikar J, Forbes MR and Baker RL (2006) Environmental factors influencing trematode prevalence in the grey tree frog (*Hyla versicolor*) tadpoles in southern Ontario. *Journal of Parasitology* 92(5), 997–1001.
- Koprivnikar J, Baker RL and Forbes MR (2007) Environmental factors influencing community composition of gastropods and their trematode parasites in southern Ontario. *Journal of Parasitology* 93(5), 992–998.
- Koprivnikar J, Urichuk TMY and Szuroczki D (2017) Influences of habitat and arthropod density on parasitism in two co-occurring host taxa. *Canadian Journal of Zoology* 95(8), 589–597.
- Kornis MS, Mercado-Silva N and Vander Zanden MJ (2012) Twenty years of invasion: a review of round goby *Neogobius melanostomus* biology, spread and ecological implications. *Journal of Fish Biology* **80**(2), 235–285.
- Kvach Y and Ondračková M (2020) Checklist of parasites for Ponto-Caspian gobies (Actinopterygii: Gobiidae) in their native and non-native ranges. *Journal of Applied Ichthyology* 36(4), 472–500.
- Kvach Y and Stepien CA (2008) Metazoan parasites of introduced round and tubenose gobies in the Great Lakes: support for the 'Enemy Release Hypothesis'. *Journal of Great Lakes Research* 34(1), 23–35.
- Lafferty KD (1997) Environmental parasitology: what can parasites tell us about human impacts on the environment? *Parasitology Today* 13(7), 251–255.
- Lafferty KD (2009) The ecology of climate change and infectious diseases. *Ecology* **90**(4), 888–900.

- Lafferty KD (2012) Biodiversity loss decreases parasite diversity: theory and patterns. *Philosophical Transactions of the Royal Society B: Biological Sciences* 367(1604), 2814–2827.
- Lafferty KD, Shaw JC and Kuris AM (2008) Reef fishes have higher parasite richness at unfished Palmyra Atoll compared to fished Kiritimati Island. *EcoHealth* 5(3), 338–345.
- Landsberg JH, Blakesley BA, Reese RO, McRae G and Forstchen PR (1998) Parasites of fish as indicators of environmental stress. *Environmental Management and Assessment* 51(1), 211–232.
- Lees AC, Haskell L, Allinson T, Bezeng SB, Burfield IJ, Renjifo LM, Rosenberg KV, Viswanathan A and Butchart SHM (2022) State of the world's birds. Annual Review of Environment and Resources 47(1), 231–260.
- Lettoof DC, Greenlees MJ, Stockwell M and Shine R (2013) Do invasive cane toads affect the parasite burdens of native Australian frogs? *International Journal for Parasitology: Parasites and Wildlife* **2**(1), 155–164.
- Llaberia-Robledillo M, Balbuena JA, Sarabeev V and Llopis-Belenguer C (2022) Changes in native and introduced host-parasite networks. *Biological Invasions* 24(1), 543–555.
- Llopis-Belenguer C, Balbuena JA, Lange K, de Bello F and Blasco-Costa I (2019) Towards a unified functional trait framework for parasites. *Trends* in Parasitology 35(12), 972–982.
- Llopis-Belenguer C, Blasco-Costa I, Balbuena JA, Sarabeev V and Stouffer DB (2020) Native and invasive hosts play different roles in host-parasite networks. *Ecography* 43(4), 559–568.
- Mackenzie K (1999) Parasites as pollution indicators in marine ecosystems: a proposed early warning system. *Marine Pollution Bulletin* 38(11), 955–959.
- MacKenzie K, Williams HH, Williams B, McVicar AH and Siddall R (1995) Parasites as indicators of water quality and the potential use of helminth transmission in marine pollution studies. *Advances in Parasitology* **35**(1), 85–144.
- Marcogliese DJ (2001) Implications of climate change for parasitism of animals in the aquatic environment. *Canadian Journal of Zoology* 79(8), 1331–1352.
- Marcogliese DJ (2002) Food webs and the transmission of parasites to marine fish. Parasitology 124(Suppl), S83–S99.
- Marcogliese DJ (2004) Parasites: small players with crucial roles in the ecological theater. *EcoHealth* 1(2), 151–164.
- Marcogliese DJ (2005) Parasites of the superorganism: are they indicators of ecosystem health? *International Journal for Parasitology* **35**(7), 705–716.
- Marcogliese DJ (2008) The impact of climate change on the parasites and diseases of aquatic animals. OIE Revue Scientifique et Technique 27(2), 467–484.
- Marcogliese DJ (2016) The distribution and abundance of parasites in aquatic ecosystems in a changing climate: more than just temperature. *Integrative and Comparative Biology* **56**(4), 611–619.
- Marcogliese DJ and Cone DK (1997) Food webs: a plea for parasites. Trends in Ecology and Evolution 12(8), 320–325.
- Marcogliese DJ and Locke SA (2021) Infection of *Diplostomum* spp. in invasive round gobies in the St Lawrence River, Canada. *Journal of Helminthology* 95(1), e64.
- Marcogliese DJ, Gendron AD, Plante C, Fournier M and Cyr D (2006) Parasites of spottail shiners (*Notropis hudsonius*) in the St. Lawrence River: effects of municipal effluents and habitat. *Canadian Journal of Zoology* 84(10), 1461–1481.
- Mayer M, Shine R and Brown GP (2021) Rapid divergence of parasite infectivity and host resistance during a biological invasion. *Biological Journal of* the Linnean Society 132(4), 861–871.
- **Mbora DNM and McPeek MA** (2009) Host density and human activities mediate increased parasite prevalence and richness in primates threatened by habitat loss and fragmentation. *Journal of Animal Ecology* **78**(1), 210–218.
- McCallum H and Dobson D (2002) Disease, habitat fragmentation and conservation. Proceedings of the Royal Society of London, Series B 269(1504), 2041–2049.
- McCallum H, Gerber L and Jani A (2005) Does infectious disease influence the efficacy of marine protected areas? A theoretical framework. *Journal of Applied Ecology* 42(4), 688–698.

- McDevitt-Galles T, Moss WE, Calhoun DM and Johnson PTJ (2020) Phenological synchrony shapes pathology in host-parasite systems. *Proceedings of the Royal Society B: Biological Sciences* 287(1919), 20192597.
- Médoc V, Firmat C, Sheath DJ, Pegg J, Andreou D and Britton JR (2017) Parasites and biological invasions. *Advances in Ecological Research* 57(1), 1–54.
- Miura O, Kanaya G, Nakai S, Itoh H and Chiba S (2019) Prevalence and species richness of trematode parasites only partially recovers after the 2011 Tohoku, Japan, earthquake tsunami. *International Journal for Parasitology* 49(13–14), 1023–1028.
- Molnár K (2006) Some remarks on parasitic infections of the invasive Neogobius spp. (Pisces) in the Hungarian reaches of the Danube River, with a description of Goussia szekelyi sp. n. (Apicomplexa: Eimeriidae). Journal of Applied Ichthyology 22(5), 395–400.
- Molnár PK, Kutz SJ, Hoar BM and Dobson AP (2013) Metabolic approaches to understanding climate change impacts on seasonal host-macroparasite dynamics. *Ecology Letters* **16**(1), 9–21.
- Molnár PK, Sckrabulis JP, Altman KA and Raffel TR (2017) Thermal performance curves and the metabolic theory of ecology—a practical guide to models and experiments for parasitologists. *Journal of Parasitology* **103**(5), 423–439.
- Monte TCdC, Garcia J, Gentile R, de Vasconcellos MC, Souza J, Braga BV and Maldonado A (2016) *In vivo* and *in vitro* effects of the herbicide Roundup\* on developmental stages of the trematode *Echinostoma paraensei. Experimental Parasitology* **169**(1), 43–50.
- Moore CS, Gittman RK, Puckett BJ, Wellman EH and Blakeslee AMH (2020) If you build it, they will come: restoration positively influences freeliving and parasite diversity in a restored tidal marsh. *Food Webs* 25(1), e00167.
- Morales-Serna FN, Rodríguez-Santiago MA, Gelabert R and Flores-Morales LM (2019) Parasites of fish *Poecilia velifera* and their potential as bioindicators of wetland restoration progress. *Helgoland Marine Research* 73(1), 1.
- Morley NJ (2007) Anthropogenic effects of reservoir construction on the parasite fauna of aquatic wildlife. *EcoHealth* 4(4), 374–383.
- Morley NJ (2011) Thermodynamics of cercarial survival and metabolism in a changing climate. *Parasitology* 138(11), 1442–1452.
- Morley NJ and Lewis JW (2006) Anthropogenic pressure on a molluscantrematode community over a long-term period in the Basingstoke Canal, U.K., and its implications for ecosystem health. *EcoHealth* **3**(1), 269–280.
- Morley NJ and Lewis JW (2015) Thermodynamics of trematode infectivity. *Parasitology* 142(4), 585–597.
- Mouritsen KN and Poulin R (2002) Parasitism, climate oscillations and the structure of natural communities. *Oikos* 97(3), 462–468.
- Mouritsen KN, Tompkins DM and Poulin R (2005) Climate warming may cause a parasite-induced collapse in coastal amphipod populations. *Oecologia* 146(3), 476–483.
- Mouritsen KN, Sørensen MM, Poulin R and Fredensborg BL (2018) Coastal ecosystems on a tipping point: global warming and parasitism combine to alter community structure and function. *Global Change Biology* **24**(9), 4340–4356.
- Mühlegger JM, Jirsa F, Konecny R and Frank C (2010) Parasites of Apollonia melanostoma (Pallas 1814) and Neogobius kessleri (Guenther 1861) (Osteichthyes, Gobiidae) from the Danube River in Austria. Journal of Helminthology 84(1), 87–92.
- Muzzall PM, Peebles CR and Thomas MV (1995) Parasites of the round goby, *Neogobius melanostomus*, and tubenose goby, *Proterorhinus marmoratus* (Perciformes: Gobiidae), from the St. Clair River and Lake St. Clair, Michigan. *Journal of the Helminthological Society of Washington* 62(2), 226–228.
- Myers RA and Worm B (2003) Rapid worldwide depletion of predatory fish communities. *Nature* **423**(6937), 280–283.
- Nelson FBL, Brown GP, Shilton C and Shine R (2015) Helpful invaders: can cane toads reduce the parasite burdens of native frogs? *International Journal for Parasitology: Parasites and Wildlife* 4(3), 295–300.
- O'Hara CC, Frazier M and Halpern BS (2021) At-risk marine biodiversity faces extensive, expanding, and intensifying human impacts. *Science* **372** (6537), 84–87.

- Ondračková M, Dávidová M, Pečínková M, Blažek R, Gelnar M, Valová Z, Černý J and Jurajda P (2005) Metazoan parasites of *Neogobius* fishes in the Slovak section of the River Danube. *Journal of Applied Ichthyology* **21**(4), 345–349.
- **Ondračková M, Francová K, Dávidová M, Polačik M and Jurajda P** (2010) Condition status and parasite infection of *Neogobius kessleri* and *N. melanostomus* (Gobiidae) in their native and non-native area of distribution of the Danube River. *Ecological Research* **25**(4), 857–866.
- Ondračková M, Valová Z, Hudcová I, Michálková V, Šimková A, Borcherding J and Jurajda P (2015) Temporal effects on host-parasite associations in four naturalized goby species living in sympatry. *Hydrobiologia* 746(1), 233–243.
- Ondračková M, Janáč M, Borcherding J, Grabowska J, Bartáková V and Jurajda P (2021) Non-native gobies share predominantly immature parasites with local fish hosts. *Journal of Vertebrate Biology* **70**(4), 21050.
- **Overstreet RM** (1993) Parasitic diseases of fishes and their relationship with toxicants and other environmental factors. pp. 111–156. In Couch JA and Fournie JW (Eds) *Pathobiology of marine and estuarine organisms*. Boca Raton, FL, CRC Press.
- Pacoureau N, Rigby CL, Kyne PM, et al. (2021) Half a century of global decline in oceanic sharks and rays. Nature 589(7843), 567–571.
- Paull SH and Johnson PTJ (2011) High temperature enhances host pathology in a snail-trematode system: possible consequences of climate change for the emergence of disease: climate change and a snail-trematode interaction. *Freshwater Biology* 56(4), 767–778.
- Paull SH, LaFonte BE and Johnson PTJ (2012) Temperature-driven shifts in a host-parasite interaction drive nonlinear changes in disease risk. *Global Change Biology* 18(12), 3558–3567.
- Pauly D, Christensen V, Dalsgaard J, Froese R and Torres F (1998) Fishing down marine food webs. *Science* 279(5352), 860–863.
- Pauly D, Froese R and Palomares ML (2000) Fishing down aquatic food webs. American Scientist 88(1), 46–51.
- Peeler EJ, Oidtmann BC, Midtlyng PJ, Miossec L and Gozlan RE (2011) Non-native aquatic animals introductions have driven disease emergence in Europe. *Biological Invasions* **13**(6), 1291–1303.
- Pelletier F and Coltman DW (2018) Will human influences on evolutionary dynamics in the wild pervade the Anthropocene? BMC Biology 16(1), 7.
- Pérez-del-Olmo A, Montero FE, Raga JA, Fernández M and Kostadinova A (2009) Follow-up trends of parasite community alteration in a marine fish after the *Prestige* oil-spill: shifting baselines? *Environmental Pollution* 157 (1), 221–228.
- Pérez-del-Olmo A, Raga JA and Kostadinova A (2022) Parasite communities in a marine fish indicate ecological recovery from the impacts of the *Prestige* oil-spill 12–13 years after the disaster. *Science of the Total Environment* 847(1), 157354.
- Pérez-del Olmo A, Raga JA, Kostadinova A and Fernández M (2007) Parasite communities in *Boops boops* (L.) (Sparidae) after the *Prestige* oilspill: detectable alterations. *Marine Pollution Bulletin* 54(3), 266–276.
- Phillips BL, Kelehear C, Pizzatto L, Brown GP, Barton D and Shine R (2010) Parasites and pathogens lag behind their host during periods of host range advance. *Ecology* 91(3), 872–881.
- Pimentel D, Zuniga R and Morrison D (2005) Update on the environmental and economic costs associated with alien-invasive species in the United States. *Ecological Economics* 52(3), 273–288.
- Pizzatto L, Shilton CM and Shine R (2010) Infection dynamics of the lungworm Rhabdias pseudosphaerocephala in its natural host, the cane toad (Bufo marinus) and in novel hosts (native Australian frogs). Journal of Wildlife Diseases 46(4), 1152–1164.
- Pizzatto L, Kelehear C, Dubey S, Barton D and Shine R (2012) Hostparasite relationships during a biologic invasion: 75 years postinvasion, cane toads and sympatric Australian frogs retain separate lungworm faunas. *Journal of Wildlife Diseases* 48(4), 951–961.
- Poulin R (1992) Toxic pollution and parasitism in freshwater fish. Parasitology Today 8(2), 58–61.
- **Poulin R** (2014) Parasite biodiversity revisited: frontiers and constraints. *International Journal for Parasitology* **44**(9), 581–589.
- Poulin R (2021) The rise of ecological parasitology: twelve landmark advances that changed its history. *International Journal for Parasitology* 51(13–14), 1073–1084.

- **Poulin R and Morand S** (2004) *Parasite biodiversity*. 216 pp Washington, DC, Smithsonian Books .
- Poulin R, Paterson RA, Townsend CR, Tompkins DM and Kelly DW (2011) Biological invasions and the dynamics of endemic diseases in freshwater ecosystems: invasions and freshwater diseases. *Freshwater Biology* 56(4), 676–688.
- Prenter J, MacNeil C, Dick JTA and Dunn AM (2004) Roles of parasites in animal invasions. Trends in Ecology and Evolution 19(7), 385–390.
- Price PW (1980) Evolutionary biology of parasites. 237 pp. Princeton, NJ, Princeton University Press.
- Pronin NM, Fleisher GW, Baldanova DR and Pronina SV (1997) Parasites of the recently established round goby (*Neogobius melanostomus*) and tubenose goby (*Proterorhinus marmoratus*) (Cottidae) from the St. Clair River and Lake St. Clair, Michigan, USA. Folia Parasitologica 44(1), 1–6.
- Rohr JR and Cohen JM (2020) Understanding how temperature shifts could impact infectious disease. PLOS Biology 18(11), e3000938.
- Rohr JR, Raffel TR, Sessions SK and Hudson PJ (2008a) Understanding the net effects of pesticides on amphibian trematode interactions. *Ecological Applications* 18(7), 1743–1753.
- Rohr JR, Civitello DJ, Halliday FW, Hudson PJ, Lafferty KD, Wood CL and Mordecai EA (2020) Towards common ground in the biodiversity-disease debate. *Nature Ecology & Evolution* 4(1), 24–33.
- Rohr JR, Schotthoefer AM, Raffel TR, et al. (2008b) Agrochemicals increase trematode infections in a declining amphibian species. Nature 455(7217), 1235–1239.
- Rosenberg KV, Dokter AM, Blancher PJ, et al. (2019) Decline of the North American avifauna. *Science* **366**(6461), 120–124.
- Sáez-Durán S, Debenedetti AL, Sainz-Elipe S, Galán-Puchades MT and Fuentes MV (2018) The helminth community component species of the wood mouse as biological tags of a ten post-fire-year regeneration process in a Mediterranean ecosystem. *Parasitology Research* 117(7), 2217–2231.
- Sáez-Durán S, Debenedetti AL, Sainz-Elipe S, Sabater-Tena M, Galán-Puchades MT and Fuentes MV (2021) Ecological analysis of the helminth community of the wood mouse, *Apodemus sylvaticus*, along an 18-year post-fire regeneration period in a Mediterranean ecosystem. *Animals* 11(10), 2926.
- Sarabeev V (2015a) Helminth species richness of introduced and native grey mullets (Teleostei: Mugilidae). Parasitology International 64(4), 6–17.
- Sarabeev V (2015b) Mortality of juvenile so-iuy mullet, *Liza haematocheilus* (Teleostei, Mugilidae), in the Sea of Azov associated with metacercaria (Digenea). *Vestnik Zoologii* **49**(6), 537–550.
- Sarabeev V, Balbuena JA and Morand S (2017) Testing the enemy release hypothesis: abundance and distribution patterns of helminth communities in grey mullets (Teleostei: Mugilidae) reveal the success of invasive species. *International Journal for Parasitology* 47(10–11), 687–696.
- Sarabeev V, Balbuena JA and Morand S (2018) Invasive parasites are detectable by their abundance-occupancy relationships: the case of helminths from *Liza haematocheilus* (Teleostei: Mugilidae). *International Journal for Parasitology* 48(9–10), 793–803.
- Sarabeev V, Balbuena JA and Morand S (2019) Aggregation patterns of helminth populations in the introduced fish, *Liza haematocheilus* (Teleostei: Mugilidae): disentangling host-parasite relationships. *International Journal for Parasitology* 49(1), 83–91.
- Sarabeev V, Balbuena JA, Desdevises Y and Morand S (2022) Host-parasite relationships in invasive species: macroecological framework. *Biological Invasions* 24(2), 2649–2664.
- Sasal P, Faliex E and Morand S (1996) Parasitism of Gobius bucchichii Steindachner, 1870 (Teleostei, Gobidae) in protected and unprotected marine environments. Journal of Wildlufe Diseases 32(4), 607–613.
- Sasal P, Desdevises Y, Durieux E, Lenfant P and Romans P (2004) Parasites in marine protected areas: success and specificity of monogeneans. *Journal* of Fish Biology 64(2), 370–379.
- Schotthoefer AM, Rohr JR, Cole RA, Koehler AV, Johnson CM, Johnson LB and Beasley VR (2011) Effects of wetland vs. landscape variables on parasite communities of *Rana pipiens*: links to anthropogenic factors. *Ecological Applications* 21(4), 1257–1271.
- Schwelm J, Selbach C, Kremers J and Sures B (2021) Rare inventory of trematode diversity in a protected natural reserve. Scientific Reports 11(1), 22066.

- Seibold S, Gossner MM, Simons NK, et al. (2019) Arthropod decline in grasslands and forests is associated with landscape-level drivers. *Nature* 574(7780), 671–674.
- Selechnik D, Rollins LA, Brown GP, Kelehear C and Shine R (2017) The things they carried: the pathogenic effects of old and new parasites following the intercontinental invasion of the Australian cane toad (*Rhinella marina*). *International Journal for Parasitology: Parasites and Wildlife* 6(3), 375–385.
- Sokolow SH, Jones IJ, Jocque M, et al. (2017) Nearly 400 million people are at higher risk of schistosomiasis because dams block the migration of snail-eating river prawns. *Philosophical Transactions of the Royal Society* of London, Series B 372(1722), 0160127.
- Steinmann P, Keiser J, Bos R, Tanner M and Utzinger J (2006) Schistosomiasis and water resources development: systematic review, meta-analysis, and estimates of people at risk. *The Lancet Infectious Diseases* 6(7), 411–425.
- Stuart SN, Chanson JS, Cox NA, Young BE, Rodrigues ASL, Fischman DL and Waller RW (2004) Status and trends of amphibian declines and extinctions worldwide. *Science* 306(5702), 1783–1786.
- Studer A and Poulin R (2013) Differential effects of temperature variability on the transmission of a marine parasite. *Marine Biology* **160**(10), 2763–2773.
- Sures B (2004) Environmental parasitology: relevancy of parasites in monitoring environmental pollution. *Trends in Parasitology* 20(4), 170–177.
- Sures B (2008) Host-parasite interactions in polluted environments. *Journal of Fish Biology* 73(9), 2133–2142.
- Sures B and Nachev M (2022) Effects of multiple stressors in fish: how parasites and contaminants interact. *Parasitology* 149(14), 1822–1828.
- Sures B, Nachev M, Selbach C and Marcogliese DJ (2017) Parasite responses to pollution: what we know and where we go in 'Environmental Parasitology'. *Parasites & Vectors* 10(1), 65.
- Taraschewski H (2006) Hosts and parasites as aliens. *Journal of Helminthology* **80**(2), 99–128.
- Telfer S and Bown K (2012) The effects of invasion on parasite dynamics and communities. *Functional Ecology* 26(6), 1288–1299.
- Ternengo S, Levron C, Mouillot D and Marchand B (2009) Site influence in parasite distribution from fishes of the Bonifacio Strait Marine Reserve (Corsica Island, Mediterranean Sea). *Parasitology Research* **104**(6), 1279–1287.
- Tompkins DM, Dunn AM, Smith MJ and Telfer S (2011) Wildlife diseases: from individuals to ecosystem. *Journal of Animal Ecology* 80(1), 19–38.
- Torchin ME and Mitchell CE (2004) Parasites, pathogens, and invasions by plants and animals. *Frontiers in Ecology and the Environment* 2(4), 183–190.
- Torchin ME, Lafferty KD, Dobson AP, McKenzie VJ and Kuris AM (2003) Introduced species and their missing parasites. *Nature* **421**(6923), 628–630.
- Valdespino C, Rico-Hernández G and Mandujano S (2010) Gastrointestinal parasites of howler monkeys (*Alouatta palliata*) inhabiting the fragmented landscape of the Santa Marta mountain range, Veracruz, Mexico. American Journal of Primatology 72(6), 539–548.
- Valtonen ET, Holmes JC, Aronen J and Rautalahti I (2003) Parasite communities as indicators of recovery from pollution: parasites of roach (*Rutilus rutilus*) and perch (*Perca fluviatilis*) in central Finland. *Parasitology* 126(7), S43–S52.
- Vidal-Martínez VM, Aguirre-Macedo ML, Noreña-Barroso E, Gold-Bouchot G and Caballero-Pinzón PI (2003) Potential interactions between metazoan parasites of the Mayan catfish Ariopsis assimilis and chemical pollution in Chetumal Bay, Mexico. Journal of Helminthology 77(2), 173–184.
- Vidal-Martínez VM, Aguirre-Macedo ML, Del Rio-Rodríguez R, Gold-Bouchot G, Rendón-von Osten J and Miranda-Rosas GA (2006) The pink shrimp *Farfantepenaeus duorarum*, its symbionts and helminths

as bioindicators of chemical pollution in Campeche Sound, Mexico. *Journal of Helminthology* **80**(2), 159–174.

- Vidal-Martínez VM, Pech D, Sures B, Purucker ST and Poulin R (2010) Can parasites really reveal environmental impact? *Trends in Parasitology* **26**(1), 44–51.
- Vidal-Martínez VM, Ocaña FA, Soler-Jiménez LC, García-Teh JG, Aguirre-Macedo ML, May-Tec AL, Árcega-Cabrera F and Herrera-Silveira J (2022) Functional groups of metazoan parasites of the dusky flounder (*Syacium papillosum*) as bioindicators of environmental health of the Yucatan Shelf. Bulletin of Environmental Contamination and Toxicology 108(1), 24–29.
- Vidal-Martínez VM, Velázquez-Abunader I, Centeno-Chalé OA, et al. (2019) Metazoan parasite infracommunities of the dusky flounder (*Syacium papillosum*) as bioindicators of environmental conditions in the continental shelf of the Yucatan Peninsula, Mexico. *Parasites & Vectors* 12(1), 277.
- Vidal Martínez VM (2007) Helminths and protozoans of aquatic organisms as bioindicators of chemical pollution. *Parassitologia* 49(3), 177–184.
- Villegas-Hernández H, Guillén-Hernández S, González-Salas C, Pech-Puch D and Espínola-Novelo JF (2022) Integrating parasite assemblages and host genetics for population discrimination in the black grouper (Mycteroperca bonaci) in natural protected areas of the northern Yucatan peninsula. Journal of the Marine Biological Association of the United Kingdom 101(8), 1185–1195.
- Vörösmarty C, Lettenmaier D, Leveque C, et al. (2004) Humans transforming the global water system. Eos, Transactions American Geophysical Union 85(48), 509–514.
- Wells K and Flynn R (2022) Managing host-parasite interactions in humans and wildlife in times of global change. *Parasitology Research* 121(11), 3063– 3071.
- Werner CS and Nunn CL (2020) Effect of urban habitat use on parasitism in mammals: a meta-analysis. Proceedings of the Royal Society of London, Series B 287(1927), 20200397.
- Williams HH and MacKenzie K (2003) Marine parasites as pollution indicators: an update. Parasitology 126(1), S27–S41.
- Wood CL and Lafferty KD (2015) How have fisheries affected parasite communities? Parasitology 142(1), 134–144.
- Wood CL and Vanhove MPM (2023) Is the world wormier than it used to be? We'll never know without natural history collections. *Journal of Animal Ecology* **92**(2), 250–262.
- Wood CL, Lafferty KD and Micheli F (2010) Fishing out marine parasites? Impacts of fishing on rates of parasitism in the ocean. *Ecology Letters* 13 (6), 761–775.
- Wood CL, Micheli F, Fernández M, Gelcich S, Castilla JC and Carvajal J (2013) Marine protected areas facilitate parasite populations among four fished host species of central Chile. *Journal of Animal Ecology* **82**(6), 1276–1287.
- Wood CL, Sandin SA, Zgliczynski B, Guerra AS and Micheli F (2014) Fishing drives declines in fish parasite diversity and has variable effects on parasite abundance. *Ecology* **95**(7), 1929–1946.
- Wood CL, Zgliczynski BJ, Haupt AJ, Guerra AS, Micheli F and Sandin SA (2018) Human impacts decouple a fundamental ecological relationship – the positive association between host diversity and parasite diversity. *Global Change Biology* **24**(8), 3666–3679.
- Wood CL, Welicky RL, Preisser WC, et al. (2023) A reconstruction of parasite burden reveals one century of climate-associated parasite decline. Proceedings of the National Academy of Sciences of the United States of America 120(3), e2211903120.
- World Wide Fund for Nature (2020) pp. 189. In Almond REA, Grooten M and Petersen T (Eds) *Living Planet Report 2020—bending the curve of biodiversity loss.* Gland, Switzerland, World Wide Fund for Nature.