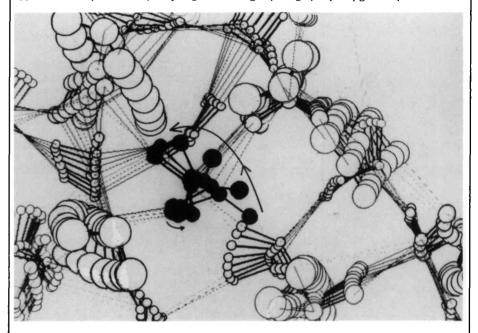


Tel: (617) 657-8750 Fax: (617) 658-0349 Telex: 200079 Figures appearing in the EDITOR'S CHOICE are those arising from materials research which strike the editor's fancy as being aesthetically appealing and eye-catching. No further criteria are applied and none should be assumed. When taken out of context, such figures often evoke images beyond and unrelated to the original meaning. Submissions of candidate figures are welcome and should include a complete source citation, a photocopy of the report in which it appears (or will appear), and a reproduction-quality original drawing or photograph of the figure in question.



Scientists quickly learn that underlying the simplest outward appearance the most complex and intricate processes are at work. Water, plain everyday water, is the subject of a study by H. Tanaka and I. Ohmine published in *J. Chem. Phys.* last November (87, No. 10, p. 6128-6139). Applying a molecular dynamics calculation, they find large local excursions in the potential energy of the water molecules and associated fast reorientations. One of their schematic illustrations is the Editor's Choice reproduced here. Shown are the positions of the constituent atoms of H_2O molecules (projected on a plane) at eight distinct consecutive time steps of 0.05 picoseconds (5 x 10⁴⁴ s). Heavy solid lines represent the intramolecular bonds while lighter lines show attractive interactions among the hydrogen atoms. In this toy-like balls-and-sticks diagram, the size of the balls indicates distance into the plane of the figure (smaller being farther). During only 0.2 ps of the 0.4 ps time span covered here, the water molecule in the center (shown by the dark circles) makes nearly a 180 degree rotation out of the plane.

Advertisers in this issue:	
Brimrose	back cover
General Ionex	inside front cover
H&N Instruments	14
Ion Tech	11
Janis Research	12
JEOL	3
Lake Shore Cryotronics	15
Leybold Vacuum Products	5, 7
Microscience	13
Siemens	inside back cover
South Bay Technology	9
Springer-Verlag	48, 5

NEW INSTRUMENTS FOR TESTING THE MECHANICAL PROPERTIES OF THIN FILMS AND COATINGS

REVETEST SCRATCH TESTER

The CSEM Revetest is a new instrument for measuring the mechanical strength (adhesion and intrinsic cohesion) of hard and brittle coatings produced by CVD (chemical vapor deposition) and PVD (physical vapor deposition) techniques.


- Easy to use
- Automatic operation
- Quantitative results
- Frictional coefficient option
- Microscope option



TRIBOMETER PIN-ON-DISC MACHINE

The CSEM Tribometer is a pin-on-disc type instrument for the precise measurement of the friction and wear properties of materials and the functional lifetime of tribological coatings.


- Easy to use
- Complete with discs and ball holders



NANO INDENTER

The NANO Indenter is a new instrument for measuring the mechanical properties of a surface on a submicron scale. The instrument measures the hardness and elastic modulus of a material surface.

- No imaging required
- Complete computer acquisition of penetration depth and load
- Differentiates between elastic and plastic strains
- Data from indentations as shallow as 20nm
- Programmable, indent patterns, approach rates, loading and unloading





MICROSCIENCE, INC., 41 Accord Park Drive, Norwell, MA 02061 Western Regional Office: 2372 Qume Drive, CA 95131 Telex 750 480 Tel.: (617) 871-0308 (408) 943-0111