ARTICLE

Mapping of individual time units in horizontal space

Anastasia Malyshevskaya^{1,2}* ^(D), Federico Gallo^{1,3}, Christoph Scheepers⁴, Yury Shtyrov^{1,5} and Andriy Myachykov^{1,6}

¹Centre for Cognition and Decision Making, Institute for Cognitive Neuroscience, HSE University, Moscow, Russia; ²Potsdam Embodied Cognition Group, Cognitive Sciences, University of Potsdam, Potsdam, Germany; ³Centre for Neurolinguistics and Psycholinguistics (CNPL), Vita-Salute San Raffaele University, Milan, Italy; ⁴School of Neuroscience and Psychology, University of Glasgow, Glasgow, United Kingdom; ⁵Center of Functionally Integrative Neuroscience (CFIN), Institute for Clinical Medicine, Aarhus University, Aarhus, Denmark; ⁶Department of Psychology, Northumbria University, Newcastle upon Tyne, United Kingdom

*Corresponding author. Email: malyshevskaya.com@gmail.com

(Received 25 May 2022; Revised 01 November 2022; Accepted 07 November 2022)

Abstract

We often refer to space when we talk about time. To support this, studies show that we tend to associate the past with the left and the future with the right, space. However, there is little research that compares the spatial mapping of individual time units within the same methodological framework. Here, we used the same line-bisection paradigm to study horizontal spatial biases in various individual time units (i.e., hours, days, and months). Fifty-four adults processed temporal words and indicated their location on a horizontal line representing a time interval via a mouse click. Each word corresponded to one of the three conditions: left, right, or central position on the line. Our results show a reaction-time facilitation effect for hour and day units in congruent conditions (e.g., left semantic bias + left position on the line). Also, processing hour units shifted the response coordinates in the direction of the presumed spatial bias. Finally, the congruent combination of visual and semantic biases led to a shift in manual responses in the corresponding direction for all time units. We conclude that while left-to-right mapping of time concepts is relatively universal, the horizontal mapping is stronger for hours as compared with days and months.

Keywords: time words; mental time line; line bisection; spatial bias

1. Introduction

People often rely upon space when talking about time. For example, speakers of different languages casually use space-grounded metaphors when they talk about past or future events, such as "the days *ahead*", "the time *behind*", "*down to* the

© The Author(s), 2022. Published by Cambridge University Press. This is an Open Access article, distributed under the terms of the Creative Commons Attribution licence (https://creativecommons.org/licenses/by/4.0/), which permits unrestricted re-use, distribution, and reproduction in any medium, provided the original work is properly cited.

present day", and "Sally's birthday is coming *up*" (e.g., Gentner et al., 2002; Lakoff, 1993). Similarly, they tend to gesture forward and to the right side when talking about future life events, and backward and to the left side when discussing past events (Walker & Cooperrider, 2016), although there are some exceptions to this pattern (e.g., Aymara or Yupno cultures in Bolivia and Papua New Guinea; Núñez & Sweetser, 2006). These and similar findings offer evidence for the existence of a pervasive *spatial-conceptual mapping system* supporting the representation of temporal concepts by referencing them in a three-dimensional space where future events are presumed to have a forward-rightward-downward and past events – a backward–leftward–upward orientation (Ding et al., 2020; Miles et al., 2011; but see Tversky et al., 1991; Vallesi et al., 2014 for culture-specific variations).

The specific mapping axes in this spatial-conceptual space are often referred to as mental timelines (MTL; Bender & Beller, 2014; Bonato et al., 2012). The sagittal axis represents the spatial dimension most often revealed by space-time metaphors (Núñez & Cooperrider, 2013) with the agent being at the "now" point, future concepts in the forward, and past concepts in the backward space. Indeed, speakers of different languages (with some culture-based exceptions; Núñez & Sweetser, 2006) associate future/past events with forward/backward orientation and motion (Boroditsky, 2000, 2018; Teghil et al., 2021). For instance, reaction times (RTs) are reduced if participants use a front-oriented response key when classifying future events and a backoriented response key when classifying past events (Teghil et al., 2021). Such sagittal axis dominance may reflect the fact that horizontal and vertical axes need to be perceptually "projected" while the sagittal axis is experienced directly by regularly *moving* forward in space. Supporting this, many studies show that movement in space along the sagittal axis facilitates past/future word and sentence processing (Eikmeier et al., 2015; Sell & Kaschak, 2011; Ulrich, 2012, inter alia). For example, Sell and Kaschak (2011) found that the processing of sentences about future/past events was facilitated when participants had to move their hand forward/backward in order to execute a response but not when they had to simply press the back-front response keys. This and similar findings show how a universally experienced forward movement in physical space underscores the sagittally oriented MTL across cultures.

Horizontal and vertical axes, in turn, are presumed to reflect a more flexible and context-dependent mapping that may differ across contexts and cultures (Myachykov et al., 2014; Pitt & Casasanto, 2020). This flexible mapping follows, for example, culturally specific reading direction habits (see Bender & Beller, 2014; Chen & O'Seaghdha, 2013 for review). As a result, the *vertical* MTL is downward oriented for native speakers of Mandarin reflecting top-to-bottom reading habits (Bergen & Lau, 2012; Boroditsky et al., 2011; Chen & O'Seaghdha, 2013) while the corresponding vertical representations may be upward oriented in the Western cultures (Leone et al., 2018; Ruiz Fernandéz et al., 2014). Similarly, the *horizontal* MTL is rightward oriented in Western cultures, consistent with the writing and reading direction (Bergen & Lau, 2012; Fuhrman & Boroditsky, 2010; Ouellet et al., 2010). Conversely, the MTL is leftward oriented in cultures with left-oriented writing and reading systems (e.g., Hebrew: Fuhrman & Boroditsky, 2010; Ouellet et al., 2009; Tversky et al., 1991; and Arabic: Tversky et al., 1991).

The rightward-oriented MTL most frequently observed in European cultures (Bergen & Lau, 2012; Fuhrman & Boroditsky, 2010; Ouellet et al., 2010), whose speakers commonly read and write from left to right, is typically indexed by the so-called STEARC effect (Spatial-Temporal Association of Response Codes;

Ischebeck et al., 2008). The nature of the STEARC effect and the corresponding horizontally arranged MTL, grounded in the conventional reading and writing directions (Pitt & Casasanto, 2020), is similar to the well-documented SNARC (Spatial Numerical Association of Response Code) effect showing faster and more accurate right-lateral responses to larger numbers and left lateral responses to smaller numbers (Dehaene et al., 1993, inter alia; but see Zebian, 2005 for the opposite directionality in a language with right-to-left-oriented writing system). Indeed, existing research consistently reports faster left-lateral responses when processing past (or shorter duration) events and faster right-lateral responses when processing future (or longer duration) events (Ishihara et al., 2008; Mehlabani et al., 2020; Santiago et al., 2007). To date, the STEARC effect has been reported for single temporal words, phrases, and sentences (Anelli et al., 2018; Santiago et al., 2007; Torralbo et al., 2006; Vallesi et al., 2008, 2014; Weger & Pratt, 2008). Furthermore, several studies showed horizontal spatial mapping of *time duration* (e.g., Vallesi et al., 2008), time-space metaphors (Moore, 2006; Núñez & Sweetser, 2006), deictic time words (i.e., "later", "future", e.g., Woodin & Winter, 2018), and earlier and later events presented as photographs (e.g., Boroditsky et al., 2011). Of particular importance to our study is the fact that several studies documented the activation of the horizontal MTL for specific *time units*, that is, days of the week and months of the year with the left-to-right arrangement from Monday to Sunday and from January to December (Gevers et al., 2003, 2004). Finally, emerging neuropsychological research suggests that the parietal cortex underpins both temporal and spatial processing (see Bueti & Walsh, 2009, for a review). For example, focal damage to the parietal cortex may lead to both temporal and spatial processing deficits (e.g., Battelli et al., 2003; Critchley, 1953). Moreover, the inferior parietal cortex is activated in tasks that require the integration of temporal and spatial information both in humans (Assmus et al., 2003) and in primates (Onoe et al., 2001). Finally, this network may be involved during the processing of other scalar concepts such as number, size, and valence, suggesting its relatively universal role in the spatial-conceptual mapping of abstract concepts (Walsh, 2003, 2015).

Here, we report the results of a study investigating the mapping of individual *time* units in horizontal space during the processing of Russian temporal words. Like other European languages, Russian employs left-to-right reading and writing directions. In Russian culture, the year begins in January and ends in December, the week spans from Monday to Sunday, and 24-hour and 12-hour time formats are used about equally often. The novelty of our approach is twofold. First, we used, for the first time, a computerized version of the *line-bisection task* (Fischer, 2001). One of the advantages of this task is that it simultaneously engages participants' attentional, motor, and cognitive processes, which were previously shown to be of particular importance for the activation of spatial-conceptual mappings in time concepts (Sell & Kaschak, 2011). The use of the line-bisection task allows simultaneous attribution of both (1) response-related RTs and (2) overt sensorimotor responses operationalized as the response's spatial coordinates, hence allowing both chronometric and spatial data analyses. Second, while previous studies analyzed the activation of the horizontal MTL separately for different time units (He et al., 2020; Laeng & Hofseth, 2019; Leone et al., 2018; Price, 2009), or in regards to other domains (Bono & Zorzi, 2013; Dodd et al., 2008; Franklin et al., 2009; Ischebeck et al., 2008; Zorzi et al., 2006), we compared mappings of distinct time units by using the same experimental task along the same horizontal MTL. Third, while existing studies offer evidence for the

horizontal arrangement of days and months (Gevers et al., 2003, 2004), there is no research, to the best of our knowledge, that would investigate the horizontal MTL for the hours of the day. Note that, in addition to studies that show linearly arranged horizontal MTL in days of the week, other studies report circular clockwise representations for months (Brang et al., 2010; Laeng & Hofseth, 2019; Leone et al., 2018) and hours of the day (Bächtold et al., 1998; Bock et al., 2003; Goolkasian & Park, 1980; Ristic et al., 2006; Vuilleumier et al., 2004). The latter is not only important to be able to generalize the STEARC effect across different time units; it is also necessary to compare the *strength of association* between the horizontal space and time in these different temporal domains.

2. Methods

2.1. Experimental design

In this study, we analyzed task-related RTs and x-coordinates of participants' mouse click responses (XC) in order to compare the nature of horizontal mapping in distinct temporal subdomains – hours of the day, days of the week, and months of the year. To evaluate the strength of the association between time units and the lateral attentional shift, three experimental factors were independently manipulated in a $3 \times 2 \times 3$ within-subject design: Time Unit (Hours/Days/Months), Word Bias (Left/Right), and Scale Bias (Left/Center/Right). The Time Unit factor represented Russian words for days of the week (e.g., *понедельник* [ponedel'nik] – 'Monday'), months (e.g., anpeль [aprel'] - 'April'), and hours of the day (e.g., девять часов утра [devyat' chasov utra] – 'nine a.m.' (literally: 'nine o'clock in the morning'); семь часов вечера [sem' chasov vechera] – 'seven p.m.' (literally: 'seven o'clock in the evening'). The Word Bias factor represented the potential semantic bias of a temporal word. That is, we used three putatively left-biasing (Monday, Tuesday, and Wednesday) and three right-biasing week-day words (Friday, Saturday, and Sunday) (Gevers et al., 2004). Similarly, the month set included three left-biasing (February, March, and May) and three right-biasing month words (August, September, and October) (Gevers et al., 2003). The hours set included three left-biasing (five a.m., seven a.m., and nine a.m.) and three right-biasing items (four p.m., six p.m., and eight p.m.). While there are no studies using similar/comparable hour items, some existing research confirms a horizontal arrangement of the expressions referring to morning/day/evening daytimes (Ding et al., 2015). Each temporal word was paired with three visual Scale Bias stimuli. The visual stimuli were horizontal lines representing different time intervals within the corresponding unit type (hours, days, months). The Scale Bias lines were selected in such a way that each auditory stimulus would correspond to one of the three conditions: Left Bias, Center Bias, and Right Bias. For example, the word "Monday" could be presented alongside the Scale Bias line "Sunday-Thursday" biasing a left-oriented response, a "Saturday-Wednesday" line biasing a centeroriented response, or a "Friday-Tuesday" line biasing a right-oriented response. The Scale Bias design for other word types followed the same logic.

Congruent and *incongruent* experimental conditions were established as the combination of the Word Bias and Scale Bias factors. RT performance in the congruent conditions (left word bias + left scale bias/right word bias + right scale bias) was hypothesized to be associated with a specific RT decrease in comparison to the incongruent one (left word bias + right scale bias/right word bias + left scale

bias). In incongruent trials, we expected an increase in RTs, due to attentional displacement, similar to the effects observed in the classical Posner cueing paradigm (Posner, 1980). An additional question was whether the interaction between perceptual (scale) and semantic (word) biases would cause a greater displacement of participants' (*x*-axis) mouse responses in the corresponding direction (hereafter: summation of biases effect). The central scale bias condition was used to disentangle the effects of the two types of bias involved in the experimental task: scale (based on the scale arrangement) and word (based on the general lateral distribution of the corresponding concepts within their entire scope). In addition, having a Center Scale condition allowed us to go beyond the scope of the forced shift of visual attention and observe attention shifts attributable purely to the activation of the word meaning. Therefore, the dependent variables were task-related RT and the XC.

2.2. Materials

The auditory stimuli were 32-bit audio recordings sampled at 22,050 Hz. Individual stimulus durations varied between 800 and 2,000 ms. Auditory stimuli were recorded using male and female synthesized voices in Yandex SpeechKit software (implemented at http://5btc.ru/voice/). As mentioned above, an equal number of stimuli per subdomain were selected with the same number of left- and right-biasing items to balance the stimulus sets. Each auditory item was paired with three visual Scale Bias stimuli. The visual stimuli were same-length horizontal lines (1,400 pixels) presented in the center of the screen with extreme points marked on both sides. The resulting set of 54 stimuli was randomly presented three times, with short breaks allowing participants to rest between the subblocks. A full set of stimuli used in the experiment is presented in Table 1.

			Scale Bias				
Time Unit	Word Bias		Left	Center	Right		
Hours of the day	Left	5 a.m. 7 a.m. 9 a.m.	4 a.m.–8 a.m. 6 a.m.–10 a.m. 8 a.m.–12 a.m.	3 a.m.–7 a.m. 5 a.m.–9 a.m. 7 a.m.–11 a.m.	2 a.m.–6 a.m. 4 a.m.–8 a.m. 6 a.m.–10 a.m.		
	Right	4 p.m. 6 p.m. 8 p.m.	3 p.m.–7 p.m. 5 p.m.–9 p.m. 7 p.m.–11 p.m.	2 p.m.–6 p.m. 4 p.m.–8 p.m. 6 p.m.–10 p.m.	1 p.m.–5 p.m. 3 p.m.–7 p.m. 5 p.m.–9 p.m.		
Days of the week	Left	Monday Tuesday Wednesday	Sun–Thurs Mon–Fri Tues–Sat	Sat–Wed Sun–Thurs Mon–Fri	Fri-Tues Sat-Wed Sun-Thurs		
	Right	Friday Saturday Sunday	Thurs–Mon Fri–Tues Sat–Wed	Wed–Sun Thurs–Mon Fri–Tues	Tues–Sat Wed–Sun Thurs–Mon		
Months	Left	February March May	Jan–May Feb–Jun Apr–Aug	Dec–Apr Jan–May Mar–Jul	Nov–Mar Dec–Apr Feb–Jun		
	Right	August October November	Jul–Nov Sep–Jan Oct–Feb	Jun-Oct Aug-Dec Sep-Jan	May–Sep Jul–Nov Aug–Dec		

Table 1. Stimulus material

250 Malyshevskaya et al.

2.3. Participants

Fifty-four native speakers of Russian participated in the study (age 21.5 ± 4.1 years; 36 females). All participants had normal or corrected-to-normal vision and had no knowledge of the study design or hypotheses. The experimental procedures were approved by the HSE University Ethics Committee. Each participant gave their written consent to take part in the study. Each participant received a payment of 250 Russian rubles and was debriefed at the end of the session.

2.4. Procedure

Each participant was tested individually in a soundproof booth. Participants sat in front of a screen at an approximate viewing distance of 60 cm. Participants used a desktop optical computer mouse to provide their line-bisection responses. The monitor specifications were 16:9, diagonal 21.5", and screen resolution 1,920 × 1,080 pixels. The experiment was implemented in PsychoPy Version 3.2.3. Response coordinates were recorded as height units. Height units provide a measure of the coordinate response relative to the height of the window. As a result, the dimensions of a standard screen 4:3 aspect ratio range from (-0.6667, -0.5) in the bottom left to (+0.6667, +0.5) in the top right. The *x*/*y* screen coordinate dimensions were between (-0.8, -0.5) in the bottom left to (+0.8, +0.5) in the top right. The spoken words were presented via headphones binaurally at a comfortable sound level, determined individually.

At the beginning of their individual experimental sessions, participants were instructed to listen to each word attentively and then respond as fast as possible by intuitively moving the mouse cursor to and clicking on the approximated location of the presented word of the visually presented line. The experiment began with eight practice trials that were not repeated in the main experimental session. The main session consisted of three blocks of trials with short breaks in-between; each block consisted of 54 individually randomized trials (each of the 54 stimuli was presented once per block). Each trial started with a centrally presented fixation cross. The central fixation cross remained on the screen for 400 ms. After a 300-ms interstimulus interval, participants heard a word (a day of the week, a month, or an hour of the day) and saw a line representing the corresponding scale interval centrally on the screen. Participants moved the mouse cursor to the chosen location on the line and indicated their location choice with a left mouse click. The line remained on the screen until the response. Task-related RT was defined as the time interval between the onset of the target (a horizontal line) and the participant's response (left mouse click). In order to provide a form of post-hoc control of task performance, participants answered verification questions about presented words in 20% of trials (e.g., 'Was the word you just saw "today"?) by using "M" key of a standard computer keyboard to provide an affirmative answer and "C" key – to provide a negative one. A typical trial sequence is shown in Fig. 1.

3. Statistical analyses

For RT data trimming, false alarm values shorter than 240 ms and delays over 2.5 median absolute deviations (MAD) above the group median were excluded (Leys et al., 2013). The remaining 91.3% of the data were subjected to statistical analyses. RT

Language and Cognition 251

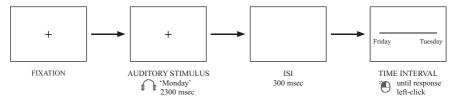


Fig. 1. Example of an experimental trial sequence.

and response coordinate data were analyzed separately with the help of withinparticipant analysis of variance (ANOVA) models with the following factors: Time Unit (Hours/Days/Months), Word Bias (Left/Right), and Scale Bias (Left/Center/ Right) with the subsequent examination via pair-wise *t*-tests corrected for false discovery rate (FDR; Benjamini & Hochberg, 1995).¹ For data analyses, IBM SPSS Statistics (version 23.0) predictive analytic software was used. Significance of an effect was assumed at p < 0.05, FDR-corrected. Owing to the complexity of the design leading to multiple statistical outcomes, we will focus on the theoretically most critical effects in the text. For a more comprehensive overview, all statistical results are presented in tables. The script of the experiment, the data, and the scripts used for statistical analyses are accessible via a link to an anonymized repository: https:// osf.io/jy4h5/?view_only=9dc7a32e664746c5a695625bb0139c1f.

4. Results

4.1. Reaction time data

We registered three main effects. Moreover, all two-way interactions and a three-way interaction were also significant. Statistical results are presented in Table 2. Mean RTs in each combination of the factors are presented in Table 3.

A detailed examination of the significant main effect of Time Unit showed that words denoting hours of the day were processed 86 ms faster than days and 197 ms faster than months, while days of the week were 111 ms faster than months (see Table 4). Thus, participants' responses were graded in the following order: the quickest responses were observed for hours of the day, then for days of the week, followed by months. These contrasts, while interesting, were not immediately relevant to our research hypotheses.

More importantly, our predictions regarding RT facilitation (in congruent conditions) and interference (in incongruent conditions) were supported by the significant interaction between Word Bias and Scale Bias. A more detailed examination of this interaction revealed that responses were 104 ms faster when left-biased scales were combined with left-biased words instead as opposed to right-biased words, although there was no reliable difference between left-biased and right-biased words for the right-based scale (see Table 5). In other words, responses to left-biased words were faster when those words were combined with a congruent left-scale bias.

¹We did not perform an item analysis in this study due to the fact that only one out of the three factors were manipulated within items and because of the naturally limited number of items per unit category.

252 Malyshevskaya et al.

Variance	df	F	p	η^2
Time Unit (A)	2, 106	31.774	<0.001	0.375
Word Bias (B)	1, 53	8.846	0.004	0.143
Scale Bias (C)	2,106	53.587	< 0.001	0.503
Interaction $A \times B$	2,106	6.941	0.001	0.116
Interaction $A \times C$	4, 212	7.492	< 0.001	0.124
Interaction $B \times C$	2,106	6.580	0.002	0.110
Interaction A \times B \times C	4, 212	2.563	0.039	0.046

Table 2. Reaction times. ANOVA: Time Unit, Word Bias, and Scale Bias

Table 3. Mean reaction times; standard errors are in parentheses

		Reaction Time (msec)							
		Word Bias							
		Left Right							
		Scale Bias							
Time Unit	Left	Center	Right	Left	Center	Right			
Hours Days Months	1770 (53) 1866 (58) 1998 (63)	1983 (62) 2194 (63) 2259 (83)	1967 (58) 2060 (63) 2242 (78)	1937 (64) 1969 (62) 2029 (64)	2016 (68) 2218 (69) 2289 (78)	2102 (69) 1997 (65) 2153 (74)			

Table 4. Reaction times. Pairwise t-tests: main effect of Time Unit

Time Unit	Effect	SD	t	df	р	<i>p</i> -adj
Hours versus Days	-86	169	-3.751	53	<0.001	<0.001
Hours versus Months	-197	206	-7.024	53	<0.001	<0.001
Days versus Months	-111	165	-4.938	53	<0.001	<0.001

Table 5. Reaction times. Pairwise t-tests: interaction between Word Bias and Scale Bias

Scale Bias	Word Bias	Effect	SD	t	df	p	<i>p</i> -adj
Left	Left versus right	-104	139	-5.524	53	<0.001	<0.001
Right	Left versus right	5	188	ns	53	ns	ns

We further examined the significant three-way interaction between Time Unit, Word Bias, and Scale Bias by breaking it down into three two-way interactions along the Time Units variable (Hours/Days/Months) (see Table 6). This allowed an examination of the congruent/incongruent bias conditions for each of the unit types. The RT facilitation effect was confirmed for days of the week (although restricted to left-biased congruence): participants were 104 ms faster when stimuli were presented in congruent (left-biased scales and left-biased words) than in incongruent (left-biased scales and right-biased words) conditions (see Fig. 2 and Table 7). For months, there were no significant differences between the conditions (see Fig. 3). Further significant results

Time Unit	Variance	df	F	p	η^2
Hours	Word Bias (A)	1, 53	23.082	<0.001	0.303
	Scale Bias (B)	2, 106	23.143	< 0.001	0.304
	Interaction A $ imes$ B	2, 106	4.272	0.016	0.075
Days	Word Bias (A)	1 53	ns	ns	ns
	Scale Bias (B)	2, 106	42.084	< 0.001	0.443
	Interaction A $ imes$ B	2, 106	4.530	0.013	0.079
Months	Word Bias (A)	1 53	ns	ns	ns
	Scale Bias (B)	2, 106	24.867	< 0.001	0.319
	Interaction $A\timesB$	2, 106	ns	ns	ns

Table 6. Reaction times. ANOVA: interaction between Word Bias and Scale Bias along Time Unit

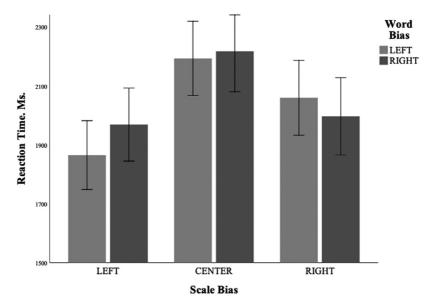


Fig. 2. Reaction times. Interaction between Word Bias and Scale Bias along Time Unit (days). Error bars represent 95% confidence intervals.

Table 7. Reaction times. Pairwise t-tests: interaction between Word Bias and Scale Bias along Time Unit

Time unit	Scale bias	Word bias	Effect	SD	t	df	р	<i>p</i> -adj
Hours	Left	Left versus right	-167	234	-5.227	53	< 0.001	< 0.001
	Right	Left versus right	-135	295	-3.368	53	0.001	0.001
Days	Left	Left versus right	-104	323	-2.359	53	0.022	0.05
	Right	Left versus right	63	300	ns	53	ns	ns
Months	Left	Left versus right	-31	269	ns	53	ns	ns
	Right	Left versus right	89	338	ns	53	ns	ns

were obtained for hour units: responses were faster for left-biased words in all conditions. Namely, there was a 167 ms difference between left-biased and right-biased hours units presented on left-biased scales, and a 135 ms difference between left-biased and right-biased hour units presented on right-biased scales (see Fig. 4).

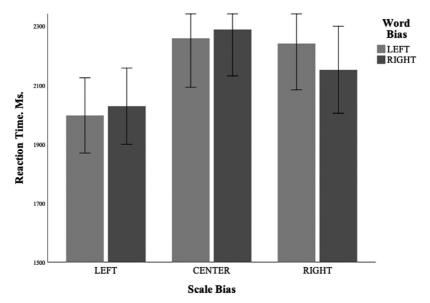


Fig. 3. Reaction times. Interaction between Word Bias and Scale Bias along Time Unit (months). Error bars represent 95% confidence intervals.

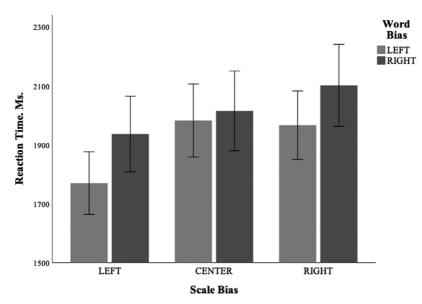


Fig. 4. Reaction times. Interaction between Word Bias and Scale Bias along Time Unit (hours). Error bars represent 95% confidence intervals.

It suggests that all left-biased hour units were processed faster than right-biased ones regardless of congruency of conditions.

To further investigate these findings, we decided to follow up the significant interaction between Time Unit and Scale Bias (see Table 8). This procedure revealed

Time unit	Scale Bias	Effect	SD	t	df	р	<i>p</i> -adj
Hours	Left versus center	-147	229	-4.717	53	< 0.001	< 0.001
	Center versus right	-36	213	ns	53	ns	ns
	Left versus right	-183	164	-8.199	53	< 0.001	< 0.001
Days	Left versus center	-287	255	-8.279	53	< 0.001	< 0.001
	Center versus right	178	245	5.345	53	< 0.001	< 0.001
	Left versus right	-109	185	-4.327	53	< 0.001	< 0.001
Months	Left versus center	-262	279	-6.902	53	< 0.001	< 0.001
	Center versus right	80	301	ns	53	ns	ns
	Left versus right	-182	240	-5.579	53	< 0.001	<0.001

Table 8. Reaction times. Pairwise t-tests: interaction between Time Unit and Scale Bias

Table 9. Mean response coordinates (in height units); standard errors are in parentheses

		<i>х</i> -соо	rdinates of res	ponse (height u	nits)				
		Word Bias							
		Left Right							
		Scale Bias							
Time unit	Left	Center	Right	Left	Center	Right			
Hours	-0.313 (0.009)	-0.036 (0.013)	0.275 (0.015)	-0.278 (0.012)	-0.006 (0.010)	0.246 (0.013)			
Days	-0.314 (0.010)	-0.011 (0.009)	0.270 (0.012)	-0.306 (0.010)	0.009 (0.008)	0.302 (0.011)			
Months	-0.292 (0.009)	-0.011 (0.007)	0.235 (0.013)	-0.279 (0.012)	-0.018 (0.010)	0.260 (0.012)			

that the strategies participants used for hours of the day differed from those used for other time units. Hour units presented on left-biased scales were processed 147 ms faster than on center scales, and 183 ms faster than on right-biased ones. Thus, RTs for hour units increased as a function of scale bias in the following order: left > center > right, while the strategy for other time units was not as unidirectional (see Fig. 5).

4.2. Response coordinate data

A $3 \times 2 \times 3$ ANOVA revealed a significant effect of Word Bias and Scale Bias, a twoway interaction between Time Unit and Scale Bias, and a three-way interaction (see Table 9). Mean x-axis response coordinates in each combination of the factors are presented in Table 10. Recall that an additional research question was whether the interaction between perceptual (scale) and semantic (word) biases would cause a greater displacement of participants' responses in the corresponding direction. For this purpose, response coordinate data were analyzed using within-participant ANOVA models separately for the central, left, and right scales with the following independent factors: Time Unit (Hours/Days/Months) and Word Bias (Left/Right).

For the central scale (see Table 11), we registered a significant main effect of Word Bias: participants placed left-biased words further toward the left side of the line than right-biased ones. A significant interaction between Time Unit and Word Bias

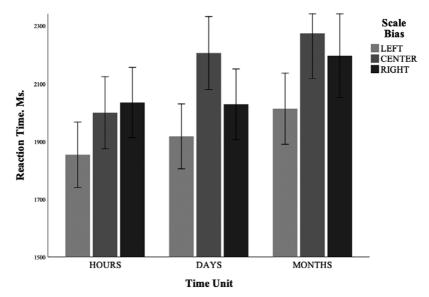


Fig. 5. Reaction times. Interaction between Time Unit and Scale Bias. Error bars represent 95% confidence intervals.

Variance	df	F	p	η^2
Time Unit (A)	2, 106	ns	ns	ns
Word Bias (B)	1, 53	12.269	0.001	0.188
Scale Bias (C)	2,106	952.143	< 0.001	0.947
Interaction A×B	2, 106	ns	ns	ns
Interaction A×C	4, 212	5.998	< 0.001	0.102
Interaction B×C	2,106	ns	ns	ns
Interaction A×B×C	4, 212	10.201	<0.001	0.161

Table 10. Response coordinates. ANOVA: Time Unit, Word Bias, and Scale Bias

allowed the determination of the locus of this effect in differences for each time unit (see Fig. 6 and Table 12). Examination of the interaction by means of pairwise *t*-tests revealed significant differences in *x*-coordinates between right- and left-biased words which emerged only for hours of the day. These findings suggest that expected shifts of visual attention attributed purely to the activation of the word meaning were observed only for hour units.

For the left scale, we registered two significant main effects: Word Bias and Time Unit (see Table 11). The main effect of Word Bias indicates that participants placed left-biased words presented with left-biased scales (congruent condition) further toward the left side of the line than right-biased ones. Although the interaction was not significant, we performed pair-wise comparisons in the absence of a significant interaction (Wilcox, 1987) because we had specific a priori hypotheses with respect to these comparisons (see Introduction). A-priori designed *t*-test planned comparisons found significant differences between congruent and incongruent conditions for hours of the day (see Fig. 7, Table 12). Thus, for the left-biased scale, participants

Scale Bias	Variance	df	F	р	η^2
Center	Time Unit (A)	2,106	ns	ns	ns
	Word Bias (B)	1, 53	7.069	0.010	0.118
	Interaction A×B	2,106	4.259	0.017	0.074
Left	Time Unit (A)	2,106	4.779	0.010	0.83
	Word Bias (B)	1, 53	14.223	< 0.001	0.212
	Interaction A×B	2,106	ns	ns	ns
Right	Time Unit (A)	2,106	10.423	< 0.001	0.164
-	Word Bias (B)	1, 53	ns	ns	ns
	Interaction A×B	2, 106	7.694	0.001	0.127

Table 11. Response coordinates. ANOVA: interaction between Time Unit and Word Bias along Scale Bias

Table 12. Response coordinates. Pairwise t-tests: interaction between Time Unit and Word Bias along Scale Bias

Scale Bias	Time Unit	Word Bias	Effect	SD	t	df	р	<i>p</i> -adj
Center	Hours	Left versus right	-0.042	0.089	-3.512	53	0.001	0.003
	Days	Left versus right	-0.019	0.072	ns	53	ns	ns
	Months	Left versus right	0.006	0.098	ns	53	ns	ns
Left	Hours	Left versus right	-0.034	0.068	-3.672	53	0.001	0.003
	Days	Left versus right	-0.008	0.051	ns	53	ns	ns
	Months	Left versus right	-0.013	0.080	ns	53	ns	ns
Right	Hours	Left versus right	0.029	0.100	2.127	53	0.038	0.038
, , , , , , , , , , , , , , , , , , ,	Days	Left versus right	-0.031	0.075	-3.083	53	0.003	0.009
	Months	Left versus right	-0.024	0.079	-2.225	53	0.030	0.045

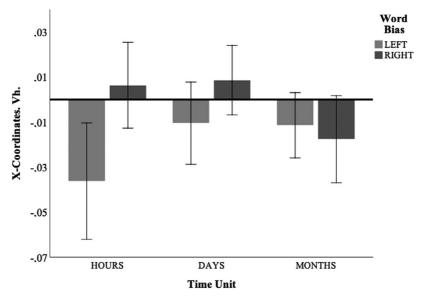


Fig. 6. x-coordinates. Interaction between Time Units and Word Bias (Center Scale Bias). Error bars represent 95% confidence intervals.

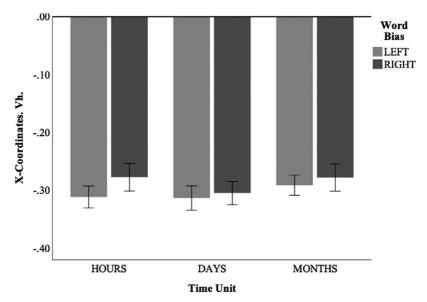


Fig. 7. *x*-coordinates. Interaction between Time Units and Word Bias (Left Scale Bias). Error bars represent 95% confidence intervals.

placed left-biased hours more on the left side of the line than right-biased ones. Thus, the summation of biases caused the greater displacement of participants' responses in the direction corresponding to summation only for hours of the day.

For the right scale, we registered a significant main effect of Time Unit and a significant interaction between Time Unit and Word Bias (see Table 11). Examination of this interaction using pairwise *t*-tests (see Fig. 8, Table 12) revealed significant differences for right- and left-biased months and days of the week: right-biased words (congruent condition) were placed more on the right side of the line than left-biased ones (incongruent condition). A significant difference in *x*-coordinates between right- and left-biased hours of the day was reversed: left-biased hour units were placed more on the right ones.

5. Discussion

The main goal of this study was to examine how different time units are mapped onto horizontal space and whether the corresponding mappings are relatively regular and consistent. Participants listened to words denoting hours of the day, days of the week, and calendar months while indicating where the corresponding units should be located on a horizontal line. In addition, the extreme coordinates of the line were variably labeled in order to elicit a visual scale bias and provide us with a variety of data corresponding to different associations of the stimulus word within the corresponding unit (sub)scale. To the best of our knowledge, this is the first study to (1) simultaneously examine horizontal time–space interactions for different time units and (2) use a line-bisection task, allowing simultaneous attribution of chronometric and spatial signatures of time-denoting word access within the same response.

Our analysis partially confirmed that Russian time units (hours of the day, days of the week, and months) followed a horizontal spatial orientation. Regardless of the

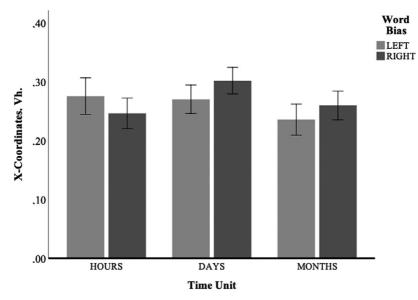


Fig. 8. *x*-coordinates. Interaction between Time Units and Word Bias (Right Scale Bias). Error bars represent 95% confidence intervals.

time units used, congruent conditions (left word + left scale biases) led to task-related RT facilitation effects, whereas processing of words in incongruent conditions resulted in slower task performance. Comprehension of left-biased time units presented with a central Scale Bias condition caused regular shifts of spatial attention that were reflected in left biases of participants' responses. Moreover, participants' manual responses were more biased to the left when left-biased time units were presented with a left scale bias. One potential reason for the left-oriented asymmetry in the patterns is a possible effect of SNARC-related small number advantage (Cai & Li, 2015; Di Bono & Zorzi, 2013).

Together, these findings support the notion of a horizontal space-time association and, as such, are consistent with existing research (Gevers et al., 2003; Ishihara et al., 2008; Ouellet et al., 2010). More importantly, considerable differences between time units with regard to the strength and the nature of their association with horizontal space were revealed by the observation of several significant interactions and effects which we discuss in detail below, separately for each time unit.

5.1. Calendar months

The analysis of 'months' data did not reveal any RT facilitation effect. In other words, the putative semantic bias of the month units did not lead to shifts in participants' spatial attention. This finding is inconsistent with previous research showing horizontal STEARC effect for month units (Gevers et al., 2003, but see Price & Mentzoni, 2008). Our experiment also did not show regular shifts of spatial attention when month units were presented in a central Scale Bias condition. However, shifts in participants' manual responses in the corresponding direction were found for the combination of right scale and right word biases. Together, these findings indicate

that participants experienced a somewhat greater difficulty relating month words to horizontal space. Indeed, months are typically presented on printed calendars as vertical grids or separate pages, without a clear horizontal direction. Alternative explanations may lie in other forms of spatial mapping "preferred" for this type of temporal words, such as a clock dial circle with a clockwise / counterclockwise direction and a location of January corresponding to numbers 6 or 12 on a classic 12-hour clock setup (Laeng & Hofseth, 2019; Leone et al., 2018; Seymour, 1980; Zorzi et al., 2006). Previous studies have indeed showed weak associations between months and horizontal space (e.g., Bono & Zorzi, 2013; Price & Mentzoni, 2008; Zorzi et al., 2006). In contrast to this, month units are often used in research on space-time representations (Dodd et al., 2008; Franklin et al., 2009; Gevers et al., 2003; He et al., 2020). These findings suggest that the use of month units might be optimal for *crossdomain* studies documenting an interplay between the spatial mappings underlying numerical magnitude (i.e., SNARC effect) and temporal words (i.e., STEARC effect). The latter observation is important as it suggests a cross-domain priming mechanism that is not necessarily based on the activation of a common attentional interface (Myachykov et al., 2017) but on different mechanisms such as, for example, a similar numbering or sequencing strategy (e.g., He et al., 2020).

5.2. Days of the week

Analyses of the days of the week data provided overall evidence that access to this type of temporal words leads to a regular shift of spatial attention, confirming a horizontal semantic bias in the corresponding conceptual representations. Importantly, RT facilitation effects were observed in congruent conditions (left word bias + left scale bias). Additionally, the interaction between perceptual and semantic right biases (congruent condition) caused a greater displacement of participants' responses in the corresponding direction, confirming summation of bias effects for the right scale. These findings suggest a horizontal arrangement of the days of the week with Monday, Tuesday and Wednesday mapped in the left space and Friday, Saturday and Sunday – in the right space of the corresponding MTL. This finding is consistent with previous research (e.g., Gevers et al., 2004; Leone et al., 2018). Our results suggest that like other time units, days of the week are conceptualized along a horizontal dimension. This may reflect a cultural influence as weekdays are usually represented graphically via a classic calendar grid, which typically shows a left-to-right progression from Monday to Sunday in Russian culture.

5.3. Hours of the day

Results showed that the processing of hours of the day caused a regular attentional shift corresponding to the hypothesized semantic biases with a right-oriented horizontal projection from morning to evening. Notably, participants' performance in congruent conditions (left word bias + left scale bias) caused the greatest response coordinate displacement in the response-congruent direction. An attentional shift attributable purely to the activation of the word meaning (central Scale Bias condition) was observed. It indicates a strong association between hour units and lateral attentional shift. These findings indicate that the association between the horizontal axis and hours of the day may be the strongest among the three time units

investigated here. One important caveat, however, is that the analysis revealed that participants used a left-to-right oriented strategy when performing the task with hour units, which might reflect counting direction. Moreover, the fact that all left-biased hour units were processed faster than right-biased ones regardless of congruent and incongruent conditions cannot be explained by difficulties in lexical information processing, as differences between words "утра" (a.m.) and "вечера" (p.m.) used for hour stimuli only differ by 1 syllable (although this factor cannot be fully ruled out at this stage). Instead, it might be explained by left pseudoneglect (Schmitz & Peigneux, 2011) which was previously registered in similar SNARC research using line-bisection paradigm (Loftus et al., 2009). Indeed, the stimulus type we used is compositional, and it involves both words and numbers. Hence, the strong horizontal mapping observed may reflect a numerical SNARC effect rather than a representation of STEARC effect. Therefore, close association between hours and horizontal space may be influenced by numerical concepts and thus be partially driven by the SNARC effect (cf. He et al., 2020; Zhao et al., 2018). However, as we used numbers with similar biases for morning and evening hours (e.g., 6 a.m. and 6 p.m.), this factor is unlikely to explain this result entirely, suggesting a direct space-time mapping for hours of the day, irrespective of a SNARC-like numerical influence. The explanation for strong horizontal representations of hours might lie in the time-of-the-day words that represent hour units, as they directly refer to parts of the day ('yrpa', a.m. – literally in the morning; 'Beyepa', p.m. – literally in the evening). Thus, participants could rely on a more general day flow (beginning in the morning and ending in the evening) instead of hours of the day. Regardless of the exact mechanism, our findings indicate that participants consistently selected a rightward-oriented horizontal projection when accessing these temporal words.

5.4. Conclusions and limitations

Our findings provide evidence that time units and corresponding words comprise a complex semantic category with simultaneous direct and indirect (possibly via numerical SNARC) sensorimotor mapping mechanisms as well as different degrees of association with the horizontal space. In general, our findings are consistent with the existence of a horizontal MTL with left-biased time units (e.g., Monday) located in the leftward space and right-biased time units (e.g., Sunday) in the rightward space. However, we conclude that the horizontal axis has a stronger association with hours of the day than with longer units, such as days of the week and months. This general conclusion may reflect both the influence of other spatial representations (e.g., calendar, circle) as well as the influence of other spatial-conceptual domains (e.g., SNARC). One of the limitations of this study is that the reason behind observing the effects of RT facilitation and summation of biases only for certain pairs of stimuli (either for left word bias + left scale bias or for right word bias + right scale bias) is yet to be clarified. This question should be addressed by future research. Future research on the topic might also benefit from using the same or comparable experimental tasks for different temporal word types. Furthermore, future research should consider using lexical or abstract stimuli that are fully comparable in their forms to avoid potential confounds originating from spatial-numerical associations. Another limitation is that the inclusion of an ordered scale in the task already presents participants with a horizontally-oriented time line. Although spatial components are often included in tasks investigating spatial representations (e.g., Bächtold et al., 1998; Leone et al., 2018), future studies of time units should be conducted in the absence of such components (see Lachmair et al., 2016; Myachykov et al., 2016 for numerical domain), using, e.g., eye-tracking and neuroimaging methods. Similarly, as reading of written words (from left to right) could affect spatial mapping of time units itself – both in terms of mapping direction and in terms of spatial arrangement – written stimuli should be presented auditorily in future research. This may also be further controlled using subjects of different cultural backgrounds with different writing directions and diverging traditions for representation of time units. Finally, it is important to expand the scope of our findings by investigating space–time interactions in other dimensions (i.e., vertical and sagittal axes, circular representations) as well as by addressing the question of space–time interactions in other time units, for example, minutes and years.

Acknowledgements. The article was prepared in the framework of a research grant funded by the Ministry of Science and Higher Education of the Russian Federation (grant ID: 075-15-2022-325).

Data availability statement. The script of the experiment, the data, and scripts used for statistical analyses are accessible via a link to an anonymized repository: https://osf.io/jy4h5/?view_only=9dc7a32e664746 c5a695625bb0139c1f.

References

- Anelli, F., Peters-Founshtein, G., Shreibman, Y., Moreh, E., Forlani, C., Frassinetti, F., & Arzy, S. (2018). Nature and nurture effects on the spatiality of the mental time line. *Scientific Reports*, 8(1), 1–9.
- Assmus, A., Marshall, J. C., Ritzl, A., Noth, J., Zilles, K., & Fink, G. R. (2003). Left inferior parietal cortex integrates time and space during collision judgments. *Neuroimage*, 20, 82–88.
- Bächtold, D., Baumüller, M., & Brugger, P. (1998). Stimulus-response compatibility in representational space. Neuropsychologia, 36(8), 731–735.
- Battelli, L., Cavanagh, P., Martini, P., & Barton, J. J. (2003). Bilateral deficits of transient visual attention in right parietal patients. *Brain*, 126, 2164–2174.
- Bender, A., & Beller, S. (2014). Mapping spatial frames of reference onto time: A review of theoretical accounts and empirical findings. *Cognition*, 132(3), 342–382.
- Benjamini, Y., & Hochberg, Y. (1995). Controlling the false discovery rate: a practical and powerful approach to multiple testing. *Journal of the Royal Statistical Society: Series B (Methodological)*, 57(1), 289–300.
- Bergen, B. K., & Lau, T. T. C. (2012). Writing direction affects how people map space onto time. *Frontiers in Psychology*, 3, 109.
- Bock, K., Irwin, D. E., Davidson, D. J., & Levelt, W. J. (2003). Minding the clock. *Journal of Memory and Language*, 48(4), 653–685.
- Bonato, M., Zorzi, M., & Umiltà, C. (2012). When time is space: Evidence for a mental time line. *Neuroscience* & *Biobehavioral Reviews*, 36, 2257–2273.
- Bono, M. G., & Zorzi, M. (2013). The spatial representation of numerical and non-numerical ordered sequences: Insights from a random generation task. *Quarterly Journal of Experimental Psychology*, 66(12), 2348–2362.
- Boroditsky, L. (2000). Metaphoric structuring: Understanding time through spatial metaphors. *Cognition*, 75, 1–28.
- Boroditsky, L. (2018). Language and the construction of time through space. *Trends in Neurosciences*, 41, 651–653.
- Boroditsky, L., Fuhrman, O., & McCormick, K. (2011). Do English and Mandarin speakers think about time differently? *Cognition*, 118, 123–129.
- Brang, D., Teuscher, U., Ramachandran, V. S., & Coulson, S. (2010). Temporal sequences, synesthetic mappings, and cultural biases: The geography of time. *Consciousness and Cognition*, 19(1), 311–320.

- Bueti, D., & Walsh, V. (2009). The parietal cortex and the representation of time, space, number and other magnitudes. *Philosophical Transactions of The Royal Society B Biological Sciences*, 364(1525), 1831–1840.
- Cai, Y. C., & Li, S. X. (2015). Small number preference in guiding attention. *Experimental Brain Research*, 233, 539–550.
- Chen, J. Y., & O'Seaghdha, P. G. (2013). Do Mandarin and English speakers think about time differently? Review of existing evidence and some new data. *Journal of Chinese Linguistics*, 41, 338–358.
- Critchley, M. (1953). The parietal lobes. Hafner Press.
- Dehaene, S., Bossini, S., & Giraux, P. (1993). The mental representation of parity and number magnitude. Journal of Experimental Psychology: General, 122, 371–396.
- Di Bono, M. G., & Zorzi, M. (2013). The spatial representation of numerical and non-numerical ordered sequences: Insights from a random generation task. *The Quarterly Journal of Experimental Psychology*, 66 (12), 2348–2362.
- Ding, X., Feng, N., Cheng, X., Liu, H., & Fan, Z. (2015). Are past and future symmetric in mental time line? *Frontiers in Psychology*, 6, 208.
- Ding, X., Feng, N., He, T., Cheng, X., & Fan, Z. (2020). Can mental time lines co-exist in 3D space? Acta Psychologica, 207(1), 103084.
- Dodd, M.D., Van der Stigchel, S., Adil Leghari, M., Fung, G., & Kingstone, A. (2008). Attentional SNARC: there's something special about numbers (let us count the ways). *Cognition*, 108(3), 810–818.
- Eikmeier, V., Alex-Ruf, S., Maienborn, C., & Ulrich, R. (2015). How strongly linked are mental time and space along the left-right axis? *Journal of Experimental Psychology: Learning, Memory, and Cognition*, 41(6), 1878–1883.
- Fischer, M. H. (2001). Cognition in the bisection task. Trends in Cognitive Sciences, 5(11), 460-462.
- Franklin, M. S., Jonides, J., & Smith, E. E. (2009). Processing of order information for numbers and months. Memory & Cognition, 37, 644–654.
- Fuhrman, O., & Boroditsky, L. (2010). Cross-cultural differences in mental representations of time: Evidence from an implicit nonlinguistic task. *Cognitive Science*, 34, 1430–1451.
- Gentner, D., Imai, M., & Boroditsky, L. (2002). As time goes by: Evidence for two systems in processing space → time metaphors. *Language and Cognitive Processes*, 17(5), 537–565.
- Gevers, W., Reynvoet, B., & Fias, W. (2003). The mental representation of ordinal sequences is spatially organized. *Cognition*, 87, 87–95.
- Gevers, W., Reynvoet, B., & Fias, W. (2004). The mental representation of ordinal sequences is spatially organized: Evidence from days of the week. *Cortex: A Journal Devoted to the Study of the Nervous System and Behavior*, 40(1), 171–172.
- Goolkasian, P., & Park, D. C. (1980). Processing of visually presented clock times. *Journal of Experimental Psychology: Human Perception and Performance*, 6(4), 707–717.
- He, D., He, X., Zhao, T., Wang, J., Li, L., & Louwerse, M. (2020). Does number perception cause automatic shifts of spatial attention? A study of the Att-SNARC effect in numbers and Chinese months. *Frontiers in Psychology*, 11, 680.
- Ischebeck, A., Heim, S., Siedentopf, C., Zamarian, L., Schocke, M., Kremser, C., Egger, K., Strenge, H., Scheperjans, F., & Delazer, M. (2008). Are numbers special? Comparing the generation of verbal materials from ordered categories (months) to numbers and other categories (animals) in an fMRI study. *Human Brain Mapping*, 29(8), 894–909.
- Ishihara, M., Keller, P. E., Rossetti, Y., & Prinz, W. (2008). Horizontal spatial representations of time: Evidence for the STEARC effect. *Cortex*, 44, 454–461.
- Lachmair, M., Ruiz Fernández, S., & Gerjets, P. (2016). Priming effects between spatial meaning of verbs and numbers are modulated by time intervals: Early interference and late facilitation. *Canadian Journal of Experimental Psychology/Revue canadienne de psychologie expérimentale*, 70(4), 295–300.
- Laeng, B., & Hofseth, A. (2019). Where are the months? Mental images of circular time in a large online sample. Frontiers in Psychology, 10, 2634.
- Lakoff, G. (1993). The contemporary theory of metaphor. In A. Ortony (Ed.), *Metaphor and thought* (pp. 202–251). Cambridge University Press.
- Leone, M. J., Salles, A., Pulver, A., Golombek, D. A., & Sigman, M. (2018). Time drawings: Spatial representation of temporal concepts. *Consciousness and Cognition: An International Journal*, 59, 10–25.

- Leys, C., Ley, C., Klein, O., Bernard, P., & Licata, L. (2013). Detecting outliers: Do not use standard deviation around the mean, use absolute deviation around the median. *Journal of Experimental Social Psychology*, 49 (4), 764–766.
- Loftus, A. M., Nicholls, M. E. R., Mattingley, J. B., Chapman, H. L., & Bradshaw, J. L. (2009). Pseudoneglect for the bisection of mental number lines. *Quarterly Journal of Experimental Psychology*, 62(5), 925–945.
- Mehlabani, S. N., Sabaghypour, S., & Nazari, M. A. (2020). Number is special: Time, space, and number interact in a temporal reproduction task. *Cognitive Processing*, 21(3), 449–459.
- Miles, L. K., Tan, L., Noble, G. D., Lumsden, J., & Macrae, C. N. (2011). Can a mind have two time lines? Exploring space-time mapping in Mandarin and English speakers. *Psychonomic Bulletin & Review*, 18, 598–604.
- Moore, K. E. (2006). Space to time mappings and temporal concepts. Cognitive Linguistics, 17(2), 199-244.
- Myachykov, A., Chapman, A. J., & Fischer, M. H. (2017). Cross-representational interactions: Interface and overlap mechanisms. *Frontiers in Psychology*, 7, 2028.
- Myachykov, A., Ellis, R., Cangelosi, A., & Fischer, M. H. (2016). Ocular drift along the mental number line. *Psychological Research*, 80(3), 379–388.
- Myachykov, A., Scheepers, C., Fischer, M. H., & Kessler, K. (2014). TEST: A tropic, embodied, and situated theory of cognition. *Topics in Cognitive Science*, 6(3), 442–460.
- Núñez, R., & Cooperrider, K. (2013). The tangle of space and time inhuman cognition. *Trends in Cognitive Sciences*, 17, 220–229.
- Núñez, R. E., & Sweetser, E. (2006). With the future behind them: Convergent evidence from Aymara language and gesture in the crosslinguistic comparison of spatial construals of time. *Cognitive Sciences*, 30, 401–450.
- Onoe, H., Komori, M., Onoe, K., Takechi, H., Tsukada, H., & Watanabe, Y. (2001). Cortical networks recruited for time perception: A monkey positron emission tomography (PET) study. *Neuroimage*, 13, 37–45.
- Ouellet, M., Santiago, J., Funes, M. J., & Lupiáñez, J. (2010). Thinking about the future moves attention to the right. *Journal of Experimental Psychology: Human, Perception and Performance*, 36, 17–24.
- Ouellet, M., Santiago, J., Israeli, Z., & Gabay, S. (2009). Multimodal influences of orthographic directionality on the 'time is space' conceptual metaphor. In *Proceedings of the Annual Meeting of the Cognitive Science Society Journal*, 31 (pp. 1840–1845). https://escholarship.org/uc/item/6n995567
- Pitt, B., & Casasanto, D. (2020). The correlations in experience principle: How culture shapes concepts of time and number. *Journal of Experimental Psychology: General*, 149(6), 1048–1070.
- Posner, M. I. (1980). Orienting of attention. Quarterly Journal of Experimental Psychology, 32(1), 3-25.
- Price, M. C. (2009). What kind of mental images are spatial forms? Cognitive Processing, 10, 276-278.
- Price, M. C., & Mentzoni, R. A. (2008). Where is January? The month-SNARC effect in sequence-form synaesthetes. Cortex; A Journal Devoted to the Study of the Nervous System and Behavior, 44(7), 890–907.
- Ristic, J., Wright, A., & Kingstone, A. (2006). The number line effect reflects top-down control. *Psychonomic Bulletin & Review*, 13, 862–868.
- Ruiz Fernandéz, S., Lachmair, M., and Rahona, J. J. (2014). Human mental representation of time in the vertical space. In *Proceedings of the 6th international congress of medicine in space and extreme environments*. 6th International Congress of Medicine in Space and Extreme Environments (ICMS). Berlin.
- Santiago, J., Lupiáñez, J., Pérez, E., & Funes, M. J. (2007). Time (also) flies from left to right. Psychonomic Bulletin & Review, 14, 512–516.
- Schmitz, R., & Peigneux, P. (2011). Age-related changes in visual pseudoneglect. Brain and Cognition, 76(3), 382–389.
- Sell, A. J., & Kaschak, M. P. (2011). Processing time shifts affects the execution of motor responses. *Brain and Language*, 117(1), 39–44.
- Seymour, P. H. K. (1980). Internal representations of the months: An experimental analysis of spatial forms. Psychological Research, 42, 255–273.
- Teghil, A., Marc, I. B., & Boccia, M. (2021). Mental representation of autobiographical memories along the sagittal mental timeline: Evidence from spatiotemporal interference. *Psychonomic Bulletin & Review*, 28, 1327–1335.
- Torralbo, A., Santiago, J., & Lupiañez, J. (2006). Flexible conceptual projection of time onto spatial frames of reference. *Cognitive Science*, 30, 745–757.

- Tversky, B., Kugelmass, S., & Winter, A. (1991). Cross-cultural and developmental trends in graphic productions. *Cognitive Psychology*, 23, 515–557.
- Ulrich, R. (2012). With the past behind and the future ahead: Back-to-front representation of past and future sentences. *Memory & Cognition*, 40, 483–495.
- Vallesi, A., Arbula, S., & Bernardis, P. (2014). Functional dissociations in temporal preparation: Evidence from dual-task performance. *Cognition*, 130(2), 141–151.
- Vallesi, A., Binns, M. A., & Shallice, T. (2008). An effect of spatial-temporal association of response codes: Understanding the cognitive representations of time. *Cognition*, 107(2), 501–527.
- Vallesi, A., Weisblatt, Y., Semenza, C., & Shaki, S. (2014). Cultural modulations of space-time compatibility effects. *Psychonomic Bulletin & Review*, 21, 666–669.
- Vuilleumier, P., Ortigue, S., & Brugger, P. (2004). The number space and neglect. Cortex: A Journal Devoted to the Study of the Nervous System and Behavior, 40(2), 399–410.
- Walker, E., & Cooperrider, K. (2016). The continuity of metaphor: Evidence from temporal gestures. Cognitive Science, 40(2), 481–495.
- Walsh, V. (2003). A theory of magnitude: Common cortical metrics of time, space and quantity. Trends in Cognitive Sciences, 7(11), 483–488.
- Walsh, V. (2015). A theory of magnitude: The parts that sum to number. In R. C. Kadosh & A. Dowker (Eds.), Oxford library of psychology. The Oxford handbook of numerical cognition (pp. 552–565). Oxford University Press.
- Weger, U. W., & Pratt, J. (2008). Time flies like an arrow: Space-time compatibility effects suggest the use of a mental timeline. *Psychonomic Bulletin & Review*, 15(2), 426–430.
- Wilcox, R. R. (1987). New designs in analysis of variance. Annual Review of Psychology, 38, 29-60.
- Woodin, G., & Winter, B. (2018). Placing abstract concepts in space: Quantity, time and emotional valence. Frontiers in Psychology, 9, 2169.
- Zebian, S. (2005). Linkages between number concepts, spatial thinking, and directionality of writing: The SNARC effect and the reverse SNARC effect in English and Arabic monoliterates, biliterates, and il- literate Arabic speakers. *Journal of Cognition & Culture*, 5, 166–190.
- Zhao, T., He, X., Zhao, X., Huang, J., Zhang, W., Wu, S., & Chen, Q. (2018). The influence of time units on the flexibility of the spatial numerical association of response codes effect. *British Journal of Psychology*, 109 (2), 299–320.
- Zorzi, M., Priftis, K., Meneghello, F., Marenzi, R., & Umiltà, C. (2006). The spatial representation of numerical and non-numerical sequences: Evidence from neglect. *Neuropsychologia*, 44(7), 1061–1067.

Cite this article: Malyshevskaya, A., Gallo, F., Scheepers, C., Shtyrov, Y. & Myachykov, A. (2023). Mapping of individual time units in horizontal space *Language and Cognition* 15: 245–265. https://doi.org/10.1017/langcog.2022.35