January 1939

Vol. LIV. No. 1

The Journal of Laryngology and Otology

EDITED BY WALTER HOWARTH

> WITH THE ASSISTANCE OF W. M. MOLLISON

Contents

LARYNGOLOGY'S DEBT TO RESEARCH . . W. M. MOLLISON

FOREIGN BODIES IN THE AIR-PASSAGES, CAUSING UNILOBAR OBSTRUCTIVE EMPHYSEMA . .

P. G. GERLINGS

CLINICAL RECORD-

TUBERCULOSIS OF THE NASOLACHRYMAL DUCT

W. S. MCKENZIE

Societies' Proceedings-

Société de Laryngologie des Hôpitaux de Paris

ABSTRACTS-


The Ear The Nose and Sinuses The Pharynx The Larynx THE TRACHEA THE ŒSOPHAGUS MISCELLANEOUS

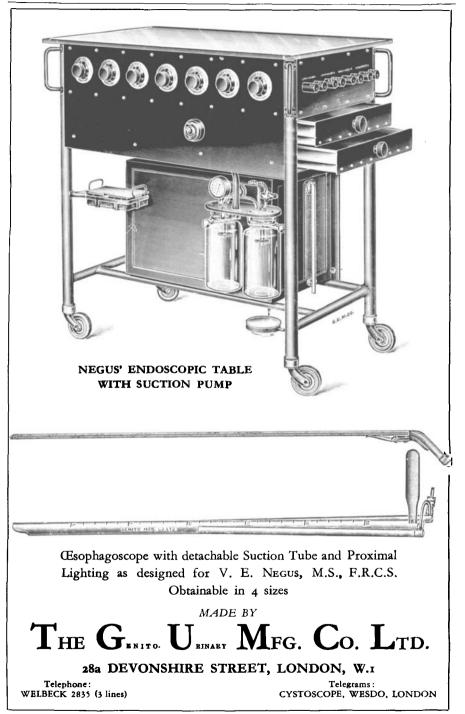
REVIEW OF BOOK

GENERAL NOTES

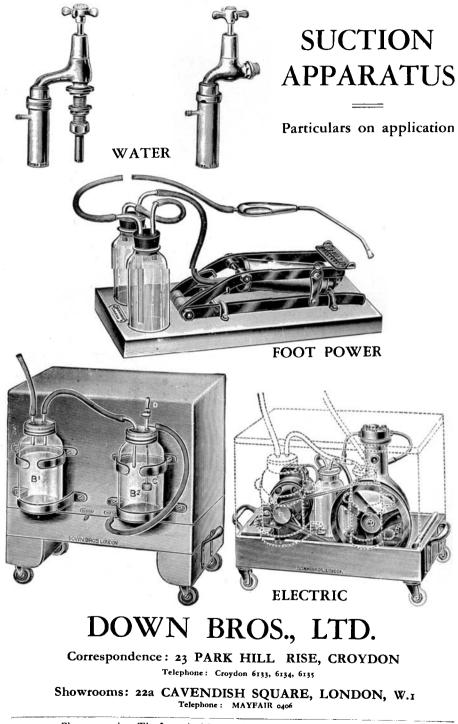
London Headley Brothers 109 Kingsway, W.C.2

Monthly 4/- net post free Annual Subscriptions 40/- net





Please mention The Journal of Laryngology when replying to advertisements



PRESCRIBE THE EASY EFFECTIVE METHOD

When spraying, the patient can hold his head in a natural position, yet the solution spreads throughout the nasal cavity, assuring thorough treatment. Effective dropper-application, on the other hand, requires a complicated posture technique which patients are apt to neglect in home treatment.



DROPPER ? ATOMIZER?

These illustrations, which are based on X-ray research, clearly demonstrate the advantages of the atomizer as compared with the dropper The AEROGRAPH Co., Ltd., 43, Holborn Viaduct, London, E.C.I Sole Distributors of DeVilbiss Products in the United Kingdom. Telephones : Holborn 1257 & 1258





For Advertisement space in this Journal apply to : HEADLEY BROTHERS, 109 Kingsway, London, W.C.2

Mail Your Order Now! PROBLEMS OF THE DEAF

By MAX A. GOLDSTEIN, M.D., F.A.C.S.

610 Pages- -273 Illustrations-Leather Bound

\$6.00 Postage prepaid

An unusual, authoritative and comprehensive volume of XIX chapters, covering every phase of work with the Deaf, Deafened and Speech Defective, by an otologist and teacher of 40 years' experience, including :


Chronological History of Deafness—Anatomy and Physiology—Mechanics of Speech—Speech Defects—Cerebral Localization—Hearing Tests—Methods of Instruction—The Acoustic Method—Training of Teachers—The Deaf Child—Hardof-Hearing Child—Physician and Deaf Child—Parent of Deaf Child—Deafened Adult—Hearing Aids—Schools for the Deaf—Quacks and Quackeries—Research.

Published by THE LARYNGOSCOPE PRESS4574 West Papin StreetST. LOUIS, MO.



Please mention The Journal of Laryngology when replying to advertisements

AN AMPLIVOX YOUR PATIENTS CAN WEAR





your possession.

- CRYSTAL MICROPHONE
- **STANDARD BATTERIES**
- WEIGHT ONLY 11 LBS.
- **AVAILABLE IN THREE DIFFERENT TONES**

The Model W Amplivox solves the problem of providing a high quality hearing aid with low upkeep costs offering extreme simplicity and reliability to those who want the smallest possible instrument. It will go into a gentleman's hip pocket or lady's hand-bag with ease. It can readily be adapted to the Amplivox inductor system for telephone or thearre listening and so provides the most complete hearing aid ever made. I shall be glad to send you descriptive literature if this is not already in your possession.

Governing Director.

v



Telephone: Welbeck 2591/2

29 St. Vincent Place, Glasgow, C.I. 62a Bold Street, Liverpool, I. Representatives in all principal countries overseas

Telephone: Central 3097. Telephone: Royal 4944.

The Journal of Laryngology and Otology

(Founded in 1887 by MORELL MACKENZIE and NORRIS WOLFENDEN)

EDITED BY WALTER HOWARTH

assisted by W. M. MOLLISON

1. Original Articles are accepted on the condition that they have not been published elsewhere.

2. Manuscripts should be typewritten, on one side only of the paper, and well spaced.

3. Galley proofs and engraver's proofs of illustrations are sent to the author. Corrections, which should be kept to a minimum, must be clearly marked and no additional matter added.

4. Orders for reprints should be sent when returning galley proofs, and for this purpose special forms are supplied, on which the price of the reprints is stated.

5. Authors of Original Communications on Oto-Laryngology in other Journals are invited to send a copy, or two reprints, to the *Journal of Laryngology*. If they are willing, at the same time, to submit their own abstract (in English, French, Italian, or German) it will be welcomed.

6. Editorial Communications may be addressed to THE EDITOR, Journal of Laryngology, c/o HEADLEY BROTHERS, 109 Kingsway, London, W.C.2.

7. The Annual Subscription commencing with the January issue is Two Pounds sterling, post free, and is payable in advance.

8. Single copies, both of the present and the previous series, are on sale at Four Shillings each.

9. All Subscriptions, advertising and business communications should be sent to the Publishers, HEADLEY BROTHERS, 109 Kingsway, London, W.C.2.

United States of America

Orders for this Journal may be sent either through a local bookseller, or to Messrs. G. E. STECHERT & Co., 31-33 East 10th Street, New York, or may be sent direct to the Publishers, HEADLEY BROTHERS, 109 Kingsway, London, W.C.2, England.

BINDING

Journal of Laryngology & Otology

Subscribers wishing to have their Journals bound can do so by sending them to the Publishers.

Volumes are strongly bound in whole dark blue buckram cases, with gold tops and gold lettering on spine. The cost of binding is 10s. per volume, including postage.

Missing parts can be supplied at 4s. each, or the whole volume, complete in the above binding, for 48s.

Publishers' cases can be supplied for 3s. 6d.

HEADLEY BROTHERS, 109 KINGSWAY, LONDON, W.C.2

BACK NUMBERS OF THE

Journal of Laryngology & Otology

Back numbers of most issues of this Journal can be obtained from the Publishers, HEADLEY BROTHERS, 109 Kingsway, London, W.C.2. The following, however, are out of print, and no stock is at present available :

ber.
ember.

If any subscribers have any of these copies which they do not need, it would be greatly appreciated if they would return them to the Publishers who will refund the full published price.

HEADLEY BROTHERS, 109 KINGSWAY, LONDON, W.C.2

CONTENTS

SOCIETIES' PROCEEDINGS— SOCIETIES' PROCEEDINGS— SABSTRACTS— The Ear	Libraro		Do Doon o		7 N.7 N.7.	lliaca (Tondon'	
OBSTRUCTIVE EMPHYSEMA. P. G. Gerlings (Amsterdam) CLINICAL RECORD— Tuberculosis of the Nasolachrymal Duct. W. S. McKenzie (London) SOCIETTIES' PROCEEDINGS— Société de Laryngologie des Hôpitaux de Paris SOCIETTIES' PROCEEDINGS— The Ear ABSTRACTS— The Ear The Ear . The March Predominance of the direction of provoked nystagmus, Edmund Barbey ; The acoustic reactions of Tullio mran. C. E. Benjannis; Sedimentation reaction in Ottis Media and its Complications. P. Frenckner; The Anatomical, Pathological and Clinical Relationship between Tumours and Inflammation in the Middle Far. Ant. Précechtêl ; Counter Rolling of the date to secretory Middle-ext Catarh. K. Lówy. The Nose and Sinuses . The Set and Diseases of the Antrum. Dr. Wilhelm Scholz ; Extreme bisfogurement resulting from Operation on Frontal Sinus, corrected with Grat approach to the Matold. W. Howarth and G. H. Bateman ; On Deafness of the Gratilage. Brian Poster. Discorers of Deglutition due to Paralysis of the Glosso-pharyngeal Nerve. Maurice Vernet. Discorers of Deglutition due to Paralysis of the Glosso-pharyngeal Nerve. Discorers due diverse. Die Caronal Unbergue Unbergue Set Set Set Set Set Set Set Set Set Se	LARYNGO	LOGY S DEBT	IO RESEAR	CH, W	. 141. 1410	Sinson (London) •
CLINICAL RECORD—I Tuberculosis of the Nasolachrymal Duct. W. S. McKenzie (London) SOCIETIES' PROCEEDINGS—I Société de Laryngologie des Hópitaux de Paris SOCIETIES' PROCEEDINGS—I Société de Laryngologie des Hópitaux de Paris ABSTRACTS—I The Ear The Material predominance of the direction of provoked nystagmus, Edmund Barbey; The acoustic reactions of Tullio in man. C. E. Benjamins; Sedimentation in the Middle Far. Ant. Précechtel; Counter Rolling of the Eyes and the position of the Utoliths in Man. Karl Grahe; The Endaral approach to the Mastoid, W. Howarth and G. H. Bateman; On Deafness of Rio Cartilage. Brian Foster. The Nose and Sinuses	Foreign	Bodies in	THE AIR-	Passag	ES, CA	USING	Unilob.	AR
Tuberculosis of the Nasolachrymal Duct. W. S. McKenzie (London) SOCIETIES' PROCEEDINGS— Société de Laryngologie des Hópitaux de Paris SOCIETIES' PROCEEDINGS— MESTRACTS— The Ear The Ear The Anatomical, Pathological and Clinical Relationship between Tumours and Inflammation in the Middle Far. Ant. Précentiel; Counter Rolling of the Eyes and the position of the Outlinis in Man. Karl Grahe; The Endaural approach to the Mastoid, W. Howarth and G. H. Bateman; On Deafness due to secretory Middle-ear Catarth. K. Lówy. The Nose and Sinuses . The Pharynx . The Pharynx . Disorders of Deglutition due to Paralysis of the Glosso-pharyngeal Nerve. Maurice Vernet. The Trachea . Acase of Amyloid Tumour of the Trachea and main Bronchi in a patient with multiple Peptic Ulcers. B. Falconer. MiscellLANEOUS . A simple method of opening Posterior Mediastinitis in certain cases. O. Voss. MiscellLANEOUS . A simple method of opening Posterior Mediastinities in certain cases. O. Voss. MiscellLANEOUS . Asimple method of opening Posterior Mediastinities in certain cases. O. Voss. MiscellLANEOUS . Miscell Antycola Chance Membrane of the Respiratory Trac in Bakera and Milense. Vladimir Hlav åč		Obstructive	EMPHYSE	ма. Р.	G. Ger	lings (Ai	msterda	m) 2
(London)	Clinical	Record-						
SOCIETIES' PROCEEDINGS— SOCIETIES' PROCEEDINGS— SOCIETIES' PROCEEDINGS— SABSTRACTS— The Ear The Ear The main array of the direction of provoked nystagmus, Edmund Barbey; The acoustic reactions of Tullio in man. C. E. Benjamins; Sedimentation reaction in Ottis Media and its Complications. P. Frenckner; The Anatomical, Pathological and Clinical Relationship between Tunnours and Infammation in the Middle Ear. Ant. Préceduel; Counter Rolling of the Eyes and the position of the Otoliths in Man. Karl Grahe; The Endaural approach to the Mastolid. W. Howarth and G. H. Bateman; On Deafness due to secretory Middle-ear Catarrh. K. Lowy. The Nose and Sinuses	Tub	perculosis of th	ne Nasolac	hrymal	Duct.	W. S.	McKenz	ie
Société de Laryngologie des Hópitaux de Paris	(Lo	ndon)	• •			•	•	•
ABSTRACTS The Ear	Societies	s' Proceeding						
The Ear The unilateral predominance of the direction of provoked nystagmus, Edminentation reaction in Otitis Media and its Complications. P. Frenckner; The Anatomical, Pathological and Clinical Relationship between Tunnus and the position of the Voluths in Man. Karl Grahe; The Endaura approach to the Mastoid, W. Howarth and G. H. Bateman; On Deafness due to secretory Middle-ear Catarrh. K. Lówy. The Nose and Sinuses . . The Pharynx . . The Pharynx . . The Larynx . . Marcine Hypertrophic Laryngitis in Children. H. Zischinsky; Relief of pain brigherentories. W. Catton-Cornwal; A Leech in the Trachea . Met Tachene . . . Marcine Vernet. . . . Marcine Softmanne Posterior Mediastinitis in certain cases. O. Vost. Brachene . . The Marynx The Larynx Marcine Hypertrophic Laryngitis in Children. H. Zischinsky; Relief of pain bruther and bruther and sinus contraction cases. O. Vost. Bruther and sinus contraction cases. O. Vost. Bruther and contractions. V. Catton-Cornwal; A Leech in the Trachea . Marcine Hypertrophic Laryngitis in Children. H. Zischinsky; Relief of pain bruther bruth	Soc	iété de Laryng	ologie des	Hôpita	ux de l	Paris	•	•
The unilateral predominance of the direction of provoked nystagmus, Edmund Barbey; The acoustic reactions of Tullio in man. C. E. Benjamins; Sedimentation reaction in Otilis Media and its Complications. P. Frenckner; The Anatomical, Pathological and Clinical Relationship between Tumours and Inflammation in the Middle Far. Ant. Précechtël; Counter Rolling of the Eyes and the position of the Otoliths in Man. Karl Grahe; The Endaural approach to the Mastoid, W. Howarth and G. H. Bateman; On Deafness due to secretory Middle-ear Catarrh. K. Lówy. The Nose and Sinuses	Abstraci	rs—-						
Byes and the position of the Ordina in Mail. Kail Chaile; The Endadral approach to the Mastoid. W. Howarth and G. H. Bateman; On Deafness due to secretory Middle-ear Catarrh. K. Löwy. The Nose and Sinuses	The							. :
The Teeth and Diseases of the Antrum. Dr. Wilhelm Scholz; Extreme Disfigurement resulting from Operation on Frontal Sinus, corrected with Graft of Rib Cartilage. Brian Foster. The Pharynx . Disorders of Deglutition due to Paralysis of the Glosso-pharyngeal Nerve. Maurice Vernet. The Larynx . Chronic Hypertrophic Laryngitis in Children. H. Zischinsky; Relief of pain in Laryngeal Tuberculosis. V. Catton-Cornwall; A Leech in the Trachea. Dr. O. Melikian. The Trachea . A case of Amyloid Tumour of the Trachea and main Bronchi in a patient with multiple Peptic Ulcers. B. Falconer. The Œsophagus . A simple method of opening Posterior Mediastinitis in certain cases. O. Voss. MISCELLANEOUS . Allergic Symptoms in the Mucous Membrane of the Respiratory Tract in Bakers and Müllers, Vladimir Hlaváček; Comparative Anatomical Studies of the Junction of Larynx and Resonant Tube. G. Kelemen. Review OF Book .		approach to the M	lastoid. W. H	Howarth as	nd G. H.	f provoked man. C. 1 lications. ip between Counter 1 1 Grahe; Bateman;	d nystagm E. Benjami P. Frenckn Tumours a Rolling of The Endau On Deafn	nus. ns; er; and the iral iess
Disfigurement resulting from Operation on Frontal Sinus, corrected with Graft of Rib Cartilage. Brian Foster. The Pharynx .	The	Nose and Si	nuses	•	•		•	•
Disorders of Deglutition due to Paralysis of the Glosso-pharyngeal Nerve. Maurice Vernet. The Larynx Chronic Hypertrophic Laryngitis in Children. H. Zischinsky; Relief of pain in Laryngeal Tuberculosis. V. Catton-Cornwall; A Leech in the Trachea. Dr. O. Melikian. The Trachea . A case of Amyloid Tumour of the Trachea and main Bronchi in a patient with multiple Peptic Ulcers. B. Falconer. The Œsophagus . A simple method of opening Posterior Mediastinitis in certain cases. O. Voss. MISCELLANEOUS . Allergic Symptoms in the Mucous Membrane of the Respiratory Tract in Bakers and Millers. Vladimir Hlavåček; Comparative Anatomical Studies of the Junction of Larynx and Resonant Tube. G. Kelemen. REVIEW OF BOOK .		Disfigurement result	iting from Ope	e Antrum ration on	. Dr. W Frontal Si	ilhelm Scl nus, correc	olz; Extra ted with G	eme raft
Maurice Vernet. The Larynx Chronic Hypertrophic Laryngitis in Children. H. Zischinsky; Relief of pain in Laryngeal Tuberculosis. V. Catton-Cornwall; A Leech in the Trachea. Dr. O. Melikian. The Trachea A case of Amyloid Tumour of the Trachea and main Bronchi in a patient with multiple Peptic Ulcers. B. Falconer. The Œsophagus A simple method of opening Posterior Mediastinitis in certain cases. O. Voss. MISCELLANEOUS Allergic Symptoms in the Mucous Membrane of the Respiratory Tract in Bakers and Millers. Vladimir Hlavåček; Comparative Anatomical Studies of the Junction of Larynx and Resonant Tube. G. Kelemen. REVIEW OF BOOK .	The	Pharynx		•			•	
Chronic Hypertrophic Laryngitis in Children. H. Zischinsky; Relief of pain in Laryngeal Tuberculosis. V. Catton-Cornwall; A Leech in the Trachea. Dr. O. Melikian. The Trachea . A case of Amyloid Tumour of the Trachea and main Bronchi in a patient with multiple Peptic Ulcers. B. Falconer. The Œsophagus . A simple method of opening Posterior Mediastinitis in certain cases. O. Voss. MISCELLANEOUS . Allergic Symptoms in the Mucous Membrane of the Respiratory Tract in Bakers and Millers. Vladimir Hlavåček; Comparative Anatomical Studies of the Junction of Larynx and Resonant Tube. G. Kelemen. REVIEW OF BOOK .			utition due to	Paralysis	of the (losso-phar	yngeal Ne	rve.
in Laryngeal Tuberculosis. V. Catton-Cornwall; A Leech in the Trachea. Dr. O. Melikian. The Trachea	The	Larynx		•				
A case of Amyloid Tumour of the Trachea and main Bronchi in a patient with multiple Peptic Ulcers. B. Falconer. The Œsophagus		in Laryngeal Tube	hic Laryngitis erculosis. V.	in Childre Catton-Coi	n. H. Zis mwall; A	schinsky ; Leech in	Relief of p the Track	bain nea.
multiple Peptic Ulcers. B. Falconer. The Œsophagus A simple method of opening Posterior Mediastinitis in certain cases. O. Voss. MISCELLANEOUS Allergic Symptoms in the Mucous Membrane of the Respiratory Tract in Bakers and Millers. Vladimir Hlaváček; Comparative Anatomical Studies of the Junction of Larynx and Resonant Tube. G. Kelemen. REVIEW OF BOOK .	The	Trachea						. :
A simple method of opening Posterior Mediastinitis in certain cases. O. Voss. MISCELLANEOUS		A case of Amyloid multiple Peptic Ulo	Tumour of the ers. B. Falco	e Trachea : oner.	and main l	Bronchi in	a patient w	vith
MISCELLANEOUS Allergic Symptoms in the Mucous Membrane of the Respiratory Tract in Bakers and Millers. Vladimir Hlaváček; Comparative Anatomical Studies of the Junction of Larynx and Resonant Tube. G. Kelemen. REVIEW OF BOOK	The	Œsophagus					•	
Allergic Symptoms in the Mucous Membrane of the Respiratory Tract in Bakers and Millers. Vladimir Hlaváček; Comparative Anatomical Studies of the Junction of Larynx and Resonant Tube. G. Kelemen. REVIEW OF BOOK		A simple method o	f opening Post	erior Media	astinitis in	certain cas	ses. O. Vo	ss.
Allergic Symptoms in the Mucous Membrane of the Respiratory Tract in Bakers and Millers, Vladimir Hlavåček; Comparative Anatomical Studies of the Junction of Larynx and Resonant Tube. G. Kelemen. REVIEW OF BOOK	MIS	CELLANEOUS						
		Allergic Symptoms and Millers. Vlad Junction of Laryns	in the Mucous imir Hlaváčel and Resonan	Membrane (; Compa t Tube. C	of the Res rative An G. Kelemer	spiratory T atomical S 1.	ract in Bak studies of	the
General Notes	Review of	оғ Воок	•		•	•	•	• 5
	GENERAL	NOTES .					_	. 6