### The effect of walnut consumption on cardiometabolic profiles of individuals with abnormal glucose homoeostasis: a systematic review and meta-analysis of clinical trials

### Hanieh Malmir<sup>1,2</sup>, Bagher Larijani<sup>3</sup> and Ahmad Esmaillzadeh<sup>2,4,5</sup>\*

<sup>1</sup>Students' Scientific Research Center, Tehran University of Medical Sciences, Tehran, Iran

<sup>2</sup>Department of Community Nutrition, School of Nutritional Sciences and Dietetics, Tehran University of Medical Sciences, Tehran, Iran

<sup>3</sup>Endocrinology and Metabolism Research Center, Endocrinology and Metabolism Clinical Sciences Institute, Tehran University of Medical Sciences, Tehran, Iran

<sup>4</sup>Obesity and Eating Habits Research Center, Endocrinology and Metabolism Molecular Cellular Sciences Institute, Tehran University of Medical Sciences, Tehran, Iran

<sup>5</sup>Food Security Research Center, Department of Community Nutrition, Isfaban University of Medical Sciences, Isfaban, Iran

(Submitted 4 April 2021 – Final revision received 4 August 2021 – Accepted 16 September 2021 – First published online 2 November 2021)

### Abstract

Findings on the effect of walnut consumption on cardiometabolic profiles in individuals with abnormal glucose homoeostasis are conflicting. We summarised earlier data in this regard. A systematic literature search of relevant reports published in Medline/PubMed, ISI web of Science, EMBASE, SCOPUS and Google Scholar up to October 2020 was conducted. Randomised trials that enrolled individuals with abnormal glucose homoeostasis in which the main intervention was walnut consumption were included. Abnormal glucose homoeostasis was defined as a spectrum of impaired glucose tolerance or pre-diabetic status that is associated with insulin resistance. Twelve studies were included in systematic review and eight in meta-analysis. No significant effect of walnut consumption on anthropometric measures, including weighted mean difference (WMD: -0.13; 95 % CI -0.64, 0.39 kg), BMI (-0.08; 95 % CI -0.47, 0.32 kg/m<sup>2</sup>) and waist circumference (0.01; 95 % CI -0.50, 0.52 cm) was observed. Although walnut intake did not influence on lipid profiles (including TAG, total- and HDL-cholesterol levels), individuals in the intervention group tended to have lower levels of LDL-cholesterol than those in the control group (-0.10; 95 % CI -0.20, 0.01 mmol/l; P = 0.06). Other cardiometabolic factors including markers of glycaemic control (fasting blood glucose and HbA1C levels), blood pressure and stimulus-adjusted response measure (a parameter of endothelial function) were not significantly affected. However, walnut consumption resulted in a significant increase in flow-mediated dilation (FMD) (0.93 %; 95 % CI -0.16, 1.71 %). Summarising earlier evidence, we found that walnut consumption might influence FMD and LDL-cholesterol levels in individuals with abnormal glucose homoeostasis. It did not affect other cardiometabolic profiles in these individuals.

### Key words: Walnut: Anthropometric measurements: Lipid profiles: Glycaemic control: Blood pressure: Endothelial function

Diabetes, a major public health problem, is affecting 422 million people based on reports of the WHO<sup>(1)</sup>. Global Burden of Disease 2050 identified that total diabetes prevalence (diagnosed and undiagnosed cases) is projected to increase from 14% in 2010 to 21% of the US adult<sup>(2)</sup>. The greatest increase in rates will be seen in low- and middle-income countries, where more than 80% of diabetic deaths occur<sup>(3)</sup>. Diabetes is associated with significant disability, increased dependency, reduced

quality of life and increased economic burden to healthcare  $system^{(4,5)}$ .

Weight loss, regular physical activity and several dietary strategies have been described for better management of diabetes<sup>(6,7)</sup>. Walnut is a nutrient-dense low glycaemic index food, rich in nutrients, minerals, antioxidants and vitamins. They contain relatively large amounts of monounsaturated fatty acid (MUFA) and PUFA, particularly  $\alpha$ -linolenic acid and linoleic

\* Corresponding author: Ahmad Esmaillzadeh, email a.esmaillzadeh@sina.tums.ac.ir

Abbreviations FMD, flow-mediated dilation; MUFA, mono-unsaturated fatty acid; SARM, stimulus-adjusted response measure; WC, waist circumference; WMD, weighted mean difference.

https://doi.org/10.1017/S0007114521004414 Published online by Cambridge University Press

### H. Malmir et al.

acid<sup>(8,9)</sup>. Diets rich in MUFA and PUFA have favourable effects on cardiometabolic health<sup>(10)</sup>. Earlier studies have shown that consumption of these fatty acids resulted in weight loss, reduced belly fat, reduced cholesterol levels and reduced risk of heart disease and stroke<sup>(11-15)</sup>. Previous meta-analyses were designed for different purposes, health status, cardiometabolic parameters and even different kind of nuts<sup>(11-15)</sup>. In addition, walnut is a satiating food with the potential to reduce energetic intake and weight control, through which they might help controlling diabetes<sup>(16)</sup>. Although some studies have reported the beneficial effects of walnut consumption on cardiometabolic profiles in diabetes, the findings in this regard are conflicting. Katz et al. reported no improvement in glycaemic control of forty-six pre-diabetic people following daily intake of 56 g walnut for 2 months<sup>(11)</sup>. In a randomised crossover controlled trial, Ma et al. did not find any significant effects of daily walnut consumption for 2 months on cardiometabolic profiles of diabetic subjects<sup>(17)</sup>. Despite these contradictions, we are not aware of any earlier study that summarised findings from previous publications in patient with abnormal glucose homoeostasis. This study was, therefore, performed to comprehensively review previous clinical trials about the effects of walnut consumption on cardiometabolic profiles of individuals with abnormal glucose homoeostasis to summarise earlier findings through a meta-analysis.

### Materials and methods

This systematic review and meta-analysis was performed based on the Preferred Reporting Items for Systematic Reviews and Meta-analysis guideline and submitted in PROSPERO (CRD42019121890).

### Search strategy

Previous studies on the effect of walnut consumption on cardiometabolic profiles in individuals with abnormal glucose homoeostasis were selected through searching in Medline/ PubMed, ISI web of Science, EMBASE, SCOPUS and Google Scholar prior to October 2020. We used the following keywords in our search: (walnut OR nut OR juglans OR pecan OR carya) AND ('diabetes mellitus' OR diabetes OR pre-diabetes OR diabetic OR 'abnormal glucose homeostasis' OR 'abnormal glucose tolerance' OR 'glucose tolerance' OR 'glucose homeostasis' OR 'glucose intolerance' OR hyperglycemia OR 'glycemic control' OR 'insulin resistance' OR 'blood glucose' OR 'blood sugar' OR 'fasting blood glucose' OR 'fasting plasma glucose' OR 'body weight' OR overweight OR obesity OR 'body mass index' OR BMI OR 'abdominal obesity' OR 'morbid obesity' OR 'Waist Circumference' OR 'Waist-Hip Ratio' OR 'Body Fat Distribution' OR 'LDL cholesterol' OR LDL OR 'HDL cholesterol' OR HDL OR 'VLDL cholesterol' OR VLDL OR triglyceride OR TG OR 'total cholesterol' OR cholesterol OR hyperlipidemia OR 'abnormal lipid profile' OR 'lipid profile' OR 'blood pressure' OR hypertension OR 'abnormal blood pressure' OR 'high blood pressure' OR 'endothelial function' OR endothelium OR 'abnormal endothelial function' OR 'endothelial dysfunction'). In PubMed, keywords were searched through (tiab) and (MeSH) tags. No limitation was applied during the search. The reference lists of retrieved papers were also examined to avoid missing any published data.

### Inclusion criteria

Two investigators independently selected the articles through the mentioned search strategy. Publications that fulfilled the following criteria were eligible for inclusion: (1) randomised trials that enrolled individuals with abnormal glucose homoeostasis; (2) studies in which the main intervention was consumption of walnuts and (3) trials that reported the required effect sizes for performing meta-analysis. Abnormal glucose homoeostasis was defined as a spectrum of impaired glucose tolerance or pre-diabetic status (individuals with the metabolic syndrome or polycystic ovary syndrome or obesity with fasting glucose level between 110 and 125 mg/dl) that is associated with insulin resistance as well as diagnosed type II diabetes mellitus (fasting glucose higher than 126 mg/dl or the use of orally administered antihyperglycaemic agents); (4) cardiometabolic indices such as weight, BMI, waist circumference (WC), TAG, total cholesterol, LDL-cholesterol, HDL-cholesterol, fasting blood glucose, HbA1C, systolic blood pressure, diastolic blood pressure, flow-mediated dilation (FMD) and stimulus-adjusted response measure (SARM) were considered.

### Exclusion criteria

We excluded letters, comments, reviews, meta-analyses, ecological and animal studies. In total, 5207 articles were found in our initial search. After screening, 5055 studies were excluded on the basis of title and abstract. We further excluded 140 papers because of the following reasons: (1) those that examined the effect of walnut consumption in healthy or hyperlipidaemic subjects (n 35); (2) publications in which no effect sizes were reported (n 5); (3) those that examined the effect of total dietary patterns or Mediterranean dietary pattern rather than walnut consumption alone  $(n \ 15)$ ; (4) studies that examined intakes of mixed nuts rather than walnuts (n 19); (5) documents that assessed the effects of walnut oil or walnut leaf extract consumption  $(n \ 18)$  and (6) those that had observational design (cohort, case-control or cross-sectional design) (n 48). After these exclusions, fourteen papers remained for the current systematic review.

However, as publications by Schutte *et al.* (2006) and Mukuddem-petersen (2007) had reported findings of the same study, we only included the latter study in our analysis. This was the case for most variables of interest, but for BMI and WC, Mukuddem-petersen (2007) did not report any findings, while Schutte *et al.* (2006) had reported. Therefore, we extracted data for BMI and WC from the study of Schutte *et al.* (2006). In addition, the study of Tapsell *et al.* (2004) and Tapsell *et al.* (2009) had been done on the same participants. Therefore, we excluded the document published in 2004 and included the one published in 2009. Again, BMI was only reported in Tapsell *et al.* (2004) and not in Tapsell *et al.* (2009). Therefore, with regard to BMI, we used data from Tapsell *et al.* (2004). The study of Kalgoanker *et al.* (2011) had no control group and we excluded this publication from the meta-analysis.




Fig. 1. The flow diagram of study selection.

The duration of intervention in the study of Brennan *et al.* (2010) was only 4 d. Therefore, we excluded this study from the metaanalysis due to its very short intervention as well as very different design from other publications. After these exclusions, eight papers remained for the current meta-analysis (Fig. 1).

### Data extraction

For each eligible study, the following information was extracted: first author, year of publication, study design, country, age range, sex, sample size (number of participants in each group), participants' health status, type of intervention, duration of intervention, the dose of walnut intake in intervention group, assessment of compliance, outcome variables and their assessment method, mean change and standard deviation of the cardiometabolic factors in intervention and control groups and covariates adjusted for.

### Quality assessment

The Cochrane Collaboration Risk of Bias tool was used to assess the quality of all relevant randomised controlled trials based on the following domains: random sequence generation, allocation concealment, blinding of participants and outcome assessment, incomplete outcome data, selective outcome reporting and other sources of bias.

### Statistical methods

Mean differences and sp of anthropometric measures as well as cardiometabolic parameters, comparing walnut consumption with control diets, were used to calculate the overall effect sizes. When mean differences and sD were not reported, we calculated them by considering changes in each parameter throughout the study. Some studies reported mean differences and 95% CI. We converted 95% CI to sp using relevant formulas. In addition, weight, fasting blood glucose concentrations and levels of lipid profiles were reported in different units across the studies. We converted them to the same units. The overall effect size was calculated using a random effects model, which takes between-study variation into account. Cochran's Q test and  $I^2$  statistic were used to assess between-study heterogeneity. In addition, we used subgroup analysis to detect probable sources of heterogeneity with the use of a fixed effects model. Subgroup analysis was performed based on participants' conditions (the metabolic syndrome v. type II diabetes), type of dietary intervention (restricted diets v. ad libitum diet), duration of intervention (more than 6 months v. less than 6 months), location (USA v. others) and dosage of intervention (more than 56 g v. less than 56 g). Restricted diet was defined as a diet limited in energy or fat. Sensitivity analysis was used to explore the extent to which inferences might depend on a particular study or group of studies. Publication bias was examined by visual inspection of funnel plots and the application of Egger's and Begg's tests. All statistical analyses were conducted using Stata, version 14.2 (StataCorp). *P* values < 0.05 were considered significant.

#### Results

### Findings of systematic review

Characteristics of twelve studies on the effect of walnut consumption on cardiometabolic profiles in individuals with abnormal glucose homoeostasis are presented in Table 1. These studies were published between 2004 and 2017. Nine publications were reported from American countries<sup>(11,12,14–20)</sup>, two from South Africa<sup>(21,22)</sup> and the other one from China<sup>(23)</sup>. Age of participants was between 20 and 75 years. All studies were done on both sexes, except for one study that considered only women<sup>(18)</sup>. Sample sizes varied from eleven to ninety-four in the intervention group and twelve to ninety-five in the control group. In six studies, participants had the metabolic syndrome<sup>(11,16,19,21-23)</sup>, four were done on type II diabetics<sup>(14,15,17,20)</sup>, one on women with polycystic ovary syndrome<sup>(18)</sup> and the other one on obese people<sup>(12)</sup>. Duration of intervention was varied from 4 d to 12 months. Two studies had only recommended daily walnut consumption without any dietary recommendations<sup>(18,20)</sup>, while other studies had dietary recommendation with amount of walnut intervention. The amount of walnut varied from 26 to 108 g/d across studies. Nine of previous publications reported data of HDL-cholesterol and TAG, eight about weight, fasting blood glucose, LDLcholesterol and total cholesterol, six about BMI, HbA1C and blood pressure, five about WC, four about SARM and three about percentage of body fat and FMD. Findings of nine of previous articles in different parameters were significant. Almost all included studies had high quality levels based on used the Cochrane Collaboration Risk of Bias tool. Details of publications' findings are reported in Table 1.



### Table 1. Characteristics of studies included in the systematic review

Authors (year)	RCT design	Country	Age	Sex	Sample size (control/interven- tion/third group)	Participants	Duration	Intervention	Dosage	Control	Dosage	Presented data	Intervention Findings (endpoint v. baseline OR MD ± sp)	Control findings (endpoint v. base line OR MD ± sp)
äpsell (2004)	Randomised controlled parallel design	USA	54 ± 8·7, 35–75	F/M	58 (21/17/20) Control: low fat diet Intervention: low fat + 30 g walnut Third group: low fat + exchange list	Type 2 diabetes	6 months	Low fat diet (8368 kj (2000 kcal)/ 30 % fat) + walnut Diet history+3-d food record	30 g	Low fat diet&&&&		Weight (kg)	86-33 ± 13-07 v. 87-61 ± 12-83	82-27 ± 1-67 v. 81-87 ± 11-19
												BMI (kg/m <sup>2</sup> )	$30.26 \pm 3.84 v.$	$29.42 \pm 2.80$ v.
												Percentage body	30·72 ± 3·85 34·00 ± 8·97 v.	29·22 ± 2·60 32·39 ± 8·21 v.
												fat (%)	$34{\cdot}48\pm9{\cdot}12$	$31{\cdot}23\pm8{\cdot}05$
												HBA1C (%)	6.89 ± 0.82 v. 6.94 ± 1.22	6·75 ± 0·88 v. 6·56 ± 0·80
												TC (mmol/l)	$4.02 \pm 0.77$ v.	4.90 ± 1.08 v.
												LDL (mmol/l)	4·11 ± 0·81 1·95 ± 0·75 v.	4·79 ± 0·82 2·69 ± 1·49 v.
													2.17 ± 1.31	2.09 ± 1.49 V. 2.70 ± 1.56
												HDL (mmol/l)	1.30 ± 0.62 v.	1.25 ± 0.27 v. 1.11 ± 0.22
												TAG (mmol/l)	1.10 ± 0.24 1.70 ± 0.68 v.	$1.11 \pm 0.22$ $2.13 \pm 0.71 v.$
	<b>D</b>	0	45 . 40 . 04 . 05		00 (01/00/01) 0	<b>T</b> 1	0	00.01	00, 100,	Dist		<b>WO</b> ()	1.90 ± 0.74	2·18 ± 0·82
contr	Randomised controlled parallel design	South Africa	45±10, 21–65	F/M	62 (21/20/21) Control: diet Intervention: diet + walnut Third group: diet + unsalted cashews	The metabolic syndrome (The ATP III criteria) &&&&	8 weeks	20 % energy walnut FFQ	63–108 g	Diet	-	WC (cm)	$-0.70 \pm 1.71$	$-0.60\pm0.44$
												BMI (kg/m <sup>2</sup> )	$-0.20 \pm 0.11$	-0·10 ± 0·11
												HDL (mmol/l) TAG (mmol/l)	$-0.03 \pm 0.02$ $-0.05 \pm 0.0$	$0.07 \pm 0.02$ $0.15 \pm 0.12$
												FBG (mmol/l) Blood pressure (mmHg)	$0.2 \pm 0.64$ S:-1.8 ± 2.14	$-0.29 \pm 0.42 \\ 1.8 \pm 2.09$
petersen contr (2007) paral	Randomised controlled parallel design	South Africa	45 ± 10, 21–65	F/M	64 (22/21/21) Control: diet Intervention: diet + walnut. Third group: diet + unsatted cashews	The metabolic syndrome (the ATP III criteria)	8 weeks	20 % energy Walnut FFQ	63–108 g	Diet	-	Weight (Kg)	D:0.8 ± 1.82 -0.22 (-0.87,0.44)	$0.5 \pm 0.66$ -0.51 ± -1.19,0.1
	ucsign				6051045							FBG (mmol/l)	0.40 (-0.60, 0.70)	$-0.75 \pm -1.40,0.8$
												TC (mmol/l) HDL (mmol/l)	-0.03 (-0.30,0.37) -0.03 (-0.10,0.04)	0.07 ± -0.06, 0.6 0.06 ± 0, 0.11
												LDL (mmol/l)	0.18 (-0.21, 0.50)	0.19 ± -0.11,0.46
												TAG (mmol/l) Blood pressure (mmHg)	-0.04 (-0.35,0.27) S:2.21 (-1.74,6.16)	0.11 ± -0.16,0.38 1.74 ± -2.45, 5.93
												( 3)	D:1-21 (-2-39,	$0.48 \pm -3.11, 4.02$
upsell (2009)	Randomised controlled parallel	USA	54±8·7, 35–75	F/M	35 (17/18) Control: low fat diet Intervention: low fat diet + walnut	Type 2 diabetes	12 months	Low fat diet (8367 kj (2000 kcal)/	30 g	Low fat diet	-	Weight (Kg)	4·81) 92·0 ± 17·1 <i>v</i> . 94·3 ± 18·1	92-3 ± 13-8 <i>v</i> . 93-9 ± 14-7
	design							30 % fat) + walnu- t&&&&&e- &&&Diet history+3-d food record						
												Percentage body	$42{\cdot}3\pm9{\cdot}3$	$38{\cdot}0\pm5{\cdot}8~v.$
												fat (%) FBG (mmol/l)	v.43·0 ± 9·0 8·9 ± 2·8 v.	38·1 ± 6·4 7·6 ± 2·1 <i>v</i> .
													$8{\cdot}8\pm 2{\cdot}4$	$8{\cdot}4\pm 2{\cdot}6$
												HBA1C (%)	7·1 ± 1·5 v.	6·7 ± 1·5 v.

# H. Malmir et al.

https://doi.org/10.1017/50007114521004414 Published online by Cambridge University Press

Nutrition
of
Journal
British
ž

Table 1. (Continued)

Authors (year) RCT design	n Country	/ Age	Sex tic Sex	Sample size (control/interven- tion/third group)	Participants	Duration	Intervention	Dosage	Control	Dosage	Presented data	rindings (endpoint v. baseline OR MD ± sb)	(endpoint v. base- line OR MD ± sp)
											TC (mmol/l)	4.9±0.8 v.	4.6±1.0 v.
											LDL (mmol/l)	5:0 ± 0.7 2:4 ± 0.6 v.	4.9±0.9 2.5±0.8 v.
											HDL (mmol/l)	2·/±0·5 ( <i>n</i> 16) 1·5±0·4 v.	2:6 ± 0:9 ( <i>n</i> 16) 1:4 ± 0:4 <i>v</i> .
											TAG (mmol/l)	1.4±0.4 2.1±1.3 v.	1.3±0.5 1.8±0.7 v.
Brennan (2010) Randomised double blind crossover	ed USA blind er	58.0±2.5, 40- 75	- FM 15	μ	The metabolic syndro- me&&&&(the ATP III criteria)	4 d	lsoenergetic diet + walnut	48 g	Isoenergetic diet+ placebo	I	Glucose (mg/dl)	2:0 ± 1:0 97:79 ± 3:08 v. 97:43 ± 3:85	2.0±0.9 97.43±3.851 v. 101.64±3.74
Randomised controlled single-blind crossover (washout time: 8	ed USA Viind er ut	30-75	5 FM	21 (12/12) (11/12) Control: ad Ibbitum diet Intervention: ad Ibbitum diet + wainut	Type 2 diabetes	8 weeks	Ad libitum diet + walinut 3-d food record	50 0	Ad libitum diet	I	Weight (kg)	0.1±3.2	0.7±2.2
											BMI (kg/m²)	-0.0 ± 1.4	$0.3 \pm 0.9$
											Blood pressure	-0:0 ± 0:1 S: 4:0 ± 9:2	0-3 ± 4-1 S: −4-9 ± 11-7
											(GHMM)	D: 1.6 ± 4.6	D: -2·5 ± 6·4
											FBG (mg/dl)	$10.0 \pm 20.5$	2.9±21.5
											HBA1C (%) TC (mg/dl)	$-0.0 \pm 0.3$ $-9.7 \pm 14.5$	$-0.0 \pm 0.3$ $-4.5 \pm 23.0$
											LDL (mg/dl)	-7.7 ± 10.0	-7.8±20.6
											TAG (mg/dl)	-0.0 ± 0.0 -1.9 ± 48.3	1-0±7-2 8-2±43-4
											FMD (%)	2:2 ± 1:7	1.2±1.6
Bandomised	China	48.4 + 8.1	EMI 25	283 (05/04/04) Control: healthy	The metabolic	12 weeks	Healthy lifestyle	30.0	Healthy lifestyle coun-		SAHM (%) Weicht (ka)	0.01 ± 0.05	0:04 ± 0:14 0.82 (_1.110.52)
controlled trial		- 0 1 2 2 2 2		out (2003-9-9-9-) Control. Installing lifestyle counselling Intervention: healthy lifestyle counselling + walnut Third group: healthy lifestyle counselling - flaveed	ATP III criteria)	2000 21	rreating messyle counselling + walnut FFQ + 3-d food record	5 5 9		I		-0.65) -0.65)	
											WC (cm)	-1.16 (-1.72,-0.61)	-1.23 (-1.82,-0.63)
											HbA1C (%) Blood pressure (mmHa)		0:06 (-0:11, 0:21) -7.0 (-9.5, -4.5)
											10- · · · · · ·	D:-4.2(-5.7, -2.7)	-4.4 (-5.83.1)
											Glucose (mmol/l)	-0.40 (-0.61,	-0.44 (-0.67,
											TC (mmol/l)	-0.35 (-0.50)	-0.21) -0.47 (-0.73
												-0.10)	-0.20)
											LDL (mmol/l)	-0.27 (-0.47,-	-0.37 (-0.59,
											HDL (mmol/l)	0.08) -0.09 (-0.15,-0.03)	-0.15 (-0.19,
													-0.05)
Randomised	ASU be	20-45	ю ц	31 (17/14) Control: almond	PCOS	6 weeks	Walnut	36 g	Almond	46 g	TAG (mmol/l) Weight (kg)	-0.07 (-0.52, 0.36) -0.4 ± 0.4	-0.04 (-0.50, 0.33) $-0.4 \pm 0.5$
parallel design				Intervention: walnut									
											BMI (kg/m²) Glucose (mmol/l)		$0.3 \pm 0.6$ -0.12 ± 0.09
											HbA1C (%)	$-0.20 \pm 0.05$	$-0.06 \pm 0.04$
											TAG (mmol/l)		$0.05 \pm 0.07$
											TC (mmol/l) LDL (mmol/l)	-0.27 ± 0.13 -0.24 ± 0.11	$-0.42 \pm 0.26$ $-0.38 \pm 0.21$
													10-000

## **N**<sup>\*</sup> British Journal of Nutrition

uthors (year)	RCT design	Country	Age	Sex	Sample size (control/interven- tion/third group)	Participants	Duration	Intervention	Dosage	Control	Dosage	Presented data	Intervention Findings (endpoint v. baseline OR MD ± sp)	Control finding (endpoint v. bas line OR MD ± s
(atz (2012)	Randomised controlled single-blind crossover (washout time: 4 weeks)	USA	30–75	F/M	40 (18/22) Control: <i>ad libitum</i> diet Intervention: <i>ad libitum</i> diet + walnut	The metabolic syndrome (the ATP III criteria)	8 weeks	Ad libitum diet + walnut	56 g	<i>Ad Libitum</i> diet	_	Weight (lb)	0-4 ± 3-7	-2·0 ± 5·4
												BMI (kg/m <sup>2</sup> ) WC (cm) Blood pressure (mmHg)	$0.1 \pm 0.6$ -0.7 ± 3.7 S:-2.6 ± 11.0	$-0.3 \pm 0.8$ $-0.3 \pm 2.4$ $1.2 \pm 10.7$
												FBG (mg/dl)	D:-3.6 ± 18.8 -0.2 ± 8.8	$-0.6 \pm 7.7$ $-1.5 \pm 6.8$
														-1.5±6.8 0.3±21.6
												TC (mg/dl) LDL (mg/dl)	$-0.5 \pm 23.2$ $0.4 \pm 22.9$	$-0.4 \pm 20.0$
												HDL (mg/dl)	$-0.1 \pm 6.5$	$-0.4 \pm 20.0$ $-0.2 \pm 6.2$
												TAG (mg/dl)	$-4.5 \pm 42.0$	$-0.2 \pm 0.2$ $4.3 \pm 44.9$
												FMD (%)	1.4 ± 2.4	0.3 ± 1.5
												SARM	0.02 ± 0.06	0.00 ± 0.03
Jousse (2015) Ra	Randomised	USA	+30,	F/M	26	Type 2 diabetes	12 weeks	Walnut	26 g	-	-	Reactive hyper-	$0.73 \pm 0.07$ v.	0.63 ± 0.07
(2010)	controlled trial		64·8 ± 11·6		20		12 10010	- Canad	20 g			emia index	$0.64 \pm 0.13$	0.44 ± 0.1
	Randomised controlled modified Latin square parallel	USA	25–75	F/M	52 (26/26) Control: energy- adjusted diet Intervention: energy-adjusted diet + walnut	The metabolic syndrome (the ATP III criteria) pre-diabetes	6 months	Energy-adjusted diet + walnut	56 g	Energy-adjusted diet without walnut	-	BMI (kg/m²)	-0·14±2·23	-0·33 ± 2·2
	parallel											WC (cm)	$-2.40 \pm 4.67$	$-3.30 \pm 4.8$
												FBG (mg/dl)	-1.75 ± 7.29	$-0.33 \pm 5.4$
												Percentage body fat (%)	0·76 ± 3·88	$0.95 \pm 4.48$
												HBA1C (%)	$0.05 \pm 0.14$	0.06 ± 0.14
												TC (mg/dl)	$-16.04 \pm 27.34$	-9·42 ± 19·8
												LDL (mg/dl)	$-14.52 \pm 24.11$	-9·79 ± 15·8
												HDL (mg/dl)	$-1.33\pm7.95$	$-0.12 \pm 8.3$
												TAG (mg/dl)	$-1{\cdot}15\pm34{\cdot}34$	2·44 ± 39·6
												Blood pressure (mmHg)	D: 0.46 ± 6.42	0.60 ± 7.36
													S:-0.46 ± 11.20	2.38 ± 13.3
												SARM FMD (%)	$0.07 \pm 0.26$ $1.94 \pm 3.76$	0·05 ± 0·17 1·54 ± 4·31
					49 (26/23) Control: ad libitum			Ad libitum diet +	56 g	Ad libitum diet without		BMI (kg/m <sup>2</sup> )	0.17 ± 1.25	$-0.30 \pm 1.75$
					diet Intervention: ad libitum diet + walnut			walnut	50 g	walnut		Divir (kg/m )	0171120	0.00 1 1 1
												WC (cm) Percentage body	$-1.28 \pm 4.84$ $1.98 \pm 8.16$	$-1.89 \pm 4.1$ $0.84 \pm 3.28$
												fat (%) FBG (mg/dl)	$0.02 \pm 9.67$	-1.08 ± 7.2
												HBA1C (%)	0.10 ± 0.21	$-1.08 \pm 7.2$ $0.04 \pm 0.17$
												TC (mg/dl)	-12·51 ± 22·49	-11.14 ± 21.
												LDL (mg/dl)	-12·39 ± 17·82	-11.84 ± 19.
												HDL (mg/dl)	-1.08 ± 6.83	-0·24 ± 8·9
												TAG (mg/dl)	4·53 ± 53·69	4·57 ± 48·8
												Blood pressure (mmHg)	$S{:}0{\cdot}51\pm17{\cdot}86$	1.98 ± 12.0
													D:0.82 ± 7.77	1.80 ± 8.41
												SARM	$-0{\cdot}01\pm0{\cdot}11$	$-0.02 \pm 0.00$
												FMD (%)	2·21 ± 4·01	1.44 ± 3.60
eale (2017)	Randomised	USA	$42{\cdot}9\pm8{\cdot}3$	F/M	66 (60/23) Control: diet	Obese	12 months	Diet + walnut	30 g	Diet	-	Weight (kg)	- 4.60 (-10.70,	-2.40 (-7.7
	controlled trial				Intervention: diet+ walnut								−1·20)	-0.90

PCOS, polycystic ovary syndrome; TC, total cholesterol; WC, waist circumference; FBG, fasting blood glucose; FMD, flow-mediated dilation; SARM, stimulus-adjusted response measure. Findings in red colour were significant P value < 0.05.

H. Malmir et al.

1042

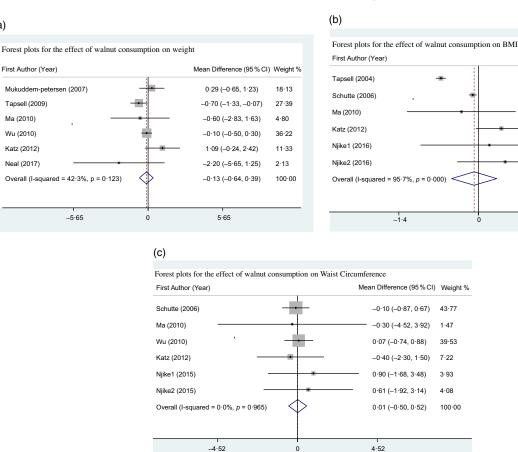


Fig. 2. Forest plots for the effect of walnut consumption on (a) weight, (b) BMI and (c) waist circumference, expressed as mean differences between intervention and the control diets

0

### Findings of meta-analysis

Anthropometric measurements. Combining effect sizes from six studies, we found no significant effect of walnut consumption on weight (weighted mean difference (WMD): -0.13 kg; 95% CI -0.64, 0.39 kg, P = 0.628,  $I^2 = 42.3$ %) and BMI (WMD: -0.08 kg/m<sup>2</sup>; 95% CI -0.47, 0.32 kg/m<sup>2</sup>, P = 0.704,  $I^2 = 95.7$  %). In addition, walnut intake did not influence WC, pooling six effect sizes from five studies (WMD: 0.01 cm; 95 % CI -0.50, 0.52 cm, P = 0.966,  $I^2 = 0.0$  %) (Fig. 2). In an analysis to find the source of heterogeneity, we observed that participants' conditions and type of dietary intervention explained the source of heterogeneity; such that walnut consumption reduced BMI in type II diabetic patients (WMD:  $-0.66 \text{ kg/m}^2$ ; 95% CI -0.74,  $-0.57 \text{ kg/m}^2$ , P < 0.0001) and restricted dietary approach (WMD: -0.31 kg/m2; 95% CI -0.82, -0.20 kg/m<sup>2</sup>, P < 0.0001) (Table 2).

Lipid profiles. Combining effect sizes from six studies, we did not find any significant effect of walnut intake on lipid profiles; including TAG (WMD: 0.02 mmol/l; 95 % CI -0.14, 0.18 mmol/l,  $P = 0.79, I^2 = 46.9 \%$ , total cholesterol (WMD: 0.05 mmol/l; 95 % CI -0.10, 0.19 mmol/l, P = 0.52,  $I^2 = 38.6$  %), HDL-cholesterol levels (WMD: -0.03 mmol/l; 95% CI -0.07, 0.02 mmol/l, P = 0.21,  $I^2 = 0.0$  %); however, a trend towards significant effect

on LDL-cholesterol was observed (WMD: -0.10 mmol/l; 95 % CI  $-0.20, 0.01 \text{ mmol/l}, P = 0.06; I^2 = 23.9\%$  (Fig. 3). We performed subgroup analysis to investigate the source of heterogeneity. Location, duration of intervention, participants' conditions and type of dietary intervention explained between-study heterogeneity; such that walnut consumption reduced LDL-cholesterol in studies from the USA (WMD: -0.15 mmol/l; 95 % CI -0.24,  $-0.07 \text{ mmol/l}, P < 0.0001, I^2 = 0.0\%$ , those with a more than 6 months of intervention (WMD: -0.18 mmol/l; 95 % CI -0.25, -0.11 mmol/l, P < 0.0001,  $I^2 = 1.9\%$ ), studies performed on diabetic patients (WMD: -0.18 mmol/l; 95% CI -0.30,  $-0.05 \text{ mmol/l}, P = 0.008, I^2 = 19.0\%$  and studies that used a restricted dietary approach (WMD: -0.19 mmol/l; 95% CI -0.26, -0.12 mmol/l, P < 0.0001,  $I^2 = 0.0$ %) (Table 3).

Other cardiometabolic factors. Combining seven effect sizes, we found that walnut consumption did not significantly influence on fasting plasma glucose (WMD: -0.04 mmol/l; 95 % CI -0.30, 0.21 mmol/l, P = 0.73,  $I^2 = 74.6$ %) and HbA1C levels (WMD: 0.02%; 95% CI -0.04, 0.07%, P = 0.59,  $I^2 = 0.0\%$ ) (Fig. 4). To investigate the source of heterogeneity, we performed subgroup analysis. Despite lack of a significant effect on glycaemic indices in any subgroup, participants' conditions and type of dietary intervention explained between-study heterogeneity (Table 4).

1043

Weight %

10.30

19.37

7.55

11.84

100.00

-0.66 (-0.75, -0.57) 25.41

-0·10 (-0·17, -0·03) 25·53

-0.30 (-1.25, 0.65)

0.40 (-0.05, 0.85)

0.19 (-1.02, 1.40)

0.47 (-0.37, 1.31)

-0.08 (-0.47, 0.32)

1.4

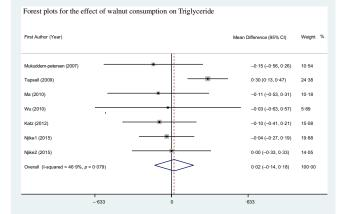
Mean Difference (95 % CI)

(a)

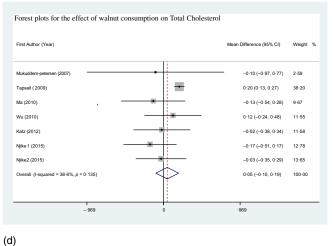
### H. Malmir et al.

### Table 2. Results of subgroup analysis for the effect of walnut consumption on BMI (Mean differences and 95 % confidence intervals)

	No. of effect sizes	Mean difference	95 % CI	P (%)	P heterogeneity
Overall	6	-0.08	-0.47, 0.32	95.7	<0.0001
Duration of intervention			·		
2 months	3	0.03	-0.34,0.41	59.1	0.086
6 months	3	-0.10	-0.96,0.75	76.9	0.013
Intervention amount					
≥ 56 g	5	-0.02	-0.67,0.64	86.4	<0.0001
> 56 g	1	-0.10	-0.17,-0.03	-	_
Location					
USA	5	-0.02	-0.67,0.64	86.4	<0.0001
South Africa	1	-0.10	-0.17,-0.03	_	_
Participants					
The metabolic syndrome	4	0.14	-0·22, 0·51	54.4	0.087
Type 2 diabetes	2	-0.66	-0.74,-0.57	0.0	0.461
Dietary intervention					
Ad libitum diet	3	0.31	-0.05, 0.68	0.0	0.394
Restricted diets	3	-0.31	-0.82, -0.20	98.0	<0.0001

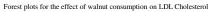


(b)



### (c)

(a)






Fig. 3. Forest plots for the effect of walnut consumption on (a) TAG, (b) total cholesterol, (c) LDL-cholesterol and (d) HDL-cholesterol, expressed as mean differences between intervention and the control diets.

In terms of blood pressure, walnut intake did not affect systolic (WMD: -0.66 mmHg; 95% CI -3.28, 1.96 mmHg, P = 0.62,  $I^2 = 19.7$ %) and diastolic blood pressure (WMD: 0.44 mmHg; 95% CI -1.27, 2.14 mmHg, P = 0.62,  $I^2 = 0.0\%$ )

when we pooled six effect sizes from five studies (Fig. 5). However, walnut intake significantly increased FMD (WMD: 0.94%; 95% CI 0.16, 1.71%, P = 0.019,  $I^2 = 0.0\%$ ). Combining four effect sizes from three studies, we failed to find any

14-02

Table 3. Results of subgroup analysis for the effect of walnut consumption on lipid profile
(Mean differences and 95 % confidence intervals)

	No. of effect sizes	Mean difference	95 % CI	P (%)	P heterogeneity
TAG	7	0.02	-0·14, 0·18	46.9	0.079
Duration of intervention			,		
<6 months	4	-0.11	-0.31,0.21	0.0	0.991
$\geq$ 6 months	3	0.11	-0.14,0.35	69.3	0.039
Intervention amount	-		,		
$\geq$ 56 g	6	0.04	-0.13,0.21	50.0	0.075
> 56 g	1	-0.15	-0.54,0.26	_	_
Location	•	0.10	001,020		
USA	5	0.04	-0.15,0.23	59.3	0.043
Others	2	-0.11	-0.45,0.23	0.0	0.747
Participants	E	011	0 40,0 20	00	0141
The metabolic syndrome	5	-0.06	-0.20, 0.09	0.0	0.981
Type 2 diabetes	2	0.14	-0.25,0.53	68.2	0.981
Dietary intervention	2	0.14	-0.25,0.55	00.2	0.070
Ad libitum diet	3	-0.07	-0·26, 0·13	0.0	0.884
	3	0.07	-0·26, 0·13 -0·21, 0·36	0.0 74.2	0.021
Restricted diets	1		,		
Healthy lifestyle counselling	I	-0.03	-0.63, 0.57	-	-
Total cholesterol		0.05	–0·10, 0·19	38.6	0.135
Duration of intervention		0.04		0.0.0/	0.004
<6 months	4	-0.01	-0.22,0.20	0.0 %	0.831
$\geq$ 6 months	3	0.05	-0.20,0.29	67.6	0.046
Intervention amount	_				
≥ 56 g	6	0.04	-0·11,0·20	46.9	0.094
> 56 g	1	-0.10	-0.97,0.77	-	-
Location					
USA	5	0.02	-0·17,0·20	81.7	0.053
Others	2	0.09	-0.25,0.42	0.0	0.647
Participants					
The metabolic syndrome	5	-0.03	-0·20, 0·13	0.0	0.852
Type 2 diabetes	2	0.10	-0.20,0.40	59.4	0.116
Dietary intervention					
Ad libitum diet	3	-0.05	-0·26, 0·15	0.0	0.910
Restricted diets	3	0.05	-0.25, 0.34	59·2	0.086
Healthy lifestyle counselling	1	0.12	-0.24, 0.48	-	_
LDL-cholesterol		-0.09	-0.20,0.01	23.9	0.247
Duration of intervention			,		
<6 months	4	0.04	-0.13,0.21	0.0	<0.0001
$\geq$ 6 months	3	-0.18	-0.25,-0.11	1.9	0.0002
Location					
USA	5	-0.15	-0.24,-0.07	7.5	0.364
Others	2	0.07	-0.18,0.31	0.0	0.690
Participants	<b>–</b>	0.01	0 10,0 01	00	0.000
The metabolic syndrome	5	-0.01	-0.15, 0.13	0.0	0.888
Type 2 diabetes	2	-0.18	-0.30,-0.05	19.0	0.267
Intervention amount	Z	-0.18	-0.00,-0.00	13.0	0.201
$\geq$ 56 g	6	-0.09	-0.20,0.03	33.1	0.188
≥ 56 g > 56 g	1	-0.09 -0.01	-0·20,0·03 -0·46,0·44		0.100
	I	-0.01	-0.40,0.44	_	_
Dietary intervention	3	0.01	0 10 0 10	0.0	<0.0001
Ad libitum diet	3	0.01	-0.18,0.18		<0.0001
Restricted diets	3	-0.19	-0.26,-0.12	0.0	<0.0001
Healthy lifestyle counselling	1			-	-

significant effect of walnut consumption on SARM (WMD: 0.01%; 95% CI -0.01, 0.04%, P = 0.24,  $I^2 = 0.0\%$ ) (Fig. 6). Endothelial function was measured as flow dilation (FMD), the percentage change in the diameter of the brachial artery from before the cuff swelling to 60 s after the cuff release. In addition to the arm diameter at 60 s after cuff release, the current after the cuff inflated for the first 15 s was used as an indicator of stimulus strength, the overflow current was the stimulus for endothelial reactivity. To account for potential variability in stimulus strength, FMD was divided by flow at 15 s after cuff deflation to create a SARM<sup>(17)</sup>.

### Sensitivity analysis

To investigate the influence of each individual study on the overall findings, we excluded studies from the analysis, stage by stage and found no significant impact of any individual study on the overall effect sizes.

### Publication bias

The funnel plots indicated moderate asymmetry, suggesting that publication bias cannot be completely excluded as a factor of influence on the present meta-analysis (data not shown).



### (a)

### H. Malmir et al.

### (b)

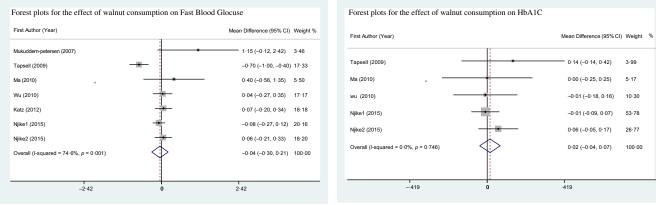
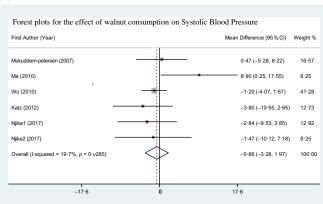


Fig. 4. Forest plots for the effect of walnut consumption on (a) fasting blood glucose concentrations and (b) HbA1C, expressed as mean differences between intervention and the control diets.

Table 4. Results of subgroup analysis for the effect of walnut consumption on fasting blood glucose (Mean differences and 95 % confidence intervals)

	No. of effect sizes	Mean difference	95 % CI	P (%)	P heterogeneity
Overall	7	-0.04	-0.30, 0.21	74.6	0.001
Duration of intervention			*		
<6 months	4	0.10	-0.11,0.31	5.5	0.365
$\geq$ 6 months	3	-0.23	-0.63,0.18	87·2	<0.0001
Intervention amount					
≥ 56 g	6	-0.09	-0.34,0.16	75.0	0.001
> 56 g	1	1.15	-0.12,2.42	-	-
Location					
USA	5	-0.11	-0.41,0.18	79·2	0.001
Others	2	0.42	-0.61,1.45	63.8	0.097
Participants					
The metabolic syndrome	5	0.02	-0·11, 0·14	5.5	0.375
Type 2 diabetes	2	-0.25	-1.31,0.81	78.3	0.032
Dietary intervention					
Ad libitum diet	3	0.08	-0·11, 0·26	0.0	0.801
Restricted diets	3	-0.14	-0·76, 0·48	87.7	<0.0001
Healthy lifestyle counselling	1	0.04	-0·27, 0·35	-	-

(b)



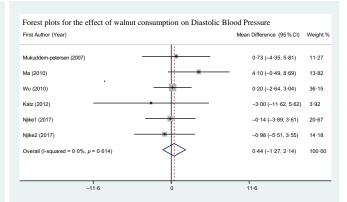


Fig. 5. Forest plots for the effect of walnut consumption on (a) systolic blood pressure and (b) diastolic blood pressure, expressed as mean differences between intervention and the control diets.

https://doi.org/10.1017/S0007114521004414 Published online by Cambridge University Press

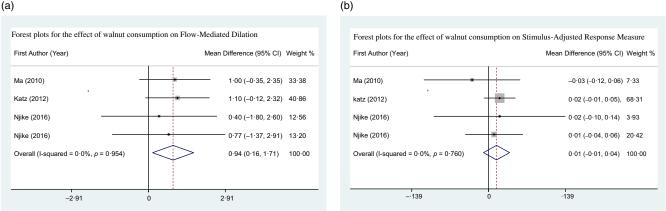


Fig. 6. Forest plots for the effect of walnut consumption on (a) flow-mediated dilation and (b) stimulus-adjusted response measure, expressed as mean differences between intervention and the control diets.

However, the Begg's and Egger's regression tests provided no evidence of substantial publication bias.

### Discussion

In the current meta-analysis, we failed to find any significant effect of walnut intake on cardiometabolic profiles, including anthropometric measures, lipid profile, glycaemic status, blood pressure and SARM in individuals with abnormal glucose homoeostasis. However, walnut consumption resulted in increased FMD in these individuals.

Walnut is a low glycaemic index nutrient-dense food with a relatively high content of MUFA and PUFA<sup>(24)</sup>, Mg and dietary fibre. Diets rich in such nutrients have been reported to influence cardiometabolic health<sup>(10,25)</sup>. Due to effects of walnut consumption on appetite and specialist effects of MUFA and PUFA consumption, walnut intake might be useful to reduce body weight in diabetic patients. In other diseases such as the metabolic syndrome or polycystic ovary syndrome, complicated hormonal status and inflammatory condition might be a reason for having none effects. Summarising earlier findings, we reached no significant effect of walnut intake on anthropometric measures in individuals with abnormal glucose homoeostasis. However, when we limited the analysis to studies done on type II diabetes patients or individuals who consumed walnut-rich energy-restricted diets, we found a significant reducing effect of walnut consumption on weight and BMI. Such findings were also reported from observational studies as well as some clinical trials done on healthy subjects<sup>(26-29)</sup>. This finding suggests that walnut can be included in the dietary plans of diabetic patients in an effort to control body weight.

In terms of lipid profiles, we found no significant effect of walnut consumption; however, individuals in the intervention group tended to have lower levels of LDL-cholesterol after walnut consumption. The effect of walnut consumption on serum LDL levels was evident in studies conducted in the USA, those with a more than 6 months of intervention, investigations performed on diabetics or individuals who consumed walnut within the context of a restricted diet. Earlier clinical trials that have been done on healthy or hyperlipidaemic subjects revealed a significant effect of walnut intake on cholesterol levels<sup>(30-33)</sup>. It seems that duration of intervention and dosage of walnut intake are two important factors that determine the effect of walnut intake on lipid profiles. In addition, consumption of walnuts in the context of unhealthy diets, like the Western diet with high contents of SFA and low contents of PUFA and MUFA, might also influence on the lipid-lowering properties of this beneficial food.

In this meta-analysis, indicators of glycaemic control and blood pressure were not affected by walnut consumption. Although these findings were in agreement with some publications in diabetic patients<sup>(13,34)</sup>, the studies in healthy or hyperlipidaemic patients have reported significant beneficial effects of walnut consumption on these variables<sup>(35)</sup>. Diabetic patients mostly follow a healthy dietary pattern in an effort to control their glycaemic status. In addition, they might use glucoselowering medications that result in decreasing blood pressure. Therefore, in these patients the effect of walnut consumption on glycaemic status and blood pressure might be difficult to be detected.

Endothelial function is important in predicting the risk of cardiovascular events. Flow-mediated dilatation is the most common method for assessment of endothelial function. In this meta-analysis, FMD was significantly increased by walnut consumption. This finding was in line with a recent metaanalysis that indicated nut consumption significantly affected FMD<sup>(36)</sup>. This might be attributed to the micronutrient content of walnuts, as well as *n*-3 fatty acids, L-arginine and polyphenols. Dietary n-3 fatty acid intake was inversely associated with the incidence of CVD. n-3 fatty acids, with their anti-inflammatory effects, prevent the formation of pathological blood clots and reduce oxidative stress<sup>(37)</sup>. L-Arginine content of walnuts is known to improve vascular function through conversion to nitric oxide, a potent vasodilator agent<sup>(38-40)</sup>. In addition, polyphenols in walnut bind to lipoproteins, through which they inhibit oxidative stress and lead to better function of vessels endothelium<sup>(41,42)</sup>.

This study had some strengths and limitations. Based on our knowledge, this is the first comprehensive systematic review and meta-analysis that examined the effects of walnut consumption on cardiometabolic profiles in individuals with abnormal

https://doi.org/10.1017/S0007114521004414 Published online by Cambridge University Press

glucose homoeostasis. We also did subgroup analysis based on several available variables to find the source of heterogeneity. However, some points need to be considered. Administration of walnuts in the framework of different types of dietary interventions should be taken into account. The amount of walnut consumption across different studies varied. Although we confined this study to individuals with abnormal glucose homoeostasis, participants had different health status from the metabolic syndrome or obesity to verified type II diabetes.

In conclusion, we found that walnut consumption might influence FMD and LDL-cholesterol levels in individuals with abnormal glucose homoeostasis. It did not affect other cardiometabolic profiles in these individuals.

### Acknowledgements

The authors are grateful to the participants of Endocrinology and Metabolism Molecular-Cellular Sciences Institute and School of Nutritional Sciences and Dietetics, Tehran University of Medical Sciences. This work was supported by a grant from Iran National Sciences Foundation (INSF). The funder had no role in the design, analysis or writing of this article.

This study was financially supported by a joint collaboration of Endocrinology and Metabolism Molecular-Cellular Sciences Institute, Tehran University of Medical Sciences, and School of Nutritional Sciences and Dietetics, Tehran University of Medical Sciences, Tehran, Iran. Dr. Ahmad Esmaillzadeh was supported by a grant from Iran National Science Foundation (INSF).

H. M., B. L. and A. E. contributed to conception, design, statistical analyses, data interpretation and manuscript drafting. All authors approved the final manuscript for submission.

The authors declared no personal or financial conflicts of interest.

### References

NS British Journal of Nutrition

- Organization WH (2018) Diabetes. https://www.who.int/ news-room/fact-sheets/detail/diabetes (accessed November 2020).
- 2. Boyle JP, Thompson TJ, Gregg EW, *et al.* (2010) Projection of the year 2050 burden of diabetes in the US adult population: dynamic modeling of incidence, mortality, and prediabetes prevalence. *Population Health Metrics* **8**, 29.
- Fuster V, Kelly BB & Vedanthan R (2011) Promoting global cardiovascular health: moving forward. *Circulation* 123, 1671–1678.
- Dall TM, Yang W, Halder P, *et al.* (2014) The economic burden of elevated blood glucose levels in 2012: diagnosed and undiagnosed diabetes, gestational diabetes mellitus, and prediabetes. *Diabetes Care* 37, 3172–3179.
- Deshpande AD, Harris-Hayes M & Schootman M (2008) Epidemiology of diabetes and diabetes-related complications. *Phys Ther* 88, 1254–1264.
- Asif M (2014) The prevention and control the type-2 diabetes by changing lifestyle and dietary pattern. *J Educ Health Promot* 3, 1.
- 7. Colberg SR, Sigal RJ, Fernhall B, *et al.* (2010) Exercise and type 2 diabetes: the American College of Sports Medicine and the

American Diabetes Association: joint position statement. *Diabetes Care* **33**, e147–e167.

- 8. de Souza R, Schincaglia R, Pimentel G, *et al.* (2017) Nuts and human health outcomes: a systematic review. *Nutrients* **9**, 1311.
- 9. Ros E (2010) Health benefits of nut consumption. *Nutrients* **2**, 652–682.
- 10. Schwab U, Lauritzen L, Tholstrup T, *et al.* (2014) Effect of the amount and type of dietary fat on cardiometabolic risk factors and risk of developing type 2 diabetes, cardiovascular diseases, and cancer: a systematic review. *Food Nutr Res* **58**, 25145.
- Katz DL, Davidhi A, Ma Y, *et al.* (2012) Effects of walnuts on endothelial function in overweight adults with visceral obesity: a randomized, controlled, crossover trial. *J Am Coll Nutr* **31**, 415–423.
- 12. Neale EP, Tapsell LC, Guan V, *et al.* (2017) The effect of nut consumption on markers of inflammation and endothelial function: a systematic review and meta-analysis of randomised controlled trials. *BMJ Open* **7**, e016863.
- 13. Rabiei K, Ebrahimzadeh MA, Saeedi M, *et al.* (2018) Effects of a hydroalcoholic extract of Juglans regia (walnut) leaves on blood glucose and major cardiovascular risk factors in type 2 diabetic patients: a double-blind, placebo-controlled clinical trial. *BMC Complement Alternative Med* **18**, 206.
- 14. Tapsell L, Batterham M, Tan SY, *et al.* (2009) The effect of a calorie controlled diet containing walnuts on substrate oxidation during 8-hours in a room calorimeter. *J Am Coll Nutr* **28**, 611–617.
- 15. Tapsell LC, Gillen LJ, Patch CS, *et al.* (2004) Including walnuts in a low-fat/modified-fat diet improves HDL cholesterol-to-total cholesterol ratios in patients with type 2 diabetes. *Diabetes Care* **27**, 2777–2783.
- Brennan AM, Sweeney LL, Liu X, *et al.* (2010) Walnut consumption increases satiation but has no effect on insulin resistance or the metabolic profile over a 4-day period. *Obesity* 18, 1176–1182.
- 17. Ma Y, Njike VY, Millet J, *et al.* (2010) Effects of walnut consumption on endothelial function in type 2 diabetic subjects: a randomized controlled crossover trial. *Diabetes Care* **33**, 227–232.
- Kalgaonkar S, Almario RU, Gurusinghe D, *et al.* (2011) Differential effects of walnuts *v.* almonds on improving metabolic and endocrine parameters in PCOS. *Eur J Clin Nutr* **65**, 386–393.
- Njike VY, Yarandi N, Petraro P, *et al.* (2016) Inclusion of walnut in the diets of adults at risk for type 2 diabetes and their dietary pattern changes: a randomized, controlled, cross-over trial. *BMJ Open Diabetes Res Care* 4, e000293.
- 20. Djousse L, Petrone A & Gaziano J (2015) Effects of walnut intervention on endothelial function among people with type 2 diabetes: a randomized trial. *Faseb J* **29**, 736–737.
- 21. Mukuddem-Petersen J, Stonehouse Oosthuizen W, Jerling JC, *et al.* (2007) Effects of a high walnut and high cashew nut diet on selected markers of the metabolic syndrome: a controlled feeding trial. *Br J Nutr* **97**, 1144–1153.
- 22. Schutte AE, Van Rooyen JM, Huisman HW, *et al.* (2006) Modulation of baroreflex sensitivity by walnuts versus cashew nuts in subjects with metabolic syndrome. *Am J Hypertens* **19**, 629–636.
- 23. Wu H, Pan A, Yu Z, *et al.* (2010) Lifestyle counseling and supplementation with flaxseed or walnuts influence the management of metabolic syndrome. *J Nutr* **140**, 1937–1942.
- Nelson A (2019) Health benefits of walnuts. https://www. webmd.com/food-recipes/walnuts-health-benefits. (accecced December 2020).

- Siri-Tarino PW, Chiu S, Bergeron N, *et al.* (2015) Saturated fats *v.* polyunsaturated fats *v.* carbohydrates for cardiovascular disease prevention and treatment. *Annu Rev Nutr* 35, 517–543.
- Li H, Li X, Yuan S, *et al.* (2018) Nut consumption and risk of metabolic syndrome and overweight/obesity: a meta-analysis of prospective cohort studies and randomized trials. *Nutr Metab* 15, 1–10.
- Rock CL, Flatt SW, Barkai HS, *et al.* (2017) Walnut consumption in a weight reduction intervention: effects on body weight, biological measures, blood pressure and satiety. *Nutr J* 16, 76.
- Jackson CL & Hu FB (2014) Long-term associations of nut consumption with body weight and obesity. *Am J Clin Nutr* 100, 4088–411S.
- Bes-Rastrollo M, Wedick NM, Martinez-Gonzalez MA, et al. (2009) Prospective study of nut consumption, long-term weight change, and obesity risk in women. Am J Clin Nutr 89, 1913–1919.
- Zibaeenezhad MJ, Shamsnia SJ & Khorasani M (2005) Walnut consumption in hyperlipidemic patients. *Angiology* 56, 581–583.
- Zare H (2010) The effects of consumption of walnut on serum lipids amount of normolipidemic and hyper lipidemic human. *Biosci Biotechnol Res Asia* 7, 1055–1058.
- 32. Zambon D, Sabate J, Munoz S, *et al.* (2000) Substituting walnuts for monounsaturated fat improves the serum lipid profile of hypercholesterolemic men and women. A randomized crossover trial. *Ann Intern Med* **132**, 538–546.

- 33. Zambon D, Campero B, Perez-Heras A, *et al.* (1998) Effects of walnuts on the serum lipid profile of hypercholesterolemic subjects: the Barcelona walnut trial. *FASEB J* 12, A506.
- 34. Zibaeenezhad M, Aghasadeghi K, Hakimi H, *et al.* (2016) The effect of walnut oil consumption on blood sugar in patients with diabetes mellitus type 2. *Int J Endocrinol Metab* **14**, e34889.
- Sabate J, Fraser GE, Burke K, *et al.* (1993) Effects of walnuts on serum lipid levels and blood pressure in normal men. *New England J Med* 328, 603–607.
- Xiao Y, Huang W, Peng C, *et al.* (2018) Effect of nut consumption on vascular endothelial function: a systematic review and meta-analysis of randomized controlled trials. *Clin Nutr* 37, 831–839.
- Zehr KR & Walker MK (2018) *n*-3 polyunsaturated fatty acids improve endothelial function in humans at risk for atherosclerosis: a review. *Prostaglandins Other Lipid Mediator* **134**, 131–140.
- Preli RB, Klein KP & Herrington DM (2002) Vascular effects of dietary L-arginine supplementation. *Atherosclerosis* 162, 1–15.
- 39. Boger RH (2014) The pharmacodynamics of L-arginine. *Altern Ther Health Med* **20**, 48–54.
- Lorin J, Zeller M, Guilland JC, *et al.* (2014) Arginine and nitric oxide synthase: regulatory mechanisms and cardiovascular aspects. *Mol Nutr Food Res* 58, 101–116.
- Vinson JA & Cai Y (2012) Nuts, especially walnuts, have both antioxidant quantity and efficacy and exhibit significant potential health benefits. *Food Funct* **3**, 134–140.
- 42. Cheng Y-C, Sheen J-M, Hu WL, *et al.* (2017) Polyphenols and oxidative stress in atherosclerosis-related ischemic heart disease and stroke. *Oxidative Med Cell Longev* **2017**, 16.

1049