

Symmetry-reduced dynamic mode decomposition of near-wall turbulence

E. Marensi^{1,2}, G. Yalnız¹, B. Hof¹ and N.B. Budanur^{1,3},†

(Received 28 February 2022; revised 28 November 2022; accepted 28 November 2022)

Data-driven dimensionality reduction methods such as proper orthogonal decomposition and dynamic mode decomposition have proven to be useful for exploring complex phenomena within fluid dynamics and beyond. A well-known challenge for these techniques is posed by the continuous symmetries, e.g. translations and rotations, of the system under consideration, as drifts in the data dominate the modal expansions without providing an insight into the dynamics of the problem. In the present study, we address this issue for fluid flows in rectangular channels by formulating a continuous symmetry reduction method that eliminates the translations in the streamwise and spanwise directions simultaneously. We demonstrate our method by computing the symmetry-reduced dynamic mode decomposition (SRDMD) of sliding windows of data obtained from the transitional plane-Couette and turbulent plane-Poiseuille flow simulations. In the former setting, SRDMD captures the dynamics in the vicinity of the invariant solutions with translation symmetries, i.e. travelling waves and relative periodic orbits, whereas in the latter, our calculations reveal episodes of turbulent time evolution that can be approximated by a low-dimensional linear expansion.

Key words: low-dimensional models, turbulence modelling, computational methods

1. Introduction

Turbulence is a strongly nonlinear phenomenon exhibiting chaotic spatiotemporal behaviour at many scales. Despite its complexity, a certain degree of coherence is observed

† Email address for correspondence: nbudanur@pks.mpg.de

© The Author(s), 2022. Published by Cambridge University Press. This is an Open Access article, distributed under the terms of the Creative Commons Attribution licence (http://creativecommons.org/licenses/by/4.0), which permits unrestricted re-use, distribution and reproduction, provided the original article is properly cited.

¹Institute of Science and Technology Austria (ISTA), Am Campus 1, 3400 Klosterneuburg, Austria

²Department of Mechanical Engineering, The University of Sheffield, Mappin Street, S1 3JD Sheffield, UK

³Max Planck Institute for the Physics of Complex Systems (MPIPKS), Nöthnitzer Straße 38, 01187 Dresden, Germany

and has been studied for many years with the goal of describing dynamics of turbulent flows in terms of a few coherent structures (Jiménez 2018a). In the context of wall-bounded flows, a considerable amount of research (see e.g. Hamilton, Kim & Waleffe 1995; Waleffe 1997; Jiménez & Pinelli 1999; Schoppa & Hussain 2002) is devoted to understanding the turbulence-sustaining mechanisms in terms of quasi-streamwise vortices, i.e. coherent regions of vortically moving fluid transverse to the flow direction, and streaks, i.e. elongated high- or low-speed modulation of the base flow. Despite the abundant numerical and experimental evidence supporting the importance of streaks in wall turbulence, and the intuitive physical picture provided by their interactions with vortices, the definition of a streak is based on experimental observations, thus is inherently subjective (Jiménez 2018b). Consequently, one does not know how much is lost by neglecting the rest of the fluctuations in turbulent flow.

A complementary, yet mathematically exact, approach to low dimensionality in turbulence is provided by the so-called (Waleffe 2001) exact coherent structures (ECS), which are unstable time-invariant (self-sustaining) solutions of the Navier–Stokes equations such as equilibria, travelling waves and periodic orbits. These correspond to compact low-dimensional objects in the infinite-dimensional state space of all possible flow fields, and influence the dynamics in their vicinity via their stable and unstable manifolds (Gibson, Halcrow & Cvitanović 2008; van Veen & Kawahara 2011; Budanur et al. 2017; Budanur & Hof 2018; Budanur, Dogra & Hof 2019; Farano et al. 2018; Suri et al. 2017, 2018, 2019). In other words, together with their stable and unstable manifolds, ECS provide the intrinsic coordinates that can approximate turbulence transiently. Despite the importance of ECS being fully established for transitional and low-Reynolds-number turbulent flows (see extensive reviews by Kerswell 2005; Eckhardt et al. 2007; Kawahara, Uhlmann & van Veen 2012; Graham & Floryan 2021), tools for computing them become impractical at higher Reynolds numbers that require many more numerical degrees of freedom to resolve in a direct numerical simulation (DNS). Thus the relevance of ECS for complex turbulent flows remains an open question.

The current availability of large data sets, from both experiments and simulations, and ongoing developments of data-driven modelling tools, offer new avenues for tackling the problem of identifying low-dimensional behaviour underpinning complex fluid dynamics. Indeed, high-dimensional data can be fed into data-driven decomposition techniques to gain useful information about the underlying physical processes (Rowley & Dawson 2017). Amongst these methods, dynamic mode decomposition (DMD) (Schmid & Sesterhenn 2008; Schmid 2010) has been applied successfully to many complex fluid systems (for a comprehensive list, see Rowley & Dawson 2017, table 3) with the aim of extracting dynamically important flow features from time-resolved data. DMD generates a hierarchy of flow fields (DMD modes) and the associated eigenvalues (DMD eigenvalues) that can be used to approximate the input data by a linear expansion. Finding a linear modal expansion to describe strongly nonlinear chaotic fluid dynamics might at first sound like a hopeless endeavour. However, such an approximation can be found for a finite time, similar, in spirit, to using a nonlinear invariant solution and its stable/unstable manifolds to approximate turbulent time evolution in its neighbourhood. One way of rationalizing this is through the interpretation of DMD modes as the eigenmodes of the best-fit linear system for the given data set (Kutz et al. 2016). Another way of reasoning follows from the correspondence between DMD and Koopman mode decomposition (Rowley et al. 2009), which, under certain assumptions, states that DMD can be interpreted as a finite-dimensional approximation to the spectrum of the linear Koopman operator (Koopman 1931; Mezić 2005) that acts on the observables associated with the dynamical system under consideration.

In this paper, we present applications of DMD to the data obtained from the DNS of transitional Couette and turbulent Poiseuille flows in rectangular channels. The key technical advancement here is the preprocessing of data by symmetry reduction to eliminate the degeneracies due to streamwise and spanwise translations, which resolves the well-known shortcomings (Kutz *et al.* 2016; Sesterhenn & Shahirpour 2019) of DMD in systems with continuous symmetries. In such settings, the drifts in the continuous symmetry directions artificially increase the dimensionality of embeddings that can capture the dynamics reliably (Rowley & Marsden 2000; Sesterhenn & Shahirpour 2019; Lu & Tartakovsky 2020; Mendible *et al.* 2020; Baddoo *et al.* 2021). Furthermore, in spatiotemporal systems with a continuous flux, such as the Poiseuille flow considered here, the drifting motion completely dominates the DMD spectra, obscuring the physically important dynamics of the system under study. Through examples in the following, we demonstrate that the symmetry-reduced dynamic mode decomposition (SRDMD) of the channel flows resolves the aforementioned issues and reveals episodes that can be described reliably by low-dimensional linear expansions.

The paper is organized as follows. In § 2, we introduce channel flows and our computational set-up. We introduce the symmetries of channel flows and formulate our continuous symmetry reduction method in § 3. We summarize the DMD algorithm in § 4, then apply it to the symmetry-reduced DNS data from Couette and Poiseuille flows in §§ 5 and 6, respectively. We conclude with a discussion of our results and future directions in § 7.

2. Channel flows and the computational set-up

We consider flows between two parallel plates in a rectangular domain $(x, y, z) \in [0, L_x) \times [-1, 1] \times [0, L_z)$, where x, y, z are the streamwise, wall-normal and spanwise directions, respectively. We take the base-fluctuation decomposition $u_{total}(x, t) = U(y)\hat{x} + u(x, t)$, $p_{total}(x, t) = P_x(t)x + p(x, t)$, where $U(y)\hat{x}$ is the base (laminar) flow, and $P_x(t)$ is the spatial mean of the streamwise pressure gradient. Using these definitions, the governing Navier–Stokes equations can be written as

$$\partial_t \boldsymbol{u} = -\boldsymbol{u}_{total} \cdot \nabla \boldsymbol{u}_{total} - \nabla p + Re^{-1} \nabla^2 \boldsymbol{u} + \left[Re^{-1} \partial_y^2 U(y) - P_x \right] \hat{\boldsymbol{x}}, \tag{2.1}$$

where $\partial_a := \partial/\partial a$, and Re is the Reynolds number. In the following, we consider two base flows, namely $U^{(C)} = y$ (Couette) and $U^{(P)} = 1 - y^2$ (Poiseuille). In both cases, the fluctuating velocity fields are periodic in the homogeneous directions, i.e. $u(x,t) = u(x + L_x \hat{x}, t) = u(x + L_z \hat{z}, t)$, vanish (no-slip) at the walls, i.e. $u(x,t)|_{y=\pm 1} = 0$, and satisfy the incompressibility condition $\nabla \cdot u = 0$. All of our results to follow are given for the fluctuations u = [u, v, w](x, y, z) from the base flows, for which we define the L_2 inner product and the L_2 norm, respectively, as

$$\langle \mathbf{u}_1, \mathbf{u}_2 \rangle := \frac{1}{2L_x L_z} \int_0^{L_z} \int_{-1}^1 \int_0^{L_x} \mathbf{u}_1 \cdot \mathbf{u}_2 \, dx \, dy \, dz \quad \text{and} \quad \|\mathbf{u}\| = \sqrt{\langle \mathbf{u}, \mathbf{u} \rangle}.$$
 (2.2*a*,*b*)

We utilize Channelflow 2.0 (Gibson *et al.* 2020) for the numerical integration of (2.1) in computational domains, properties of which are summarized in table 1. In all simulations, we use dynamically adjusted time steps so that the Courant–Friedrichs–Lewy number (*CFL*) satisfies $0.15 \le CFL < 0.3$. Our first Couette domain W03 is identical to that of Waleffe (2003), and the second domain HKW is based on Hamilton *et al.* (1995); see table 1. For the latter, we adopt the resolution used in Viswanath (2007),

| | W03 | HKW | P2K | P5K |
|-------------|-------------|-------------|----------------------------|---------------------------|
| U(y) | y | y | $1 - y^2$ | $1 - y^2$ |
| Re | 400 | 400 | 2000 | 5000 |
| L_{x} | $2\pi/1.14$ | $2\pi/1.14$ | $2\pi/2.2$ | $2\pi/4.6$ |
| L_z | $2\pi/2.5$ | $2\pi/1.67$ | $2\pi/5$ | $2\pi/10.7$ |
| N_{x} | 48 | 48 | 64 | 64 |
| N_z | 35 | 48 | 48 | 48 |
| $N_{\rm v}$ | 48 | 65 | 97 | 193 |
| Constraints | $P_x = 0$ | $P_x = 0$ | $\dot{Q}_x = 0, R_y u = u$ | $\dot{Q}_{x}=0, R_{y}u=u$ |

Table 1. The laminar flows U(y), domain lengths L_x and L_z , grid dimensions N_x , N_y , N_z , and additional constraints of the computational set-ups. Here, W03 and HKW correspond to the Couette domains of Waleffe (2003) and Hamilton *et al.* (1995), respectively, while P2K and P5K correspond to the Poiseuille systems at Re = 2000 and 5000, respectively.

which is higher than that used in Hamilton et al. (1995). For Poiseuille flow, we chose Re = 2000 and Re = 5000, which we refer to as P2K and P5K, respectively, in table 1 and hereafter. We determined the spatial resolutions such that the energy stored in the Fourier/Chebyshev modes with the highest wavenumbers is at least six orders of magnitude smaller than that in the lowest ones at all times. All of our domains are 'minimal' in the sense that if the spanwise extent is reduced, the simulations quickly laminarize. The Couette simulations are carried under the constraint $P_x = 0$, hence the fluid flux $Q_x(t) = \int_{-1}^1 \int_0^{L_z} \boldsymbol{u} \cdot \hat{\boldsymbol{x}} \, \mathrm{d} \boldsymbol{y} \, \mathrm{d} z$ varies instantaneously. In contrast, we simulate Poiseuille flow under the constraint $Q_x = 4L_z/3$, which leaves $P_x(t)$ fluctuating. Additionally in the Poiseuille case, we impose symmetry invariance with respect to the midplane on the velocity fields, which restricts the dynamics into a lower-dimensional flow-invariant subspace without altering wall friction and the Reynolds stresses near the wall. For the Poiseuille systems P2K and P5K, we estimate the friction Reynolds numbers and the channel dimensions in wall units (Pope 2000) as $(Re_{\tau}, L_x^+, L_z^+) \approx (98, 280, 123)$ and $(Re_{\tau}, L_x^+, L_z^+) \approx (205, 280, 120)$, respectively. Note that our spanwise domain length is slightly larger than the minimal flow unit $L_z^+ \approx 100$ established in Jiménez & Moin (1991). We suspect that this is due to our symmetry constraint, which does not allow for single-wall localization of turbulent structures that was observed by Jiménez and Moin at this Re.

3. Symmetries and symmetry reduction

Both Couette and Poiseuille systems are equivariant under the translations

$$T(\delta x, \delta z)[u, v, w](x, y, z) = [u, v, w](x - \delta x, y, z - \delta z), \tag{3.1}$$

where $\delta x \in [0, L_x)$ and $\delta z \in [0, L_z)$, and the reflection

$$R_z[u, v, w](x, y, z) = [u, v, -w](x, y, -z).$$
(3.2)

Additionally, Poiseuille flow admits the equivariance under the reflection

$$R_{v}[u, v, w](x, y, z) = [u, -v, w](x, -y, z)$$
(3.3)

with respect to the midplane; and plane-Couette flow is equivariant under the simultaneous reversal of streamwise and wall-normal directions, i.e.

$$R_{yy}[u, v, w](x, y, z) = [-u, -v, w](-x, -y, z). \tag{3.4}$$

For the present study, the equivariance of a flow under a symmetry group \mathcal{G} has two important consequences (Golubitsky & Schaeffer 1985; Chossat & Lauterbach 2000). (i) If u(x, t) for $t \in [t_i, t_f]$ is a trajectory of the system, then so is Su(x, t), where $S \in \mathcal{G}$. (ii) If u(x, 0) is invariant under $S \in \mathcal{G}$ satisfying Su(x, 0) = u(x, 0), then its forward-time evolution remains invariant under S, i.e. Su(x, t) = u(x, t) for t > 0. We make use of (ii) when restricting our study of Poiseuille flow into the space of solutions that are invariant under (3.3). Due to the presence of continuous symmetries, (i) effectively implies that the generic solutions of Couette and Poiseuille flows have infinitely many symmetry copies due to translations and their combinations with various reflections.

Sirovich (1987b) showed that if a data set of flow states is symmetric under a continuous translation, then its proper orthogonal decomposition (POD) results in modes that align with Fourier modes in the homogeneous directions, carrying no information about the physics of the system. As a remedy, Rowley & Marsden (2000) suggested reducing the symmetry degree of freedom prior to the POD of the data obtained from a system with translation symmetry. Their method relied on an experimentally chosen template to which the simulation data are matched. As noted by the authors themselves, such a symmetry reduction method has a finite domain of applicability, the boundary of which is set by the singularity of the so-called reconstruction equation. Recently, the difficulties posed by continuous symmetries for dimensionality reduction have also received attention in the DMD and machine learning literature, and several new techniques to address them were proposed. Sesterhenn & Shahirpour (2019) suggested a space-time rotation that can be employed at a characteristic group velocity to improve the performance of DMD in drift-dominated systems. Lu & Tartakovsky (2020) introduced the Lagrangian DMD, which requires one to co-evolve the solution grid along with the scalar fields. In the physics-informed DMD developed by Baddoo et al. (2021), the DMD matrix that provides the best-fit linear system to the data is constrained to the space of matrices that commute with the symmetry operators. Finally, Kneer et al. (2022) utilize the so-called spatial translation networks to perform template matching akin to that of Rowley & Marsden (2000). Each of these methods comes with a new set of technical difficulties, and it is unclear whether they are practical for the three-dimensional complex fluid flows that we consider here. In the following, we avoid these difficulties by taking an approach similar to that of Rowley & Marsden (2000), and formulate a symmetry reduction method for preprocessing channel flow data prior to the DMD. Differently from Rowley & Marsden (2000), our method yields a symmetry reduction for all dynamics of interest.

Budanur *et al.* (2015*b*) showed that a polar coordinate transformation in the Fourier space of a spatially extended system can be interpreted as a slice, that is, a codimension-1 manifold in the state space where each set of translation-equivalent states is represented by its unique intersection with this manifold. On applications to the Kuramoto–Sivashinsky system, Budanur *et al.* (2015*b*) demonstrated that such a first Fourier mode slice can be used to reduce the translation symmetry of the flow for all dynamics of interest. Later, the method was adapted successfully to two-dimensional Kolmogorov flows (Farazmand 2016; Hiruta & Toh 2017) and three-dimensional pipe flows (Willis, Short & Cvitanović 2016; Budanur *et al.* 2017; Budanur & Hof 2018); see Budanur, Borrero-Echeverry & Cvitanović (2015*a*) for a pedagogical introduction. Here, we formulate this method for flows in rectangular channels. We begin by defining the slice templates

$$\hat{\boldsymbol{u}}_{x}' := \boldsymbol{f}_{x}(y)\cos(2\pi x/L_{x}), \tag{3.5}$$

$$\hat{\boldsymbol{u}}_{z}' := \boldsymbol{f}_{z}(y)\cos(2\pi z/L_{z}), \tag{3.6}$$

where $f_x(y)$ and $f_z(y)$ are to-be-specified vector-valued functions of the wall-normal coordinate only. Let u be a solution, and let the set $\mathcal{M}_u^x = \{T(\delta x,0) \ u \mid \delta x \in [0,L_x)\}$ be formed by u and its streamwise-translation copies. The key idea behind the first Fourier mode slice is the observation that any non-zero projection of \mathcal{M}_u^x onto the plane spanned by \hat{u}_x' and its quarter-domain shift $T(L_x/4,0)$ $\hat{u}_x' = f_x(y) \sin(2\pi x/L_x)$ is of circular shape. Thus a transformation that fixes the polar angle $\phi_x := \arg\left(\langle u, \hat{u}_x' \rangle + \mathrm{i} \langle u, T(L_x/4,0) \hat{u}_x' \rangle\right)$ can be used to reduce the translation symmetry. Following analogous observations, we define $\phi_z := \arg\left(\langle u, \hat{u}_z' \rangle + \mathrm{i} \langle u, T(0, L_z/4) \hat{u}_z' \rangle\right)$ and the symmetry-reducing transformations

$$S_{x}(\boldsymbol{u}) := T\left(-\frac{\phi_{x}L_{x}}{2\pi}, 0\right)\boldsymbol{u},\tag{3.7}$$

$$S_z(\boldsymbol{u}) := T\left(0, -\frac{\phi_z L_z}{2\pi}\right) \boldsymbol{u}. \tag{3.8}$$

Noting that the slice templates $\hat{u}'_x(x, y)$ in (3.5) and $\hat{u}'_z(y, z)$ in (3.6) do not depend on the z and x coordinates, respectively, and the translations in the x and z directions commute, we reduce the streamwise and spanwise translations simultaneously by simply applying (3.7) and (3.8) consecutively as

$$\hat{u} = S(u) = S_z(S_x(u)).$$
 (3.9)

Until now, we left the wall-normal dependence of the template functions (3.5), (3.6) unspecified. In order to clarify this final point, let us first give a geometric interpretation of continuous symmetry reduction. Since symmetry reduction eliminates two continuous translation degrees of freedom, the symmetry-reduced velocity fields $\hat{u}(t)$ are confined to a submanifold in the state space with two dimensions fewer than that accommodating the original velocity fields u(t). This information, however, is not lost and can be recovered as long as one keeps track of the slice phases $\phi_x(t)$ and $\phi_z(t)$. Rowley & Marsden (2000) showed that these phases can also be obtained by integrating the reconstruction equations

$$\dot{\phi}_{x}(t) = \left(\frac{2\pi}{L_{x}}\right) \frac{\left\langle \partial_{x} \hat{\boldsymbol{u}}_{x}^{\prime}, \partial_{t} \boldsymbol{u}|_{\boldsymbol{u} = \hat{\boldsymbol{u}}(t)} \right\rangle}{\left\langle \partial_{x} \hat{\boldsymbol{u}}_{x}^{\prime}, \partial_{x} \hat{\boldsymbol{u}}(t) \right\rangle},\tag{3.10}$$

$$\dot{\phi}_{z}(t) = \left(\frac{2\pi}{L_{z}}\right) \frac{\left\langle \partial_{z} \hat{\boldsymbol{u}}_{z}^{\prime}, \, \partial_{t} \boldsymbol{u}|_{\boldsymbol{u} = \hat{\boldsymbol{u}}(t)} \right\rangle}{\left\langle \partial_{z} \hat{\boldsymbol{u}}_{z}^{\prime}, \, \partial_{z} \hat{\boldsymbol{u}}(t) \right\rangle}.$$
(3.11)

Note that these phase velocities diverge if the denominators of the reconstruction equations vanish, at which point our symmetry reduction method would suffer a discontinuity. It is straightforward to confirm that these denominators are proportional to the amplitudes of the projections of the flow state \boldsymbol{u} onto the plane spanned by the respective slice template and their half-domain shift. In other words,

$$\langle \partial_x \hat{\boldsymbol{u}}_x', \partial_x \hat{\boldsymbol{u}}(t) \rangle \propto \sqrt{\langle \boldsymbol{u}, \hat{\boldsymbol{u}}_x' \rangle^2 + \langle \boldsymbol{u}, \boldsymbol{T}(L_x/4, 0) \hat{\boldsymbol{u}}_x' \rangle^2},$$
 (3.12)

$$\langle \partial_z \hat{\boldsymbol{u}}_z', \partial_z \hat{\boldsymbol{u}}(t) \rangle \propto \sqrt{\langle \boldsymbol{u}, \hat{\boldsymbol{u}}_z' \rangle^2 + \langle \boldsymbol{u}, \boldsymbol{T}(0, L_z/4) \hat{\boldsymbol{u}}_z' \rangle^2},$$
 (3.13)

thus as long as these projections onto the template planes do not vanish, the right-hand sides of the reconstruction equations (3.10), (3.11) remain finite. With this in mind, we determine $f_x(y)$ and $f_z(y)$ as follows to maximize the projection amplitudes (3.12) and

(3.13) for turbulent trajectories. Let

$$f_x(y) = \sum_{n=0}^{n_f} T_n(y) \left[c_x^{(x,n)} \hat{x} + c_x^{(y,n)} \hat{y} + c_x^{(z,n)} \hat{z} \right], \tag{3.14}$$

$$f_z(y) = \sum_{n=0}^{n_f} T_n(y) \left[c_z^{(x,n)} \hat{x} + c_z^{(y,n)} \hat{y} + c_z^{(z,n)} \hat{z} \right], \tag{3.15}$$

where $T_n(y)$ are the Chebyshev polynomials of the first kind, and $c_j^{i,n}$ $(i \in \{x, y, z\}, j \in \{x, z\}, n \in \{0, 1, ..., n_f\})$ are the coefficients that we determine by maximizing

$$\mathcal{J}_{x} = \sum_{k=0}^{K} \left\langle \boldsymbol{u}(k\,\delta t),\,\hat{\boldsymbol{u}}_{x}'\right\rangle^{2} + \left\langle \boldsymbol{u}(k\,\delta t),\,T(L_{x}/4,0)\,\hat{\boldsymbol{u}}_{x}'\right\rangle^{2},\tag{3.16}$$

$$\mathcal{J}_{z} = \sum_{k=0}^{K} \left\langle \boldsymbol{u}(k\,\delta t), \, \hat{\boldsymbol{u}}_{z}' \right\rangle^{2} + \left\langle \boldsymbol{u}(k\,\delta t), \, T(0, L_{z}/4) \, \hat{\boldsymbol{u}}_{z}' \right\rangle^{2}, \tag{3.17}$$

for a turbulent trajectory $\{u(t), t \in [0, K \delta t]\}$, under the constraints $\|\hat{u}_{x}'\| = 1$ and $\|\hat{u}_{z}'\| = 1$ 1. The necessity of these unit-norm constraints can be understood by observing that (3.10)and (3.11) are invariant under the scaling of \hat{u}'_x and \hat{u}'_z by a constant. Thus if we do not apply these constraints, then the prescribed optimization would diverge by arbitrarily increasing the template amplitudes, without a reduction in phase fluctuations. In the case of Poiseuille flow, we have the additional constraint that the slice templates be R_{ν} -symmetric like the underlying flow. The cost functions (3.16) and (3.17) are the sums of squares of projection amplitudes (right-hand sides of (3.12) and (3.13)). For each domain that we study, we determine (3.14) and (3.15) truncated at $n_f = 7$ using a single turbulent trajectory sampled at steps $t_s = 0.1$. The resulting $f_x(y)$ and $f_z(y)$ are plotted in figure 1, and the slice templates can be downloaded from Yalnız, Marensi & Budanur (2022). The phase velocities (3.10), (3.11) are plotted in figure 2. As shown, although the phase speeds exhibit occasional fast episodes, they remain finite throughout our simulations. Note that in figure 2, all phase velocities but ϕ_x of plane-Poiseuille flow fluctuate about zero. This is a consequence of Poiseuille flow's broken reflection symmetry in the streamwise direction due to the presence of a non-zero mean pressure gradient. Intuitively, one can understand this by considering the presence of the net drift due to the non-zero bulk velocity U_b in Poiseuille flow. However, it is also important to note that $\dot{\phi}_x$ in Poiseuille flow is not equal to $2\pi U_b/L_x$, neither is any other phase velocity equal to 0, the bulk velocity at their respective directions, at all times: phase velocities vary instantaneously and match the corresponding bulk velocities only when averaged over long periods.

As we will explain further in § 5 through an example, the episodes with fast phase velocities in figure 2 correspond to those at which chaotic trajectories have relatively small projection amplitudes (3.12), (3.13). Observing this, one might suggest the temporal minimum of these projections as a cost function to maximize as opposed to the sums of squares (3.16), (3.17). Although we experimented with such a cost function, ultimately we opted against it because the optimization problem of maximizing a temporal minimum is non-differentiable, thus significantly more complex, since the instance of the minimum jumps during the optimization procedure. In addition to its computational simplicity, another motivation to use the cost functions (3.16) and (3.17) is that we also want the episodes with fast phase oscillations to be infrequent. Note that in all the domains that we

E. Marensi, G. Yalnız, B. Hof and N.B. Budanur

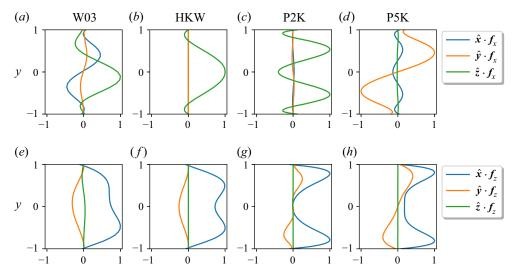


Figure 1. Wall-normal dependencies of the slice templates. Columns correspond to the domains studied, with the domain name noted at the top. Each f_x and f_z was normalized with max $|f_x|$ and max $|f_z|$, which does not affect slicing, in order for the plots to share the horizontal axes.

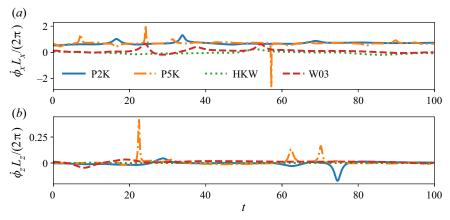


Figure 2. Finite-difference approximations $\dot{\phi}_{x,z}(t) \approx (\phi_{x,z}(t+\eta) - \phi_{x,z}(t))/\eta$ with $\eta = 0.1$ to the slice phase velocities (a) $\dot{\phi}_x$ and (b) $\dot{\phi}_z$, corresponding to turbulent trajectories in simulation domains considered. Here, $\dot{\phi}_{x,z}$ are normalized by $2\pi/L_{x,z}$ to present the different domains together.

considered, the wall-normal dependence of the spanwise slice template \hat{u}_z has the largest contribution from the streamwise fluctuations as shown in figures 1(e-h). Remembering that all of our computational domains are minimal flow units (Jiménez & Moin 1991), we interpret our optimal slice templates as those that fix the spanwise positions of streaks, since the minimal flow units are characterized by the presence of a single pair of fast/slow streaks, which appear predominantly in the first spanwise Fourier mode of streamwise velocity. Conversely, the streamwise contribution to the streamwise slice templates is much smaller (figures 1a-d) since in this direction, streaks make the largest contribution to the zeroth streamwise Fourier mode of streamwise velocity. Physically, we expect the symmetry reduction procedure to eliminate the drifts of the flow structures whose first Fourier mode components align with the slice templates. It should be noted, and can also

be seen in supplementary movies 1 and 2 available at https://doi.org/10.1017/jfm.2022.1001, that drifts with respect to these structures are still present in the symmetry-reduced time evolution because in a turbulent flow, fluctuations are advected at the local mean velocity, which varies within the domain. In other words, symmetry reduction does not eliminate all drifts in the velocity fluctuations, but rather eliminates the translation degrees of freedom in the data by finding a representative state for each set of the states that can be mapped to one another via symmetry operations.

4. Symmetry-reduced dynamic mode decomposition

Let $\xi(t)$ be the *n*-dimensional symmetry-reduced state vector corresponding to the fluid state at time t, let $\Phi^t(\xi)$ be the finite-time flow induced by the DNS and symmetry reduction, and let $\langle \xi_1, \xi_2 \rangle$ and $\|\xi\|$ denote the L_2 inner product and norm, respectively, of the corresponding velocity fields as defined in (2.2a,b). Let ξ_k and ξ'_k be a pair of snapshots that are separated by time δt , i.e. $\xi_k' = \Phi^{\delta t}(\xi_k)$. Defining the $n \times m$ $(n \gg m)$ data matrices $\Xi := [\xi_0, \xi_1, \dots, \xi_{m-1}]$ and $\Xi' := [\xi_0', \xi_1', \dots, \xi_{m-1}']$, we consider the linear approximation $\Xi' \approx A \Xi$, where A is an $n \times n$ matrix. The best fit (in the L_2 sense) to this approximation is given by $A = \Xi' \Xi^{\dagger}$, where \dagger denotes the Moore–Penrose pseudo-inverse. We adopt the standard DMD algorithm (Tu et al. 2014; Kutz et al. 2016), which approximates the eigenvalues and eigenvectors of A without explicitly computing it, as follows. Let $\Xi \approx U \Sigma V^*$ denote the rank-r (r < m) singular value decomposition approximation of Ξ , where $U \in \mathbb{C}^{n \times r}$, $\Sigma \in \mathbb{C}^{r \times r}$, $V \in \mathbb{C}^{m \times r}$, and * indicates the Hermitian transpose. Noting that the columns of U are the POD modes, we can rewrite the best-fit linear operator and its $r \times r$ projection onto the POD space as $A = \Xi' V \Sigma^{-1} U^*$ and $\tilde{A} = U^*AU = U^*\Xi'V\Sigma^{-1}$, respectively. Finally, we compute the eigenvalues Λ_j and eigenvectors $\tilde{\psi}_j$ of \tilde{A} , from which we obtain the SRDMD modes as $\psi_j = \Xi' V \Sigma^{-1} \tilde{\psi}_j$. Hereafter, we refer to Λ_i as the 'SRDMD multipliers' and $\lambda_i := \ln(\Lambda_i)/\delta t$ as the 'SRDMD exponents'. With these definitions, we can now write the SRDMD approximation of the time evolution as

$$\tilde{\xi}(t) = \sum_{j=0}^{N_d - 1} c_j \psi_j e^{\lambda_j t} \approx \xi(t), \tag{4.1}$$

where c_j are the SRDMD coefficients, and $N_d \le r$ is the number of SRDMD modes used to reconstruct the velocity field. Following Page & Kerswell (2019), we set the coefficients c_j as those that minimize the cost function

$$\mathcal{J}(c_0, c_1, \dots, c_{N_d - 1}) = \sum_{k=0}^{m-1} \|\xi(t_k) - \tilde{\xi}(t_k)\|^2.$$
 (4.2)

In the following, we refer to the SRDMD mode ψ_0 with $\Lambda_j \approx 1$ ($\lambda_j \approx 0$) as the 'marginal mode', and sort the rest according to their normalized spectra (Tu *et al.* 2014) in descending $|\Lambda_j|^m \|c_j\psi_j\|$. Note that ordering the SRDMD modes in this way amplifies (penalizes) those that grow (decay) by multiplying them with their respective multiplier raised to the power m.

We compute the singular value decomposition of \mathcal{E} using the method of snapshots (Sirovich 1987a) and follow Holmes, Lumley & Berkooz (1996) and Sirovich (1989) to truncate it such that a sufficiently large fraction c_{σ} of the total energy is captured, and no

neglected mode contains, on average, more than a small fraction c_{χ} of the energy contained in the first mode. Namely,

$$\sum_{i=0}^{r-1} \sigma_i^2 > c_\sigma \sum_{i=0}^{m-1} \sigma_i^2 \quad \text{and} \quad \frac{1}{m-r} \sum_{i=r}^{m-1} \sigma_i^2 < c_\chi \sigma_0^2, \tag{4.3a,b}$$

where σ_i are the singular values. For all of our results to follow, we set $c_{\sigma} = 0.9999$ and $c_{\chi} = 0.001$, which we determined by ensuring that higher-rank truncations do not alter the leading SRDMD exponents in the first two digits.

Note that the above-summarized formulation of DMD does not necessitate the data points $\xi_0, \xi_1, \xi_2, \ldots$ to be uniformly distributed in time. The only requirement is for the snapshot separation time δt to be fixed across all snapshot pairs (ξ_k, ξ'_k) . Therefore, one can increase the number of data points corresponding to a time interval by sampling it at a time step $t_s = \delta t/n$, where $n \in \mathbb{Z}^+$. In our plane-Couette examples of § 5, we make use of this property by choosing $t_s = \delta t/10$, whereas in our Poiseuille flow demonstrations of § 2, we use uniformly distributed samples separated by δt .

5. Relative invariant solutions and their SRDMD

Page & Kerswell (2019, 2020) demonstrated how DMD captures dynamics of the plane-Couette flow near simple equilibria and periodic orbits defined by

$$u_{eq}(t) = u_{eq}(0)$$
 and $u_{po}(t + T_{po}) = u_{po}(t)$, (5.1*a*,*b*)

respectively. The equilibria of the plane-Couette flow belong to the flow-invariant subspaces of S_1R_z and S_2R_{xy} , where S_1 and S_2 are some elements of plane-Couette flow's symmetry group. Invariance of these solutions under the symmetries involving reflections R_z and R_{xy} restricts their dynamics to the space of 'non-drifting' velocity fields; see Gibson, Halcrow & Cvitanović (2009) for details. Besides the equilibria, these flow-invariant subspaces can also accommodate periodic orbits. Alternatively, the periodic orbits can be formed by two periods of a 'preperiodic' (Budanur & Cvitanović 2016) solution defined by $u_{ppo}(t+T) = S_r u_{ppo}(t)$, where $S_r \in \mathcal{G}$ satisfies $S_r^2 = I$. When such symmetries are not present, the generic solutions of plane-Couette flow exhibit streamwise and spanwise drifts. The simplest invariant solutions with drifts are the relative equilibria that satisfy

$$\mathbf{u}_{req}(t) = \mathbf{T}(c_x t, c_z t) \, \mathbf{u}_{req}(0), \tag{5.2}$$

where c_x and c_z are phase velocities; and the drifting counterparts of the periodic orbits are the relative periodic orbits defined by

$$\mathbf{u}_{rpo}(t + T_{rpo}) = \mathbf{T}(\Delta x_{rpo}, \Delta z_{rpo}) \, \mathbf{u}_{rpo}(t). \tag{5.3}$$

As our first demonstration of SRDMD, we apply it to trajectories in the vicinity of the relative equilibrium TW₃, a travelling wave originally found by Gibson *et al.* (2009) in the W03 domain. (The data for this solution are available in the channelflow.org database.) Figure 3(a) shows the SRDMD exponents (blue crosses) computed using five trajectories initiated as random perturbations to ξ_{TW_3} with perturbation amplitudes equal to $10^{-2} \|\xi_{\text{TW}_3}\|$. We integrated each of these trajectories in time, and sampled the states at time steps $t_s = 0.1$ in the time interval t = [10, 80] in which the dynamics was found to be approximately linear. To construct the data matrices Ξ and Ξ' , we chose a separation time $\delta t = 1$ between the corresponding snapshots (ξ, ξ') , and we randomly

Symmetry-reduced dynamic mode decomposition

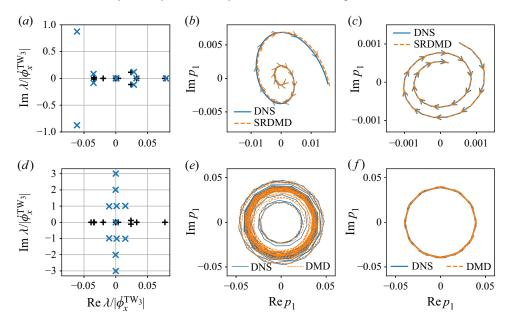


Figure 3. (a) Linear stability eigenvalues (+, black) of the travelling wave TW₃ approximated via Arnoldi iteration and the SRDMD exponents (×, blue) computed from randomly perturbed trajectories in TW₃'s vicinity. (b) A spiral-out trajectory (see main text) on TW₃'s unstable manifold, and its SRDMD approximation visualized as a projection onto the leading SRDMD modes centred about the marginal one. (c) A spiral-in trajectory (see main text) on TW₃'s stable manifold, and its SRDMD approximation visualized as a projection onto the leading SRDMD modes centred about the marginal one. (d-f) Same as (a-c) without symmetry reduction. Panels (a,d) have their axes normalized by $|\dot{\phi}_x^{\text{TW}_3}| = 0.53$, the streamwise slice velocity of TW₃, which is constant for a travelling wave.

selected 200 pairs of snapshots out of the $(T_w - \delta t)/t_s + 1$ possible samples from each of the five trajectories, where the window length is $T_w = 70$. Using the resulting SRDMD modes, we computed the best-fit coefficients $c_i^{(k)}$ as explained in § 4 for each trajectory $k=1,2,\ldots,5$, and ordered the exponents in descending $(1/5)\sum_{k=1}^{5}|\Lambda_{i}|^{m}\|c_{i}^{(k)}\psi_{i}\|$, i.e. according to the trajectory-averaged normalized spectrum. For comparison, figure 3(a) also shows the linear stability spectrum of TW3, which we approximated via Arnoldi iteration (Trefethen & Bau 1997) using its channelflow implementation. As shown, the SRDMD exponents yield an approximation to the leading (ordered in descending real parts) linear stability eigenvalues of the travelling wave. Specifically, the four unstable eigenvalues with Re $\lambda > 0$ of TW₃ are captured very well by SRDMD, whereas the stable part of the spectrum can be only partially observed among the SRDMD eigenvalues, and a spurious complex conjugate SRDMD stable mode with Re $\lambda < -0.05$ is also present in figure 3(a). In contrast, when we repeat this computation without symmetry reduction, we find that all non-marginal DMD modes simply lie at the drift frequency and its multiples, as seen in figure 3(d), and thus carry no information about the dynamics in the vicinity of the travelling wave.

To further illustrate how SRDMD captures dynamics in the vicinity of a travelling wave, we perturbed TW₃ in the directions of the eigenvectors corresponding to the eigenvalues λ_3 and λ_9 (counting eigenvalues starting from the most unstable λ_1), and computed SRDMD approximations to these trajectories using four modes, i.e. $N_d = 4$. Each of these calculations effectively resulted in three-dimensional SRDMD approximations with

the fourth mode amplitude being negligible. Indeed, after symmetry reduction, one neutral mode along with a pair of complex conjugates is sufficient for capturing spiral in/out dynamics. In figures 3(b,c), these trajectories and their SRDMD approximations are visualized as projections onto the hyperplanes spanned by the real and imaginary parts of the leading non-marginal SRDMD modes, centred around their respective marginal modes. In these and all of our state-space projections to follow, the axes correspond to $p_i = \langle \xi(t) - \psi_0, \psi_i \rangle$ and $p_i = \langle \tilde{\xi}(t) - \psi_0, \psi_i \rangle$ for DNS trajectories and their SRDMD approximations, respectively. As shown, SRDMD captures nicely the spiral-out/in dynamics of these unstable/stable neighbourhoods.

In order to demonstrate how the drifting motion of the travelling wave obscures the dynamics when the continuous symmetries are not taken into consideration, we repeated our spectrum calculation and approximations to the unstable/stable subspaces without reducing the continuous symmetries. As shown in figure 3(d), when the drifts are not eliminated, the DMD exponents show no resemblance to the spectrum of TW₃, and the individual DMD approximations are completely dominated by the drifts as indicated by the approximately circular projections in figures 3(e,f). Although DMD still approximates the trajectories shown in figures 3(e,f), essentially the only information carried in these projections is that of the drifts, and only after symmetry reduction in figures 3(b,c) can one see that these trajectories belong to different dynamical regimes.

As our second application, we adapt the DMD-based periodic orbit search method of Page & Kerswell (2020) to relative periodic orbits. To this end, we simulate the plane-Couette flow in the HKW cell for a time interval [0, 2000], and sample the trajectory at steps $t_s = 0.1$. We then slide a temporal window of fixed duration $T_w = 60$ in steps $\Delta_w = 5$ along the time series, and compute the SRDMD of each window using m = 100 randomly chosen snapshot pairs with separation time $\delta t = 1$. Next, we calculate the periodicity indicator (Page & Kerswell 2020)

$$\varepsilon(n_h) := \frac{1}{n_h \omega_f^2} \sum_{j=1}^{n_h} |\operatorname{Im} \lambda_j - j\omega_f|^2, \tag{5.4}$$

where

$$\omega_f(n_h) := \frac{2}{n_h(n_h+1)} \sum_{j=1}^{n_h} \operatorname{Im} \lambda_j, \tag{5.5}$$

and the sums are carried over the n_h SRDMD exponents with Re $\lambda_j < \mu^{max}$ and $0 < \text{Im } \lambda_1 < \cdots < \text{Im } \lambda_{n_{h-1}} < \text{Im } \lambda_{n_h}$. For an exactly periodic signal, $\varepsilon = 0$, and the DMD exponents are purely imaginary, i.e. Re $\lambda_j = 0$ (Rowley *et al.* 2009). Thus $\varepsilon < \varepsilon^{th}$ for a set of DMD exponents with real parts below a chosen threshold μ^{max} indicates approximate periodicity (Page & Kerswell 2020). We set $n_h = 2$, $\mu^{max} = 0.1$, and select guesses for relative periodic orbits from episodes with $\varepsilon < 10^{-4}$. Note that the chosen subset of SRDMD exponents contains at least one real mode, and for all the flagged episodes analysed here, we have $N_d = 5$ (one real mode plus two complex conjugate pairs). We experimented with higher numbers of harmonics, i.e. $n_h = 3$ and 4 (corresponding to $N_d = 7$ and 9), but we found that increasing the number of harmonics did not provide any additional initial guess that converged to a relative periodic orbit. For the flagged episodes that we obtained, we use the state $\xi^{(g)}$ at the time instant within the window

corresponding to the minimum of the reconstruction error, the period $T^{(g)} = 2\pi/\omega_f$, and the shifts $\Delta x^{(g)} = L_r[\phi_r(t^{(g)} + T^{(g)}) - \phi_r(t^{(g)})]/(2\pi)$ and $\Delta z^{(g)} = L_r[\phi_r(t^{(g)} + T^{(g)}) - \phi_r(t^{(g)})]/(2\pi)$ $\phi_z(t^{(g)})$]/ (2π) as initial guesses to initiate Newton-Krylov-hookstep (Viswanath 2007) searches for relative periodic orbits. Here, the superscript (g) stands for 'guess'. Among 16 such searches, two converged to the time-periodic solutions of the plane-Couette flow in the HKW cell. One of these orbits was a known periodic orbit of plane-Couette flow with $(T_{po}, \Delta x_{po}, \Delta z_{po}) = (64.9, 0, 0)$ and can be found in the channelflow.org database. Since our goal here is to illustrate the utility of symmetry reduction for dynamics with spatial drifts, we do not report this orbit here, and turn our attention to the other with a non-zero drift in the streamwise direction. Figures 4(a,b) show the SRDMD exponents and spectra of the DNS window that converged to a relative periodic orbit RPO_{79,4} with $(T_{rpo}, \Delta x_{rpo}, \Delta z_{rpo}) = (79.4, 0.356L_x, 0)$. Note that the converged orbit's period is approximately 4/3 s of the DMD time window, demonstrating that SRDMD is capable of producing an initial condition for a relative periodic orbit search even when the orbit is not followed by the chaotic dynamics for a full period. This can also be seen by comparing the state-space projections of the guess episode shown in figure 4(c) to that of the converged orbit in figure 4(f) onto the subspaces spanned by the leading non-marginal SRDMD modes. Hence SRDMD successfully extends the periodic orbit detection method of Page & Kerswell (2020) to the relative periodic orbits with spatial drifts. The SRDMD of the converged orbit computed using snapshots separated by $\delta t = 1$ along one full period approximates a Fourier expansion, as indicated by the fact that the near-neutral (with Re $\lambda < 10^{-4}$) exponents are located at the harmonics of $f = 1/T_{rpo}$, as shown in figure 4(e). This is expected since continuous symmetry reduction transforms the relative periodic orbit to a periodic one, for which the DMD corresponds to a Fourier expansion (Rowley et al. 2009). For comparison, in figures 4(g,h), we show the DMD exponents corresponding to the same data set and spectra of the relative periodic orbit without reducing its symmetry, which shows no resemblance to that of a Fourier series. Finally, figure 4(i) shows the state-space projection of the converged relative periodic orbit without symmetry reduction, where the separation of the initial and final states is seen clearly. Although figure 4(i) suggests that DMD without the symmetry reduction still yields a decent approximation to the periodic orbit, the corresponding DMD spectrum has a leading non-marginal DMD eigenvalue that is negative real, i.e. non-oscillatory, as shown by the orange marker in figures 4(g,h). The difference between the initial and final states of the orbit is also visible in supplementary movie 3, where the flow structures of the initial and final states appear at the same spots only after symmetry reduction.

Figure 5(a) shows the streamwise slice phase velocity $\dot{\phi}_x$ along one period of RPO_{79.4} approximated by finite differences $\dot{\phi}_x \approx (\phi_x(t+\eta) - \phi_x(t))/\eta$ and the reconstruction equation (3.10), for which we approximated the state-space velocity as $\partial_t u \approx (u(t+\eta) - u(t))/\eta$ and used $\eta = 0.01$ for both finite difference approximations. As shown, near the midpoint of the shown time window, the phase velocity momentarily approaches $\dot{\phi} \approx -10$, the effect of which can also be seen as a fast drift in supplementary movie 3. Figure 5(b) shows that this instance coincides with a near-zero of the denominator of the reconstruction equation (3.10), which accentuates the instantaneous decrease of the numerator term, as shown in figure 5(c). This illustrates an important property of our symmetry reduction method: even though instantaneous fast oscillations can be introduced as an artefact, the net drift of an invariant solution, in this case a relative periodic orbit, is zero for the totality of the orbit, i.e. one full period.

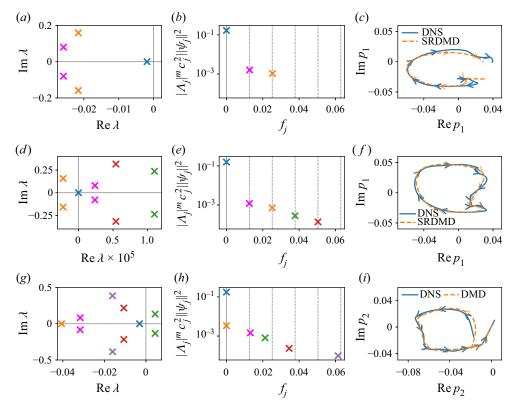


Figure 4. (a) SRDMD exponents and (b) spectrum of the episode from which the initial guess for a relative periodic orbit RPO_{79,4} is constructed. (c) State-space projection of this episode and its SRDMD approximation onto the plane spanned by the leading non-marginal SRDMD modes centred around the marginal mode. (d) SRDMD exponents and (e) spectrum of RPO_{79,4}. (f) State-space projection of RPO_{79,4} and its SRDMD approximation. (g) DMD exponents and (h) DMD spectrum of the same orbit without symmetry reduction; and (i) the corresponding state-space projections. In (b,e) and (h), $f_j = |\text{Im } \lambda_j|/2\pi$ and the dashed vertical lines correspond to multiples of the fundamental frequency $2\pi/T_{rpo}$, where T_{rpo} is the period of RPO_{79,4}.

6. Locally linear approximations by SRDMD

Through the examples of the previous section, we demonstrated how symmetry reduction enables DMD to capture the transitional/low-Re dynamics in the vicinity of the relative invariant solutions of plane-Couette flow with spatial drifts. We now turn our attention to plane-Poiseuille flow domains P2K and P5K, corresponding to Re = 2000 and 5000, respectively; see table 1. Both of these domains are significantly more complex than the settings considered in the previous section, hence searching for invariant solutions in them is impractical. As we will illustrate, one can nevertheless utilize SRDMD in this problem to discover turbulent episodes that can be approximated transiently by a low-dimensional linear expansion.

We consider turbulent channel flow simulations in P2K and P5K, each spanning a time interval [0, 2000]. We compute SRDMD of the data sets $\Xi = \begin{bmatrix} \xi_0, \xi_1, \dots, \xi_{m-1} \end{bmatrix}$ and $\Xi' = \begin{bmatrix} \xi_1, \xi_2, \dots, \xi_m \end{bmatrix}$, where ξ_n are the symmetry-reduced fluid states sampled at δt over sliding time windows of length T_w . In P2K, we took $\delta t = 1$ and $T_w \in \{30, 60, 100\}$, whereas in P5K, we set these to half of their values, i.e. $\delta t = 0.5$ and $T_w \in \{15, 30, 50\}$, approximately matching the P2K values in wall units. In order to compare different episodes and window

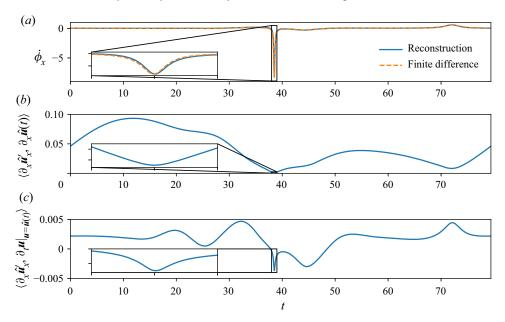


Figure 5. Time series from a full period of RPO_{79.4}. (a) The streamwise slice velocity found from the reconstruction equation (3.10) versus its approximation via finite differences of slice phases. (b) Denominator and (c) numerator of the reconstruction equation (3.10).

lengths, we construct SRDMD approximations (4.1) with $N_d = 11$ (or 12, depending on the number of complex conjugate exponents in the dominant part of the SRDMD spectrum, such that if a complex mode is in the spectrum, so is its complex conjugate). We evaluate the accuracy of SRDMD by measuring the residual

$$\bar{\mathcal{R}}(t) = \frac{1}{m} \sum_{k=0}^{m-1} \frac{\|\tilde{\xi}(t+k\,\delta t) - \xi(t+k\,\delta t)\|}{\|\xi(t+k\,\delta t)\|},\tag{6.1}$$

which is the mean relative error of the SRDMD approximation (4.1) to the symmetry-reduced DNS states in the same time window $[t, t + T_w)$. Figure 6 shows the residuals (6.1) of our SRDMD approximations with $N_d \le 12$ to the sliding windows of the turbulent channel flow data. Low-error episodes are detected along the turbulent trajectory and appear to be clustered around certain time instants, for example around $t \approx 250$, 950 and 1250 in figure 6(a), thus signalling portions of the turbulent evolution that can be well captured by a reduced linear expansion. As expected, a linear approximation is more successful for shorter times, and accordingly the dips in the $\bar{\mathcal{R}}(t)$ curves are most marked for the shortest window lengths $T_w = 30$ (P2K) and $T_w = 15$ (P5K), although they are still distinguishable for longer time windows. In the following, we decided to focus on $T_w = 60$ and $T_w = 30$ in P2K and P5K, respectively (orange curves in figure 6), which are the longest time windows of those analysed above where clear low-error episodes ($\bar{\mathcal{R}} < 0.1$) were detected. In the rest of this section, different dynamical behaviours captured by the SRDMD approximations at these time window lengths will be illustrated.

Figure 7(a) shows the SRDMD spectrum of the data window corresponding to $t \in [1280, 1340)$ in P2K, where the coloured crosses indicate the dominant part of the spectrum, and the black ones show the first three discarded modes. To illustrate the flow structures captured by SRDMD, figures 7(b-d) show three-dimensional visualizations of

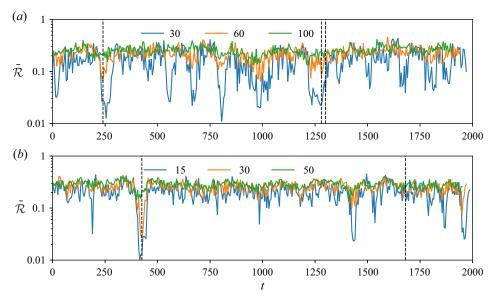


Figure 6. SRDMD residuals (6.1) in (a) the P2K domain for time windows of duration $T_w = 30$, 60, 100, and (b) the P5K domain for $T_w = 15$, 30, 50. Time windows were slid across the time series in steps $\Delta_w = 5$. Dashed vertical lines correspond to the initial times of the windows that are presented in figures 7–10.

 ψ_0 , Re ψ_1 and Im ψ_1 , respectively. In figures 7(b-d) and the rest of the flow visualizations of this paper, the red and blue isosurfaces show u = 0.5 max u and u = 0.5 min u, respectively, and the green and purple isosurfaces show $\omega_x = 0.5 \text{ max } \omega_x$ and $\omega_x = 0.5 \text{ max } \omega_x$ 0.5 min ω_x , respectively, where ω_x is the streamwise vorticity. Once again, for comparison in figure 7(e) we show the DMD spectrum, without symmetry reduction, of the same episode. For this computation, we needed a temporal resolution $\delta t = 0.1$ because the time scale associated with advection is much faster than those of the coherent structures. As visualized in figures 7(b-d), the SRDMD modes represent the full complexity of the turbulent episode that they approximate, and remarkably, their linear time evolutions exhibit generation and disappearance of coherent structures as shown in supplementary movie 4. As shown in figure 7(e), in the absence of symmetry reduction, the dominant frequency of the spectrum appears near the drift frequency $f_d = U_b/L_x \approx 0.23$, where $U_b = 2/3$ is the bulk velocity marked by a dashed line in figure 7(e). In contrast to the complex flow structures captured by the SRDMD, in this case the marginal mode (figure 7f) shows elongated structures, and the leading non-marginal DMD mode aligns with the first streamwise Fourier mode (figures 7g,h), as signified by the fact that Im ψ_1 (figure 7g) is virtually the same as Re ψ_1 (figure 7h) up to a quarter-domain shift in the x direction. We see that even for the limited time window that we consider here, the streamwise drift of channel flow completely dominates its DMD.

As illustrations of different dynamical regimes captured by SRDMD, in figure 8, we show state-space projections of several time windows and their SRDMD approximations onto the subspaces spanned by complex conjugate SRDMD modes. In figures 8(a,b), we see spiral-out/in dynamics corresponding to the low-error episodes in figure 6(a), reminiscent of similar episodes that we illustrated for a travelling wave in figures 3(c,d). In figure 8(c), we show a nearly periodic trajectory at Re = 2000, which we detected at a minimum of the periodicity indicator (5.4) with $n_h = 4$, $\mu^{max} = 0.1$ and $\varepsilon^{th} = 2 \times 10^{-3}$.

Symmetry-reduced dynamic mode decomposition

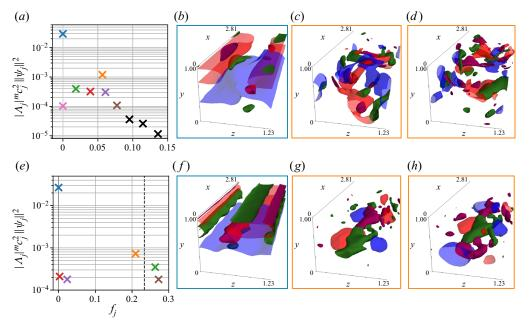


Figure 7. SRDMD in the time window $t \in [1280, 1340)$ of the P2K domain. (a) Normalized SRDMD spectrum where $f_j = |\text{Im } \lambda_j|/2\pi$. The coloured symbols correspond to the modes that are included in the sum (4.1), while the black symbols are the first three discarded modes. (b-d) Three-dimensional visualizations of the SRDMD modes $(b) \ \psi_0$, $(c) \ \text{Re } \psi_1$ and $(d) \ \text{Im } \psi_1$, where the red (blue) isosurfaces show $u = 0.5 \ \text{max } u$ ($u = 0.5 \ \text{min } u$) and the green (purple) indicate the streamwise vorticity isosurfaces $\omega_x = 0.5 \ \text{max } \omega_x$ ($\omega_x = 0.5 \ \text{min } \omega_x$). (e) DMD spectrum (without symmetry reduction) of the same episode. The dashed vertical line corresponds to the drift frequency $f_d = U_b/L_x$, where U_b is the bulk velocity. (f-h) Three-dimensional visualizations of the DMD modes. The colours of the bounding boxes in the three-dimensional visualizations correspond to the (SR)DMD modes marked with the same colours in the spectra in (a) and (e).

As expected, at Re = 5000 the dynamics is significantly more complex, nevertheless the resemblance of state-space projections of DNS data and their SRDMD approximations can also be seen in figures 8(a-c). Differently from figures 8(a,b), here we do not see simple spiral-in/out dynamics, but several instabilities at play, as illustrated by figures 8(d,e), which show the projections of the same low-error episode into the subspaces spanned by the corresponding SRDMD modes ψ_2 and ψ_4 . Finally, figure 8(f) shows a nearly periodic episode in the P5K domain detected at a minimum of the periodicity indicator (5.4) using the same parameters as P2K.

For the spiral-out event starting at t = 1280 in P2K (figure 8b), we compare the evolution of the flow structures reconstructed using SRDMD to those of the original turbulent dynamics; see figure 9 and supplementary movie 4. The SRDMD spectrum and the first two SRDMD modes for this time window were displayed in figure 7. As shown in figure 9, SRDMD can capture the evolution of streaks and rolls, visualized as isosurfaces of streamwise velocity and streamwise vorticity, respectively, with only 12 modes. In particular, it can capture the initial growth of the rolls, which then break up into smaller structures and appear to decay towards the end of the time window, while the streaks start meandering.

As our final illustration, in figure 10, we show flow states and their SRDMD approximations corresponding to the time window [425, 455) of the P5K domain.

E. Marensi, G. Yalnız, B. Hof and N.B. Budanur

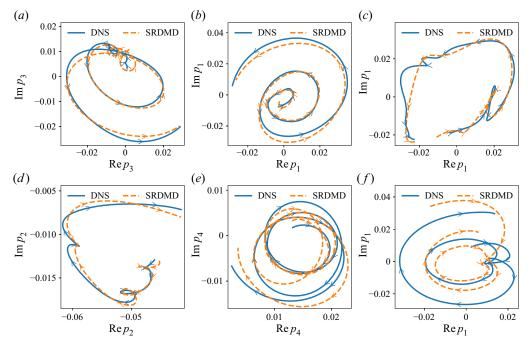


Figure 8. State-space projections of DNS trajectories and their SRDMD approximations from (a-c) the P2K domains and (d-f) the P5K domains, onto complex SRDMD modes centred around the marginal modes. The episodes correspond to (a) $t \in [240, 300)$, (b) $t \in [1280, 1340)$, (c) $t \in [1300, 1360)$ in P2K, and (d,e) $t \in [425, 455)$ and (f) $t \in [1680, 1710)$ in P5K.

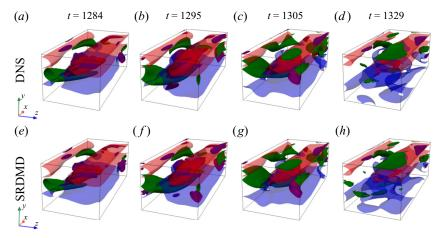


Figure 9. Three-dimensional visualizations of symmetry-reduced flow states and their SRDMD approximations for the time window $t \in [1280, 1340)$ in the P2K domain.

Although the one-to-one correspondence of vortical structures is not as evident as in the P2K configuration, the streak evolution is still captured by the SRDMD approximation.

Symmetry-reduced dynamic mode decomposition

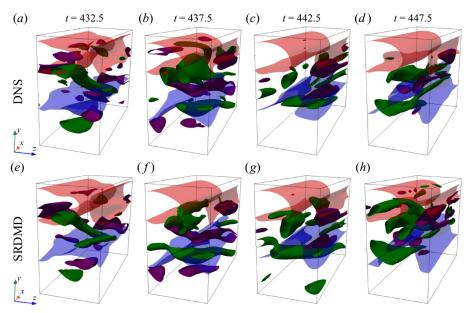


Figure 10. Three-dimensional visualizations of symmetry-reduced flow states and their SRDMD approximations for the time window $t \in [425, 455)$ in the P5K domain.

7. Conclusion and outlook

In this paper, we developed a continuous symmetry reduction method for threedimensional flows in rectangular channels and applied it to plane-Couette and plane-Poiseuille simulations at various *Re* to illustrate the necessity of symmetry reduction for preprocessing the data prior to DMD. We showed in §5 that the combination of symmetry reduction and DMD, which we named SRDMD, yields linear modal expansions that capture the stable/unstable dynamics in the vicinity of a travelling wave, whereas the standard DMD of the same data was dominated by the drifts. Moreover, utilizing SRDMD, we extended the Page & Kerswell (2020) DMD-based periodic orbit search method to relative periodic orbits and showed that a guess for a relative periodic orbit can be generated by SRDMD even when turbulence does not follow the relative periodic orbit for a full period, enabling relative periodic orbit searches that would not have been possible via recurrent flow analysis (Chandler & Kerswell 2013). In the light of recent evidence (Krygier, Pughe-Sanford & Grigoriev 2021; Yalnız, Hof & Budanur 2021; Crowley et al. 2022) that the approaches of turbulence to periodic solutions are often not for a full period, we think that SRDMD-based approaches can accelerate relative periodic orbit searches in future studies.

One of the main motivations behind studying the invariant solutions of the Navier–Stokes equations follows from the observation that, together with their stable and unstable manifolds, the invariant solutions provide 'efficient' bases for approximating chaotic dynamics in their vicinity. This is also illustrated in figure 4 of the present paper, where the state-space projection of the turbulent trajectory in figure 4(c) shows the features of the nearby relative periodic orbit, shown in figure 4(f). The main message that we hope to convey with the present paper is that such seemingly simple dynamics can also be found in more complicated settings, such as the turbulent plane-Poiseuille flow that we studied here. We would like to point out the similarities between the Poiseuille flow state-space projections shown in figures 8(a,b) and those in the vicinity of a simple

travelling wave shown in figures 3(b,c). Although the spatial structures captured by the SRDMD modes are considerably complex, as illustrated in figures 7(b,c) and 9 in the Poiseuille case, the temporal dynamics is surprisingly similar to that in the vicinity of a travelling wave. Similarly, the state-space projection of the nearly periodic Poiseuille flow episode in figure 8(c) is reminiscent of that of an actual shadowing of a relative periodic orbit by turbulence shown in figure 4(c). In the light of these observations, we speculate that a modelling paradigm wherein one searches for simple data-driven models that apply to specific state-space regions could be a viable strategy for extending dynamical systems approaches to turbulence to regimes that are more complicated than those in which invariant solutions can be found.

While symmetry reduction enables us to apply DMD to flows with continuous symmetries, it of course does not eliminate limitations that are intrinsic to DMD itself. One of these is already apparent in figure 6, where the episodes with low reconstruction error mostly disappear when the SRDMD window is extended to $T_w = 100$ and $T_w = 50$ in the P2K and P5K domains, respectively. In general, we do not expect to find low-dimensional SRDMD approximations for longer time horizons since even though DMD modes are non-orthogonal and can represent nonlinear processes such as generation of vortices, the temporal dynamics constructed by them is still linear. Recently, Linot & Graham (2020) have shown that a combination of symmetry reduction, an autoencoder and a reservoir computer can be used to approximate the spatiotemporally chaotic dynamics of the one-dimensional Kuramoto-Sivashinsky equation. Replacing DMD with such deep learning methods can extend the prediction horizon beyond what can be approximated by SRDMD. Similar to the finite time horizon, we also expect SRDMD to perform poorly in larger domains since turbulent flows have finite correlation lengths. This can be seen readily by comparing the snapshots in figure 9 to those in figure 10, where the height difference of the two domains, which have the same length and width in wall units, is apparent. Consequently, more flow structures are present in the wall-normal extent of the Re = 5000 domain, and the corresponding SRDMD approximations in figures 8(b,e) are considerably more complex. One obvious remedy to this might be replacing the L_2 inner product (2.2a,b) that we used here with one incorporating a spatial filter that isolates a shorter wall-normal extent, or any other dynamical region of interest if SRDMD is applied to a flow in a larger domain.

Finally, we would like to note that in addition to it being the first continuous symmetry reduction method for channel flows, a novel aspect of the present formulation is our optimization-based determination of the wall-normal dependence of the slice templates. Previous implementations (Willis *et al.* 2016; Budanur & Hof 2017, 2018) of the first Fourier mode slice in three-dimensional pipe flows in which both homogeneous (axial and azimuthal) and inhomogeneous (radial) directions are present relied on trial-and-error in determining the radial dependence of slice templates. The template optimization procedure developed here provides a systematic alternative to this, which we recommend for future applications of the first Fourier mode slice in similar set-ups. In hopes to lower the technical barriers for such future applications, we provide our codes in Yalnız *et al.* (2022) as examples.

Supplementary movies. Supplementary movies are available at https://doi.org/10.1017/jfm.2022.1001.

Funding. E.M. acknowledges funding from the ISTplus fellowship programme. G.Y. and B.H. acknowledge a grant from the Simons Foundation (662960, BH).

Declaration of interests. The authors report no conflict of interest.

Author ORCIDs.

- E. Marensi https://orcid.org/0000-0001-7173-4923;
- © G. Yalnız https://orcid.org/0000-0002-8490-9312;
- **B.** Hof https://orcid.org/0000-0003-2057-2754;
- N.B. Budanur https://orcid.org/0000-0003-0423-5010.

REFERENCES

- BADDOO, P.J., HERRMANN, B., MCKEON, B.J., KUTZ, J.N. & BRUNTON, S.L. 2021 Physics-informed dynamic mode decomposition (piDMD). arXiv:2112.04307.
- BUDANUR, N.B., BORRERO-ECHEVERRY, D. & CVITANOVIĆ, P. 2015a Periodic orbit analysis of a system with continuous symmetry a tutorial. *Chaos* 25 (7), 073112.
- BUDANUR, N.B. & CVITANOVIĆ, P. 2016 Unstable manifolds of relative periodic orbits in the symmetry-reduced state space of the Kuramoto–Sivashinsky system. *J. Stat. Phys.* **167** (3–4), 636–655.
- BUDANUR, N.B., CVITANOVIĆ, P., DAVIDCHACK, R.L. & SIMINOS, E. 2015b Reduction of SO(2) symmetry for spatially extended dynamical systems. *Phys. Rev. Lett.* 114 (8), 084102.
- BUDANUR, N.B., DOGRA, A.S. & HOF, B. 2019 Geometry of transient chaos in streamwise-localized pipe flow turbulence. *Phys. Rev. Fluids* 4 (10), 102401(R).
- BUDANUR, N.B. & HOF, B. 2017 Heteroclinic path to spatially localized chaos in pipe flow. *J. Fluid Mech.* **827**, R1.
- BUDANUR, N.B. & HOF, B. 2018 Complexity of the laminar-turbulent boundary in pipe flow. *Phys. Rev. Fluids* 3 (5), 054401.
- BUDANUR, N.B., SHORT, K.Y., FARAZMAND, M., WILLIS, A.P. & CVITANOVIĆ, P. 2017 Relative periodic orbits form the backbone of turbulent pipe flow. *J. Fluid Mech.* 833, 274–301.
- CHANDLER, G.J. & KERSWELL, R.R. 2013 Invariant recurrent solutions embedded in a turbulent two-dimensional Kolmogorov flow. *J. Fluid Mech.* **722**, 554–595.
- CHOSSAT, P. & LAUTERBACH, R. 2000 Methods in Equivariant Bifurcations and Dynamical Systems. World Scientific.
- CROWLEY, C.J., PUGHE-SANFORD, J.L., TOLER, W., KRYGIER, M.C., GRIGORIEV, R.O. & SCHATZ, M.F. 2022 Turbulence tracks recurrent solutions. *Proc. Natl Acad. Sci. USA* 119 (34), e2120665119.
- ECKHARDT, B., FAISST, H., SCHMIEGEL, A. & SCHNEIDER, T.M. 2007 Dynamical systems and the transition to turbulence in linearly stable shear flows. *Phil. Trans. R. Soc. Lond.* A **366** (1868), 1297–1315.
- FARANO, M., CHERUBINI, S., ROBINET, J.-C., PALMA, P.D. & SCHNEIDER, T.M. 2018 Computing heteroclinic orbits using adjoint-based methods. *J. Fluid Mech.* 858, R3.
- FARAZMAND, M. 2016 An adjoint-based approach for finding invariant solutions of Navier–Stokes equations. J. Fluid Mech. 795, 278–312.
- GIBSON, J.F., HALCROW, J. & CVITANOVIĆ, P. 2008 Visualizing the geometry of state space in plane Couette flow. *J. Fluid Mech.* **611**, 107–130.
- GIBSON, J.F., HALCROW, J. & CVITANOVIĆ, P. 2009 Equilibrium and travelling-wave solutions of plane Couette flow. *J. Fluid Mech.* **638**, 243–266.
- GIBSON, J.F., et al. 2020 Channelflow 2.0 (in preparation), https://www.channelflow.ch.
- GOLUBITSKY, M. & SCHAEFFER, D.G. 1985 Singularities and Groups in Bifurcation Theory. Springer.
- GRAHAM, M.D. & FLORYAN, D. 2021 Exact coherent states and the nonlinear dynamics of wall-bounded turbulent flows. *Annu. Rev. Fluid Mech.* 53 (1), 227–253.
- HAMILTON, J.M., KIM, J. & WALEFFE, F. 1995 Regeneration mechanisms of near-wall turbulence structures. J. Fluid Mech. 287, 317–348.
- HIRUTA, Y. & TOH, S. 2017 Intermittent direction reversals of moving spatially localized turbulence observed in two-dimensional Kolmogorov flow. *Phys. Rev.* E **96** (6), 063112.
- HOLMES, P., LUMLEY, J.L. & BERKOOZ, G. 1996 Turbulence, Coherent Structures, Dynamical Systems and Symmetry. Cambridge University Press.
- JIMÉNEZ, J. 2018a Coherent structures in wall-bounded turbulence. J. Fluid Mech. 842, P1.
- JIMÉNEZ, J. 2018b Machine-aided turbulence theory. J. Fluid Mech. 854, R1.
- JIMÉNEZ, J. & MOIN, P. 1991 The minimal flow unit in near-wall turbulence. J. Fluid Mech. 225, 213–240.
- JIMÉNEZ, J. & PINELLI, A. 1999 The autonomous cycle of near-wall turbulence. J. Fluid Mech. 389, 335–359.
- KAWAHARA, G., UHLMANN, M. & VAN VEEN, L. 2012 The significance of simple invariant solutions in turbulent flows. *Annu. Rev. Fluid Mech.* 44 (1), 203–225.
- KERSWELL, R.R. 2005 Recent progress in understanding the transition to turbulence in a pipe. *Nonlinearity* **18** (6), R17–R44.

E. Marensi, G. Yalnız, B. Hof and N.B. Budanur

- KNEER, S., SAYADI, T., SIPP, D., SCHMID, P. & RIGAS, G. 2022 Symmetry-aware autoencoders: s-PCA and s-nlPCA. arXiv:2111.02893.
- KOOPMAN, B.O. 1931 Hamiltonian systems and transformation in Hilbert space. *Proc. Natl Acad. Sci. USA* 17 (5), 315–318.
- KRYGIER, M.C., PUGHE-SANFORD, J.L. & GRIGORIEV, R.O. 2021 Exact coherent structures and shadowing in turbulent Taylor—Couette flow. *J. Fluid Mech.* 923, A7.
- KUTZ, J.N., BRUNTON, S.L., BRUNTON, B.W. & PROCTOR, J.L. 2016 *Dynamic Mode Decomposition*. Society for Industrial and Applied Mathematics.
- LINOT, A.J. & GRAHAM, M.D. 2020 Deep learning to discover and predict dynamics on an inertial manifold. *Phys. Rev.* E **101** (6), 062209.
- LU, H. & TARTAKOVSKY, D.M. 2020 Lagrangian dynamic mode decomposition for construction of reduced-order models of advection-dominated phenomena. J. Comput. Phys. 407, 109229.
- MENDIBLE, A., BRUNTON, S.L., ARAVKIN, A.Y., LOWRIE, W. & KUTZ, J.N. 2020 Dimensionality reduction and reduced-order modeling for traveling wave physics. *Theor. Comput. Fluid Dyn.* **34** (4), 385–400.
- MEZIĆ, I. 2005 Spectral properties of dynamical systems, model reduction and decompositions. *Nonlinear Dyn.* **41** (1–3), 309–325.
- PAGE, J. & KERSWELL, R.R. 2019 Koopman mode expansions between simple invariant solutions. *J. Fluid Mech.* 879, 1–27.
- PAGE, J. & KERSWELL, R.R. 2020 Searching turbulence for periodic orbits with dynamic mode decomposition. J. Fluid Mech. 886, A28.
- POPE, S.B. 2000 Turbulent Flows. Cambridge University Press.
- ROWLEY, C.W. & DAWSON, S.T. 2017 Model reduction for flow analysis and control. *Annu. Rev. Fluid Mech.* **49** (1), 387–417.
- ROWLEY, C.W. & MARSDEN, J.E. 2000 Reconstruction equations and the Karhunen–Loéve expansion for systems with symmetry. *Physica D* 142, 1–19.
- ROWLEY, C.W., MEZIĆ, I., BAGHERI, S., SCHLATTER, P. & HENNINGSON, D.S. 2009 Spectral analysis of nonlinear flows. *J. Fluid Mech.* **641**, 115–127.
- SCHMID, P. & SESTERHENN, J. 2008 Dynamic mode decomposition of numerical and experimental data. In 61st Annual Meeting of the APS Division of Fluid Dynamics, Bull. Am. Phys. Soc., vol. 53 (15), pp. MR-007, http://meetings.aps.org/link/BAPS.2008.DFD.MR.7.
- SCHMID, P.J. 2010 Dynamic mode decomposition of numerical and experimental data. *J. Fluid Mech.* **656**, 5–28.
- SCHOPPA, W. & HUSSAIN, F. 2002 Coherent structure generation in near-wall turbulence. *J. Fluid Mech.* **453**, 57–108.
- SESTERHENN, J. & SHAHIRPOUR, A. 2019 A characteristic dynamic mode decomposition. *Theor. Comput. Fluid Dyn.* **33** (3–4), 281–305.
- SIROVICH, L. 1987a Turbulence and the dynamics of coherent structures. I. Coherent structures. Q. Appl. Maths 45 (3), 561–571.
- SIROVICH, L. 1987b Turbulence and the dynamics of coherent structures. II. Symmetries and transformations. *Q. Appl. Maths* **45** (3), 573–582.
- SIROVICH, L. 1989 Chaotic dynamics of coherent structures. Physica D 37 (1), 126-145.
- SURI, B., PALLANTLA, R.K., SCHATZ, M.F. & GRIGORIEV, R.O. 2019 Heteroclinic and homoclinic connections in a Kolmogorov-like flow. *Phys. Rev.* E **100** (1), 013112.
- SURI, B., TITHOF, J., GRIGORIEV, R.O. & SCHATZ, M.F. 2017 Forecasting fluid flows using the geometry of turbulence. *Phys. Rev. Lett.* 118 (11), 114501.
- SURI, B., TITHOF, J., GRIGORIEV, R.O. & SCHATZ, M.F. 2018 Unstable equilibria and invariant manifolds in quasi-two-dimensional Kolmogorov-like flow. *Phys. Rev.* E **98** (2), 023105.
- Trefethen, L.N. & Bau, D. 1997 Numerical Linear Algebra. SIAM.
- Tu, J.H., Rowley, C.W., Luchtenburg, D.M., Brunton, S.L. & Kutz, J.N. 2014 On dynamic mode decomposition: theory and applications. *J. Comput. Dyn.* 1 (2), 391–421.
- VAN VEEN, L. & KAWAHARA, G. 2011 Homoclinic tangle on the edge of shear turbulence. *Phys. Rev. Lett.* **107** (11), 114501.
- VISWANATH, D. 2007 Recurrent motions within plane Couette turbulence. J. Fluid Mech. 580, 339–358.
- WALEFFE, F. 1997 On a self-sustaining process in shear flows. *Phys. Fluids* **9** (4), 883–900.
- WALEFFE, F. 2001 Exact coherent structures in channel flow. J. Fluid Mech. 435, 93-102.
- WALEFFE, F. 2003 Homotopy of exact coherent structures in plane shear flows. Phys. Fluids 15 (6), 1517–1534.
- WILLIS, A.P., SHORT, K.Y. & CVITANOVIĆ, P. 2016 Symmetry reduction in high dimensions, illustrated in a turbulent pipe. *Phys. Rev.* E **93** (2), 022204.

Symmetry-reduced dynamic mode decomposition

YALNIZ, G., HOF, B. & BUDANUR, N.B. 2021 Coarse graining the state space of a turbulent flow using periodic orbits. *Phys. Rev. Lett.* **126** (24), 244502.

YALNIZ, G., MARENSI, E. & BUDANUR, N.B. 2022 SRDMD code and data. Our DMD tools and the data presented in this paper are available at https://doi.org/10.5281/zenodo.7418845.