



# Diffusiophoretic propulsion of an isotropic active colloidal particle near a finite-sized disk embedded in a planar fluid-fluid interface

## Abdallah Daddi-Moussa-Ider<sup>1</sup>, Andrej Vilfan<sup>1,2</sup> and Ramin Golestanian<sup>1,3</sup>,†

<sup>1</sup>Max Planck Institute for Dynamics and Self-Organization (MPIDS), 37077 Göttingen, Germany

<sup>2</sup>Jožef Stefan Institute, 1000 Ljubljana, Slovenia

<sup>3</sup>Rudolf Peierls Centre for Theoretical Physics, University of Oxford, Oxford OX1 3PU, United Kingdom

(Received 29 September 2021; revised 1 February 2022; accepted 28 February 2022)

Breaking spatial symmetry is an essential requirement for phoretic active particles to swim at low Reynolds number. This fundamental prerequisite for swimming at the micro scale is fulfilled either by chemical patterning of the surface of active particles or alternatively by exploiting geometrical asymmetries to induce chemical gradients and achieve self-propulsion. In the present paper, a far-field analytical model is employed to quantify the leading-order contribution to the induced phoretic velocity of a chemically homogeneous isotropic active colloid near a finite-sized disk of circular shape resting on an interface separating two immiscible viscous incompressible Newtonian fluids. To this aim, the solution of the phoretic problem is formulated as a mixed-boundary-value problem that is subsequently transformed into a system of dual integral equations on the inner and outer domains. Depending on the ratio of different involved viscosities and solute solubilities, the sign of phoretic mobility and chemical activity, as well as the ratio of particle-interface distance to the radius of the disk, the isotropic active particle is found to be repelled from the interface, be attracted to it, or reach a stable hovering state and remain immobile near the interface. Our results may prove useful in controlling and guiding the motion of self-propelled phoretic active particles near aqueous interfaces.

Key words: active matter

## 1. Introduction

The emerging field of active soft matter physics has gained considerable attention in the biophysics and bioengineering communities recently (Lauga & Powers 2009; Elgeti,

†Email address for correspondence: ramin.golestanian@ds.mpg.de

© The Author(s), 2022. Published by Cambridge University Press. This is an Open Access article, distributed under the terms of the Creative Commons Attribution licence (https://creativecommons.org/licenses/by/4.0/), which permits unrestricted re-use, distribution, and reproduction in any medium, provided the original work is properly cited.

Winkler & Gompper 2015; Bechinger *et al.* 2016; Gompper *et al.* 2020). Over the past few years, there has been a mounting research interest in designing and developing self-propelling microswimmers as they are set forth as model systems for understanding the fundamentals of out-of-equilibrium phenomena in physiology and cellular biology. Synthetic man-made self-propelled active swimmers are capable of propelling themselves autonomously through a liquid by converting the energy extracted from their surrounding host environment into useful mechanical work. They are thought to hold great promise for future biomedical and clinical applications such as drug delivery, biopsy, precision nanosurgery, diagnostic histopathology, and transport of curative substances to tumour cells and inflammation sites (Gao & Wang 2014). Suspensions of active components have been shown to lead to the emergence of a wealth of intriguing collective phenomena and fascinating spatiotemporal patterns. Prime examples include the motility-induced phase separation (Tailleur & Cates 2008; Speck *et al.* 2014), propagating density waves and swarms (Grégoire & Chaté 2004; Menzel 2012), and the emergence of active meso-scale turbulence (Wensink *et al.* 2012; Dunkel *et al.* 2013; Doostmohammadi *et al.* 2018).

Phoretic self-propulsion is a well-established mechanism of choice in active matter research (Illien, Golestanian & Sen 2017). Unlike most of the remotely actuated swimmers that rely fully on an external field to propel themselves through aqueous media (Dreyfus et al. 2005; Wang et al. 2014; Han, Shields IV & Velev 2018; Driscoll & Delmotte 2019), self-phoretic swimmers stand apart since they can achieve intrinsic self-propulsion solely by exploiting local physico-chemical interactions with the surrounding fluid medium, while inherently fulfilling the force- and torque-free constraints required for swimming at the micron scale (Golestanian, Liverpool & Ajdari 2005, 2007). Phoretic active colloids can be set to motion through an effective slip velocity resulting from local concentration gradients induced via surface chemical reactions (Sharifi-Mood, Koplik & Maldarelli 2013; Michelin & Lauga 2014; Ibrahim, Golestanian & Liverpool 2017). Various theoretical works have been devoted to uncovering the effect of particle shape (Popescu et al. 2010; Nourhani & Lammert 2016; Michelin & Lauga 2017; Ibrahim, Golestanian & Liverpool 2018) and geometric confinement (Uspal et al. 2016; Mozaffari et al. 2016; Choudhary et al. 2021) on the behaviour and dynamics of self-phoretic particles. The collective behaviour of multiple phoretic particles has been studied in a number of different contexts (Golestanian 2012; Gelimson et al. 2016; Saha, Ramaswamy & Golestanian 2019).

Breaking the spatial symmetry is a main prerequisite to achieve phoretic self-propulsion at the low Reynolds numbers (Golestanian *et al.* 2005). From an experimental standpoint, the most commonly followed approach to fulfil this physical requirement consists of chemically patterning the surface of active colloidal particles (Howse *et al.* 2007; Walther & Müller 2013; Ebbens *et al.* 2014; Das *et al.* 2015; Simmchen *et al.* 2016; Ebbens & Gregory 2018; Zhou *et al.* 2019; Campbell *et al.* 2019; Popescu 2020). An alternative route to accomplishing self-phoretic locomotion without the need for micro-patterning is based on exploiting geometrical asymmetries to induce chemical gradients (Michelin & Lauga 2015). Indeed, isotropic self-phoretic particles can swim by means of phoretic and hydrodynamic interactions with other inert (non-motile) particles by forming dynamical clusters of anisotropic geometry (Soto & Golestanian 2014; Varma, Montenegro-Johnson & Michelin 2018; Agudo-Canalejo & Golestanian 2019; Nasouri & Golestanian 2020). Meanwhile, Lisicki, Michelin & Lauga (2016) demonstrated that internal phoretic flows can be induced solely by geometric asymmetries of chemically homogeneous surfaces.

In the present contribution, we employ a far-field approach to examine the diffusiophoretic motion of an isotropic active colloidal particle of spherical shape

## Diffusiophoresis near a finite-sized disk

positioned near a finite-sized disk resting on a planar interface separating two immiscible fluid media. Even though several previous studies have examined in great detail the case of diffusiophoresis near a no-slip wall or a fluid–fluid interface of infinite extent, to the best of our knowledge, none of these works has addressed the question of how finite-size effects could alter the swimming dynamics of active colloids near confining boundaries. In a large variety of biologically relevant applications, accounting for finite-sized effects is of crucial importance to achieve a reliable and accurate description of different transport mechanisms at the micron scale. The present contribution is a first step towards characterizing such finite-size effects, paving the way for future theoretical investigations.

Here, we consider the situation in which the system preserves its axial symmetry. Despite its apparent simplicity, we will show that the point-particle approximation employed throughout this work, which has been used widely in the context of particle motion under confinement (Spagnolie & Lauga 2012), has again proven to capture the system behaviour in a surprisingly accurate way. More elaborate analytical models that describe the behaviour of a truly extended particle of finite size could be the subject of future works in this topic.

We formulate the phoretic problem as a classical mixed-boundary-value problem, which we subsequently transform into a system of dual integral equations on the inner and outer domain boundaries. We perform an explicit calculation of the hydrodynamic flow field by making use of the Lorentz reciprocal theorem in fluid mechanics (Masoud & Stone 2019) to yield an analytical expression of the induced phoretic velocity normal to the interface. Moreover, we compare favourably our analytical predictions with fully resolved numerical boundary integral solutions. More importantly, we find that the active particle can be repelled from or attracted to the interface depending on the particle–interface distance relative to the disk size, the ratios of fluid viscosities, and solubilities of species in the two media bounded by the interface, in addition to the sign of the phoretic mobility and chemical activity. Consequently, the self-phoretic swimming behaviour can be controlled by tuning the physical and geometrical properties of the system adequately.

## 2. Problem formulation

We examine the axisymmetric motion of a spherical active colloidal particle near a thin impermeable circular disk, resting on a flat fluid-fluid interface. The interface extends infinitely in the plane z = 0. The active particle is coated with a catalyst that promotes a chemical reaction converting fuel molecules to products. We denote by the subscript + the parameters and variables in the upper fluid domain above the interface, for which z > 0, and by the subscript - the parameters and variables in the region occupied by the fluid underneath the interface, for which z < 0. Here, we consider a general situation in which the interface separates two immiscible fluids with different properties such as alkane/water interfaces. We assume that the fluids in both domains are Newtonian and incompressible, with uniform dynamic viscosities  $n_+$ . An infinitely-thin disk of radius R is positioned within the plane z = 0 separating the two immiscible fluids. In addition, we suppose that the disk is chemically inert and is rigidly anchored at the interface. Accordingly, the disk remains motionless. The active particle of radius a is immersed fully in the upper fluid medium at position h on the symmetry axis of the disk. We denote by  $D_{\pm}$  the diffusion coefficients of the fuel molecules in each fluid compartment; see Figure 1 for a schematic illustration of the system under investigation. In the following, we employ a far-field approach to describe the induced hydrodynamic and concentration fields. We note that

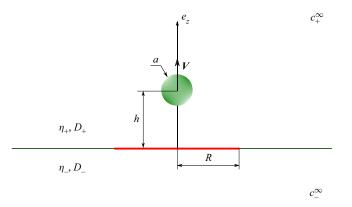


Figure 1. Schematic illustration of the system set-up. An active isotropic particle of radius *a* is located at position *h* on the axis of an impermeable no-slip disk of radius *R*. The disk is embedded in an interface between two mutually immiscible fluids with dynamic viscosities  $\eta_{\pm}$ . We denote by  $D_{\pm}$  the diffusion coefficient of the chemical, and by  $c_{\pm}^{\infty}$  the equilibrium far-field concentration of the solute in each fluid domain.

the effect of thermal noise as well as number fluctuations in the chemical field have been ignored throughout our calculations (Golestanian 2009).

## 2.1. Equations for the concentration field

We suppose that the surface of the active particle emits or absorbs the solute with a uniform flux density Q such that

$$-D_{+} \left. \frac{\partial c_{+}}{\partial r} \right|_{r=a} = Q, \tag{2.1}$$

wherein Q can be positive or negative depending on whether the catalytic reaction is associated with a production (emission) or annihilation (absorption) of the solute.

At low Péclet numbers, the advection of the solute by the flow is negligible in relation to diffusion. Under these conditions, the evaluation of the solute distribution can be decoupled from that of the fluid flow. Accordingly, the stationary concentrations in the upper and lower domains are described by the Laplace equation

$$\nabla^2 c_{\pm}(\mathbf{r}) = 0. \tag{2.2}$$

Equation (2.2) is subject to the boundary conditions of fixed concentration  $c_{\pm}^{\infty}$  far away from the active particle as  $|\mathbf{r}| \to \infty$ . The surface of the finite-sized disk imposes a no-flux boundary condition

$$\left. \frac{\partial c_{\pm}}{\partial z} \right|_{z=0} = 0 \quad (\rho < R).$$
(2.3)

Outside the disk, the fluid-fluid interface requires a continuous chemical flux,

$$D_{+} \frac{\partial c_{+}}{\partial z} = D_{-} \frac{\partial c_{-}}{\partial z} \Big|_{z=0} \quad (\rho > R).$$
(2.4)

We define the dimensionless number

$$\lambda = \frac{D_{-}}{D_{+}} = \frac{\eta_{+}}{\eta_{-}},\tag{2.5}$$

assuming that the Stokes–Einstein relation is valid for diffusion in both domains.

In addition, we allow different solubilities of the chemical in the two liquid media (Domínguez *et al.* 2016; Malgaretti & Harting 2021), leading to a discontinuity in concentration at the interface

$$\ell c_{+} = c_{-}|_{z=0} \quad (\rho > R), \tag{2.6}$$

where  $\ell$  is the partition constant. In an unperturbed fluid, it determines the ratio between equilibrium concentrations as  $\ell = c_{-}^{\infty}/c_{+}^{\infty}$ .

Equation (2.6) describes the discontinuity at the interface of the concentration field of the solute as a result of the difference in solubilities of species (Malgaretti, Popescu & Dietrich 2018). Accordingly, we consider that the role of the interface is simply to permit a jump in the concentration field as a result of their distinct solvation energies.

#### 2.2. Phoretic propulsion

We consider the frequently employed assumption of a short-range potential between the particle and solute molecules such that mutual interactions are limited to a thin boundary layer surrounding the active particle (Golestanian *et al.* 2005, 2007). Accordingly, the slip velocity at the surface of the active colloid,  $S_P$ , can be obtained from the tangential gradient of the concentration field as

$$\boldsymbol{v}_{S} = \mu \boldsymbol{\nabla}_{\parallel} \boldsymbol{c}_{+} \big|_{\mathcal{S}_{P}}, \qquad (2.7)$$

with  $\mu$  denoting the phoretic mobility that is defined from the profile of the local interaction potential between the particle and solute molecules. In addition,  $\nabla_{\parallel}(\cdot) = (r^{-1}\partial(\cdot)/\partial\theta) e_{\theta}$  stands for the tangential gradient along the surface of the sphere.

#### 3. Solution for the concentration field

In the far-field limit, the active particle can be approximated conveniently as a point source. We express the solution of the Laplace equations for the concentration field in both fluid domains as a sum of a direct contribution C and the contributions of the boundary or the flux across the boundary  $c_{\pm}^*$ :

$$c_{+} = c_{+}^{\infty} + C + c_{+}^{*}, \quad c_{-} = c_{-}^{\infty} + c_{-}^{*}.$$
 (3.1*a*,*b*)

Here, C is the solution of (2.2) in an unbounded fluid medium subject to the constant flux boundary condition at the surface of the active particle stated by (2.1). Specifically,

$$C(\rho, z) = K \left(\rho^2 + (z - h)^2\right)^{-1/2},$$
(3.2)

where we have defined the length scale  $K = a^2 Q/D_+$ .

In addition,  $c_{\pm}^*$  are the complementary (also often referred to as the image) solutions that are required to satisfy the boundary conditions prescribed at the fluid-fluid interface as well as at the surface of the finite-sized disk. Being harmonic functions, we express the image solutions in terms of Fourier-Bessel integrals of the form

$$c_{\pm}^{*}(\rho, z) = \int_{0}^{\infty} A_{\pm}(q) \, \mathbf{J}_{0}(q\rho) \, \mathrm{e}^{-q|z|} \, \mathrm{d}q, \qquad (3.3)$$

with  $J_0$  denoting the zeroth-order Bessel function of the first kind. Moreover, the wavenumber-dependent functions  $A_{\pm}(q)$  will be determined subsequently from the underlying boundary conditions.

#### A. Daddi-Moussa-Ider, A. Vilfan and R. Golestanian

## 3.1. Formulation of the dual integral equations

The equations for the inner problem ( $\rho < R$ ) can be obtained readily by inserting (3.1*a,b*) into (2.3), prescribing the no-flux boundary condition at the surface of the finite-sized disk, to obtain

$$\int_0^\infty q A_+(q) \operatorname{J}_0(q\rho) \,\mathrm{d}q = \left. \frac{\partial C}{\partial z} \right|_{z=0} \quad (\rho < R), \tag{3.4a}$$

$$\int_0^\infty q A_-(q) \, \mathbf{J}_0(q\rho) \, \mathrm{d}q = 0 \quad (\rho < R).$$
(3.4b)

On the other hand, the equations for the outer problem ( $\rho > R$ ) follow from applying the boundary conditions imposed at the fluid–fluid interface given by (2.4) and (2.6):

$$\int_{0}^{\infty} q \left( A_{+}(q) + \lambda A_{-}(q) \right) \mathbf{J}_{0}(q\rho) \, \mathrm{d}q = \left. \frac{\partial C}{\partial z} \right|_{z=0} \quad (\rho > R), \tag{3.5a}$$

$$\int_0^\infty (A_-(q) - \ell A_+(q)) \operatorname{J}_0(q\rho) \,\mathrm{d}q = \ell C|_{z=0} \quad (\rho > R).$$
(3.5b)

Equations (3.4) and (3.5) form a system of dual integral equations for  $A_{\pm}(q)$  on the inner and outer domain boundaries. Analytical solutions of such types of integral equations with Bessel function kernels can often be obtained by employing the theory of Mellin transforms (Titchmarsh 1948; Tranter 1951). However, we choose to follow an alternative strategy using the well-established solution approach described by Sneddon (1960) and Copson (1961). In particular, we will show that the present system of dual integral equations can be reduced eventually to classical Abel integral equations, amenable to inversion in explicit form. We note that previously, this solution approach has been utilised frequently to solve diverse flow problems involving finite-sized boundaries. These include the determination of the viscous flow field induced by various types of singularities acting near an elastic disk possessing shear and bending deformation modes (Daddi-Moussa-Ider, Kaoui & Löwen 2019; Daddi-Moussa-Ider 2020), near a no-slip disk (Kim 1983; Daddi-Moussa-Ider et al. 2020a, 2021), or between two coaxially positioned rigid disks of the same size (Daddi-Moussa-Ider et al. 2020b; Daddi-Moussa-Ider 2022). The present approach has also been employed to determine the electrostatic potential in a circular plate capacitor with disks of different radii (Paffuti et al. 2016).

#### 3.2. Solution of the dual integral equations

By combining the equations for the inner problem given by (3.4) and invoking (3.5a), it follows that

$$\int_0^\infty q \left( A_+(q) + \lambda A_-(q) \right) \mathcal{J}_0(q\rho) \,\mathrm{d}q = \left. \frac{\partial C}{\partial z} \right|_{z=0}$$
(3.6)

applies for all values of  $\rho$ . Accordingly, the Hankel transform can be applied on both sides of the equation to obtain

$$A_{+}(q) + \lambda A_{-}(q) = \int_{0}^{\infty} \left. \frac{\partial C}{\partial z} \right|_{z=0} \operatorname{J}_{0}(q\rho) \rho \,\mathrm{d}\rho, \qquad (3.7)$$

which, upon inserting the expression for  $C(\rho, z)$  given by (3.2), leads us to

$$A_{+}(q) + \lambda A_{-}(q) = K e^{-qh}.$$
(3.8)

To satisfy the equations for the outer domain, we choose a solution of the integral form

$$A_{-}(q) - \ell A_{+}(q) = \ell K e^{-qh} + \int_{0}^{R} f(t) \sin(qt) dt \quad (\rho > R),$$
(3.9)

where we have defined the integral functions

$$\mathcal{L}_m^n(\rho, t) = \int_0^\infty \mathbf{J}_n(q\rho) \sin\left(qt + m\frac{\pi}{2}\right) \mathrm{d}q,\tag{3.10}$$

for  $m, n \in \{0, 1\}$ . It can be checked readily that (3.5*b*) is satisfied because  $\mathcal{L}_0^0(\rho, t) = 0$  for  $t < R < \rho$  (see (A 1) in Appendix A.) Solving (3.8) and (3.9) for  $A_{\pm}(q)$  yields

$$A_{+}(q) = K\Lambda_{1}e^{-qh} + \lambda M(q), \qquad (3.11a)$$

$$A_{-}(q) = K\Lambda_2 e^{-qh} - M(q), \qquad (3.11b)$$

where we have defined  $\Lambda_1 = (1 - \lambda \ell)/(1 + \lambda \ell)$  and  $\Lambda_2 = 2\ell/(1 + \lambda \ell)$ . Moreover,

$$M(q) = -\frac{1}{1 + \lambda \ell} \int_0^R f(t) \sin(qt) \, \mathrm{d}t.$$
 (3.12)

Substituting the expressions for  $A_{\pm}(q)$  given by (3.11) into either integral equation for the inner problem given by (3.4) yields

$$\int_0^\infty q \, M(q) \, \mathcal{J}_0(q\rho) \, \mathrm{d}q = \frac{\Lambda_2 K h}{\left(\rho^2 + h^2\right)^{3/2}} \quad (\rho < R).$$
(3.13)

To proceed further, we employ integration by parts to obtain

$$\int_{0}^{R} qf(t)\sin(qt) \, \mathrm{d}t = \varphi(q) + \int_{0}^{R} f'(t)\cos(qt) \, \mathrm{d}t, \qquad (3.14)$$

wherein  $\varphi(q) = f(0) - f(R) \cos(qR)$ . Correspondingly, (3.13) can be expressed

$$\int_0^R \mathcal{L}_1^0(\rho, t) f_2'(t) \, \mathrm{d}t = G(\rho) \quad (\rho < R), \tag{3.15}$$

where we have interchanged the order of integration with respect to t and q, and defined for convenience

$$G(\rho) = -\frac{2\ell Kh}{\left(\rho^2 + h^2\right)^{3/2}} - f(0) \mathcal{L}_1^0(\rho, 0) + f(R) \mathcal{L}_1^0(\rho, R).$$
(3.16)

It follows from (A 1) that  $\mathcal{L}_1^0(\rho, 0) = 1/\rho$  and  $\mathcal{L}(\rho, R) = 0$  (because  $\rho < R$  holds in the inner domain). Then (3.15) simplifies to

$$\int_{0}^{\rho} \frac{f'(t) \, \mathrm{d}t}{\left(\rho^2 - t^2\right)^{1/2}} = -\frac{2\ell Kh}{\left(\rho^2 + h^2\right)^{3/2}} - \frac{f(0)}{\rho}.$$
(3.17)

Since f(0) is required to vanish for (3.17) to be defined at  $\rho = 0$ , the resulting equation for f(t) reduces to a classical Abel integral equation. The latter represents a special form of the Volterra equation of the first kind possessing a weakly singular kernel (Carleman 1921; Smithies 1958; Anderssen, De Hoog & Lukas 1980). It admits a unique solution if and

only if the radial function on the right-hand side is a continuously differentiable function (Carleman 1922; Tamarkin 1930; Whittaker & Watson 1996). Its solution is obtained as

$$f(t) = -\frac{4}{\pi} \frac{\ell K t}{t^2 + h^2}.$$
(3.18)

By inserting the latter expression for f(t) into (3.12), we obtain

$$M(q) = \Lambda_2 K \int_0^R \frac{2}{\pi} \frac{t \sin(qt)}{t^2 + h^2} dt.$$
 (3.19)

In particular, in the limit  $R \to \infty$  corresponding to an infinitely extended impermeable wall, we get  $M(q) = \Lambda_2 K e^{-qh}$ , leading to  $A_+(q) = K e^{-qh}$  and  $A_-(q) = 0$ .

Finally, by inserting the expression for M(q) into (3.11) and substituting the resulting expressions of  $A_{\pm}(q)$  into (3.3), the solutions for the concentration field are obtained as

$$c_{+}^{*}(\rho, z) = \Lambda_{1} C(\rho, -z) + \lambda \tilde{c}(\rho, z), \qquad (3.20a)$$

$$c_{-}^{*}(\rho, z) = \Lambda_2 C(\rho, +z) - \tilde{c}(\rho, z).$$
(3.20b)

The first term in each expression is a simple image  $C(\rho, \pm z)$  that describes the effect of the fluid–fluid interface. The second term,  $\tilde{c}(\rho, z)$ , can be interpreted as the field induced by an effective source dipole distribution in the boundary that compensates the flux across the interface, such that the superposition of both terms obeys the zero-flux boundary condition. Here, the contribution resulting from the presence of the impermeable disk can be written in the form of a definite integral as

$$\tilde{c}(\rho, z) = \Lambda_2 K \int_0^R \frac{2}{\pi} \frac{t \mathcal{U}(\rho, z, t)}{t^2 + h^2} \, \mathrm{d}t, \qquad (3.21)$$

where we have defined

$$\mathcal{U}(\rho, z, t) = \int_0^\infty \mathbf{J}_0(q\rho) \sin(qt) \,\mathrm{e}^{-q|z|} \,\mathrm{d}q. \tag{3.22}$$

We will show below that an analytical evaluation of the latter improper integral is possible by invoking concepts from complex analysis. Using the substitution  $u = q\rho$ , we obtain

$$\mathcal{U}(\rho, z, t) = \rho^{-1} \operatorname{Im} \left\{ \int_0^\infty J_0(u) \, \mathrm{e}^{-su} \, \mathrm{d}u \right\},\tag{3.23}$$

with  $s = (|z| - it)/\rho$ . By recalling the Laplace transform of  $J_0(u)$ , which is given by  $(1 + s^2)^{-1/2}$ , we obtain

$$\mathcal{U}(\rho, z, t) = \operatorname{Im}\left\{ \left( \rho^2 + (|z| - \mathrm{i}t)^2 \right)^{-1/2} \right\}.$$
(3.24)

Further, by evaluating the imaginary part, (3.24) can be expressed in the form

$$\mathcal{U}(\rho, z, t) = \left( \left( U - V \right) / 2 \right)^{1/2} / U, \tag{3.25}$$

where we have defined

$$U = \left( \left( \rho^2 + z^2 + t^2 \right)^2 - \left( 2\rho t \right)^2 \right)^{1/2}, \quad V = \rho^2 + z^2 - t^2.$$
(3.26*a*,*b*)

In the special case  $R \to \infty$ , representing an infinitely extended impermeable wall, the image solution  $c^*_+(\rho, z) = C(\rho, -z)$ ,  $c^*_-(\rho, z) = 0$  is recovered by noting that (see

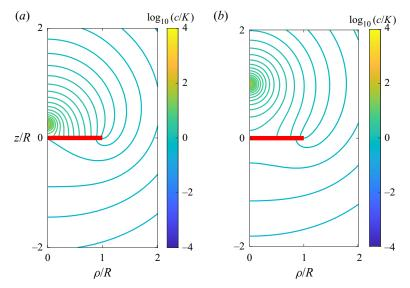


Figure 2. Contour plots of the scaled concentration field around an active particle positioned at (a) h/R = 0.25 and (b) h/R = 1 on the axis of a finite-sized impermeable disk of radius *R* (shown in red) resting on a fluid–fluid interface with viscosity ratio  $\lambda = 1$  and solubility ratio  $\ell = 1$ .

Appendix B for the proof)

$$\int_0^\infty \frac{t\mathcal{U}(\rho, z, t)}{t^2 + h^2} \, \mathrm{d}t = \frac{\pi}{2} \left(\rho^2 + (|z| + h)^2\right)^{-1/2}.$$
(3.27)

Exemplary contour plots illustrating the lines of equal concentration, also sometimes called isopleths, are shown in figure 2 for two different singularity positions above the interface while keeping the viscosity and solubility ratios equal to 1. The presence of the disk introduces an asymmetry in the form assumed by the lines of equal concentration owing to the no-flux boundary condition imposed at the surface of the disk. Analogous contour plots are shown in figure 3 upon varying the ratio of solubility between the two media.

### 4. Phoretic velocity

Al low Reynolds numbers, the dynamics of the viscous Newtonian fluids in the two fluid domains is governed by the steady Stokes equations (Kim & Karrila 2013)

$$\nabla \cdot \boldsymbol{v}_{\pm} = 0, \tag{4.1a}$$

$$-\nabla p_{\pm} + \eta_{\pm} \nabla^2 \boldsymbol{v}_{\pm} = 0, \qquad (4.1b)$$

where  $v_{\pm}$  denotes the flow velocity, and  $p_{\pm}$  denotes the pressure.

#### 4.1. Lorentz reciprocal theorem

In lieu of solving directly the governing equations for fluid motion for the prescribed boundary conditions, we follow an alternative route based on the Lorentz reciprocal theorem (Stone & Samuel 1996; Happel & Brenner 2012). This approach has been used extensively in the context of phoretic swimming to determine the propulsion velocity of

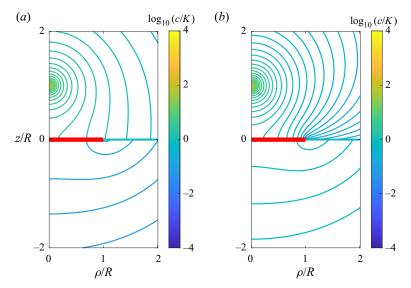


Figure 3. Contour plots of the scaled concentration field around an active particle positioned at h/R = 0.5 for  $\lambda = 1$  and solubility ratios (a)  $\ell = 0.1$  and (b)  $\ell = 10$ .

chemically active colloids suspended in an unbounded fluid medium (Popescu, Uspal & Dietrich 2016; Oshanin, Popescu & Dietrich 2017), close to a planar no-slip wall (Crowdy 2013; Uspal *et al.* 2015; Yariv 2016), and near a chemically patterned surface (Uspal *et al.* 2018; Popescu, Uspal & Dietrich 2017), or to compute the stresslet field induced by active swimmers (Lauga & Michelin 2016). Further, the reciprocal theorem has been adapted to describe the phoretic interaction of two active Janus particles (Sharifi-Mood, Mozaffari & Córdova-Figueroa 2016; Nasouri & Golestanian 2020), or to investigate the behaviour of a self-propelled active particle in a complex fluid (Lauga 2014; Elfring 2017).

According to the reciprocal theorem, two distinct solutions of the Stokes equations  $(v, \sigma)$  and  $(\hat{v}, \hat{\sigma})$  within the same fluid domain  $\mathcal{D}$  bounded by a surface S are related to each other via

$$\int_{\mathcal{S}} \boldsymbol{n} \cdot \boldsymbol{\sigma} \cdot \hat{\boldsymbol{v}} \, \mathrm{d}S = \int_{\mathcal{S}} \boldsymbol{n} \cdot \hat{\boldsymbol{\sigma}} \cdot \boldsymbol{v} \, \mathrm{d}S, \tag{4.2}$$

with n denoting the unit vector normal to the surface S pointing into the fluid domain. In the following, unhatted and hatted quantities will be used to refer to the flow properties in the main and model (also sometimes called auxiliary and dual) problems, respectively.

The reciprocal theorem can be extended easily to multiple fluid domains with continuity of velocity and stress at their interfaces. We will demonstrate in the following that the underlying boundary conditions imply a vanishing contribution to the surface integral over the fluid–fluid interface (Sellier & Pasol 2011). By decomposing the fluid domain on both sides of the fluid–fluid interface, the reciprocal theorem in the upper domain is expressed as

$$\int_{\mathcal{S}_P} \left( \boldsymbol{v}_+ \cdot \hat{\boldsymbol{\sigma}}_+ - \hat{\boldsymbol{v}}_+ \cdot \boldsymbol{\sigma}_+ \right) \cdot \boldsymbol{n} \, \mathrm{d}S + \int_{\mathcal{S}_I} \left( \boldsymbol{v}_+ \cdot \hat{\boldsymbol{\sigma}}_+ - \hat{\boldsymbol{v}}_+ \cdot \boldsymbol{\sigma}_+ \right) \cdot \boldsymbol{e}_z \, \mathrm{d}S = 0.$$
(4.3)

In the lower fluid domain, the reciprocal theorem yields

$$\int_{\mathcal{S}_{I}} \left( \boldsymbol{v}_{-} \cdot \hat{\boldsymbol{\sigma}}_{-} - \hat{\boldsymbol{v}}_{-} \cdot \boldsymbol{\sigma}_{-} \right) \cdot \boldsymbol{e}_{z} \, \mathrm{d}S = 0, \tag{4.4}$$

with  $S_I$  denoting the surface of the fluid–fluid interface located at z = 0. Here, surface integrals both at infinity and at the surface of the no-slip disk necessarily vanish because the fluid velocities in both problems tend to zero there.

In both the main and model problems, the flow velocities at the fluid-fluid interface satisfy the natural continuity  $v_+ = v_-$  in addition to the no-permeability boundary conditions  $v_+ \cdot e_z = v_- \cdot e_z = 0$ . Moreover, the in-plane components of the traction vector vanish at the interface such that  $e_{\parallel} \cdot (\hat{\sigma}_+ - \hat{\sigma}_-) \cdot e_z = 0$ , where  $e_{\parallel} \perp e_z$ . Accordingly, it follows that at the fluid-fluid interface,  $(v_+ \cdot \hat{\sigma}_+ - v_- \cdot \hat{\sigma}_-) \cdot e_z = v_+ \cdot (\hat{\sigma}_+ - \hat{\sigma}_-) \cdot e_z = 0$  and  $(\hat{v}_+ \cdot \sigma_+ - \hat{v}_- \cdot \sigma_-) \cdot e_z = \hat{v}_+ \cdot (\sigma_+ - \sigma_-) \cdot e_z = 0$ . Then, by subtracting terms on both sides of (4.3) and (4.4), it can be shown readily that the surface integral at the fluid-fluid interface vanishes. Consequentially, the reciprocal theorem takes precisely a form analogous to that expressed for a colloidal particle in an unbounded fluid medium.

As a model problem, we consider the axisymmetric motion of a chemically inert (passive) spherical particle dragged through the upper fluid with velocity  $\hat{V}$  by a steady externally applied force  $\hat{F} = \hat{F} e_z$ . Correspondingly,  $\hat{v}|_{S_P} = \hat{V}$  is constant over the surface of the particle and can thus be taken out of the surface integral. Further, because the active particle is force-free, the resulting integral on the left-hand side of (4.2) vanishes identically. At the surface of the active colloid, the fluid velocity can be decomposed as  $v|_{S_P} = V + v_S$ , where  $V = V e_z$  stands for the net drift velocity of the active particle, and the slip velocity  $v_S$  is given by (2.7). Therefore, the translational phoretic velocity of the chemically active particle can be obtained from

$$V \cdot \hat{F} = -\mu \oint_{\mathcal{S}_P} \hat{f} \cdot \nabla_{\parallel} c_+ \,\mathrm{d}S,\tag{4.5}$$

with  $\hat{f} = n \cdot \hat{\sigma}$  denoting the traction at the surface of a sphere in the model problem. Defining the small parameter  $\epsilon = a/h$ , the surface traction is given up to  $O(\epsilon^2)$  by  $\hat{f} = (4\pi a^2)^{-1}\hat{F}$ . By employing the transformations  $\rho = r \sin \theta$  and  $z = h + r \cos \theta$ , and noting that  $e_z \cdot e_\theta = -\sin \theta$ , the induced phoretic velocity can be expressed eventually up to  $O(\epsilon^3)$  in terms of an integral over the polar angle as

$$V = -\frac{\mu}{a} \int_{-1}^{1} \zeta c_{+}(r = a, \zeta) \,\mathrm{d}\zeta, \qquad (4.6)$$

where we have used integration by parts and introduced the change of variable  $\zeta = \cos \theta$ . Correspondingly, the induced phoretic velocity is given by the first moment of concentration (Michelin, Lauga & Bartolo 2013).

It is worth noting that an analytical approach bypassing the need for solving explicitly the Laplace equation to determine the phoretic speed has been proposed (Lammert, Crespi & Nourhani 2016). The method permits determination of the induced phoretic speed for an arbitrary distribution of surface activity, provided that the solution of the auxiliary problem for a passive particle is known. However, to the best of our knowledge, the solution to the auxiliary problem for a sphere translating near a no-slip disk embedded in a planar interface separating two fluid media has not been derived so far, even in the simplest point-particle limit. It would be of interest to probe the applicability and pertinency in a subsequent work in which the solution of the auxiliary problem will be derived systematically.

## A. Daddi-Moussa-Ider, A. Vilfan and R. Golestanian

## 4.2. Leading-order contribution to the phoretic velocity

At this point, we have derived the solution of the diffusion equation for a point-source singularity acting on the symmetry axis of a finite-sized disk resting on a fluid–fluid interface. We will next make use of this solution to determine the induced phoretic velocity of an active colloidal particle with isotropic surface activity. To calculate the leading-order contribution, we restrict ourselves to the point-particle approximation, which is valid when  $a \ll h$ .

The image solutions derived above and given by (3.20) satisfy exactly the boundary conditions prescribed at the surface of the disk and at the fluid–fluid interface. However, they disturb the constant flux condition imposed at the surface of the active particle. To overcome this shortcoming, a series of images needs to be incorporated so as to satisfy the boundary conditions in an alternative manner up to a desired accuracy. The next-order contribution to the concentration field consists of an axisymmetric source dipole

$$c_{+}^{SD} = A \frac{\partial}{\partial z} \left( \rho^2 + (z - h)^2 \right)^{-1/2}, \qquad (4.7)$$

with

$$A = -\frac{a^3}{2} \lim_{(\rho,z) \to (0,h)} \frac{\partial c_+^*}{\partial z}.$$
(4.8)

In this way, the boundary conditions are satisfied up to  $O(\epsilon^3)$  at both the particle surface and the interface. Specifically,

$$c_{+} = c_{+}^{\infty} + C + \Lambda_{1}\bar{C} + \lambda\tilde{c} + a \frac{\partial C}{\partial z} \frac{\epsilon^{2}}{8} \left(\Lambda_{1} + \lambda\Lambda_{2}\Gamma\right), \qquad (4.9a)$$

$$c_{-} = c_{-}^{\infty} + \Lambda_2 C - \tilde{c} + a \frac{\partial C}{\partial z} \frac{\epsilon^2}{8} \Lambda_2 (1 + \Gamma), \qquad (4.9b)$$

where we have defined  $\bar{C}(\rho, z) = C(\rho, -z)$ . Furthermore,  $\Gamma$  is obtained so as to fulfil the constant flux boundary condition imposed at the surface of the active particle to  $O(\epsilon^3)$ . It is given explicitly by

$$\Gamma = \frac{2}{\pi} \left( \frac{Rh\left(R^2 - h^2\right)}{\left(R^2 + h^2\right)^2} + \arctan\left(\frac{R}{h}\right) \right).$$
(4.10)

Then, by making use of (4.6) providing the induced phoretic velocity, we obtain

$$V = \frac{\mu Q}{D_+} \frac{\epsilon^2}{1 + \lambda \ell} \left( \frac{1 - \lambda \ell}{4} + \lambda \ell \operatorname{J}(\xi) \right) + O(\epsilon^3), \tag{4.11}$$

wherein  $\xi = h/R$  and

$$J(\xi) = \frac{1}{\pi} \left( \frac{\xi \left( 1 - \xi^2 \right)}{\left( 1 + \xi^2 \right)^2} + \arctan(\xi^{-1}) \right)$$
(4.12)

is a monotonically decreasing function of  $\xi$  varying between 1/2 and 0. In the limit  $\xi \ll 1$ , we obtain

$$V = \frac{\mu Q}{4D_{+}} \epsilon^{2} \left( 1 - \frac{16}{3\pi} \lambda \Lambda_{2} \xi^{3} \right) + O(\xi^{5}).$$
(4.13)

This result is valid in the far-field limit such that  $\epsilon \ll 1$ . In particular, we recover the leading-order far-field contribution to the induced phoretic velocity in the limit of an

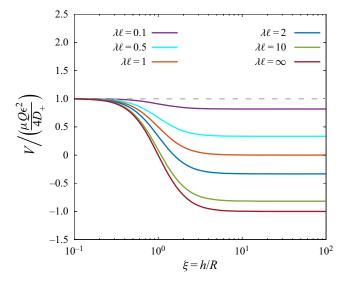


Figure 4. Variation of the scaled induced phoretic velocity near a finite-sized disk resting on a fluid–fluid interface as given by (4.11) versus the dimensionless number  $\xi = h/R$  for various values of  $\lambda \ell$ . The horizontal dashed line corresponds to the situation of an infinite wall such that  $\lambda \ell \rightarrow 0$ .

infinitely extended no-slip wall as obtained originally by Ibrahim & Liverpool (2015). This result has later been generalised by Yariv (2016) for both remote and near-contact configurations using a first-order kinetic model of solute absorption.

Figure 4 shows in a semi-logarithmic scale the evolution of the scaled phoretic velocity as given by (4.11) as a function of  $\xi = h/R$ . Results are presented for six different values of  $\lambda \ell = (\eta_+/\eta_-)/(c_+^{\infty}/c_-^{\infty})$  that span the most likely values for fluid-fluid interfaces to be expected for a wide range of practical situations. The limiting case  $\lambda \ell \to 0$  corresponds to the situation of a liquid-solid interface where the solid phase acts as a stiff medium  $(\eta_- \to \infty)$  with vanishing solubility ( $\ell = 0$ ). The case of a liquid-gas interface without evaporation of the solute (active particle immersed in the liquid phase) would correspond to  $\lambda \gg 1$ , yet  $\lambda \ell \to 0$  because of vanishing solubility. For instance, for an air-water interface, it is estimated that  $\lambda \sim 50$  and  $\ell \sim 10^{-2}-10^{-1}$  (Battino, Rettich & Tominaga 1983) such that  $\lambda \ell \sim 0.5$ -5. For a liquid-liquid interface, such as water-decane, values of the order  $\lambda \sim 1$  and  $\ell \sim 1$  are expected (Ju & Ho 1989).

The scaled velocity amounts to its maximum value as  $\xi \to 0$ , and decreases monotonically with  $\xi$  to reach the value corresponding to a fluid-fluid interface given by  $(1 - \lambda \ell)/(1 + \lambda \ell)$  in the limit  $\xi \to \infty$ . The active particle is found to be repelled from the interface or attracted to it, depending on the sign of the phoretic mobility  $\mu$  and the flux Q, as well as the values of the dimensionless parameters  $\lambda \ell$  and  $\xi$ . Under some circumstances, the particle remains in a stationary hovering state in which it acts as a micropump.

The phoretic speed keeps the same sign over the whole range of values of  $\xi$  when  $\lambda \ell \leq$  1. Correspondingly, the particle is repelled from the interface for  $\mu Q > 0$  and attracted for  $\mu Q < 0$ . This behaviour is analogous to what has been reported earlier for diffusiophoresis near an infinite no-slip wall (Ibrahim & Liverpool 2015; Yariv 2016). In contrast to that, the induced speed can vanish eventually, and changes sign when  $\lambda \ell > 1$ . By equating (4.11) to zero and solving for  $\xi$ , we find that the phoretic velocity vanishes at a unique value  $\xi = \xi_0$ 

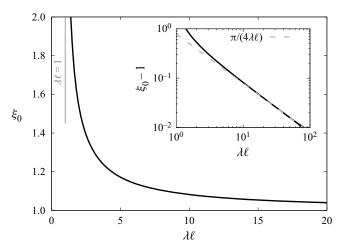


Figure 5. Variation of  $\xi_0$  defined by (4.14) corresponding to a vanishing induced phoretic velocity versus  $\lambda \ell$ . The inset shows the scaling behaviour around  $\lambda \ell \to \infty$  as given by (4.15).

given by the solution of

$$\frac{1}{\xi_0} = \tan\left(\frac{\pi}{4}\left(1 - \frac{1}{\lambda\ell}\right) - \frac{\xi_0 \left(1 - \xi_0^2\right)}{\left(1 + \xi_0^2\right)^2}\right) \quad (\lambda\ell > 1).$$
(4.14)

Accordingly, for  $\lambda \ell > 1$ , the active particle is repelled from the interface if  $\mu Q(\xi - \xi_0) < 0$  and attracted to it if  $\mu Q(\xi - \xi_0) > 0$ .

For  $\mathcal{M} \gg 1$ , we obtain the scaling relation

$$\xi_0 = 1 + \frac{\pi}{4} \left(\lambda \ell\right)^{-1} + O((\lambda \ell)^{-2}). \tag{4.15}$$

In particular, it follows from (4.6) that the induced phoretic velocity near a fluid–fluid interface is obtained as

$$V = \frac{\mu Q}{4D_+} \frac{1 - \lambda \ell}{1 + \lambda \ell} \epsilon^2 + O(\epsilon^3).$$
(4.16)

In many physically relevant situations of liquid–liquid interfaces,  $\lambda \ell$  remains of the order of or less than 1, suggesting that the sign of the induced phoretic speed is determined solely by the product  $\mu Q$  as discussed above. In contrast to that, for gas–liquid interfaces,  $\lambda \ell$  might under most circumstances exceed 1, so that that the sign of the phoretic mobility is additionally dependent on the ratio  $\xi$ .

In figure 5 we present the variation of  $\xi_0$  by solving numerically (4.14) using standard computational techniques. We remark that  $\xi_0$  approaches infinity asymptotically as  $\lambda \ell \rightarrow 1$ , and decreases monotonically before reaching a minimum value of 1 as  $\lambda \ell \rightarrow \infty$ . The linear scaling behaviour predicted by (4.15) is shown by using a log-log scale in the inset.

Up to now, we have obtained the leading-order contribution to the phoretic velocity of an active isotropic colloid suspended near a circular disk of finite size settling on a surface separating two fluids. A power series solution for the induced phoretic velocity can in principle be obtained perturbatively by considering additional singular fields in the concentration field. However, due to their complexity and the intricate form of the image solution, accounting for additional singularities is rather delicate and laborious.

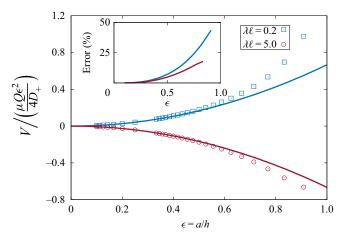


Figure 6. Scaled induced phoretic velocity near an infinitely extended fluid–fluid interface (in the absence of the disk) as a function of the dimensionless particle size  $\epsilon = a/h$  for two different values of  $\lambda \ell$ . Symbols represent the exact results obtained using bipolar coordinates (Malgaretti *et al.* 2018), and solid lines indicate the far-field solution derived in the present work given by (4.16). Here, the viscosity ratio between the two media is  $\ell = 1$ . The inset shows the relative percentage error, which is of the order  $\propto \epsilon^3$ .

Figure 6 shows a comparison of the scaled phoretic velocity near a fluid-fluid interface as obtained by means of bipolar coordinates (symbols) reported recently by Malgaretti *et al.* (2018) and the far-field expression given by (4.16). Results are plotted versus the dimensionless ratio  $\epsilon$  of particle radius to distance from the interface for  $\lambda \ell = 0.2$  (blue) and  $\lambda \ell = 5$  (red), while the viscosity ratio is kept  $\ell = 1$ . Good agreement is obtained between the exact analytical solution and the simplistic far-field expression derived in the present work. In particular, both approaches capture the same underlying physical behaviour on whether the particle moves towards the interface or away from it. As shown in the inset, the far-field approach leads to a relative percentage error smaller than 10 % when  $\epsilon < 0.5$ . The error increases monotonically as the particle gets closer to the interface, for  $\epsilon = 0.9$  reaching approximately 20 % for  $\lambda \ell = 5$  and 40 % for  $\lambda \ell = 0.2$ .

To validate our analytical approximation that is carried out in the limit of small sphere sizes,  $\epsilon \ll 1$ , we solved the diffusion problem numerically for a wide range of sizes of a truly extended sphere near a finite-sized no-slip disk resting on an interface between two fluids. We solve the diffusion equation with an axisymmetric boundary element method using the Green functions from BEMLIB (Pozrikidis 2002). We discretised the sphere, the disk and the boundary with 800 collocation points each, and verified consistently that halving the number of discretisation points led to errors  $\ll 1$  %. For each set of parameters, we evaluated the first moment of concentration that appears in (4.6). The results for the scaled induced phoretic velocity are shown in figure 7 for the case  $\lambda \ell = 1$  and a range of values for the dimensionless ratio  $\xi = h/R$ . Excellent agreement between analytical results and boundary element calculations is found for small values of  $\epsilon$ . The relative errors are below 3 % for  $\epsilon = 0.9$ ; see inset of figure 7. On that account, the point-particle approximately 30 % for  $\epsilon = 0.9$ ; see inset of figure 7. On that account, the point-particle approximation employed in the present work, despite its simplicity, shows its robustness in predicting the overall behaviour of the system under investigation.

Finally, it is worth noting that due to the gradient of the chemical species at the interface, the induced Marangoni stresses may drive a fluid flow, resulting in a hydrodynamic drift that pushes the active colloid towards or away from the interface, depending on how the

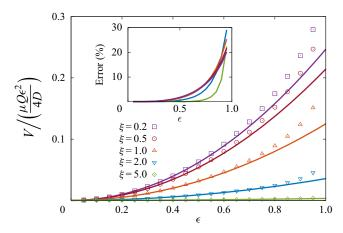


Figure 7. Scaled induced phoretic velocity near a finite-sized no-slip disk embedded in a fluid-fluid interface separating two fluid media of the same dynamic viscosity and solubility such that  $\lambda \ell = 1$ . Results are plotted against the dimensionless ratio  $\epsilon = a/h$  for various values of dimensionless parameter  $\xi = h/R$ . Symbols represent the numerical results obtained using the boundary element method, and solid lines show the approximate analytical solution derived in the present work given by (4.11).

activity is modified by surface tension (Domínguez *et al.* 2016). We now assume that that the surface tension of the fluid–fluid interface depends linearly on the local concentration of solute species via

$$\gamma(\mathbf{r}) = \gamma_0 - \kappa \left( c(\mathbf{r} = 0, z) - c_+^{\infty} \right), \tag{4.17}$$

with  $\gamma_0$  denoting the equilibrium surface tension and  $\kappa$  of dimension [M][L]<sup>3</sup>[T]<sup>-2</sup>. On the one hand, the hydrodynamic drift velocity resulting from Marangoni stresses is expected to scale as  $V_{Marangoni} \sim \kappa Qa^2/(D\eta h)$  (Domínguez *et al.* 2016). On the other hand, the self-induced phoretic velocity derived in the present work is  $V_{Phoresis} \sim \mu Qa^2/(Dh^2)$ . By assuming that  $\kappa h/(\mu \eta) \ll 1$  so that  $V_{Marangoni} \ll V_{Phoresis}$ , the Marangoni effect becomes subdominant to phoretic effects. The contribution to the drift velocity due to Marangoni stresses could be quantified in terms of the system properties and is worth investigating in a future work.

## 5. Conclusions

To summarise, we have presented a far-field analytical theory addressing the axisymmetric autophoretic motion of an isotropic active particle suspended in a viscous Newtonian fluid medium near a rigid disk embedded in a planar fluid–fluid interface. We have formulated the solution for the concentration field induced by a point-source singularity as a standard mixed-boundary-value problem, which we have then reduced to a classical Abel integral equation amenable to analytical inversion. By making use of the Lorentz reciprocal theorem, we have obtained an analytical expression for the leading-order far-field contribution to the induced phoretic velocity, thereby elevating the need to solve for the hydrodynamic flow field explicitly.

On the one hand, we have shown that for  $\lambda \ell < 1$ , the induced velocity normal to the interface depends solely on the phoretic mobility and chemical activity, and is found to be independent of the system geometrical properties. Specifically, the case  $\mu Q > 0$  corresponds to repulsion from the interface, while  $\mu Q < 0$  corresponds to attraction. On the other hand, we have shown that for  $\lambda \ell > 1$ , there exists a size ratio  $\xi_0$  for which the

active particle reaches a steady motionless hovering state above the interface. Beyond this state, the active particle is found to be repelled from (attracted to) the interface, depending on whether  $\mu Q(\xi - \xi_0)$  is negative (positive).

From an experimental standpoint, we believe that potentially, our theoretical predictions could be verified in real-space experiments on active colloids. In the present work, we focused our attention on the situation in which the disk is physically adhered to the interface such that its motion is fully restricted. It is well known that at fluid–fluid interfaces with very large surface tension, contact-line pinning typically constrains the motion of embedded objects pronouncedly (Chisholm & Stebe 2021). With the possibility of exploiting this effect, an experimental realisation of our set-up for a rigid disk resting on an interface can be achieved. On the other hand, the isotropic active colloid is assumed to be wholly immersed in one of the two fluids without establishing physical contact with the interface. Under controlled experimental conditions, the self-induced swimming velocity can then be measured and quantified in terms of the set-up geometry and the chemophysical properties of the interface.

The present analytical developments are based on a far-field description of the phoretic and hydrodynamic fields. They rely on the assumption that the active particle is small relative to its distance from the interface. As a perspective, it would be of interest to assess the appropriateness and accuracy of the point-particle approximation employed in this work by direct comparison with a fully resolved numerical boundary integral equation for the hydrodynamic field. In addition, it would be worthwhile to extend our analytical approach to address the behaviour of an active Janus particle partially coated with a catalytic cap promoting a chemical reaction on only a portion of its surface.

For an accurate representation of an extended active particle of finite radius, higher-order reflections in the phoretic and hydrodynamic fields should be accounted for further. This can be achieved by including additional singularities so as to satisfy the boundary conditions imposed at the particle and at the interfaces iteratively using the classical method of successive images. Also, an exact solution of the phoretic and hydrodynamic problems can be obtained alternatively based on the eigensolution expansion of the Laplace equation using the system of bipolar coordinates. These aspects constitute an interesting extension of the present problem for future investigations.

**Funding.** We acknowledge support from the Max Planck Center Twente for Complex Fluid Dynamics, the Max Planck School Matter to Life, and the MaxSynBio Consortium, which are funded jointly by the Federal Ministry of Education and Research (BMBF) of Germany and the Max Planck Society. This work was supported by Slovenian Research Agency (A.V., grant no. P1-0099).

Declaration of interests. The authors report no conflict of interest.

#### Author ORCIDs.

- Abdallah Daddi-Moussa-Ider https://orcid.org/0000-0002-1281-9836;
- Andrej Vilfan https://orcid.org/0000-0001-8985-6072;
- Ramin Golestanian https://orcid.org/0000-0002-3149-4002.

#### Appendix A. Expressions of integrals $\mathcal{L}_m^n$

The (improper) integrals given by (3.10) in the main body of the paper are convergent and can be evaluated analytically. It can be shown that for n = 0 (Abramowitz & Stegun 1972; Gradshteyn & Ryzhik 2014),

$$\mathcal{L}_{0}^{0}(\rho, t) = \frac{\Theta(t-\rho)}{(t^{2}-\rho^{2})^{1/2}}, \quad \mathcal{L}_{1}^{0}(\rho, t) = \frac{\Theta(\rho-t)}{(\rho^{2}-t^{2})^{1/2}},$$
(A1*a*,*b*)

with  $\Theta(\cdot)$  denoting Heaviside's step function. Using the fact that  $J'_0(x) = -J_1(x)$  (where a prime denotes a derivative with respect to the argument) together with the differentiation and integration properties of trigonometric functions, it can be shown further that

$$\mathcal{L}_{0}^{1}(\rho, t) = \frac{t \,\mathcal{L}_{1}^{0}(\rho, t)}{\rho}, \quad \mathcal{L}_{1}^{1}(\rho, t) = \frac{1 - t \,\mathcal{L}_{0}^{0}(\rho, t)}{\rho}.$$
(A2*a*,*b*)

## Appendix B. Evaluation of the indefinite integral in (3.27)

In this appendix, we show using the residue theorem in complex analysis that

$$\operatorname{Im}\left\{\int_{0}^{\infty} f(z) \, \mathrm{d}z\right\} = \frac{\pi}{2} (a^{2} + (b+c)^{2})^{-1/2},\tag{B1}$$

where

$$f(z) = z(z^{2} + c^{2})^{-1}(a^{2} + (b - iz)^{2})^{-1/2}$$
(B2)

is a complex analytical function defined in the upper half-plane. In addition,  $(a, b, c) \in \mathbb{R}^3_+$ . Since  $f(-z) = -\overline{f(z)}$ , where the bar denotes the complex conjugate, and  $\text{Im}\{z\} = (z - \overline{z})/(2i)$ , it follows that

$$\operatorname{Im}\left\{\int_{0}^{\infty} f(z) \,\mathrm{d}z\right\} = \frac{1}{2\mathrm{i}} \int_{-\infty}^{\infty} f(z) \,\mathrm{d}z. \tag{B3}$$

To evaluate the improper integral on the right-hand side of (B3), we employ the usual approach by choosing a closed integration contour  $\gamma = \gamma_1 + \gamma_2$ , with  $\gamma_1$  denoting the linear path along the real axis in the interval [-R, R], and  $\gamma_2$  the circular path of radius *R*. Accordingly,

$$\oint_{\gamma} f(z) \, \mathrm{d}z = 2\mathrm{i}\pi \sum \mathrm{Res}(f, z_i). \tag{B4}$$

By setting  $z = Re^{i\theta}$  with  $\theta = [0, \pi]$ , it follows that  $dz = iRe^{i\theta} d\theta$ . Then the integral along the circular path  $\gamma_2$  can be evaluated asymptotically as

$$\int_{\gamma_2} f(z) \, \mathrm{d}z = 2R^{-1} + O(R^{-2}) \xrightarrow[R \to \infty]{} 0.$$
 (B5)

Thus the contour integration reduces to that along  $\gamma_1$ , leading when taking the limit  $R \to \infty$  to

$$\int_{-\infty}^{\infty} f(z) \, \mathrm{d}z = 2\mathrm{i}\pi \operatorname{Res}(f, \mathrm{i}c) = \mathrm{i}\pi (a^2 + (b+c)^2)^{-1/2}. \tag{B6}$$

Equation (B1) results by combining (B3) and (B6).

#### REFERENCES

ABRAMOWITZ, M. & STEGUN, I.A. 1972 Handbook of Mathematical Functions. Dover.

AGUDO-CANALEJO, J. & GOLESTANIAN, R. 2019 Active phase separation in mixtures of chemically interacting particles. *Phys. Rev. Lett.* **123**, 018101.

ANDERSSEN, R.S., DE HOOG, F.R. & LUKAS, M.A. 1980 The Application and Numerical Solution of Integral Equations. Kluwer Academic Publishers.

BATTINO, R., RETTICH, T.R. & TOMINAGA, T. 1983 The solubility of oxygen and ozone in liquids. J. Phys. Chem. Ref. Data 12, 163–178.

- BECHINGER, C., DI LEONARDO, R., LÖWEN, H., REICHHARDT, C., VOLPE, G. & VOLPE, G. 2016 Active particles in complex and crowded environments. *Rev. Mod. Phys.* 88, 045006.
- CAMPBELL, A.I., EBBENS, S.J., ILLIEN, P. & GOLESTANIAN, R. 2019 Experimental observation of flow fields around active Janus spheres. *Nat. Commun.* 10, 3952.
- CARLEMAN, T. 1921 Zur Theorie der linearen Integralgleichungen. Math. Z. 9, 196-217.
- CARLEMAN, T. 1922 Über die Abelsche Integralgleichung mit konstanten Integrationsgrenzen. Math. Z. 15, 111–120.
- CHISHOLM, N.G. & STEBE, K.J. 2021 Driven and active colloids at fluid interfaces. J. Fluid Mech. 914, A29.
- CHOUDHARY, A., CHAITHANYA, K.V.S., MICHELIN, S. & PUSHPAVANAM, S. 2021 Self-propulsion in 2D confinement: phoretic and hydrodynamic interactions. *Eur. Phys. J.* E 44, 97.
- COPSON, E.T. 1961 On certain dual integral equations. Glasgow Math. J. 5, 21-24.
- CROWDY, D.G. 2013 Wall effects on self-diffusiophoretic Janus particles: a theoretical study. J. Fluid Mech. **735**, 473–498.
- DADDI-MOUSSA-IDER, A. 2020 Asymmetric Stokes flow induced by a transverse point force acting near a finite-sized elastic membrane. *J. Phys. Soc. Japan* **89**, 124401.
- DADDI-MOUSSA-IDER, A. 2022 Stokeslet parallèle entre deux disques rigides antidérapants positionnés de manière coaxiale: une approche aux équations intégrales duales. *Houille Blanche / LHB Hydrosci. J.* 108 (1), 2016023.
- DADDI-MOUSSA-IDER, A., KAOUI, B. & LÖWEN, H. 2019 Axisymmetric flow due to a Stokeslet near a finite-sized elastic membrane. *J. Phys. Soc. Japan* 88, 054401.
- DADDI-MOUSSA-IDER, A., LISICKI, M., LÖWEN, H. & MENZEL, A.M. 2020a Dynamics of a microswimmer-microplatelet composite. *Phys. Fluids* **32**, 021902.
- DADDI-MOUSSA-IDER, A., SPRENGER, A.R., AMAROUCHENE, Y., SALEZ, T., SCHÖNECKER, C., RICHTER, T., LÖWEN, H. & MENZEL, A.M. 2020b Axisymmetric Stokes flow due to a point-force singularity acting between two coaxially positioned rigid no-slip disks. J. Fluid Mech. 904, A34.
- DADDI-MOUSSA-IDER, A., SPRENGER, A.R., RICHTER, T., LÖWEN, H. & MENZEL, A.M. 2021 Steady azimuthal flow field induced by a rotating sphere near a rigid disk or inside a gap between two coaxially positioned rigid disks. *Phys. Fluids* **33**, 082011.
- DAS, S., GARG, A., CAMPBELL, A.I., HOWSE, J., SEN, A., VELEGOL, D., GOLESTANIAN, R. & EBBENS, S.J. 2015 Boundaries can steer active Janus spheres. *Nat. Commun.* 6, 8999.
- DOMÍNGUEZ, A., MALGARETTI, P., POPESCU, M.N. & DIETRICH, S. 2016 Effective interaction between active colloids and fluid interfaces induced by Marangoni flows. *Phys. Rev. Lett.* 116, 078301.
- DOOSTMOHAMMADI, A., IGNÉS-MULLOL, J., YEOMANS, J.M. & SAGUÉS, F. 2018 Active nematics. *Nat. Commun.* 9, 3246.
- DREYFUS, R., BAUDRY, J., ROPER, M.L., FERMIGIER, M., STONE, H.A. & BIBETTE, J. 2005 Microscopic artificial swimmers. *Nature* 437, 862–865.
- DRISCOLL, M. & DELMOTTE, B. 2019 Leveraging collective effects in externally driven colloidal suspensions: experiments and simulations. *Curr. Opin. Colloid Interface Sci.* 40, 42–57.
- DUNKEL, J., HEIDENREICH, S., DRESCHER, K., WENSINK, H.H., BÄR, M. & GOLDSTEIN, R.E. 2013 Fluid dynamics of bacterial turbulence. *Phys. Rev. Lett.* **110**, 228102.
- EBBENS, S.J. & GREGORY, D.A. 2018 Catalytic Janus colloids: controlling trajectories of chemical microswimmers. *Acc. Chem. Res.* **51**, 1931–1939.
- EBBENS, S., GREGORY, D.A., DUNDERDALE, G., HOWSE, J.R., IBRAHIM, Y., LIVERPOOL, T.B. & GOLESTANIAN, R. 2014 Electrokinetic effects in catalytic platinum-insulator Janus swimmers. *Europhys. Lett.* **106**, 58003.
- ELFRING, G.J. 2017 Force moments of an active particle in a complex fluid. J. Fluid Mech. 829, R3.
- ELGETI, J., WINKLER, R.G. & GOMPPER, G. 2015 Physics of microswimmers single particle motion and collective behavior: a review. *Rep. Prog. Phys.* 78, 056601.
- GAO, W. & WANG, J. 2014 Synthetic micro/nanomotors in drug delivery. Nanoscale 6, 10486-10494.
- GELIMSON, A., ZHAO, K., LEE, C.K., KRANZ, W.T., WONG, G.C.L. & GOLESTANIAN, R. 2016 Multicellular self-organization of *P. aeruginosa* due to interactions with secreted trails. *Phys. Rev. Lett.* 117, 178102.
- GOLESTANIAN, R. 2009 Anomalous diffusion of symmetric and asymmetric active colloids. *Phys. Rev. Lett.* **102**, 188305.
- GOLESTANIAN, R. 2012 Collective behavior of thermally active colloids. Phys. Rev. Lett. 108, 038303.
- GOLESTANIAN, R., LIVERPOOL, T.B. & AJDARI, A. 2005 Propulsion of a molecular machine by asymmetric distribution of reaction products. *Phys. Rev. Lett.* 94, 220801.
- GOLESTANIAN, R., LIVERPOOL, T.B. & AJDARI, A. 2007 Designing phoretic micro- and nano-swimmers. *New J. Phys.* 9, 126–126.

GOMPPER, G., et al. 2020 The 2020 motile active matter roadmap. J. Phys.: Condens. Matter 32, 193001.

GRADSHTEYN, I.S. & RYZHIK, I.M. 2014 Table of Integrals, Series, and Products. Academic Press.

GRÉGOIRE, G. & CHATÉ, H. 2004 Onset of collective and cohesive motion. Phys. Rev. Lett. 92, 025702.

- HAN, K., SHIELDS IV, C.W. & VELEV, O.D. 2018 Engineering of self-propelling microbots and microdevices powered by magnetic and electric fields. *Adv. Funct. Mater.* **28**, 1705953.
- HAPPEL, J. & BRENNER, H. 2012 Low Reynolds Number Hydrodynamics: With Special Applications to Particulate Media. Springer.
- HOWSE, J.R., JONES, R.A.L., RYAN, A.J., GOUGH, T., VAFABAKHSH, R. & GOLESTANIAN, R. 2007 Self-motile colloidal particles: from directed propulsion to random walk. *Phys. Rev. Lett.* **99**, 048102.
- IBRAHIM, Y., GOLESTANIAN, R. & LIVERPOOL, T.B. 2017 Multiple phoretic mechanisms in the self-propulsion of a Pt-insulator Janus swimmer. J. Fluid Mech. 828, 318–352.
- IBRAHIM, Y., GOLESTANIAN, R. & LIVERPOOL, T.B. 2018 Shape dependent phoretic propulsion of slender active particles. *Phys. Rev. Fluids* 3, 033101.
- IBRAHIM, Y. & LIVERPOOL, T.B. 2015 The dynamics of a self-phoretic Janus swimmer near a wall. *Europhys. Lett.* 111, 48008.
- ILLIEN, P., GOLESTANIAN, R. & SEN, A. 2017 'Fuelled' motion: phoretic motility and collective behaviour of active colloids. *Chem. Soc. Rev.* 46, 5508–5518.
- JU, L.-K. & HO, C.S. 1989 Oxygen diffusion coefficient and solubility in n-hexadecane. *Biotechnol. Bioengng* 34, 1221–1224.
- KIM, M.U. 1983 Axisymmetric Stokes flow due to a point force near a circular disk. J. Phys. Soc. Japan 52, 449–455.
- KIM, S. & KARRILA, S.J. 2013 Microhydrodynamics: Principles and Selected Applications. Courier Corporation.
- LAMMERT, P.E., CRESPI, V.H. & NOURHANI, A. 2016 Bypassing slip velocity: rotational and translational velocities of autophoretic colloids in terms of surface flux. J. Fluid Mech. 802, 294–304.
- LAUGA, E. 2014 Locomotion in complex fluids: integral theorems. Phys. Fluids 26, 081902.
- LAUGA, E. & MICHELIN, S. 2016 Stresslets induced by active swimmers. Phys. Rev. Lett. 117, 148001.
- LAUGA, E. & POWERS, T.R. 2009 The hydrodynamics of swimming microorganisms. *Rep. Prog. Phys.* 72, 096601.
- LISICKI, M., MICHELIN, S. & LAUGA, E. 2016 Phoretic flow induced by asymmetric confinement. J. Fluid Mech. 799, R5.
- MALGARETTI, P. & HARTING, J. 2021 Phoretic colloids close to and trapped at fluid interfaces. *ChemNanoMat* 7, 1073–1081.
- MALGARETTI, P., POPESCU, M. & DIETRICH, S. 2018 Self-diffusiophoresis induced by fluid interfaces. Soft Matt. 14, 1375–1388.
- MASOUD, H. & STONE, H.A. 2019 The reciprocal theorem in fluid dynamics and transport phenomena. *J. Fluid Mech.* 879, P1.
- MENZEL, A.M. 2012 Collective motion of binary self-propelled particle mixtures. Phys. Rev. E 85, 021912.
- MICHELIN, S. & LAUGA, E. 2014 Phoretic self-propulsion at finite Péclet numbers. J. Fluid Mech. 747, 572–604.
- MICHELIN, S. & LAUGA, E. 2015 Autophoretic locomotion from geometric asymmetry. *Eur. Phys. J.* E 38, 1–16.
- MICHELIN, S. & LAUGA, E. 2017 Geometric tuning of self-propulsion for Janus catalytic particles. *Sci. Rep.* **7**, 42264.
- MICHELIN, S., LAUGA, E. & BARTOLO, D. 2013 Spontaneous autophoretic motion of isotropic particles. *Phys. Fluids* 25, 061701.

MOZAFFARI, A., SHARIFI-MOOD, N., KOPLIK, J. & MALDARELLI, C. 2016 Self-diffusiophoretic colloidal propulsion near a solid boundary. *Phys. Fluids* 28, 053107.

- NASOURI, B. & GOLESTANIAN, R. 2020 Exact phoretic interaction of two chemically active particles. *Phys. Rev. Lett.* 124, 168003.
- NOURHANI, A. & LAMMERT, P.E. 2016 Geometrical performance of self-phoretic colloids and microswimmers. *Phys. Rev. Lett.* **116**, 178302.
- OSHANIN, G., POPESCU, M.N. & DIETRICH, S. 2017 Active colloids in the context of chemical kinetics. *J. Phys. A: Math. Theor.* **50**, 134001.
- PAFFUTI, G., CATALDO, E., DI LIETO, A. & MACCARRONE, F. 2016 Circular plate capacitor with different discs. *Phil. Trans. A: Math. Phys. Engng Sci.* 472, 20160574.
- POPESCU, M.N. 2020 Chemically active particles: from one to few on the way to many. *Langmuir* 36, 6861–6870.

- POPESCU, M.N., DIETRICH, S., TASINKEVYCH, M. & RALSTON, J. 2010 Phoretic motion of spheroidal particles due to self-generated solute gradients. *Eur. Phys. J.* E **31**, 351–367.
- POPESCU, M.N., USPAL, W.E. & DIETRICH, S. 2016 Self-diffusiophoresis of chemically active colloids. *Eur. Phys. J. Spec. Top.* 225, 2189–2206.
- POPESCU, M.N., USPAL, W.E. & DIETRICH, S. 2017 Chemically active colloids near osmotic-responsive walls with surface-chemistry gradients. J. Phys.: Condens. Matter 29, 134001.
- POZRIKIDIS, C. 2002 A practical guide to boundary element methods with the software library BEMLIB. CRC.
- SAHA, S., RAMASWAMY, S. & GOLESTANIAN, R. 2019 Pairing, waltzing and scattering of chemotactic active colloids. New J. Phys. 21, 063006.
- SELLIER, A. & PASOL, L. 2011 Migration of a solid particle in the vicinity of a plane fluid–fluid interface. *Eur. J. Mech. B/Fluids* **30**, 76–88.
- SHARIFI-MOOD, N., KOPLIK, J. & MALDARELLI, C. 2013 Diffusiophoretic self-propulsion of colloids driven by a surface reaction: the sub-micron particle regime for exponential and van der Waals interactions. *Phys. Fluids* 25, 012001.
- SHARIFI-MOOD, N., MOZAFFARI, A. & CÓRDOVA-FIGUEROA, U. 2016 Pair interaction of catalytically active colloids: from assembly to escape. J. Fluid Mech. 798, 910–954.
- SIMMCHEN, J., KATURI, J., USPAL, W.E., POPESCU, M.N., TASINKEVYCH, M. & SÁNCHEZ, S. 2016 Topographical pathways guide chemical microswimmers. *Nat. Commun.* 7, 10598.
- SMITHIES, F. 1958 Integral Equations. Cambridge University Press.
- SNEDDON, I.N. 1960 The elementary solution of dual integral equations. Glasgow Math. J. 4, 108-110.
- SOTO, R. & GOLESTANIAN, R. 2014 Self-assembly of catalytically active colloidal molecules: tailoring activity through surface chemistry. *Phys. Rev. Lett.* **112**, 068301.
- SPAGNOLIE, S.E. & LAUGA, E. 2012 Hydrodynamics of self-propulsion near a boundary: predictions and accuracy of far-field approximations. J. Fluid Mech. 700, 105–147.
- SPECK, T., BIALKÉ, J., MENZEL, A.M. & LÖWEN, H. 2014 Effective Cahn–Hilliard equation for the phase separation of active Brownian particles. *Phys. Rev. Lett.* **112**, 218304.
- STONE, H.A. & SAMUEL, A.D.T. 1996 Propulsion of microorganisms by surface distortions. *Phys. Rev. Lett.* **77**, 4102.
- TAILLEUR, J. & CATES, M.E. 2008 Statistical mechanics of interacting run-and-tumble bacteria. *Phys. Rev. Lett.* **100**, 218103.
- TAMARKIN, J.D. 1930 On integrable solutions of Abel's integral equation. Ann. Math. 31, 219–229.
- TITCHMARSH, E.C. 1948 Introduction to the Theory of Fourier Integrals. Clarendon.
- TRANTER, C.J. 1951 Integral Transforms in Mathematical Physics. Wiley.
- USPAL, W.E., POPESCU, M.N., DIETRICH, S. & TASINKEVYCH, M. 2015 Self-propulsion of a catalytically active particle near a planar wall: from reflection to sliding and hovering. *Soft Matt.* **11**, 434–438.
- USPAL, W.E., POPESCU, M.N., DIETRICH, S. & TASINKEVYCH, M. 2016 Guiding catalytically active particles with chemically patterned surfaces. *Phys. Rev. Lett.* **117**, 048002.
- USPAL, W.E., POPESCU, M.N., TASINKEVYCH, M. & DIETRICH, S. 2018 Shape-dependent guidance of active Janus particles by chemically patterned surfaces. *New J. Phys.* 20, 015013.
- VARMA, A., MONTENEGRO-JOHNSON, T.D. & MICHELIN, S. 2018 Clustering-induced self-propulsion of isotropic autophoretic particles. Soft Matt. 14, 7155–7173.
- WALTHER, A. & MÜLLER, A.H.E. 2013 Janus particles: synthesis, self-assembly, physical properties, and applications. *Chem. Rev.* 113, 5194–5261.
- WANG, W., LI, S., MAIR, L., AHMED, S., HUANG, T.J. & MALLOUK, T.E. 2014 Acoustic propulsion of nanorod motors inside living cells. Angew. Chem. Intl Ed. Engl. 53, 3201–3204.
- WENSINK, H.H., DUNKEL, J., HEIDENREICH, S., DRESCHER, K., GOLDSTEIN, R.E., LÖWEN, H. & YEOMANS, J.M. 2012 Meso-scale turbulence in living fluids. *Proc. Natl Acad. Sci. USA* 109, 14308–14313.
   WHITTAKER, E.T. & WATSON, G.N. 1996 A Course of Modern Analysis. Cambridge University Press.
- YARIV, E. 2016 Wall-induced self-diffusiophoresis of active isotropic colloids. Phys. Rev. Fluids 1, 032101.
- ZHOU, C., CHEN, X., HAN, Z. & WANG, W. 2019 Photochemically excited, pulsating Janus colloidal motors of tunable dynamics. ACS Nano 13, 4064–4072.