January 1999

Edited by Neil Weir and Guy Kenyon

Assistant Editors (UK) Carol Wengraf, Richard Ramsden, David Proops, Valerie Lund, Andrew Jones, Michael Rothera, Martin Bailey, Liam Flood, Patrick Bradley, Nick Jones, Iain Swan & John Rubin

Assistant Editors (USA) Steven Zeitels Saumil Merchant

Emeritus Adviser in Pathology Imrich Friedmann

Advisers in Pathology Christopher Milroy, Lesley Smallman, Ketan Shah & Adrian Warfield

Adviser in Audiology Linda Luxon

Advisers in Radiology Glyn Lloyd & Peter Phelps

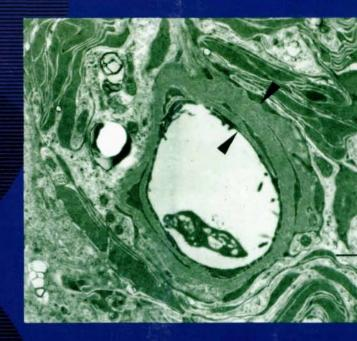
Advisers in Statistics Anthony Hughes, Peter Kelly & Janine Gray

> Production Editors Gillian Goldfarb & Jennifer Almond



The Journal of Laryngology & Otology

Foonded in 1887 by Morrell Mackenzie & Norris Wolfenden



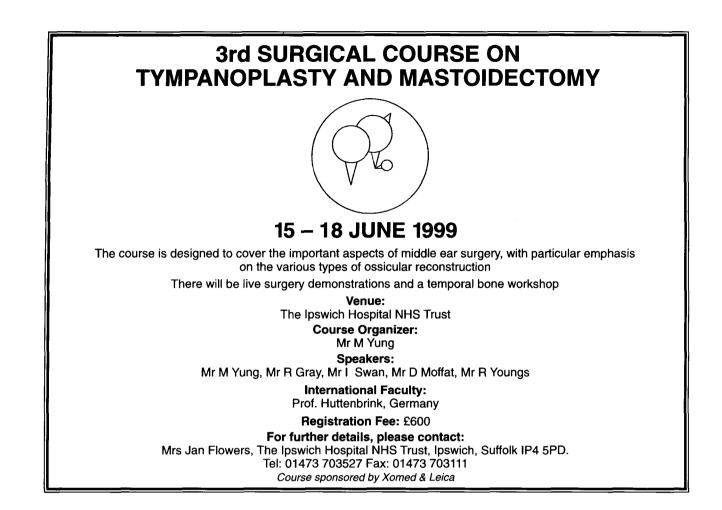
features:

Current concepts in the management of paediatric rhinosinusitis

> Acoustic evaluation of Isshiki type III thyroplasty

Update on paediatric tracheostomy tubes

Endoscopic ultrasound-guided brachytherapy of head and neck tumours





GRAY'S INN ROAD ENT FELLOWSHIP COURSE 15th – 24th March 1999

This eight day, full time course is for senior students who are about to take the Part II FRCS. In addition to a series of lectures/demonstrations at the appropriate level, the course will include a number of clinical and viva voce sessions. In view of the changed emphasis of the examination, applicants will be expected to also attend a course in surgery-in-general.

> Course Tutors: Mr C East, Mr D Howard & Mr P O'Flynn

> > Course Fee: £595 Lunch is not included

When all the places have been filled on this course we will be able to allocate some places on a lecture only basis at £200

A Course Reception will be held on Tuesday 23rd March All applications must be accompanied by the course fee or £100 deposit. Cheques should be made payable to University College London and sent together with the completed application form to:

> Yvonne Pugh Administration, Institute of Laryngology & Otology 330/332 Gray's Inn Road, London WC1X 8EE Telephone: 0171 915 1514 Fax: 0171 837 9279 email: y.pugh@ucl.ac.uk



Order by Fax on +44 (0) 1233 612345 or order online at www.jlo.co.uk	Subscribe to Subscribe to Defended of Laryngology and Otology Founded in 1887 Otolume 1131 9999 12 issues ISSN 0022-2151 Individual £95 (U.S. \$218.50) Institutional £135 (U.S. \$310.50) Registrars, £55 Cheque enclosed for (cheques in Sterling drawn on a London bank or US dollars on a US bank) Bill me Registrars: Letter required from Mastercard Visa Letter required from Card Expiny date Signature Please allow up to 60 days for Name: MONEY BACK GUARNITEE MONEY BACK GUARNITEE Address: Postcode: To Journal of Laryngology Tel: Postcode: Signature MONEY BACK GUARNITEE
).uk	<i>Subscribe to</i> The Journal of Laryngology and Otology
Order by Fax on +44 (0) 1233 612345 or order online at www.jlo.co.uk	Find yournal of Laryingology and Otology Founded in 1887 Volume 113 1999 12 issues ISSN 0022-2151 Individual £95 (U.S. \$218.50) Institutional £135 (U.S. \$310.50) Registrars, £55 Cheque enclosed for (cheques in Sterling drawn on a London bank or US dollars on a US bank) Registrars: Bill me Etter required from Please charge to my Mastercard Visa Card Expiry date Signature Name: Postcode: Postcode: The Journal of Laryngology Postcode: Subscription Stor on the unexpired part Stor on the unexpired part of your subscription
To order by phone please call +44 (0) 1233 623 131 or Fax to +44 (0) 1233 612345	Forward to your librarian I recommend that the library subscribes to The Journal of Laryngology and Otology Name Dept Bept FOR THE LIBRARIAN Please enter our subscription to the JLO £135 US\$\$310.50 Cheque enclosed for US dollars on a US bank) Please charge Mastercard Visa Access Eurocard Name: Address: Postcode: Postcode: Tel:

	Place Postage here	
The Journal of Laryngology and Otology		
Headley Brothers Limited The Invicta Press		
Queens Road		
ASHFORD,		
Kent TN24 8HH		
UNITED KINGDOM		
	Place Postage	
	here	
The Journal of Laryngology and Otology		
Headley Brothers Limited		
The Invicta Press		
Queens Road		
ASHFORD,		
Kent TN24 8HH		
UNITED KINGDOM		
	Place	
	Postage here	
1_1771 124: 172:rz 124: 200:root in		
The Journal of Laryngology and Otology		
Headley Brothers Limited The Invicta Press	,	
Queens Road		
ASHFORD,		
Kent TN24 8HH		
UNITED KINGDOM		
017/S0022215100143014 Published online by Cambridge University Press	1	

The Journal of Laryngology and Otology

(Founded in 1887 by MORELL MACKENZIE and NORRIS WOLFENDEN)

Edited by NEIL WEIR and GUY KENYON

INSTRUCTIONS FOR AUTHORS

1. Original Articles which have not been published elsewhere are invited and should be sent to the Editors. Articles should not normally exceed 7,500 words. Audit articles must demonstrate that the 'audit cycle' has been completed. Articles concerning medico-legal matters are also welcome. Longer articles or theses will be considered for publication as Supplements but, in such instances, the costs of publication must be met by the authors or their employing authorities.

2. Review Articles, preferably not exceeding 3,000 words, will be considered but the authors are expected to be recognized authorities on the subject.

3. Historical articles of well known characters or events should provide some new information or interpretation: those from within a Hospital's own department highlighting a hitherto less well known contribution are also welcome.

4. Short reports where radiology, pathology or medical oncology have been critical in diagnosis or management will be published on a monthly or bimonthly basis under the headings Radiology, Pathology or Oncology in Focus. Such articles should not normally be longer than 4 pages of A4 text (excluding title page and references) and must emphasise a problem of particular clinical interest. The pathologist, radiologist or oncologist who has been involved will normally be expected to be a co-author and will be expected to sign the covering letter submitted with the paper.

 Clinical Records (Case Reports) should be brief (as with short reports, no more than 4 pages of A4 text) and should be confined to single cases without precedent in the world literature or to cases which illustrate some entirely new facet in management or investigation. Reports of relative rarities are only welcome when they add to our understanding of a clinical issue

6. All manuscripts are considered on the understanding that they have been submitted solely to this Journal and that, if accepted, subsequent reproduction in whole or in part will not be permitted without the explicit written consent of the principal Author and Editors. In

all cases where such permission is granted the customary acknowledgements must be made. 7. All papers must be accompanied by a covering letter. This should contain a declaration, to be signed by each author, to confirm that they have read and approved the contribution bearing their name. Authors should also individually indicate the part they have played in data collection, analysis or authorship. The principal investigator (who should normally be the first author) should also indicate that he or she is

collection, analysis or authorship. The principal investigator (who should normally be the first author) should also indicate that he or she is prepared to take total responsibility for the integrity of the content of the manuscript. In the same letter the authors must list any potential or actual conflicts of interest: where none have occurred this should be clearly stated. Competing interests include affiliations with, or financial involvement in, organizations or entities described in the manuscript and include grant monies, honoraria, fees or gifts related to the work as well as indirect financial support where equipment or drugs have been supplied. 8. Manuscripts must be typewritten in duplicate on one side of the paper only (A4 297 × 210 mm). Double spacing with wide margins (5 cm for the header and 2.5 cm for the remainder) should be used throughout. The pages should be sequentially numbered. Begin each section on a new page in the following sequence: title page, abstract, text, acknowledgements, references, tables and legends. The following details should apply to each of these sections: (a) Title Page—This should contain a succinct title for the paper and the names of the authors together with their principal higher

(a) Title Page—This should contain a succinct title for the paper and the names of the authors together with their principal higher degree(s). Below this should be the details of the departments in which the authors work and the name of their affiliated institution(s). An address for correspondence and the name of the author who is to receive this should be typed at the foot of the title page: this will ultimately appear beneath the list of references.

(b) Abstract and Key Words—The abstract should be no longer than 150 words and should include a statement of the problem, the

method of study, the results obtained and the conclusions drawn. A separate 'summary' section in the main manuscript is not permitted.

Following the abstract should be those key words which can be used to index the article. Only the words appearing as Medical Subject Headings (MeSH) in the supplement to Index Medicus may ordinarily be used: in exceptional circumstances, and where no appropriate

word(s) are listed, those dictated by common usage should be supplied. No paper will be accepted without an abstract and appropriate key words. (c) Text—The text should normally follow the common outlines, i.e., introduction, materials and methods, results and analysis, discussion, conclusion(s). The latter sections should clearly indicate how this work fits with the current body of world literature.

(d) Illustrations-Tables and charts should be adjuncts to the text and must not repeat material already presented. They should be

(d) illustrations—Tables and charts should be adjuncts to the text and must not repeat material already presented. They should be numbered consecutively, with Roman numerals, and must be marked with a clear legend. Photographic illustrations should be unmounted, should not exceed 80 mm in width and should be high quality black and white prints: reproduction of coloured prints will normally be charged to the authors. Two sets of photographic illustrations, one with each copy of the manuscript, should be supplied and each should be clearly identified on the back with the figure number and the first authors name. Where any ambiguity might result the top edge should be identified with an arrow to aid orientation. Colour illustrations from papers are occasionally selected by the editor for use on the front cover of the journal at no cost to the authors. If appropriate a colour version of one of the back with the subtract area by binded and be included for the pournal at no cost to the authors. If appropriate a colour version of one

of the black and white photographs submitted can be included for this purpose. Photomicrographs of histopathological specimens must be accompanied by details of the staining method and the magnification used. Photographs which could result in the person illustrated being identified must be accompanied by a signed release giving specific consent to publication. For minors signed parental permission is required. Written permission from the publisher to reproduce any illustration with copyright elsewhere must be obtained and, where necessary, the

consent of the senior author must also be acquired.

(c) Measurements—These must be in metric units with Systeme Internationale (SI) equivalents given in parentheses.
(f) References—The Harvard system should be used. Other systems are not permissable.

in the list of references all authors should be included and references should be in alphabetical order (by name of first author). The following format should be used:

For papers the names of the authors, the year of publication, the title and the journal name in full should be given followed by the volume and page numbers, e.g., Green, C., Brown, D. (1951) The tonsil problem. *Journal of Laryngology and Otology* 65: 33–38. For single author books the style used should be Green, C. (1951) The tonsil problem. 2nd Edition. vol. 1, Headley Brothers Ltd., Ashford,

Kent, pp 33-38.

For papers in multi author books with one or more editors the reference should include the title of the chapter and the names of the editors For papers in multi author books with one or more editors the reference should include the title of the chapter and the names of the editors together with the number of the edition as in: Brown, D. (1951) Examination of the Ear. In *Diseases of the Ear Nose and Throat.* 2nd Edition. (White, A., Black B., eds.) Headley Brothers Ltd., Ashford, Kent, pp 33–38.
 Within the body of the text references should be in parentheses and should cite the author(s) and the year of publication. A paper written by three or more authors should be abbreviated e.g., Green *et al.*, 1951.
 The authors should personally verify the accuracy of every reference before submitting a paper for publication.
 (g) Drugs—The proper names of drugs should be used. One reference to a proprietary name may be given if this is felt to be important to the author.

the study

Submission of manuscripts—Manuscripts should be sent to the Editors, The Journal of Laryngology and Otology, 2 West Road, Guildford, Surrey GU1 2AU (Fax: +44(0)1483-451874). All authors should send a facsimile number where possible to speed communication. Material submitted on floppy disk or sent by e-mail is not acceptable.
 Page proofs sent to authors should be corrected and returned within 5 working days. No extra material should be added to the manuscript at this stage. Orders for reprints must be made on the form provided at the time of returning the proofs.
 10 Rejetion of manuscripts—Image and these submitted will be corrected and the stage.


10.Rejection of manuscripts—All manuscripts that are rejected will no longer be returned to the authors and those submitting papers should, therefore, ensure that they retain at least one copy. The exception will be manuscripts containing coloured illustrations where the illustrations only will normally be returned automatically by Surface Mail. 11.Subscriptions, advertising and business communications—Information concerning these matters can be obtained from The Editors, c/o The Journal of Laryngology and Otology, Headley Brothers, The Invicta Press, Ashford, Kent TN24 8HH.

HEADLEY BROTHERS LTD, THE INVICTA PRESS, ASHFORD, KENT, GREAT BRITAIN

© Journal of Laryngology and Otology Ltd., 1998 ISSN 0022-2151

Periodicals Postage Paid at Rahway N.J. Postmaster: Send address corrections to The Journal of Laryngology and Otology, c/o Mercury Airfreight International Ltd. Inc., 365 Blair Road, Avenel, N.J. 07001. Frequency of Publication: Monthly.

A SUBSCRIPTION TO THE JLO IS NOT ONLY AFFORDABLE . . .



The Journal of Laryngology and Otology was the first British journal in the ENT field. Since 1887, it has remained the definitive information resource for surgeons, consultants and students. The Journal is run as a charity to promote education and knowledge in all spheres of Laryngology, Rhinology, Otology and related fields.

The JLO is very much an international journal with contributors from around the world and readers from over 80 countries.

The JLO contains main Articles, case reports and short communications from all over the world. Other contents include the quarterly book review, selected abstract service, and every ten years there is a comprehensive index issue published.

The Journal has a very good record of publishing up-to-date information; many articles are published within three months of being accepted for publication. As part of our charitable mandate we sponsor Travelling Fellowships for registrars, Visiting Professors who conduct lecture tours of the UK, and the JLO subsidises our Student price to maximise access by the next generation.

By subscribing to the JLO, you not only gain everyday access to this valuable source of information, but also assist in the promotion of excellence in the ENT domain.

To subscribe today fax +44 1233 612345 with your credit card details.

.. IT IS TAX-DEDUCTIBLE

<u>Q</u>	
Journal of Laryngology and Otolo Headley Brothers Ltd, The Invicta Pre- Tel: 01233 623131 Fax: 01233 612345	ss, Ashford, Kent TN24 8HH, UK
Please enter my subscription for Individual 1999 – £95 (U.S.\$218.50) Institutional 1999 – £135 (U.S.\$310.50) Registrars / Residents / Interns (Please send letter from tutor or head of department to confirm training status)	 Bill me I enclose my cheque for £
□ 1999 – £55 Name:	Signature Date Date Date Please allow up to 30 days for your order to be processed.
Address: Postcode: Payment to Journal of Laryngology and Otology by cheques in Sterling drawn on a London bank or U.S. dollars drawn on a U.S. bank.	MONEY BACK GUARANTEE The Journal of Laryngology and Otology will send you a full refund on the unexpired part of your subscription should you decide you do not wish to continue your subscription. JAN 99

Temporal Bone Surgical Dissection Course

INTERNATIONAL CENTER FOR OTOLOGIC TRAINING (ICOT)

• Designed for practicing otolaryngologists and senior residents • Temporal bone dissection morning and afternoon

• Lectures and surgical videotape

<u>1999</u>

February 27 - March 3 • April 17 - 21 September 18 - 22 • November 13 - 17

<u>2000</u>

February 26 - March 1 • April 15 - 19 September 16 - 20 • November 18 - 22 Fees: Physicians - \$925 • Residents \$450 46 hours CME credit

Contact Shirley Johnson, RN, MSA email: JohnsSh1@memorialmed.com 912-350-7365 • Fax 912-350-8998



The Royal Hospitals Trust RHINOPLASTY & SEPTAL SURGERY COURSE

VENUES The Robin Brook Centre, St. Bartholomew's Hospital, London EC1A 7BE and University College London, Department of Anatomy

> DATE 7, 8, 9 April 1999


Organisers: Guy Kenyon, Andrew Prior, Paul O'Flynn

Faculty: N Jones, C East, G Wilson, D Roberts, J Rowe-Jones

Course includes One full day cadaver dissection (7th April) with soft fixed specimens Surgical demonstrations and expert panel discussions Lectures covering the science behind rhinoplasty, psychology, photography and instrumentation, septal surgery including perforation repair, closed and open rhinoplasty techniques, grafts and nasal tip techniques.


The course fee is £600

For further information and an application form please contact the course secretary: Mrs R Doyle, Department of Otolaryngology, The Royal London Hospital, London E1 1BB. Tel: 0171 377 7430 Email: 100432.321@compuserve.com



A 2 day lecture course with an additional day of cadaver dissections

Date:	19th, 20th, 21st April 1999		
Course Tutors:	Andrew C Swift	Consultant ENT Surgeon	
	Timothy H Guerrier	Consultant ENT Surgeon	
	Shashi Kaluskar	Consultant ENT Surgeon	
	Huw Lewis Jones	Consultant Radiologist	
	Rhian Lynch	Senior Lecturer in Anatomy	
Dissection places li	imited to 8 • Accredita	tion applied for	
Course Fee	2 day lectures only £300, additional day of dissection £500		
Venue:	Liverpool Medical Institution, The University of Liverpool		
Applications to:	Mrs Julia Jones, Secretary to Mr A C Swift		
	Consultant Otorhinolaryngologist		
	University Hospital Aintree		
	Lower Lane, Liverpo	ol L9 7AL	
Telephone:	0151 529 5258		
Fax:	0151 529 5263		
Instruments and Equipment supplied by:	D P Medical Ltd and Karl Storz Endoscopy (UK) Ltd		



New Vorses Vorsetility





The **Voroscope Clip-on Compleat** can be slipped onto your own operating spectacles or safety glasses, providing 12,000 lux intensity illumination, with a selection of x1.5, x1.75 or x2.25 magnification lenses.

New swivel feature allows the **Voroscope Clip-on Compleat** to be used in either the upright "convergent" position looking down ONTO the work field or in the eye-aligned "coaxial" position, better indicated for looking INTO narrow orifices as in nasal or aural procedures.

Equally effective in theatre, clinic, consulting room or ward.

The Voroscope Illumination System on its own can be used with most styles of surgical loupes. VOROSCOPE VEGA* Battery Charger provides an 80 minute recharge.

*VEGA is the brightest star in the constellation Lyra and fourth brightest in the entire universe.





Garth Jessamine Health Care, Unit 5, The Courtyard, Matthewsgreen Farm, Matthewsgreen Road, Wokingham, Berkshire RG41 1JX Telephone: (0118) 9786916 Fax: (0118) 9774064 E-mail: Voroscope@aol.com The Journal of Laryngology and Otology

The Journal of Laryngology and Otology

Edited by NEIL WEIR & GUY KENYON

Assistant Editors (UK) CAROL WENGRAF, RICHARD RAMSDEN, DAVID PROOPS, VALERIE LUND, ANDREW JONES, MICHAEL ROTHERA, MARTIN BAILEY, LIAM FLOOD, PATRICK BRADLEY, NICK JONES, IAIN SWAN & JOHN RUBIN

Assistant Editors (USA) STEVEN ZEITELS & SAUMIL MERCHANT

Emeritus Adviser in Pathology IMRICH FRIEDMANN

Advisers in Pathology CHRISTOPHER MILROY, LESLEY SMALLMAN, KETAN SHAH & ADRIAN WARFIELD

Adviser in Audiology LINDA LUXON

Advisers in Radiology GLYN LLOYD & PETER PHELPS

Advisers in Statistics ANTHONY HUGHES, PETER KELLY & JANINE GRAY

Production Editors GILLIAN GOLDFARB & JENNIFER ALMOND

FOUNDED IN 1887 BY MORELL MACKENZIE & NORRIS WOLFENDEN

VOLUME 113

Published for the Proprietors by HEADLEY BROTHERS LTD Ashford, Kent TN24 8HH 1999

The Journal of Laryngology and Otology