August 1964

Vol. LXXVIII No. 8

The Journal of Laryngology and Otology

EDITED BY G. H. BATEMAN

ASSISTANT EDITOR LIONEL TAYLOR

Contents

Cervical Lymphography in Cases of Laryngo-Pharyngeal Carcinoma

ON THE COMPLICATIONS OF SPHENOIDITIS

BLOOD LOSS IN EAR, NOSE AND THROAT OPERATIONS.

DIFFUSE KERATOSIS OF THE LARYNX WITH MULTI-CENTRIC MALIGNANT CHANGE AND METASTATIC NEUROPATHY . . .

Advanced Carcinoma of the Larynx. Treatment by Surgery Supplemented by Post-Operative Radiation

VASCULAR HAZARDS IN TRACHEOSTOMY

WAX KERATOSIS—A COMPLICATION OF CHRONIC SINUSITIS?

CLINICAL RECORDS— A CASE OF RHINO-SCLEROMA

> EXTENSIVE METASTATIC CARCINOMA OF THE TONGUE TREATED WITH CYCLOPHOS-PHAMIDE

SOCIETIES' PROCEEDINGS-

ROYAL SOCIETY OF MEDICINE—SECTION OF LARYNGOLOGY GENERAL NOTES

London Headley Brothers

109 Kingsway WC2

Annual Subscription £5/5/0 net, U.S.A. \$15

54 Published online by Cambridge University Press

U. P. FISCH H. ZALIN A. S. SHALOM

H. J. SHAW and I. FRIEDMANN

Tom O. Howie J. F. Jarvis

J. I. MUNRO BLACK

T. MCM. BOYLE

W. N. TUCKER

Monthly, 12/6 net post free

ADVERTISEMENTS

The Journal of Laryngology and Otology

(FOUNDED in 1887 by MORELL MACKENZIE and NORRIS WOLFENDEN)

EDITED BY G. H. BATEMAN

> ASSISTANT EDITOR LIONEL TAYLOR

1. Original articles which have not been published elsewhere are invited and should be sent to the Editor. They are considered for publication on the understanding that they are contributed to this Journal solely. Reproduction elsewhere, in whole or in part, is not permitted without the previous written consent of the Author and Editor and the customary acknowledgement must be made.

2. Manuscripts should be typewritten, on one side only of the paper, and well spaced. Captions to illustrations should be typed on a separate sheet and sent at the same time as original photographs, etc. The Harvard system of recording references should be used, e.g. GREEN, C., and BROWN, D. (1951) J. Laryng., 65, 33. Abbreviations of Journals should follow the style recommended in World Medical Periodicals, published by World Health Organization, 1952.

It is most important that authors should verify personally the accuracy of

A is most important that authors should verify personally the accuracy of every reference before submitting a paper for publication.
3. Galley proofs and engraver's proofs of illustrations are sent to the author. Corrections, which should be kept to a minimum, must be clearly marked, and no extra matter added. Proofs should be returned within 5 days.
4. Illustration blocks are provided free up to the limit of £10 per article; beyond this authors are expected to pay half the cost. Coloured illustrations will be charged in full to authors.

Blocks will normally be held by the Printers for three years after which they will be destroyed. Any author who has borne a part of the cost of his blocks is entitled to have these returned to him, but a request for this must be sent within three years of the appearance of the article, to HEADLEY BROTHERS, 109 Kingsway,

London, WC2. 5. Orders for reprints must be sent when returning galley proofs, and for this

purpose special forms are supplied. 6. Authors of original communications on Oto-Laryngology in other journals are invited to send a copy, or two reprints, to the *Journal of Laryngology*. If they are willing, at the same time, to submit their own abstract (in English, French, Italian, or German) it will be welcomed.

7. Editorial communications may be addressed to THE EDITOR, Journal of

7. Editorial communications may be addressed to THE EDITOR, Journal of Laryngology, c/o HEADLEY BROTHERS, 109 Kingsway, London, WC2.
8. The annual subscription is five guineas sterling (U.S.A. \$15) post free, and payable in advance.
9. Single copies will be on sale at 12s. 6d. each; copies of parts up to Vol. LXIII which are available may be purchased at 7s. 6d. each.
10. All subscriptions, advertising and business communications should be sent to the publishers, HEADLEY BROTHERS, 109 KINGSWAY, LONDON, WC2.

United States of America

Orders for this Journal may be sent through local bookseller, or to STECHERT-HAFNER, INC., 31-33 East 10th Street, New York, or direct to the publishers, HEADLEY BROTHERS, 109 KINGSWAY, LONDON, WC2, England. Journal of Laryngology and Otology, 1964

Please mention The Journal of Laryngology and Otology when replying to advertisements

CONTENTS

	PAGE
Cervical Lymphography in Cases of Laryngo-Pharyngeal	
CARCINOMA. U. P. Fisch (Zurich)	715
On the Complications of Sphenoiditis. H. Zalin (Liverpool) $\hfill \ .$	727
Blood Loss in Ear, Nose and Throat Operations. A. S. Shalom (London)	734
DIFFUSE KERATOSIS OF THE LARYNX WITH MULTICENTRIC MALIGNANT CHANGE AND METASTATIC NEUROPATHY. H. J. Shaw and	
I. Friedmann (London)	757
Advanced Carcinoma of the Larynx. Treatment by Surgery Supplemented by Post-Operative Radiation. Tom O.	
Howie (Glasgow)	766
Vascular Hazards in Tracheostomy. J. F. Jarvis (Cape Town) .	781
WAX KERATOSIS—A COMPLICATION OF CHRONIC SINUSITIS? J. I. Munro Black (Newcastle upon Tyne)	785
CLINICAL RECORDS—	
A Case of Rhino-scleroma. T. McM. Boyle (Leeds) $\ $.	789
Extensive Metastatic Carcinoma of the Tongue Treated with Cyclophosphamide. W. N. Tucker (London)	795
Societies' Proceedings-	
Royal Society of Medicine—Section of Laryngology .	799
General Notes	802

THE LARYNGOSCOPE

A Monthly Journal devoted to the disease of EAR, NOSE AND THROAT

Official organ for the American Laryngological Rhinological and Otological Society

Price \$16.00 per year Canada \$16.50 per year Foreign \$17.00 per year

Max A. Goldstein, M.D. Founder THEODORE E. WALSH, M.D. EDITOR

517 SOUTH EUCLID AVENUE SAINT LOUIS 10, MO. 63110.

When the patient needs a hearing aid whom do you recommend?

INGRAMS, of course,

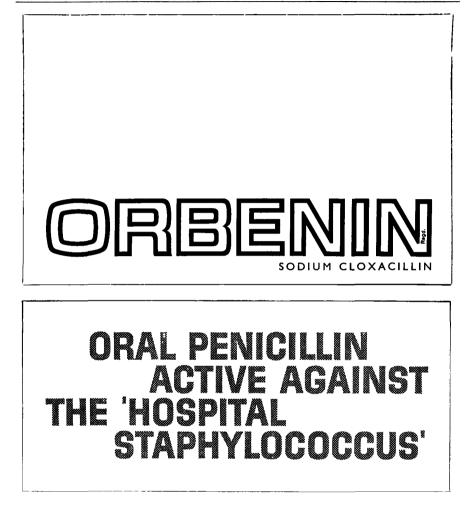
the firm with the different makes to choose from.

INGRAMS, 2 Shepherd Street, London, W.1

¢

ii

Please mention 1 he Journal of Laryngology and Otology when replying to advertisements



Orbenin is highly bactericidal to both resistant and sensitive staphylococci, and also to other Gram positive organisms such as streptococci and pneumococci.

Dosage: 500mg. orally (capsules or syrup) 6-hourly. Orbenin may also be given by Intramuscular injection.

Orbenin is a product of British research at BEECHAM RESEARCH LABORATORIES



Please mention The Journal of Laryngology and Otology when replying to advertisements



Please mention The Journal of Laryngology and Otology when replying to advertisements

ONLY **AMPLIVOX** provides a complete audiometric service!



Clinical Audiometers

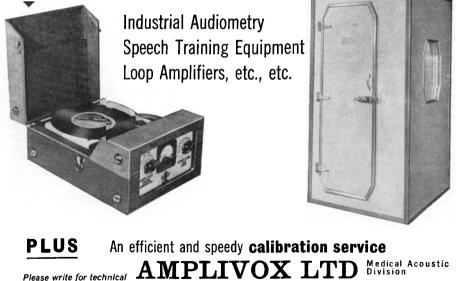
with narrow band masking for the highest accuracy and extended resolution.

Audiometer Booths

for ideal testing conditions in Hospitals, Clinics, Factories. Standard and special sizes available.

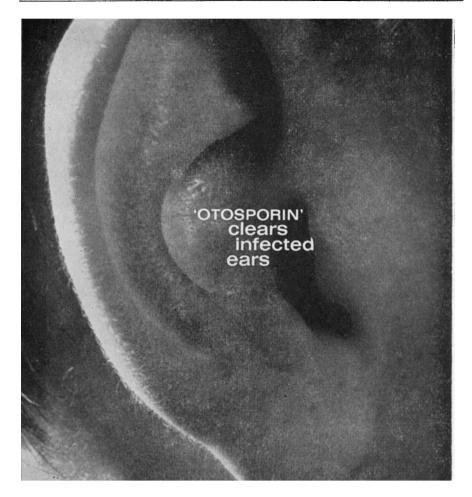
Speech Audiometry Equipment via records and tape, including new attachment for use with tape recorders.

for the school screening service, ward use, etc.



literature covering your needs 80 New Bond Street London, W1 Tel: HYDe Park 9888

Please mention The Journal of Laryngology and Otology when replying to advertisements



'OTOSPORIN'

The modern method of treatment in otitis externa, chronic suppurative otitis media, and infected mastoid cavities, is 'Otosporin' Drops. 'Otosporin' is an aqueous suspension containing neomycin and polymyxin B which are together effective against practically all the bacteria found in ear infections. In addition, it contains hydrocortisone to reduce inflammation and swelling, thereby providing easier access for the antibiotics.

'OTOSPORIN'BRAND Drops ISSUED IN BOTTLES OF 5 ml.

🛣 BURROUGHS WELLCOME & CO. (THE WELLCOME FOUNDATION LTD.) LONDON

Please mention The Journal of Laryngology and Otology when replying to advertisements

vi