Ilmenau's contributions to Design Science

Günter Höhne, Christian Weber ^(D) and Stephan Husung ^(D)

Technische Universität Ilmenau, Ilmenau, Germany

Abstract

Ilmenau is a relatively small town in a beautiful landscape, close to the centre of Germany. Since 1894 it has been the home of a Technical College which after World War II and through some permutations became today's Technische Universität Ilmenau. For 70 years the university has contributed to Design Science. It is interesting to note that the fundamentals were developed in practice, at the Carl Zeiss company in Jena; it was only later that the new ideas were further developed for academic research and teaching in Ilmenau. The origins at Zeiss Jena still account for the main application area at Technische Universität Ilmenau today: Precision Engineering which, in addition to mechanical, has always included electric, electronic, control, software, and even optical components ("mechatronics" before the term was coined). This article – written by three (out of four in total) of the professors who were and are, respectively, in charge over almost 50 out of the 70 years – tells the story of Design Science in Ilmenau: background, beginnings, development, contributions to research, teaching, and transfer to industry. As Ilmenau was situated in the German Democratic Republic ("East Germany") between 1949 and 1990, the story is not free of political and societal implications, some of them quite surprising.

Keywords: Design Science, Origins in Ilmenau, Contributions

1. Introduction

Designing things is a deeply rooted human activity, probably as old as mankind. In ancient times, designing was usually directly coupled with making (and trying out) the artefacts.

Beginning in the Renaissance and increasingly so in the era of the Enlightenment, science, and with it the art of designing and making things, became a subject of interest in its own right. A famous and influential document is the Encyclopédie ou Dictionnaire raisonné des sciences, des arts et des métiers (Encyclopaedia or a Universal Dictionary of Sciences, Arts and Crafts), edited and published between 1751 and 1781 by Denis Diderot, Jean-Baptiste le Rond d'Alembert and Louis de Jaucourt (Diderot *et al.* 1751–1781). For the first time, the Encyclopédie tried to capture and explain the knowledge of the world in a rational manner – not only about things but also about methods and processes ("arts et métiers"). The structure of the Encyclopédie formed a completely new taxonomy of knowledge which influences the organisation of the sciences until today.

During the 19th century, both sciences and engineering developed rapidly and cross-fertilised each other. For instance, the science of thermodynamics followed the invention of the steam engine as opposed to preceding it. At the

Received 22 February 2023 Revised 18 November 2023 Accepted 21 November 2023

Corresponding author C. Weber christian.weber@tu-ilmenau.de

© The Author(s), 2024. Published by Cambridge University Press. This is an Open Access article, distributed under the terms of the Creative Commons Attribution licence (http:// creativecommons.org/licenses/by/ 4.0), which permits unrestricted re-use, distribution and reproduction, provided the original article is properly cited.

Des. Sci., vol. 10, e2 journals.cambridge.org/dsj DOI: 10.1017/dsj.2023.33





same time, designing and making/manufacturing artefacts became two separate issues of engineering. One of the earliest authors writing about machine design was Ferdinand Redtenbacher, who is credited with enhancing design with mathematical methods based on physical principles. His works were, however, confined to particular objects, for example, turbines, ventilators and locomotives (Redtenbacher 1844, 1846, 1855). Franz Reuleaux, a disciple of Redtenbacher, followed. Like scientists in other disciplines during the 19th century, he started with systemising knowledge, again concentrating on particular objects. His early publications dealt with machine parts and kinematics as an important (and at that time still widely unexplored) basis for machinery (Moll & Reuleaux 1854; Reuleaux 1861). Today, Reuleaux is seen as the father (of the design) of machine elements and mechanisms, based on scientific principles. Reuleaux knew that design is the core of invention and innovation, and even wrote about this (Reuleaux 1884), still remaining descriptive however, and not (yet) prescriptive.

This concept – design guidelines for particular objects, based on physical principles and their mathematical description – prevailed well into the 20th century, enhanced both in breadth (more objects covered) and depth (incorporating increased theoretical as well as experimental knowledge and new methods).

During and shortly after World War II the situation changed: considerations on design(ing) were increasingly decoupled from particular objects, the focus shifting from "what"-questions to "why" and "how" (asking for the more abstract reasoning behind concrete objects). More general methods/methodologies were developed and propagated. Early books came from Hugo Wögerbauer (1943) and Fritz Kesselring (1954). Also, the Bulgarian-born Swiss astronomer Fritz Zwicky, working in the USA, had considerable influence (Zwicky 1948, later elaborated to Zwicky 1969).¹

In the 1950s, Design Research (as we would call the field today) really took off. At first named "Systematic Design" (German: Konstruktionssystematik, after the title of a journal article by G. Biniek, 1953), later "Design Theory and Methodology, DTM" (after the National Science Foundation, NSF, in the USA had launched such a research programme in the 1980s), today it is quite generally christened "Design Science." The origins lay in Europe, in the beginning mostly in Germany where, in contrast to many other countries and their engineering cultures, designing was a highly recognised activity in its own right. Interestingly, for reasons explained below, the Eastern part of Germany (German Democratic Republic, GDR) – and here not least Ilmenau – was about 10–15 years ahead of West Germany (Federal Republic of Germany, FRG).

In parallel, also British contributions emerged (e.g. Wallace 1952; Gosling 1962; Eder & Gosling 1965; Gregory 1966), and later, usually on a more general note, the first US publications (e.g. Simon 1969). Scandinavia and Switzerland became additional hotspots of Design Science. This development was strongly influenced by Vladimir Hubka who, after USSR tanks had ended the so-called Prague Spring in his home country in 1968, had emigrated from Czechoslovakia at first to Denmark and then to Switzerland. The USA followed sometime later, enhanced by the NSF DTM research programme noted above (Dixon 1989; Elmaraghi *et al.* 1989). Some important books, today standard works in Design Science, emerged from this period (Ullman 1992/2017; Ulrich & Eppinger 1994/2011), and the topic continues to evolve (Ullman 2013; Campbell *et al.* 2016; Toh *et al.* 2022).

¹By the way: In his astronomical work Zwicky was also the inventor of the term "dark matter" (1933).

In all cases, the motivation of increased activities in the field of Design Research was to address the lack of experienced designers and/or deficits of innovative power in the national economies. In consequence, new concepts of teaching design were always closely connected to the research activities – in opposition to the widespread view that design was an art, confined to the gifted, not teachable and not learnable (Heymann 2005).

2. Design Science in Ilmenau

2.1. The town and the university

Ilmenau is a comparatively small town in the Free State of Thuringia in Germany, situated in the northern foothills of the Thuringia Forest. At present, after the incorporation of several smaller municipalities in its neighbourhood, it has about 37,000 inhabitants. In the past it was known for mining (mainly copper, silver and manganese), however, this became uneconomic already during the 18th century.

Ilmenau is also known for the frequent visits of Johann Wolfgang von Goethe (1749-1832) – the first time in 1776 and the last in 1831, half a year before his death. Goethe is known for his literary work, but he was also what we would call secretary of finance and economy in the Principality of Saxony-Weimar-Eisenach with its capital Weimar, approximately 50 km north-east of Ilmenau, that is, about half a day's ride on a horse, a little more in a horse-drawn coach in Goethe's time. His sovereign and friend Carl August of Saxony-Weimar-Eisenach (1757–1828) first sent Goethe to Ilmenau with two tasks: get the mining going again and teach the inhabitants of Ilmenau to pay their taxes properly. Goethe tried to fulfil the first task, which worked for a while, but not in the long run: there was at the time no technical means to cope with water in mines at large depths – the steam engine had not yet come to the region. It is not known whether he was successful with the second task... Later, Goethe often returned to Ilmenau, concentrating there on his interests in geology, biology, chemistry, anatomy and forestry, rather than on his literary interests. Nevertheless, in 1780, on top of the Kickelhahn hill close to Ilmenau, he wrote "Wanderers Nachtlied" (Wanderer's Nightsong), one of his most famous poems.

In 1894 a Technical School was founded in Ilmenau (Thüringisches Technikum Ilmenau), the origin of today's Technische Universität Ilmenau (TU Ilmenau). Table 1 gives a brief overview of its history. A comprehensive history of all chairs and institutes at the Faculty/Department of Mechanical Engineering and its predecessors since World War II is provided in Steinbach & Theska (2015).

After World War II, Thuringia was at first occupied by US troops, but only for a few weeks (April–June 1945) before being handed over to the Soviets in exchange for West Berlin (after Berlin as a whole had been taken by the Red Army). Therefore, Ilmenau ended up in East Germany, from 1949 the German Democratic Republic, GDR.

In East Germany only one place of higher engineering education was left: Technische Hochschule (Institute of Technology) Dresden – quite insufficient to satisfy the demand for engineers for reconstruction after World War II. Therefore, by decision of the Council of Ministers of the GDR on 6th
 Table 1. Brief history of Technische Universität Ilmenau; special focus on the Faculty/Department of Mechanical Engineering and its predecessors (dates of more general, mostly political events in brackets)

1010011u1110u	a Disgineering and its predecessors (dates of more general, mostly pointed events in stackets)
1894	Thüringisches Technikum Ilmenau, Thuringia Technical School Ilmenau, founded by Eduard Jentzen
1895	New building in the town centre; still in use today ("Curie-building")
1903	Georg Schmidt (1871–1955) becomes Rector and remains in this function until 1948 (!)
1926	Ingenieurschule Ilmenau, Engineering College Ilmenau; second building, still in use today ("Faraday-building")
(1945)	US-American occupation; after 80 days USSR takes over in Thuringia
1947	College that has been a private school so far is nationalised
(1949)	Formation of the German Democratic Republic, GDR
1950	Fachschule für Elektrotechnik und Maschinenbau, Technical College for Electrical and Mechanical Engineering
1953	(Spezial-) Hochschule für Elektrotechnik (HfE), (Special) Institute of Technology for Electrical Engineering; Hans Stamm (1908–1968) appointed as the new Rector
1955	Fakultät für Feinmechanik und Optik, Faculty/Department of Precision Engineering ^a and Optics (predecessor of today's Faculty/Department of Mechanical Engineering)
1956	Start of construction of the new campus outside the town, today Hans-Stamm-Campus; quite "American-style": institutes, labs, students' homes, sports facilities all on-site
1957	Right to award doctorate and habilitation degrees
1963	Technische Hochschule (TH) Ilmenau, Institute of Technology Ilmenau
1968	3rd reform of universities in GDR: Faculties/Departments replaced by "Sections"; in Ilmenau: Sektion Konstruktion und Technologie der Feingerätetechnik, KONTEF, Section for Design and Technology in Precision Engineering
1972	Sektion Gerätetechnik, Section for Instrument Engineering
(1990)	German re-unification: the five "new states" join the Federal Republic of Germany, FRG
1990	Fakultät für Maschinenbau und Feinwerktechnik, Faculty/Department of Mechanical and Precision Engineering
1991	After only one year re-named: Fakultät für Maschinenbau, Faculty/Department of Mechanical Engineering
1991	Commissions of the German National Science Council (Wissenschaftsrat) visit and evaluate all former East German Universities; in charge for mechanical engineering in Ilmenau: Gerhard Pahl (1925–2015); his recommendation: TH Ilmenau to remain on university level (<i>not</i> Fachhochschule/polytechnic)
1992	As most of the former THs in Germany now re-named Technische Universität (TU) Ilmenau; now five faculties/departments:
	 Department of Electrical Engineering and Information Technology Department of Computer Science and Automation Department of Mechanical Engineering Department of Mathematics and Natural Sciences Department of Economic Sciences, since 2014 Department of Economic Sciences and Media
1996 ff.	New buildings and infrastructure established on Hans-Stamm-Campus

^aThe original term in German is "Feinmechanik" ("Precision Mechanics", literal translation: "Fine Mechanics"). An alternative often used – especially in East Germany – was the German term "Feingerätetechnik" that emphasised the engineering aspect better; it can be translated into "Precision Instrument Engineering." After the German re-unification, it was broadly replaced by the term "Feinwerktechnik" as used in West Germany for which the English translation "Precision Engineering" fits best. In this text, from now on the latter (Feinwerktechnik, Precision Engineering) will be used.

August 1953, seven Technical Colleges with a good reputation were "upgraded" to Spezialhochschulen (Special Institutes of Technology), each of them with a dedicated focus. If successful, they would be elevated to Technische Hochschule (TH) soon after, later re-named Technische Universität (TU). Along with engineering schools in Cottbus, Dresden, Karl-Marx-Stadt (now again Chemnitz), Leipzig, Leuna-Merseburg and Magdeburg, Ilmenau became one of those Institutes of Technology. From 1953 it was (Spezial-) Hochschule für Elektrotechnik (HfE), (Special) Institute of Technology for Electrical Engineering, soon (1955) with additional focus on Precision Mechanics and Optics.

Today, the TU Ilmenau is one of the medium-sized universities in Germany, having approximately 5,000 to 6,000 students enrolled, taught by around 100 full professors and a scientific staff of about 300 from core funding by the State plus about the same number of researchers funded by external sources (European projects, German National Science Foundation, projects of the Federal Ministry of Research or Economy, industry).

2.2. Origins of the "Ilmenau School of Engineering Design" at the company Carl Zeiss in Jena

Three men brought Design Science to Ilmenau: Werner Bischoff, Friedrich Hansen and Arthur Bock (Figure 1). All three came from the company Carl Zeiss in Jena, situated about 55 km northeast of Ilmenau (linear distance), where they had already developed their initial ideas. Before going into detail, Table 2 provides an overview of their CVs.

Before and during World War II, the Zeiss company, founded in 1846 by Carl Zeiss (1816–1888) in Jena, was an important supplier of precision-mechanical and optical military equipment. In consequence, it was a preferred target of allied air raids and was severely damaged. During the brief US occupation of Thuringia after the war, the Americans requisitioned Zeiss patents, drawings and machinery (worth 15.7 million Reichsmark, about 3.5 million dollars), and also 122 experts from Zeiss and the associated glass company Schott, summing up to around 500 people including their families (Mühlfriedel & Hellmuth 2004). They were brought to Heidenheim-



Figure 1. Werner Bischoff, Friedrich Hansen, Arthur Bock – the men who brought Design Science to Ilmenau.

Design Science _____

Table 2. Sho	rt CVs of Werner Bischoff, Friedrich Hansen and Arthur Bock
Werner Bischo	off
26-07-1902	Born in Ischl, Austria (actually Austria-Hungary) Werner Bischoff was Austrian by birth, and he kept this citizenship throughout his life
1920–1925	Studied Mechanical Engineering at Technische Hochschule Graz, Austria
1925–1930	Assistant at Technische Hochschule Graz, Austria, Chair of Hydraulic Engines
From 1930	Carl Zeiss Jena Assistant to Walther Bauersfeld ^a , CEO of Carl Zeiss Jena Bischoff later became Head of Design
1939–1944	CEO of Polskie Zakłady Optyczne (PZO), Warsaw, later called Optische Präzisions- Werke GmbH (OPW)
1946	Entwicklungshauptleiter (Chief Development Engineer) at Carl Zeiss Jena Main activities: projection systems (episcope, diascope, microfilm), optical and astronomical instruments (1,2 m-Schmidt-telescope, reflector telescopes), before and during World War II also military equipment (sighting and target instruments)
1953	Dismissal from Carl Zeiss Jena: allegedly for political reasons in the aftermath of the riots in East Germany on 17th June 1953; some years later Bischoff was rehabilitated
1953	Hans Stamm, rector of the newly established HfE Ilmenau was determined to bring in new ideas with a strong research focus; he had heard of Bischoff's new approach to design/ designing and he knew of his dismissal at Zeiss
01-11-1954	 Werner Bischoff appointed to HfE Ilmenau, Professor of Precision Engineering and Vice- Rector for Research Task: develop a concept for teaching and research in the field of precision engineering and optics
1967	Technische Universität Dresden, awarded DrIng. Ehren halber (h.c.)
1967	Retired
28-03-1993	Died in Ilmenau

Friedrich Hansen

21-05-1905	Born
1924–1928	Studied Mechanical Engineering at Technische Hochschule München
1928–1932	Turbine company Voith, Heidenheim, design and test engineer
1932–1935	Assistant/researcher at Technische Hochschule Danzig (now Gdansk, Poland), Institute of Water and Steam Turbines, Fluid Mechanics and Propellers (Prof. Gustav Flügel)
1936–1941	Junkers factory, Dessau (aircraft, heating equipment), design engineer
1942–1949	Präzisionsmaschinenfabrik Dr. Graf, Gotha, factory manager
1950–1956	Carl Zeiss Jena, design engineer
1956-1970	HfE Ilmenau, Professor for Systematic Design and Adjustment
1970	Retired
1985	Technische Universität Dresden, awarded DrIng. Ehren halber (h.c.)
01-06-1991	Died in Ilmenau

Table 2. Con	tinued
Arthur Bock	
12-11-1898	Born in Nuremberg
1916–1918	Military service
1919–1923	Studied Mechanical Engineering at Technische Hochschule Dresden
1923–1926	Vogtländische Maschinenfabrik, Plauen, design engineer
1926–1927	Studies at the educational institute of Technische Hochschule Dresden
1927–1928	Assistant/researcher at Technische Hochschule Dresden, Institute of Mechanisms and Gears (Prof. Hermann Alt)
1928–1939	Lecturer for Mechanisms and Gears at Ingenieurschule für Maschinenbau Dresden (College for Mechanical Engineering)
1939–1945	Military service
1945–1950	Prisoner of war, USSR
1950–1951	Research engineer at VVB Mechanik ^b , Dresden
1951–1956	Carl Zeiss Jena, research engineer
1951–1956	Avocational lecturer at Ingenieurschule Jena (Engineering College)
1956–1966	HfE Ilmenau, Professor for Mechanisms and Gears
1964	Retired
1971	Honorary Member of the International Federation for the Theory of Mechanisms and Machines (IFToMM)
1983	Technische Universität Dresden, awarded DrIng. Ehren halber (h.c.)
05-07-1991	Died in Ilmenau

^aWalther Bauersfeld (1879–1959): became known as the developer of the original Zeiss planetaria (from 1912). After World War II he was in charge of establishing Zeiss-Opton, the West-German re-founding of Zeiss Jena. Extraordinary Professor at the University of Jena (1927–1945), Honorary Professor at the Technical University of Stuttgart (after 1945). Many awards: 1933 Elliott Cresson Medal of the Franklin Institute; 1941 Werner-von-Siemens-Ring; 1952 Grashof Medal of Verein Deutscher Ingenieure (VDI)/German Association of Engineers; 1953 Great Cross of Merit of the Federal Republic of Germany; 1957 James-Watt-Medal.

^b1948–1951 Mechanik – Vereinigung volkseigener Betriebe (VVB) der Photo-, Kino- und Büromaschinen-Industrie (Association of the People's Enterprises in the field of photography, cinema and business machines). 1951–1953 Mechanik – VVB der feinmechanischen Industrie (Association of the People's Enterprises in the field of precision mechanics). "VVBs" were the predecessors of "VEBs" (Volkseigene Betriebe, People's Owned Enterprises).

upon-Brenz in the American zone (today in the State of Baden-Württemberg). One year later, in nearby Oberkochen, the "Western Zeiss company" was founded, called "Opton Optische Werke" (Opton Optical Works), later re-named "Zeiss-Opton". Oberkochen is today still the headquarters of the (now re-united) Zeiss company.

After the Soviets came to Jena, what was left at the Zeiss company's original site was taken to the USSR (\approx 90% of the remains), together with most of the remaining experts (nearly 300 persons). They were sent to Russian optical factories for 5 to 10 years in order to transfer their knowledge.

When the reconstruction of economic activities started again in all zones of occupied Germany, virtually nothing was left at Zeiss Jena: no drawings, no machines, no engineers, no technicians, only a limited number of skilled workers. Werner Bischoff was appointed Entwicklungshauptleiter (Chief Development Engineer) in 1946 with the challenging task of developing products to get the



Figure 2. Example of a "Technische Ecke" (Technical Corner) at the company Carl Zeiss Jena.

company running again. He set up a training programme for inexperienced designers comprising:

- Analytical training: "Why does a design look like it does?"
- Examples of good (partial) solutions, design catalogues

A famous part of this programme was the concept of "Technische Ecke" (Technical Corner) at the Entwicklungshauptleitung (EHL, Main Development Office) of Zeiss Jena in 1951, where – for a multitude of products and components – answers to these questions were presented to the designers (Figure 2).

In the process, now well-known terms of Design Science evolved:

- What are the *principles* behind Gestalt²?
- In what ways and how are *functions* served by principles and Gestalt?

Collaborators of Werner Bischoff at the Zeiss company, from 1950 and 1951 respectively, were Friedrich Hansen and Arthur Bock, who would later both follow Werner Bischoff to HfE Ilmenau.

In a next step, Bischoff, Hansen and Bock turned the mainly analytical approach upside down and made it a guide for systematic design (synthesis) (Figure 3).

A first publication of just 72 pages – written and published during the authors' engagement with the Zeiss company in Jena – was released in 1953 (Bischoff & Hansen 1953), marked as "elaborated by the design-scientific collective at Carl Zeiss Jena", but open to everybody. An even shorter version (40 pages) for practitioners followed soon after (Hansen 1955); this used for the first time the term "Konstruktionssystematik" (Systematic Design), coined by Biniek (1953). In this publication, a first concept of the steps of a systematic design process was shown,

²The term "*Gestalt*" is rather richly layered in the German language. It was later specified by Friedrich Hansen as: shape + dimension + material + state. "Layout" or "geometry" alone are *not* comprehensive translations!

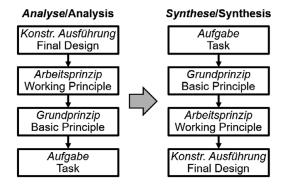


Figure 3. From analysis to synthesis.

Figure 4, and elaborated. It is interesting to note that the scheme contains a dedicated working step on fault analysis that somehow seems to have been lost.

It should be noted that Systematic Design was developed in and for engineering practice in the first place, coming to academia only later. The "trick" was to take up current demands in practice (in this case: the need to design enhanced and new products), respect boundary conditions at the respective time (lack of experienced design engineers and/or of available technical means), look for new approaches and methods that might be helpful (systematic analysis, morphology), and from there come up with models and tools that can solve the practical problem – pictured in hindsight in Figure 5. This means that any change in demand, external conditions or portfolio of approaches/theories can inspire the development of

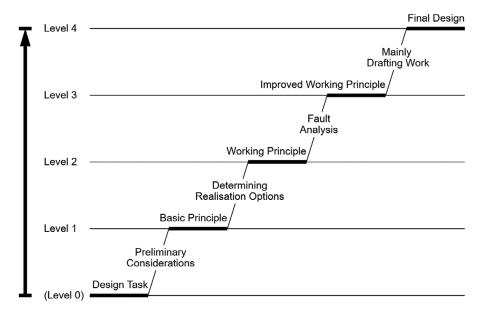


Figure 4. Development steps of the Systematic Design (Hansen 1955); edited and translated into English by the authors. There is a number of variations of this 4-step scheme (by Bischoff, Hansen, and others); however, this is its earliest form (1955).

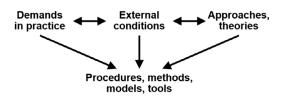


Figure 5. Influences on developing new procedures, methods, models and tools for design.

models, methods and tools. In a way, this can be seen as a guideline of Ilmenau's research in Design Science until today: proposing modified or new models and tools for design and trying them out.

2.3. Developments 1953-1973

2.3.1. Werner Bischoff comes to Ilmenau

On 17th June 1953 and for some days afterwards, the GDR was shaken by workers' protests, strikes and riots. Their cause was an increase in work quotas without compensation in wages. The centre was East Berlin, but a number of other (mostly industrial) cities in the GDR joined in, among them Jena. The protests quickly turned to more political issues: demanding free elections, the release of political prisoners, even resignation of the socialist government and immediate re-unification of Germany. In the end, the riots were violently suppressed by Soviet tanks (with at least 55 fatalities), mass detentions, and in the long run even increased political surveillance and suppression (by the "Stasi" – Staatssicherheit, secret police, that massively gained influence after the protests).

Werner Bischoff, at that time Chief Development Engineer at Carl Zeiss Jena, was suspected of being involved in the riots in Jena and at Zeiss in particular, and on 18th June 1953 he was dismissed from his post. Some years later it became clear that this was a false accusation; Bischoff was fully rehabilitated and Zeiss even had to pay his lost salary. However, the damage was done.

The authors have some evidence that the real reason behind Bischoff's dismissal was to bring in Herbert Kortum (1907–1979) as his successor in the position of Chief Development Engineer at Carl Zeiss Jena. Kortum had just come back from work in the optical industry of the USSR, and he brought ideas for computers that looked very attractive to Zeiss. He later built the GDR's first digital computer (1955, OPREMA – OPtische REchenMAschine, optical calculator), and in 1960 was appointed extraordinary professor in Ilmenau.

Anyway, Werner Bischoff had lost his job. However, he was almost immediately approached by Hans Stamm (1908–1968), rector of the just newly established HfE Ilmenau, with an offer of a new job. Stamm was interested in bringing new ideas into HfE and in establishing a strong research profile. He was aware of Bischoff's new approach to design/designing, and at the same time, he regarded precision engineering and optics as an extremely useful extension of HfE's initial assignment in electrical engineering.

The deal was done: on 1st November 1954 Werner Bischoff was appointed Professor of Precision Engineering and a little later Vice-Rector for Research at HfE Ilmenau. Besides building up his own research group, he got the task of

	k (HfE) Ilmenau (Institute of Technology for Electrical Engineering Ilmenau) 1954–1955
01-11-1954	Werner Bischoff was appointed as Professor of Precision Engineering and Optics at HfE IlmenauTask: develop a concept for the structure, teaching and research in the field of precision engineering and optics
10-05-1955	Concept submitted
18-05-1955	Approval by the East German central government Constitution of the Fakultät für Feinmechanik und Optik (Faculty/Department of Precision Engineering and Optics)
03-11-1955	First meeting of the Faculty/Department Board
01-10-1955	Start of teaching of Precision Engineering and Optics (15 students coaxed away from a higher semester of Electrical Engineering)

Table 3 Timetable of establishing Precision Engineering and Optics at the Hochschule für

developing an overall concept for teaching and research in the field of Precision Engineering and Optics.

For our time, in which administrative processes seem endless, Werner Bischoff was extremely quick in planning and realising not only a completely new course of studies and future research areas but also a completely new Faculty/Department of Precision Engineering and Optics, Table 3, which became the core of today's Faculty/Department of Mechanical Engineering (see Table 1).

Stamm's teaching and research concept and its elaboration by Bischoff with its focus on precision engineering and optics continue to influence Ilmenau's research in the field of Design Science today: the main focus is on precision measuring and positioning instruments, including optics, and related manufacturing machines. This is quite different from many other places active in Design Science where power transmissions, heavy machinery or automotive engineering are in the foreground. Precision measuring and positioning are of particular importance today as it addresses solutions for microelectronics production. No wonder that the Carl Zeiss company, the producer of such equipment, is still an important cooperation partner of TU Ilmenau.

2.3.2. Friedrich Hansen and Arthur Bock join Ilmenau

In order to realise the teaching and research concept as outlined in the previous section, Werner Bischoff succeeded in recruiting his main collaborators at Zeiss, Friedrich Hansen and Arthur Bock, to professorships at HfE (both from 1st September 1956):

- Werner Bischoff remained as Professor of Precision Engineering. The Chair still exists at TU Ilmenau today (Chair of Feinwerktechnik/Precision Engineering): after an interim leadership by Friedrich Hansen, Manfred Schilling (1934–2023) took over, at first as a lecturer, then after his habilitation from 1984 as professor; since 2001 the Chair has been led by René Theska.
- Friedrich Hansen became a Professor for Systematic Design and Adjustment. This is clearly the first professorship in Design Science in Germany, maybe in the

world. The first comparable professorship in West Germany, Wolf G. Rodenacker at Technische Hochschule München, only followed on 1st April 1965. Hansen's Chair still exists today, between 1973 and 2020 being called "Konstruktionstechnik/Engineering Design", and since 2021 "Produkt- und Systementwicklung/Product and Systems Engineering": Between 1973 and 2006 the leader was Günter Höhne, at first as a lecturer, afterwards (1985) appointed full professor; Christian Weber became his successor between 2007 and 2020; since 2021 the Chair is led by Stephan Husung.

 Arthur Bock was appointed Professor for Mechanisms and Gears. After Arthur Bock had retired (1964), Gerhard Bögelsack (1932–2011) took over, at first as a lecturer, then from 1968 as full professor. When in 1988 Gerhard Bögelsack had to retire early because of health reasons, Gerhard Christen (1938–2022) became his successor and remained in this position until his retirement in 2003. After an interim period under the leadership of lecturer Henning Pfefferkorn, the Chair has been led since 2008 by Lena Zentner; in this time it has moved a little closer to Engineering Mechanics and was called "Nachgiebige Systeme/Compliant Systems". It has meanwhile been merged with the Chair of Technical Mechanics and is now called "Mechanics of Compliant Systems."

To round off engineering design at a German university, research and teaching in the area of machine elements is also required:

• At first, machine elements (or design elements, as they were called in Ilmenau at the beginning) were taught by a lecturer (Waldemar Euchler). Only after the 1968 university reform in the German Democratic Republic by which Faculties/Departments were replaced by "Sections", Design Elements (Konstruktionselemente) became a professorship (Karl-Fried Hager). After the unexpected death of Prof. Hager (1978), a longer interim period followed before Hans-Jürgen Schorcht (1940–2023) took over research and teaching of the subject in 1985. Today, his successor Ulf Kletzin is in charge of the Chair of Machine Elements, successfully continuing the research work in the area of designing, calculating, testing and manufacturing of springs (metallic as well as fibre-reinforced plastic materials) for which Ilmenau is known.

In 2008, the Chairs of Precision Engineering, of Engineering Design, and of Machine Elements (re-) founded the Institut für Maschinen- und Gerätekonstruktion (IMGK) in order to coordinate research and teaching activities as well as resources in the field of design and precision engineering.

Figure 6 shows the timeline of research/researchers in Design Science at HfE, later TH/TU Ilmenau. Special points of development in university and national politics are also displayed in this scheme (upper part), as well as significant early book publications³ (lower part).

2.3.3. The principles of teaching engineering design

Werner Bischoff, Friedrich Hansen and Arthur Bock defined a guideline for teaching design within studies of mechanical engineering. It has been systematically developed over the years, the current version is shown in Table 4.

³Some of the books referenced here and also later in the text have had several editions. In these cases two dates are given: years of the first and the latest edition.

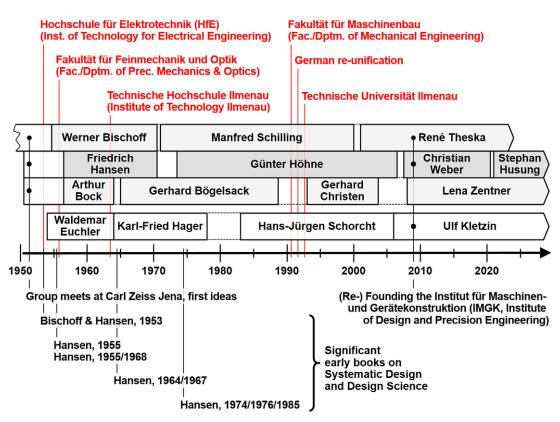


Figure 6. Timeline of research/researchers in Design Science in Ilmenau.

Even if some of the points are compromised by restrictions posed by the so-called Bologna process (e.g. preventing design courses throughout all semesters for all students because of new time constraints, requiring enlarged student teams due to capacity constraints), this guideline is still followed as closely as possible in Ilmenau.

2.3.4. Research 1953-1973

Systematic Design and Design Science. After Friedrich Hansen and Arthur Bock had joined Werner Bischoff at HfE, scientific publications in the field of Systematic Design, later broadened to Design Science, mainly came from Hansen while Bischoff and Bock concentrated on its deepening and application in their respective areas (precision engineering, gears and mechanisms, respectively).

As a follow-up to the very early publications by Bischoff and Hansen on Systematic Design, written while they were still at Zeiss in Jena, Hansen brought out a more elaborated version that also contained design catalogues for realising different functions (Figure 7; Hansen 1955/1968). The book was translated into Russian and Hungarian languages, and its 3rd edition (1968) was even published in West Germany. It can be seen as an early standard work on Design Science.

Another significant work of Hansen dealt with adjustment techniques of complex systems (Hansen 1964/1967). This book was even translated into English (Hansen 1970). It was based on Hansen's project work on adjusting Zeiss

 Table 4. Guideline for teaching engineering design in Ilmenau (current edition)

Sound fundament: fundamentals of mathematics, natural sciences, computer science and technology, adapted and balanced with view to engineering applications

Continuity: integration of engineering design projects throughout the whole course of studies, with increasing challenges

Individual support: effective project work in small teams (2–6 students), each tutored by one research assistant; encouragement of individual approaches and inventive solutions

- *Interdisciplinary and practice-oriented tasks:* different engineering disciplines combined in projects (mechanical and electrical engineering, optical and precision engineering, computer science, metrology, manufacturing technology, economics); enabling students to work on and design opto-mechatronic systems; confrontation with complex tasks in practical projects in industry
- *Teamwork:* teamwork increasing with progress in studies; involvement of (senior) students into current research projects of the institute
- *Methodical and systematic work:* exercising conceptual work as well as systematic detailing; using up-to-date methods and tools (heuristic approaches, creativity techniques, systematic fault analysis, design by configuration of supplied components, later complemented by CAD applications, simulation techniques and tools, Concurrent Engineering, Product Data Management, Virtual Reality, Model-Based Systems Engineering, ...)

Leith	olatt: Winkelb	ewegliche Paarung		Leith	olatt: Hubgetri	iebe für Plattformen	
Nr.	Ordnende Gesichtspunkte	Unterscheidende Merkmale	Beispiele	Nr.	Ordnende Gesichtspunkte	Unterscheidende Merkmale	Beispiele
1.	Art der Winkel- bewegung	Drehung um raum- feste Achse Bewegung mit ver- änderlicher Drehachse	\$\$ \$ \$	1.	Art des Grundgetriebes	1.1. Zugorgangetriebe 1.2. Druckorgan-	Kette oder hydraul.
2.	Art der Paarung	Flächenberührung Linien- oder Punkt- berührung		- 		getriebe 1.3. Schraubengetriebe 1.4. Zahnstangen-	
3.	Form der Lastaufnahme- fläche (bei Flächen- berührung)	Zylinder Kegel geneigte Ebenen				1.5. Gelenkgetriebe 1.6. Kurvengetriebe	
4.	Sicherung gegen seit- liches Kippen	Achse Führungsleiste Schraube		2.	Sicherung der Parallel- führung	2.1. Form des Grund- getriebes 2.2. Mehrfach- anordnung	z. B. gleicharmige Doppel- kurbel
5.	Spann- elemente	Schraube Keil Kegel				2.3. Zusätzliche Führung	
6.	Begrenzung der Winkel- bewegung	Begrenzungskraft Begrenzungsform					

Figure 7. Leitblätter (guidesheets) as design catalogues, two examples: left – pairings allowing angular movements; right – lifting gear drives for platforms, taken from Hansen (1955/1968).

planetaria during installation: with his methods, the time required for adjustment was cut from several weeks to about 2 days. The main message of the method was to keep (adjustment) parameters as independent as possible.

In 1974 Hansen published a more theoretical book. For the first time, it used the term "Design Science" (Konstruktionswissenschaft) in its title (Hansen 1974/1976/ 1985). All editions of this book were released in parallel by an East and a West German publishing house. The book contained very comprehensive considerations on products and processes and their relations, also introducing the "system" concept:

"A 'system' is generally defined as a clearly delimited part of reality which

- has relations to its environment (U),
- has a structure (S) and
- has a function (*F*).

There is a meaningful relation between these three system properties. Always the function is determined by the structure and depending on the environment."

The properties of a system (vector **P**) were formally expressed by:

 $\mathbf{P} = \{U, F, S\}.$

The core issues for engineering design were expressed by two basic relations between structures (*S*) and functions (*F*) (Figure 8):

Analysis: $S \rightarrow F$,

Synthesis: $F \rightarrow S$.

The authors of this article think that these considerations, as well as Hansen' work on adjustment with its emphasis on the independence of parameters, may have been an input for Nam P. Suh when developing his Axiomatic Design theory (Suh 1990, 2001).

The concept – via Suh's interpretation and extensions – was also taken up by Christian Weber who brought his theory on Characteristics-Properties Modelling and Property-Based Development (CPM/PDD) so to say "back to Ilmenau" when he came there in 2007 (see details in Section 2.5).

Cooperation with Johannes Müller, Systematic Heuristic. In the early 1960s Johannes Müller (1921–2008), a young a philosopher working at the Technische

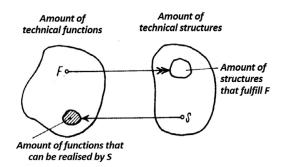


Figure 8. Relations between functions and structures (Hansen 1974/1976/1985); translated into English by the authors.

Hochschule Karl-Marx-Stadt (today again Chemnitz), started studying problemsolving processes of scientists and engineers. From there, he developed the concept (Müller called it a "program") of the so-called Systematic Heuristic as a means to enhance this type of work.

The Systematic Heuristic is an explanation and technology of intellectual work. Its focus on science and engineering comes from the fact that Müller refused to extend it to social problems (to what we would now call "social engineering") because he wanted to avoid ideological implications that would have been imminent in the socialistic state of the GDR. As the name "Müller" is quite common in Germany, Müller's research topic earned him the nickname "Heuristik-Müller" as a distinction.

The Systematic Heuristic consisted of a matrix with tasks and activities of engineering problem-solving (in the terminology of Systematic Heuristic: a "program library") plus procedural plans of proven methods ("programs") for each of the activities (Müller 1970). It was planned to develop computer tools to support all these activities/programs, but they were never realised. Still, an extended version of the matrix listing these computer tools was published later (Müller 1990).

Systematic Design fitted well into Müller's concept of Systematic Heuristic. Therefore, it is no surprise that some projects in close cooperation took place, including design researchers in Ilmenau, but also in other places.

An important form of cooperation was sending young doctoral candidates working in the field of Design Science to industry for some time (before completing the doctorate), or placing them into R&D in industry (after the doctorate) as so-called methodical consultants (German: methodische Berater). Their task was to advise on and implement the procedures of Systematic Heuristic and/or Systematic Design in industry. One example is the first author of this article, Günter Höhne, who went to the Robotron company in Karl-Marx-Stadt in order to advise on and introduce task clarification, development of solutions and their variants, and evaluation. The methodical consultants were asked to report their experiences to Johannes Müller, and he used these reports – basically case studies – to evaluate whether his concept had been successful or not and to find ideas for improvement.

From 1969 Systematic Heuristic and with it Systematic Design became a big issue in the GDR. It was recognised as a new scientific approach "made in the GDR", a new and efficient teaching and training concept for engineers, and, above all, a means to outperform "the West" by designing more efficiently and producing better designs in industry.

By the direct intervention of Walter Ulbricht, at that time First Secretary of the monopolist Socialist Unity Party of Germany (in German: Sozialistische Einheitspartei Deutschlands, SED) and Chairman of the State Council of the GDR, thus "strong man" in East Germany, it was decided to transfer Müller's work group from TH Karl-Marx-Stadt to East Berlin. There it was enlarged and became a department in its own right (Department of Systematic Heuristic) within the newly founded national "Akademie der marxistisch-leninistischen Organisationswissenschaft" (AMLO, Academy of the Marxist-Leninist Organisation Science).

However, for ideological reasons the next "strong man" in the East German government, Erich Honecker (who had kicked his predecessor Walter Ulbricht out of office in 1971) soon reversed all this: AMLO and with it the Department of Systematic Heuristic were dissolved during 1972/1973. Müller and his group of researchers continued their work under the umbrella of the "Zentralinstitut für Kybernetik und Informationsprozesse" (ZKI, Central Institute of Cybernetics and

Information Processing), itself part of the Academy of Sciences of the GDR. The focus shifted to investigating work methods in engineering in general, including aspects of computer support. In 1990 Müller gave a résumé of his findings in his much-respected work on work methods in technical sciences (Müller 1990).

In his later years, Müller engaged increasingly (and quite self-critically) in the investigation of the acceptance or non-acceptance of methodologies (like Systematic Heuristic) and methods (Müller 1994). His conclusion: unknowingly, and in an intuitive manner, humans try to work using existing knowledge and existing experiences as long as possible ("normal mode").⁴ By doing this, the individual's portfolio of knowledge and experiences is continuously extended. Only if a human's competencies do not suffice to solve the current problem (and if he or she recognises this!) and/or if a new working style is decreed "from above", is a transition to systematic, deductive procedures considered ("rational mode"). In other words: systematic problem-solving is avoided as long as possible because it causes increased stress and requires effort; and even if adopted in the past, systematic procedures are set aside again as soon as the external pressure is released.

These are extremely interesting questions that remain still unsolved in Design Science (see e.g. Birkhofer 2004; Wallace 2011).

Cooperation with industry. From the early days of Design Science in Ilmenau, industrial cooperation has played a major role – in both directions: development and transfer of new models, methods and tools for/into industry, but also taking up new demands and current external conditions in industry (see Figure 5). Besides numerous bilateral projects for and in (usually small and medium-sized) companies, working with the company Carl Zeiss in Jena has been particularly significant.

In the 1960s a large industrial research project was founded in several branches of industry within the GDR: "Automatisierung der Technischen Vorbereitung der Produktion" (AUTEVO, Automation of the Technical Preparation of Production). Responsible for the part on precision engineering and optics was Dr. Klaus-Dieter Gattnar, at that time chief designer at Zeiss.⁵

As a part of the AUTEVO programme, from 1965 until 1972 a large project between the Zeiss company and TH Ilmenau was granted under the leadership of Friedrich Hansen: "Maschinelle Simulation konstruktiver Tätigkeiten" (MAKON, Automated Simulation of Design Activities). It consisted of members of several research groups in Ilmenau. The goal was to investigate enhanced computer support in design (CAx). The main focus lay on the early phases of design, and a close cooperation was established with Johannes Müller's group at TH Karl-Marx-Stadt, see previous sub-section.

The most visible result of the MAKON project was a joint dissertation (doctoral thesis) supervised by Friedrich Hansen: six authors (Fritz Anschütz, Manfred Fritsch, Günter Höhne, Peter Langbein, Helmut Mehlberg and Viktor Otte) worked on different issues of the design process (Anschütz *et al.* 1969*a*,*b*,*c*,*d*,*e*,*f*,*g*,*h*). Figure 9 shows the group in front of the institute building at TH Ilmenau.

⁴Famous quote of Johannes Müller: "Normally a human being doesn't think!"

⁵During the period of the so-called Fall of the Wall, Dr. Gattnar was appointed CEO of the (East German) company Carl Zeiss Jena. He then played a major role in the re-unification of Zeiss/East in Jena and Zeiss/West in Oberkochen, formally a take-over of the Eastern by the Western part. Zeiss people in Jena stated that they had become the 150-year-old daughter of a 50-year-old mother.



Figure 9. The interdisciplinary MAKON research group at Technische Hochschule Ilmenau. Left to right: Fritz Anschütz, Helmut Mehlberg, Peter Langbein, Viktor Otte, Friedrich Hansen, Manfred Fritsch, Günter Höhne. Günter Frank, first group leader, is missing on this photograph.

International Scientific Colloquium. As early as 1956, almost exactly 2 years after he had come to Ilmenau and 1 year after the new Faculty/Department of Precision Engineering and Optics had been founded, Werner Bischoff started a series of conferences called "Internationales Wissenschaftliches Kolloquium" (IWK) or "International Scientific Colloquium" (ISC). From the beginning and maintained until today the IWK/ISC has had the following aims and elements:

- Interdisciplinary and international exchange
- A platform for researchers from Ilmenau to put up their work for discussion
- Ample space to present and discuss new ideas
- · Connection of science and industry
- Also time for "something else" (technical and cultural visits, a concert, dinner)

The 1950s and early 1960s were quite austere times in the whole of Germany and in East Germany in particular. Therefore, it was quite a logistical challenge for the HfE and for the small town of Ilmenau to guarantee the logistics for up to several hundred external participants of the colloquium.

The 1st IWK/ISC took place between 5th and 10th November 1956. It had 70 participants of 10 states from "the East" as well as from "the West": Austria, Bulgaria, Czechoslovakia, the Federal Republic of Germany, Finland, German Democratic Republic, Poland, Romania, Soviet Union, Switzerland. The programme contained 70 presentations in sections on material technology, material testing,

electrical engineering, communication engineering, high-voltage engineering, radiology, physics and applied mathematics, (pure) mathematics, precision engineering and optics, metrology, and finally on standardisation and documentation.

A very significant event was the 12th IWK/ISC 1967 (taking place from 11th to 15th September 1967):

- Hansen's MAKON group (see sub-section further up) presented their results (Hansen, Höhne, Langbein, Fritsch, Otte).
- Transition in terminology from Systematic Design to Design Science.
- Presentations of Johannes Müller, TH Karl-Marx-Stadt, Klaus-Dieter Gattnar, Carl Zeiss Jena, and Hans-Otto Steinwachs, Technische Hochschule München (1970 named "Technische Universität München"), who later published a quite early textbook on Design Methodology, aimed at teaching and practice (Steinwachs 1976).
- Presentations of Vladimir Hubka (1924–2006), at that time Prague, ČSSR, and W. Ernst Eder (1930–2017), at that time Swansea, UK. These two now wellknown scientists met for the first time during the 12th IWK/ISC 1967, later leading to a fruitful collaboration that lasted over a period of several decades and proved to be extremely influential for Design Science, culminating, for example, in the books (Hubka & Eder 1992, 1996).

The conference series IWK/ISC still exists today. It may well be the academic colloquium with the longest unbroken history in existence – in Germany, if not in Europe. In 2014 it had to switch to a three-year cycle (instead of annual until 2012) and was re-named "Ilmenauer Wissenschaftliches Kolloquium" or "Ilmenau Scientific Colloquium," still using the same acronym (IWK/ISC). In 2020, owing to the COVID-19 pandemic, the colloquium had to be cancelled, with the 60th edition moved to 2023 (from 4th to 8th September 2023). Today, each event attracts more than 300 participants, with 200 presentations in up to 7 parallel streams. Since 2008 the contributions are peer-reviewed, papers are permanently available via the Digital Library Thuringia (www.db-thueringen.de), and since 2014 the language for papers and conference sessions is English.

2.3.5. Reception of the "Ilmenau School of Engineering Design"

This section deals with the reception of the "Ilmenau School of Engineering Design" mainly in Germany – until 1990 consisting of an Eastern and a Western part – and in other German-speaking countries. The main reason for this limitation is that in this sphere procedural models of the design process – like the ones developed in Ilmenau – were quite dominant from the beginning. Also, in the 1950s until the 1970s international crosslinking in Design Science was relatively poor (e.g. to the early British and US American contributions (Wallace 1952; Gosling 1962; Eder & Gosling 1965; Gregory 1966; Simon 1969)), not least because of language problems.

This situation was improved on the initiative of Vladimir Hubka: he was the core person establishing the discussion and working group WDK (Workshop-Design-Konstruktion) in 1978, a forerunner of the Design Society that evolved from it in 2000.⁶ The very small and informal WDK group, at first comprising Vladimir

⁶The Design Society, established in 2000, is an interdisciplinary community of academics and industry practitioners with the goal of developing and promoting a robust, usable and scalable means of designing complex solutions that a sustainable and globalised society needs to thrive, in the 21st century (www.designsociety.org/).

Hubka, Umberto Pighini and Mogens M. Andreasen, founded the bi-annual series of International Conferences on Engineering Design (ICED), the first held in Rome in 1981. ICED still exists today, since 2003 as the flagship conference of the Design Society. Because of the German influence on Design Science in the early years, German remained an official language for ICED conferences and many workshops related to Design Science until the beginning of the 1990s.

Systematic Design had its origins in Ilmenau, East Germany (see Sections 2.3.1– 2.3.4), and even became a political issue as part of Johannes Müller's Systematic Heuristic movement (see Section 2.3.4). In West Germany, it took another 10– 15 years before these ideas were adapted and further developed. The authors see three main reasons for this reluctance:

 After World War II, West Germany (occupied by the USA, Great Britain and France) had a much easier start in reconstructing its economy than East Germany (occupied by the USSR): from 1948 the removal of industrial facilities as war damage reparations was stopped in the Western zones; West Germany was even supported in the reconstruction of its industry (the so-called Marshall plan, official name "European Recovery Program", ERP). In contrast, in East Germany, the removal of industrial facilities was continued until 1952. In total, about 670 companies in West Germany were demounted in contrast to 3,400 in (much smaller) East Germany (Grau & Würz 2014).

As a consequence, West Germany experienced its so-called economic miracle (Wirtschaftswunder) in the 1950s, mainly based on pre-war products and technologies. As a result, West Germany had considerably less pressure to start again from zero in the first two decades after World War II.

• The majority of universities offering higher engineering education were located in West Germany: Aachen, (West) Berlin, Braunschweig, Darmstadt, Hannover, Karlsruhe, München, and Stuttgart. East Germany only had Dresden left.

As a consequence, there was no real need to increase and reform engineering education in West Germany (and teaching and research in engineering design remained confined to the field of machine elements), whereas in East Germany new educational institutions and methods were dearly necessary. As already explained in Section 2.1, the measure was to "upgrade" seven Technical Colleges to Technical Universities in 1953, among them HfE Ilmenau – thus making room for new ideas like Systematic Design.

• Finally, the enthusiastic adoption of Systematic Design (as part of Systematic Heuristic) by East German politics may have caused resentments to adapt these "socialist" approaches in West Germany.

This changed in the 1960s. The first signs of economic decline became apparent in West Germany, and the need for new products and technologies was diagnosed. A very short (24 pages), but nevertheless influential booklet on the "Engineering Design Bottleneck" (Engpass Konstruktion) was published in 1964 by the Verein Deutscher Ingenieure (VDI, [West] German Association of Engineers) (VDI 1964). Some quite hectic activities followed: in a very short period of time several Chairs of Design Science were established at West German universities – 10 or

more years after Friedrich Hansen had become Professor for Systematic Design and Adjustment at HfE Ilmenau. Their usual designation was Konstruktion/ Konstruktionstechnik/Konstruktionslehre (Engineering Design):

- 1965 TH München (Wolf G. Rodenacker) was the first; half a year later TH Braunschweig (Karlheinz Roth) and TH Darmstadt (Gerhard Pahl)
- 1969 TU Berlin (Wolfgang Beitz) and Ruhr-Universität Bochum (Hans Seifert)
- 1970 RWTH Aachen (Rudolf Koller)

The authors of this article know from the personal testimony of most of these persons that the results of Werner Bischoff and Friedrich Hansen in Ilmenau (especially Hansen's book on Systematic Design, Hansen 1955/1968) were an important starting point for their own teaching and research in the area of Design Science.

As was already mentioned (Section 2.3.4) two other now well-known scientists met for the first time in Ilmenau during the 12th IWK/ISC in 1967, thus becoming acquainted with the developments in Ilmenau:

 Vladimir Hubka (1924–2006) was in the 1950s and 1960s a designer in the Czechoslovak Socialist Republic (ČSSR) with a professional background in heavy machinery (Škoda machine tools, Plzeň). He was interested in developing and establishing a theoretical background for the "art of designing" (as it was seen in the past) but could not publish his ideas for political reasons.

Things changed when the ČSSR eased its strict Communist regime, eventually leading to the so-called Prague Spring of 1968. In the summer of that year, Hubka was allowed to visit the Technical University of Denmark (DTU) to cooperate with design researchers there, among them the young Mogens M. Andreasen. During Hubka's stay in Denmark, Warsaw Pact troops invaded his home country; this made him decide to stay in the West. Luckily his family was with him, and Andreasen found a job for him at DTU for a while. Two years later Hubka moved to the Swiss Federal University of Technology, Zurich (Eidgenössische Technische Hochschule Zürich, ETH) where he stayed until the end of his professional life.

Hubka was soon building up a network of researchers and teachers interested in Engineering Design. As already mentioned, in 1978 he founded the WDK group from which eventually the Design Society emerged.

 W. Ernst Eder (1930–2017), born in Vienna, Austria, was in the 1960s a lecturer at Swansea University, UK. He later moved on to the University of Calgary, Canada, then to Loughborough University, UK, and was finally appointed Professor at the Royal Military College Canada (RMC) in Kingston, Ontario. He had written earlier articles and books on Engineering Design (Eder & Gosling 1965) as well as several chapters in Gregory's well-known book on design methods (Gregory 1966).

Apart from these achievements and his later collaboration with Vladimir Hubka, Eder played a major part in linking the German/central European approaches to Design Science with the Anglo-American and Canadian views.

In the following years, a wealth of books on Design Theory and Methodology was published by the persons named above, at first all in German and many of them

released in several editions: (Hubka 1973, 1976; Andreasen 1980; Rodenacker 1970/1991; Hubka & Eder 1992; Koller 1976/1998; Roth 1982/1999; Pahl & Beitz 1977/2013). All made reference to the results of Bischoff and Hansen in Ilmenau, mainly to Hansen (1955/1968), later also to Hansen (1974/1976/1985), before explaining their own findings and extensions.

The early publications of the Ilmenau researchers were only published in German (apart from Hansen's book on adjustment (Hansen 1970)), as were most of the books of the West German authors named above. Therefore, their international coverage remained limited. Only the book of Pahl and Beitz was translated into English (and into some other languages, among them Chinese), thus becoming one of the best-known publications on Design Theory and Methodology worldwide. The English language translation and editing were performed by Ken Wallace (1944–2018) and Lucienne Blessing (Pahl & Beitz 1983/2006) who both gained deep knowledge of the German contributions to Design Science (Wallace & Blessing 2000). An extended version of the book of Hubka and Eder on Design Science (Hubka & Eder 1992) was also published in English (Hubka & Eder 1996),

In West Germany, the VDI had for a long time been dedicated to supporting designers in practice by providing guidelines. The issue of design methodology was also taken up quite early: the first outcome was VDI-guideline 2222 (VDI 1977), later developed into VDI-guideline 2221 as a basic framework for design processes (VDI 2221 1986/1993), with an extensively modernised version released quite recently (VDI 2019). The basic framework according to VDI 2221 (1986) was almost immediately translated into English⁷ (VDI 1987), thus becoming – alongside the book of Pahl and Beitz – another important reference for many international research activities to this day. Complementing trends in industrial practice, where products and systems became increasingly "mechatronic," the VDI released an additional guideline on the development of mechatronic systems (VDI 2004). This was a first and, therefore, much-referenced attempt to come to a broader perspective of engineering design – even if, seen from the Ilmenau perspective, the optical part is missing.

An extremely insightful overview of the development of Design Science – with a focus on East and West Germany – is provided in Heymann (2005).

As was already mentioned (Section 2.3.4), certain elements of Hansen's books on Adjustment (Hansen 1964/1967, 1970) and on Design Science (Hansen 1974/ 1976/1985) may have had an influence on Nam P. Suh's Axiomatic Design theory, namely the independence axiom (the importance of the independence of adjustment parameters was a main message of Hansen (1964/1967) and (1970)) and the relations between design parameters and functional requirements that are similar to the relations between structures and functions according to Hansen (1974/1976/ 1985), see Figure 8.

After the so-called Fall of the Wall (1989) and the subsequent German re-unification (1990) Ilmenau's early contributions to Design Science were officially recognised on a broader scale, for example:

 At the 8th International Conference on Engineering Design (ICED '91) in Zurich a special workshop was organised on "40 Years Ilmenau School of Engineering Design" (Ilmenauer Schule der Konstruktionslehre). TH Ilmenau was represented

⁷Meanwhile, all new VDI guidelines are automatically released in two languages (German and English), thus making separate versions redundant.

by Manfred Schilling (1934–2023, head of the Chair of Precision Engineering, successor of Werner Bischoff), Günter Höhne (head of the Chair of Engineering Design, successor of Friedrich Hansen), Hans-Jürgen Schorcht (head of the Chair of Machine Elements), and Horst Sperlich (lecturer at the Chair of Engineering Design). Among the attendees from outside Ilmenau were Vladimir Hubka, W. Ernst Eder, Wolfgang Beitz, Gerhard Pahl, Karlheinz Roth, Klaus Ehrlenspiel (TU München, successor of Wolf G. Rodenacker) and Christian Weber (to become successor of Günter Höhne and second successor of Friedrich Hansen 16 years later).

• In 1994 TU Ilmenau was awarded the Fritz Kesselring Medal of Honour by the (now pan-German) VDI (Figure 10). The inscription reads:

In honourable memory of the founders of the 'Ilmenau School', Werner Bischoff, Arthur Bock and Friedrich Hansen, and in recognition of outstanding achievements for the development of a Systematic Design that has proven trendsetting for Design Science and its dissemination in research, teaching and application.

2.4. Developments 1973-2006

After Friedrich Hansen had retired (1970), in 1973 Günter Höhne followed, first as lecturer, later (1985) appointed full professor of Engineering Design. Höhne had



Figure 10. Fritz Kesselring Certificate and Medal of Honour awarded to TU Ilmenau "in honourable memory of the founders of the 'Ilmenau School', Werner Bischoff, Arthur Bock and Friedrich Hansen".

acquired his doctorate under the supervision of Hansen (Anschütz *et al.* 1969*a*,*b*,*c*, *d*,*e*,*f*,*g*,*h*) and had then gone to industry (Robotron, Karl-Marx-Stadt/Chemnitz). During his industrial affiliation, he had already been invited to teach Engineering Design at TH Ilmenau. He led the Chair at TH Ilmenau, then TU Ilmenau, until 2006 (see Figure 6). His time of office spanned the German re-unification (1990). In the years immediately after the re-unification all professors and other scientific staff with permanent contracts had to re-apply for their own positions, getting them back only after thorough scientific as well as political scrutineering. Thus, Günter Höhne had the very difficult task to bring the Chair of Engineering Design at TH/TU Ilmenau through the turbulences of the early 1990s and to plant it firmly into the national and international scientific community. In addition, he also took on responsibility for the university as a whole in the office of Vice-Rector for Education (1995–1997). In this role, he considerably renovated the teaching concepts of TU Ilmenau, for example by introducing study programmes on Media Science and Technology.

2.4.1. Research 1973-2006

Product development and design process. In research, the Chair of Engineering Design at TH/TU Ilmenau under the leadership of Günter Höhne built onto the foundations laid by Bischoff, Hansen and Bock. (In the first years some projects were still supervised by his retired predecessor Friedrich Hansen.) Extensions and details to the Systematic Design approaches were added, additional methods developed, and findings were brought to industry – also for testing and improving them (see sub-section "Cooperation with industry" in Section 2.3.4). Beginning in the late 1970s, investigating the potential of computer tools in development and design processes as well as developing them came increasingly into focus.

The main application area remained precision engineering where mechatronics has always been an issue (long before the term "mechatronics" was coined by the Japanese Yaskawa Electric Corporation in 1969). In this case, besides mechanical, electric/electronic and software components, optical components were also included. Figure 11 shows this in a scheme of the development and design process for precision engineering and mechatronic products published in Höhne *et al.* (1983).

Research in Design Science – then and now – mostly addresses the often so-called early phases, that is, functional and principle considerations, sometimes summarised under the term "conceptual design" (Andreasen *et al.* 2015). This is important for original design (or "New Product Development", NPD), and it is also understandable because exactly these early phases were almost non-existent in design practice and teaching before Design Science came into focus. However, original design is a rare occurrence in industry, most tasks requiring adaptive or variant design. In consequence, layout and embodiment design ("late phases") are much more in the foreground; and these issues, including the transition from a technical principle to "Gestalt⁵", has been until now rarely addressed and are therefore still poorly understood in Design Science.

A very general approach, containing both theoretical considerations and practical guidelines (for the application area of Precision Engineering), was

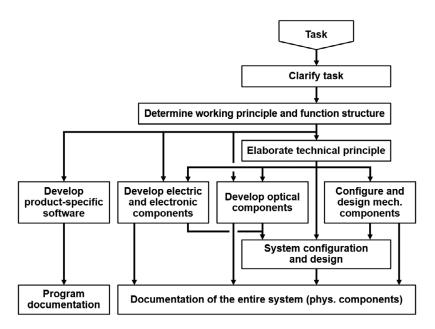


Figure 11. Model of the development and design process for precision engineering and mechatronic products; outcome of the MAKON project (Höhne *et al.* 1983); translated into English by the authors.

provided by Horst Sperlich in his dissertation B (habilitation thesis) at TH Ilmenau (Sperlich 1983). In the view of the authors, it would be well worthwhile to follow up this path, for several reasons: a still open gap in Design Science would be filled, new challenges for layout and embodiment design arising from new technologies could be met, new computer tools based on advanced information technologies may be envisaged, thus moving Design Science closer to design practice.

Fault-tolerant design – today we would call it "Robust Design" – has always been an issue in the Design Science-related work in Ilmenau (see the dedicated step in the scheme as shown in Figure 4). Hansen explained the "method of virtual deviations" for fault analysis in all his books (Hansen 1955, 1955/1968, 1964/1967, 1970, 1974/ 1976/1985). He also introduced the concepts of so-called invariance and innocence⁸ as means to fight functional faults (not far away from the independence axiom in Suh's "Axiomatic Design" theory; Suh 1990, 2001). More examples are documented in the practice-related guidelines of the KOIN project (see next sub-section, in particular, no. 2, 6, 8, 15, 18 and 19 in Table 5). A publication from the 1973–2006 era is Höhne *et al.* (2005*a*). Since the 1980s a dedicated course on Fault-Tolerant Design has been led by the Chair of Engineering Design (since 2007 by Senior Engineer Dr. Torsten Brix).

⁸"Invariance" means that a parameter that may have deviations is not at all part of the (mathematical) description of a relevant functional value. "Innocence" means that a parameter that may have deviations is part of the (mathematical) description of a relevant functional value, however only to a higher degree. Therefore, deviations of this parameter have a lesser influence on the function.

Design Science _____

 Table 5. List of the publicly available guidelines of the KOIN project (Konstrukteurinformationen, designer information)

No.	Year	Title
1	1980	Frank, G.: Konstruktionsregeln für die Vereinheitlichung (Design Guidelines for Standardisation)
2	1980	Frielinghaus, R.: Rollengeradführungen – Fehlereinflüsse, Hinweise zur konstruktiven Gestaltung (Rolling Linear Guidances – Failure Modes and Design Guidelines)
3	1981	Nönnig, R.: Federführungen – Berechnung, Hinweise zur Konstruktion (Compliant Guidances – Calculation and Design Guidelines)
4	1981	Schilling, M.: Konstruktionsprinzipien (Design Principles)
5	1981	Sperlich, H.: Gestaltungsrichtlinien zum kraftgerechten Konstruieren (Guidelines for the Design for the Flux of Forces)
6	1981	Sperlich, H.: Methodische Richtlinie zur Konstruktionskritik (Methodical Guideline for Design Review)
7	1981	Merbach, PM.: Lösungssammlung berührungsloser Antastverfahren (Solution Collection for Contact-Free Sensing Techniques)
8	1981	Höhne, G.; Kalinowski, HR.: Fehlerkritik – Methodik der Fehlerkritik im KEP, Methoden der Fehlerapproximation (Fault Analysis – Methodology in the Development and Design Process, Methods of Error Approximation)
9	1982	Tänzer, W.; Unbehaun, E.: Membranfedern als Bauelemente für Federführungen (Diaphragm Springs as Components of Compliant Guidances)
10	1982	Riegel, WU.; Schilling, M.: Kennlinienbeeinflussung von Federführungen (Influencing the Characteristics of Compliant Guidances)
11	1982	Kallenbach, E.; Hermann, R.: Gleichstrommagnete – Entwurf, Berechnung (Direct Current Magnets – Design, Calculation)
12	1983	Just, E.; Felscher, H.: Schwingungen (Vibrations)
13	1983	Arlt, B.: Bauelementedimensionierung mittels Spannungsoptik (Dimensioning Parts via Photoelasticity)
14	1983	Meissner, M.: Gestaltungsrichtlinie für Plastteilverschraubungen (Design Guideline for Screw Connections of Plastic Components)
15	1983	Sperlich, H.: Vermeiden oder Beseitigen von Spiel (Avoiding or Removing Backlash)
16	?	Heiderich, Th.: Tolerierung von Reflexionsprismen (Tolerance Assignment for Reflection Prisms)
17	1987	Bochnia, A.; Heiderich, Th.: Grundsätze zur Gestaltung eines definierten Justierablaufes (Fundamentals of the Arrangement of a Defined Adjustment Procedure)
18	1985	Heiderich, Th.: Invarianz, Sensitiv- und Innocenzachsen bei Planoptik; Empfindlichkeiten und Gültigkeitsgrenzen (Invariance, Sensitivity and Innocence Axes of Planar Optics; Sensitivity and Limitations of Validity)
19	1986	Bochnia, A.: Berechnung der Lageempfindlichkeiten von Linsen und Linsengruppen mittels Empfindlichkeitsfaktoren (Calculation of the Positional Sensitivity of Lenses and Lens Arrays with the Help of Sensitivity Factors)
20	1987	Pech, W.: Starrkörpermodelle zur Berechnung von Schwingungen an Geräten auf der Basis des Programmsystems BEKOS (Rigid Body Models for the Calculation of Vibrations of Instruments Based on the Program System BEKOS)

Table	Table 5. Continued				
No.	Year	Title			
21	1984	Just, E.; Sänger, Th.: Schwingungsberechnung fein-mechanisch/optisch/elektronischer Geräte (Calculation of Vibrations of Precision-Mechanical/Optical/Electronic Instruments)			
22	1986	Just, E.: Dimensionierung von Dämpfern für den Gerätebau (Dimensioning of Dampers for Precision Instruments)			
23	1986	Schüller, U.: Nullpunkt- und Lastverhalten von Blattfedern der Gerätetechnik (Datum- Point- and Load-Behaviour of Leaf Springs in Precision Engineering)			

Cooperation with industry. Bringing procedures, methods, models and tools to industry – small and medium-sized enterprises as well as large companies – has always been a major concern of the design scientists in Ilmenau, as a means of knowledge transfer as well as of testing and improving the findings and approaches. Two larger projects, both with and for Carl Zeiss in Jena, will be briefly described.

In the 1970s a large investigation was conducted, asking what types of information are needed by designers when designing and what type of information preparation and storage is appropriate (Frank 1975; Preschner 1976; Gundermann & Türpe 1978).

The knowledge gained led to a large project in the late 1970s and early 1980s, called Konstrukteurinformationen (KOIN, designer information). Developed in cooperation with several chairs and research groups at TH Ilmenau (Engineering Design, Precision Engineering, Machine Elements), KOIN was a collection of design guidelines (addressing methods) and catalogues (presenting and explaining solutions) for designers in practice that were later also used for teaching. The application focus was Precision Engineering, including sensors, actuators and optics – that is, usually small dimensions and loads in return for high precision. Most of the KOIN content was later digitised (interlinked HTML files) for teaching.

The design information comprised two parts:

- that from research projects (TH Ilmenau): publicly available
- internal know-how of Carl Zeiss Jena: not publicly available

Table 5 lists the 23 publicly available KOIN volumes.

The project used conventional media throughout – design guidelines and catalogues documented on paper and microfiche. However, the findings and concepts later went into the development of new kinds of computer-supported information and knowledge repositories (see next sub-section).

A second example of the successful cooperation between the Chair of Engineering Design and Carl Zeiss in Jena is the development of a much improved self-adjusting alignment turning station for centring and aligning round lenses, conducted between 2002 and 2006 (Frank 2008). Lenses or lens groups, mounted in their holders, are manipulated in such a way that their optical axis is aligned to the rotating axis of the machine tool. Now the lens holder can be machined so that




Figure 12. Self-adjusting alignment turning station for centring and aligning mounted lenses (Frank 2008); top – technical principle, translated into English by the authors; bottom – machine as built and used [Carl Zeiss Jena GmbH].

its spin axis and the optical axis of the lens coincide, at the same time ensuring the required (tight) tolerances and fits of the holder.

Figure 12 shows the Technical Principle (top) and the machine as built and used by Carl Zeiss Jena for their own lens manufacturing (bottom). The machine was not patented in order to keep its secrets inside the company.

Based on systematic studies of solution alternatives for all functions, the novel features of the machine were:

- The use of two reflex imaging devices (RID) to detect the correct alignment of the optical axis of the lenses to the rotating axis of the machine tool
- The integration of all elements into the machine: measuring instruments (RIDs, tactile scanner) as well as the tool itself
- The use of impulse actuators ("µ-hammers") to bring the lens/lens group into alignment – outside the mechanical axis of the machine
- A new algorithm ("extended calculation of comparison values") for the treatment of coupled adjustment cycles

The new machine could improve both the alignment accuracy and air gap deviations to $\leq 2 \mu m$; the process time could be cut from 45 to 15 minutes, and change-over times reduced by 80% (Frank 2008). It was used for about a decade by Carl Zeiss Jena before being replaced by another new and now also robotised technology (skew-turning⁹).

Focus on computer support. Beginning in the 1970s, the Chair of Engineering Design investigated computer tools to support development and design processes. Before the so-called Fall of the Wall and the subsequent German re-unification this was not an easy task because TH Ilmenau was located in East Germany and the embargo imposed by the so-called CoCom list¹⁰ prevented the import and use of current Western information technology (or, sometimes, necessitated "unconventional" acquisition methods).

Nevertheless, based on the results of the MAKON project (see sub-section "Cooperation with industry" in Section 2.3.4) and additional preliminary considerations (e.g. Borys 1976; Lotter 1978; Chilian 1987; Eick 1988; Pech 1988) together with other groups at TH Ilmenau, ILKON was devised and partially realised – a comprehensive computer support system for design tasks of precision engineering and mechatronics (Figure 13; Höhne 1990).

Other works dealt with the link between design theory and methodology and computer-support (Höhne 1988, 1990) and computer-support specifically for precision engineering (Höhne & Seydel 1988; Höhne *et al.* 1989; Höhne & Schorcht 1990).

In the 1990s the use of the so-called feature-technology to enhance the design in precision engineering was investigated (Leibl 1998; Spiller 1998). Originally, the feature-technology was a concept to enrich geometric data (as stored in CAD-models) with semantic information. At first manufacturing information was addressed (Shah *et al.* 1994), later also functional and other information was included as well as combinations thereof Weber (1996).

In this context, an important work was published by Brix (2001) who later became (and still is) Senior Engineer at the Chair of Engineering Design (today Chair of Product and Systems Engineering): he developed a constraint-based modelling tool called "Modelling and Analysis of Solution Principles" (MASP) that allows modelling and simulation of solution principles and embodiment

⁹Skew turning: the lens/lens group, mounted in its holder, remains static in a position with the optical axis mis-aligned to the rotating axis of the machine. The mis-alignment is measured and a tool path with oscillations in *x* is calculated in such a way that the result is "skew" to the machine axis but aligned to the optical axis.

¹⁰CoCom: Coordinating Committee on Multilateral Export Controls.

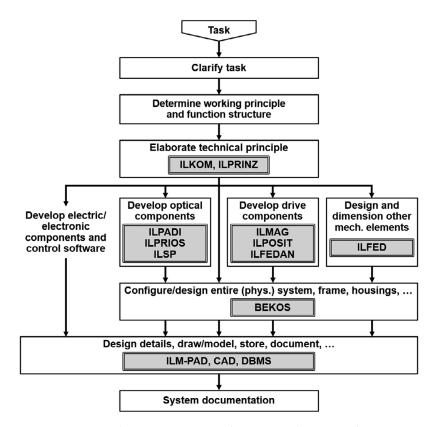


Figure 13. ILKON (ILmenauer KONstruktionssystem), a comprehensive computer support system to assist the design of precision engineering and mechatronic products, based on results of the MAKON project (see Figure 11), developed in cooperation with other groups at TH Ilmenau (Höhne 1990); scheme translated into English by the authors.

designs, including kinematic and simple kinetic analyses. The elements of the principle descriptions, their control and their motions in MASP can also be linked to more detailed geometric representations (e.g. CAD models, additional domain-specific behavioural descriptions; Reeßing 2016; Figure 14). A basic version of this software is still available as freeware via several internet portals.

Digital Mechanism and Gear Library. MASP became the core of a very large project called DMG-Lib (Digital Mechanism and Gear Library), led by Torsten Brix. In the first period (2006–2010), funded by the German National Science Foundation (Deutsche Forschungsgemeinschaft, DFG), three German universities (RWTH Aachen, TU Dresden, TU Ilmenau) worked together to collect and digitise all sorts of information on mechanisms and gears. The idea was to establish a digital knowledge repository both for practice and teaching, at the same time trying out new presentation techniques provided by current media technologies (Brix *et al.* 2007; Henkel & Kloppenburg 2008; Reeßing *et al.* 2011).

In a second period (2010–2013) the concept was extended to six European partners: the University of the Basque Country in Leioa/Lejona close to Bilbao;



Figure 14. Modelling of a mechanism with MASP (Modelling and Analysis of Solution Principles) and link to a fully detailed CAD model (example after Höhne *et al.* 2005*b*).

Institut Français de Mécanique Avancée (IFMA) in Aubière/France; RWTH Aachen/Germany; TU Ilmenau/Germany; Università degli Studi di Cassino et del Lazio Meridionale/Italy; Universitatea Politehnica Timisoara/Romania. Thus, the DMG-Lib database could be considerably extended (Corves *et al.* 2011). The title of this project was "ThinkMotion," funded by the European Union under the Europeana initiative.¹¹

The results are openly available at www.dmg-lib.org. At the time of writing, the published content comprises:

• Monographs, technical books (fully searchable):	>	2,000
• Journal articles, scientific papers, other (text-dominated) material (fully searchable):	>	29,000
• Photographs of mechanisms:	>	45,000
• Interactive animations, videos:	>	2,800
Mechanism descriptions:	>	3,100
• Biographies:	>	5,800

Many more sources have been captured but remain still unpublished because of copyright restrictions that are different in different countries. For instance, Germany has one of the most rigid legislations which allows the publication of intellectual property only with written agreement of the author or his or her heirs (often difficult to obtain, e.g. from heirs that may be unknown) or 70 years after the author's death.

The animations (of digital as well as physical models of mechanisms, many of the latter of historic value themselves) are realised using the MASP software (Figure 15). In some cases – as far as resources allowed – animations are integrated

¹¹Europeana is a web portal created by the European Union containing digitised cultural heritage collections. Today, more than 3,000 institutions across Europe are involved, providing records of over 50 million cultural and scientific artefacts, brought together on a single platform and presented in a variety of ways relevant to modern users.




Figure 15. Step mechanism of the Geneva type (Maltese cross mechanism), excerpt of DMG-Lib (www.dmg-lib.org): drawing [RWTH Aachen], plastic model for teaching [RWTH Aachen], CAD model [Universitatea Politehnica Timisoara], metal model manufactured 1930 [TU Dresden]. In DMG-Lib all models, except the drawing, can be animated, in video as well as interactive forms.

into books and articles, thus providing a completely new concept of information provision.

DMG-Lib is one of the largest, if not the largest information repository on mechanisms and gears, with a user interface in six languages (German, English, French, Romanian, Italian, and Spanish) and extensive search functions for books, articles, drawings, models (both digital and physical), particular solutions, descriptions, and persons. Many of its features cannot be shown in a paper, everybody is invited to browse and search him—/herself!

Audio-visual virtual reality in design. In the new millennium, the Chair of Engineering Design started to investigate the application of Virtual and Augmented Reality (VR/AR) techniques to support development and design processes (Schilling 2008). By 2005, a far-reaching concept had been created by Günter Höhne and his team: the combination of visual and acoustic VR. The aim was to enable a simulation of the behaviour of technical products and systems, including their acoustics. With conventional methods, acoustics can only be assessed late in the design process, usually based on physical tests that require prototypes or even the finished product. The new concept aimed at much earlier phases, using simulation and an audio-visual virtual environment for presentation.

After some initial studies with smaller equipment, a quite large Flexible Audio-Visual Stereo Projection Device (FASP) was planned, installed and put into operation in February 2007 for use primarily by the Chair of Engineering Design but also several other institutes of TU Ilmenau (Figure 16).

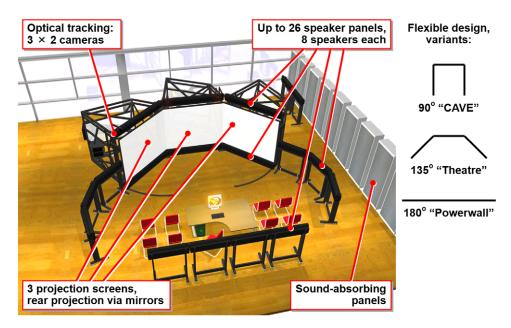


Figure 16. Flexible Audio-Visual Stereo Projection Device (FASP) at TU Ilmenau; visualisation by three stereo projection screens in flexible configurations, auralisation (acoustic presentation) via Wave-Field Synthesis (WFS) produced by speaker panels arranged in a plane roughly at the height of the users' ears.

The visual presentation used commercially available VR hard- and software (from different vendors). The auralisation (acoustic presentation, also called "acoustic rendering"), however, used an entirely new concept: Wave-Field Synthesis (WFS). Based on theoretical proposals of A.J. ("Guus") Berkhout of TU Delft in the Netherlands (Berkhout 1988; Berkhout *et al.* 1993), it was developed as a product by the Fraunhofer Institute of Digital Media Technologies (IDMT) in Ilmenau. IDMT is situated on the campus of TU Ilmenau; and from its foundation in 2000 until 2019 was led by Karlheinz Brandenburg, one of the inventors of the mp3 audio standard (Brandenburg *et al.* 2004).

The working principle of Wave-Field Synthesis is illustrated in Figure 17: Sound sources are simulated by a superposition (Huygens' principle) of elementary waves, produced by an array of speakers that are individually controlled in their volumes and delays by the WFS software. Thus, a flat (if all speakers are installed in a plane) or even spatial (if a three-dimensional speaker array is installed) wave field is generated in the complete area surrounded by the speaker array. The more speakers, the more exact is the result. Independent of the user's position, he/she gets a correct acoustic impression; tracking the user (as in stereoscopic visualisation) is not necessary.¹²

The actual research projects executed in and with the FASP mainly fall into the next period of the Chair of Engineering Design and will be explained in Section 2.5.

Collaborative Research Centre (Sonderforschungsbereich) 622. An initiative of Gerd Jäger, head of the Institute of Process Measurement and Sensor Technology

¹²Exception: If the sound source carries directional characteristics the relative position between the user and the sound source has to be calculated, that is, in this case tracking the user is required.

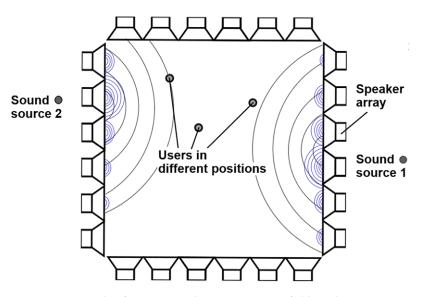


Figure 17. Principle of acoustic rendering using wave-field synthesis; two (external) sound sources as an example; source: (Husung 2012), edited and translated into English by the authors.

at TU Ilmenau, led to the award of the Collaborative Research Centre/Sonderforschungsbereich (CRC/SFB) 622 "Nanopositioning and Nanomeasuring Machines". A CRC is a large research cooperative at one university, dedicated to a challenging scientific task, consisting of 10–20 subprojects, funded by the DFG over a period of up to 12 years with a budget of about 3 million Euro per year.

CRC 622 at TU Ilmenau ran between 2002 and 2013; an average of 14 research groups from four (out of a total of five) faculties/departments were involved. The external cooperation partner was the SIOS Meßtechnik GmbH Ilmenau, a spin-off of TU Ilmenau founded by Gerd Jäger.

The aim of CRC 622 was to develop the scientific-technical foundations of the design and of the realisation of Nanopositioning and Nanomeasuring Machines (NPMM). The purpose of these machines is the positioning, measurement, probing and processing of objects with nanometre accuracy. They were to be used on future-orientated technologies and techniques including semiconductor technology, extreme UV-, electronic beam and X-ray lithography, nanoimprinting lithography, nanostructuring, nanofabrication, wafer level-testing, micromechanics, crystallography, mineralogy, but also bio- and gene-engineering, and they carry out technical, technological and analytical operations with highest precision and dynamics. In the case of CRC 622, the major challenges consisted in demands for ever larger positioning areas with extreme accuracy and dynamics. Novel probe systems and – in a next step – nano-tools have to be integrated in the machines. Nano-scale fabrication has meanwhile (since 2017) been investigated in another relatively large follow-up project: Research Training Group/Graduiertenkolleg 2182, "Tip- and Laser-Based 3D-Nanofabrication in Extended Macroscopic Working Areas".

Figure 18 shows the working principle of the NPMM (Jäger *et al.* 2009): the measuring (or fabricating) tool is fixed in a rigid, mechanically and thermally stable

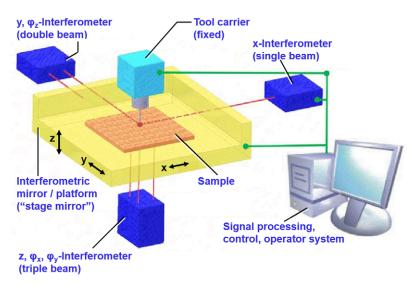


Figure 18. Working Principle of the Nanopositioning and Nanomeasuring Machine (NPMM), based on Jäger *et al.* (2009).

machine frame (not shown in Figure 18). The sample (or workpiece) is mounted on a platform – the so-called stage mirror – that is moved in x, y, and z. The stage mirror is fixed to a stacked 3-D stage with ball-bearing guides and voice coil drives (again not shown in Figure 18). The current position and orientation of the stage mirror and with it of the sample/workpiece is detected and controlled via three interferometers, with three outer faces of the stage mirror providing the reflectors. The interferometers are arranged in such a way that the virtual extension of the reflected beams intersect at the point of contact between the sample/workpiece and the tip of the tool (at the so-called Abbe¹³ point).

The Chair of Engineering Design (led by Günter Höhne, later Christian Weber), together with the Chair of Precision Engineering (led by René Theska), worked on subproject B02, "Mechanical Design of NPM-Machines". The task of this subproject was to investigate and evaluate options for the general layout of the machine as well as for components and their interfaces (Figure 19). The dominating criterion – besides function – was precision of the solution. Besides experimental methods, the use of computer tools (virtual prototyping) in the context of design in precision mechanics was tested and, if necessary, improved upon (Lotz *et al.* 2007).

Special focus was laid on the design of the interferometric mirror ("stage mirror") that has to be extremely precise (in order to allow for exact interferometric position and orientation measurements), has to provide a multitude of interfaces to other components, and must remain extremely insensitive to mechanical and

¹³Ernst Karl Abbe (1840–1905): German physicist, optical scientist, entrepreneur, and social reformer. In 1866 Ernst Abbe, at that time professor of physics at the University of Jena, teamed up with Carl Zeiss (1816–1888). This collaboration revolutionised optical theory and practical design of microscopes, later also telescopes and other optical instruments. In 1875, Ernst Abbe became co-owner of the growing Zeiss company.

Modules	Variants						
Frame			\$				
Metrology frame	7			Y			
Mirror	\diamond	\diamond					
Guides					2///\$//// 8		
Gravity force compensation	<mark>↓ m</mark>		M	<u>↓ ≦</u>		T	
Fixation elements	6						

Figure 19. Morphological matrix of solution alternatives for different functional modules of the Nanopositioning and Nanomeasuring Machine (Höhne *et al.* 2006).

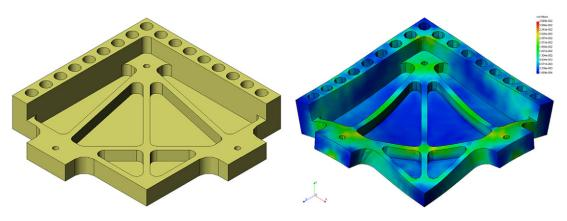


Figure 20. Optimised interferometric mirror ("stage mirror") of the Nanopositioning and Nanomeasuring Machine; CAD-model and simulation (Lotz 2009).

thermal loads. For this task computer-supported optimisation methods were applied. The result is shown in Figure 20 (Lotz 2009).

In the final period of CRC 622, subproject B02 took up earlier approaches of modelling and analysing tolerances in CAD (Stark & Weber 1993; Stark 1994; Britten & Weber 1999; Thome & Weber 2001), extended them to be able to model partially closed tolerance-loops and applied the method to problems occurring in the NPMM (Geis *et al.* 2015; Husung *et al.* 2016).

An initial version of the Nanopositioning and Nanomeasuring Machine (NPMM-1) was built and tested within CRC 622. It achieved a resolution of

0.1 nm over the positioning and measuring range (workspace) of 25 mm \times 25 mm \times 5 mm; it displayed the smallest positioning uncertainty (only a few nanometres) achieved so far, and the optical and tactile probes, which are only used as zero-point indicators, had reproducibilities < 1 nm. After the proto-type NPMM-1, built, tested and optimised at TU Ilmenau in cooperation with SIOS Meßtechnik, the company built several more machines. They are operating successfully with various German and foreign research institutes, including the German National Metrology Institute (Physikalisch-Technische Bundesanstalt, PTB).

After the end of CRC 622 in 2013 a much bigger machine was designed and built (NPMM-200), having a positioning and measuring range (workspace) of 250 mm \times 250 mm \times 25 mm (Jäger *et al.* 2016). In order to maintain nano-scale accuracies and resolutions (positioning uncertainty in this case < 30 nm), the whole machine had to be put into a vacuum. In 2019, a copy of NPMM-200 was delivered for use in the Institute of Technical Optics of the University of Stuttgart, financed by DFG.

2.4.2. Teaching: transfer and innovation

Early international cooperation in the area of teaching engineering design with special focus on precision engineering goes back well into the 1970s with the University of Niš, Yugoslavia, today Serbia (1972–1986), and the University of Setif, Algeria (1979–1983).

In the 1980s the State of Brazil released an international call to reform engineering education in the country. For the area of precision engineering, the bid of the company (!) Carl Zeiss in Jena won. Because of the close connections between Zeiss Jena and TH Ilmenau, the professors of Ilmenau – who had specialised in precision engineering anyway – were asked to fill and execute the programme.

Preparations started in the early 1980s; among other things, the teaching material of TH Ilmenau was translated into Portuguese. Between 1989 and 1991 the courses were then implemented at the pilot and partner university Universidade Federal de Santa Catarina (UFSC) in Florianopolis in the south of Brazil. Direct project coordinators were Günter Höhne on the German side and Prof. Walter Lindolfo Weingaertner on the Brazilian side.

During the project, Günter Höhne travelled to Florianopolis several times (1984, 1987, 1989). In preparation, he had been taught Portuguese and was able to teach classes himself. His final stay took place in the fall term 1989/1990. So it happened that he could follow what was going on in Germany at that time via the Brazilian TV: the so-called Fall of the Wall. When his time came to return to Germany in February 1990, the East German consulate in Brazil was already in a state of disintegration (although the German Democratic Republic formally still existed), and he could not get the necessary documents to travel back. In consequence, he went to the West German consulate where he was given a West German passport for the return journey.

In recognition of his merits, on 11th December 2008 Günter Höhne was awarded the honorary doctorate of the Universidade Federal de Santa Catarina (UFSC), Florianopolis, Brazil (Figure 21).



Figure 21. Günter Höhne receives the honorary doctorate of the Universidade Federal de Santa Catarina (UFSC), Florianopolis, Brazil, from Rector Prof. Alvaro T. Prata, 11th December 2008 [photography by René Theska].

After the pilot project with UFSC, similar projects – in teaching as well as research – were realised with two other Brazilian universities and later also a Peruvian university:

- Universidade Federal de Bahia (UFBA), Salvador, Brazil
- Universidade de Sao Paulo (USP), Sao Paulo, Brazil
- Pontificia Universidad Católica del Perú (PUCP), Lima, Peru

The cooperation between TU Ilmenau and Latin America is still quite close today, and has been for about 15 years coordinated by Prof. René Theska, Chair of Precision Engineering at TU Ilmenau (see www.tu-ilmenau.de/unionline/en/ study/details/excellence-program-for-engineers-with-vision-1248).

As early as 1998 a combined on-site and teleteaching basic course on engineering design was established, along with multimedia elements (Höhne *et al.* 1999; Chilian *et al.* 2000). The background was that besides TU Ilmenau there were study programmes on material science and technology also at the Friedrich-Schiller University in Jena and the Bauhaus University in Weimar. The students needed some introduction to engineering design, but neither Jena nor Weimar had lecturers and lectures in this field. Therefore, the course was held in Ilmenau and electronically transferred to Jena and Weimar via a high-speed connection.¹⁴ Visual and audio communication both ways was possible (e.g. for students' questions) – quite innovative 25 years ago.

¹⁴Sometimes the other way around for the lecturers to show up in person in Jena or Weimar.

The teleteaching course is still in place today, now just connecting Ilmenau and Jena, as the Bauhaus University Weimar left the whole programme.

An anecdote is that Günter Höhne, lecturing in Ilmenau, once ejected a student in Jena who had been disturbing the class – and the student actually left the room.

2.4.3. Building bridges between scholars in Germany

Researchers in the area of Design Science in East and West Germany knew each other's works but personal meetings were difficult during the years of the so-called Cold War. This slowly changed in the 1980s. For instance, Friedrich Hansen, at that time already in retirement, therefore in principle allowed to travel to the West, was invited to and took part in the 3rd International Conference on Engineering Design (ICED '85) in Hamburg.¹⁵

In the late 1980s, the first "official" meetings between East and West German design researchers could be organised – as long as they took place in East Germany. Involved were Gerhard Pahl (TH Darmstadt), Herbert Birkhofer (TH Darmstadt, successor of Gerhard Pahl), Wolfgang Beitz (TU Berlin), Klaus Ehrlenspiel (TU München, successor of Wolf G. Rodenacker), Hans-Joachim Franke (TU Braunschweig, successor of Karlheinz Roth), Johannes Müller (TU Karl-Marx-Stadt), Johannes Klose (TU Dresden), and Günter Höhne (TH Ilmenau). A first meeting of this group in West Germany was prepared for late 1989. This took considerable planning effort in order to get travel permissions for the East German scientists. However, when the date came the wall between East and West Germany had disappeared, and all the preparation efforts had become obsolete.

Based on these early initiatives Gerhard Pahl (TH, later TU Darmstadt) organised a series of workshops (1992–1993) within the framework of the "Ladenburger Diskurs" (Ladenburg Discourse, named after the hometown of the company of Carl Benz), funded by the Daimler and Benz Foundation (Pahl 1994). The researchers of TU Ilmenau contributed their experiences in knowledge demands of designers in Precision Engineering (Höhne 1994).

As a follow-up, the workshop series "Bild und Begriff" (Image and Concept) was created, organised by Klaus Ehrlenspiel (TU München) and Johannes Müller (TU Chemnitz) (Figure 22). These workshops integrated psychologists into Design Science for the first time (at least for Germany): Winfried Hacker (TU Dresden), Werner Krause (Friedrich-Schiller University Jena) and Dietrich Dörner (Otto-Friedrich University Bamberg) which ultimately led to the topic of "Human Behaviour in Design" – still alive today as a Special Interest Group (SIG) of the Design Society (see https://human.designsociety.org/).

2.5. Developments 2007–2020

In 2007 Christian Weber was appointed the successor of Günter Höhne. Weber had established the Chair of Engineering Design/CAD at Saarland University, Saarbrücken/Germany, from scratch since 1989. His main motivation to move to

¹⁵It should be mentioned that Vladimir Hubka, the key person in founding the ICED conference series and later the Design Society, always had the ambition to bring together scientists from East and West as much as possible. This was also the reason why he initiated "intermediate" (i.e. taking place in even years) ICED conferences in Eastern Europe: The 6th ICED 1988 in Budapest, Hungary, and the 8th ICED 1990 in Dubrovnik/Cavtat, at that time Yugoslavia.



Figure 22. "Bild und Begriff" meeting 1994, Naupoldsmühle/Thuringia; selection of key participants: Herbert Birkhofer (TU Darmstadt, back row second from left), Klaus Ehrlenspiel (TU München, back row centre, beside H. Birkhofer), Horst Sperlich (TU Ilmenau, back row third from right), Werner Krause (FSU Jena, back row, far right, organiser of this meeting), Winfried Hacker (TU Dresden, front row far left), Johannes Müller (TU Chemnitz, front row centre), Günter Höhne (TU Ilmenau, front row right).

Ilmenau was Ilmenau's history and heritage in Design Science of which he was well aware. Weber was a founding member of the Design Society (2000), had served as a member of its Advisory Board (2001–2005), and was member of the Board of Management (2005–2013).

2.5.1. Research 2007-2020

The core research areas of the Chair of Engineering Design at TU Ilmenau were continued or extended.

Digital Mechanism and Gear Library. As already mentioned, the DMG-Lib project (Digital Mechanism and Gear Library, see related Section 2.4.1 and Figure 15 as an example), led by Torsten Brix, was extended from a national project (funded by DFG) into a European network of six European partners (Corves *et al.* 2011). TU Ilmenau has the obligation to maintain DMG-Lib permanently, and its content is still being expanded. However, as the dedicated funding has run out and resources are now limited, progress is slower – mainly confined to contributions offered by users.

Collaborative Research Centre (Sonderforschungsbereich) 622. Also already mentioned, the work within the CRC 622 on Nanopositioning and Nanomeasuring Machines was continued (see sub-section further up). For the final period of CRC 622, new methods of modelling and analysing tolerances in the context of designing NPMM and precision machinery in general were investigated (Geis *et al.* 2015; Husung *et al.* 2016).

Audio-visual virtual reality in design. Extensive research on the use of VR techniques in Engineering Design was done. The means was the FASP shown in Figure 16, and the main focus was the integration of acoustic behaviour into product models at the so-called early stages of design. The main task was to find ways of representing and presenting the acoustics of products under development as early as possible by adding acoustic data to virtual prototypes (Springer *et al.* 2006; Höhne *et al.* 2007). The background is that common practices in industry still mainly rely on experiments, thus requiring a comprehensive development and design process in the first place and building prototypes or even the product itself.

In the first 4–6 years, a number of questions were worked on, solutions presented and tried out (details not explained in this article for space reasons):

- How to integrate information about the acoustic behaviour of products and their components into the VR data structure? Details in: (Husung *et al.* 2007, 2008*a*, 2013).
- How to represent (and present) directional characteristics of sound sources? Details in: (Husung *et al.* 2008*a*,*b*, 2009*a*,*b*), based on studies of Giron (1996).
- How to model and simulate the acoustic behaviour of products under real-time conditions as required in VR? Details in Husung *et al.* (2009b, 2010a).

If products or systems are to be virtually assembled and their acoustic behaviour simulated and presented in VR, an additional question arises: how to model acoustic interdependencies inside the product/system, that is, how to model structure-borne sound propagation?

To answer this question an approach based on the four-pole (more general: multi-pole) theory was developed (Husung *et al.* 2009*a*, 2010*a*) as an extension of preliminary studies of Weber (1983, 1986, 1991, 2005*a*; Höhne & Weber 2007).

• Finally, sound reflection and sound isolation (e.g. from/by walls) have to be considered. In a small project, performed together with Dr. Robertas Mikalauskas of the Kaunas University of Technology, Lithuania, two methods for the simulation of isolation walls were discussed and compared: FEM simulation and a simplified, real-time calculation (Husung *et al.* 2010*b*).

The results of the work were tried out using machinery composed of several dedicated components. Figure 23 shows a pick-and-place unit (Husung *et al.* 2011) as an example of a completely virtual assembly, comprising geometry, motion and acoustics, the latter based on a combination of measured data of components and direct calculation (including structure-borne sound).

All these findings are extensively summed up in the dissertation (doctoral thesis) of Stephan Husung (2012). The prostep ivip Association¹⁶ selected Stephan

¹⁶"The prostep ivip Association is an international association that has its headquarters in Darmstadt, one of Germany's top locations for science and research. The Association has committed itself to



Figure 23. Pick-and-place machine – example of a virtual assembly including acoustics.

Husung's thesis for their Scientific Award in 2012. 10 years later, after a period in industry, Husung would succeed Weber to the Chair of Engineering Design, by then called Chair of Product and Systems Engineering (see Section 2.6).

A moderately large project followed, funded by the Zeidler Research Foundation and executed in cooperation with the Institute of Product Development at the Karlsruhe Institute of Technology (IPEK/KIT), led by Prof. Albert Albers.

- In the first phase of the project, a wealth of acoustic data for car pass-by situations with constant speed according to ISO 362-1 (2009), generated on the roller test bench at IPEK/KIT utilising a novel measurement method (Robens 2013), was deconstructed into the most relevant sound sources (Albers *et al.* 2015*a*), transferred into virtual models, then presented in the FASP (both visually and acoustically) (Figure 24; Husung *et al.* 2014).
- In the second phase of the project, more measurement data was produced at IPEK/KIT (beside conventionally driven cars also hybrid and electric vehicles), dynamic (transient) driving manoeuvres were derived by extensions of the virtual models and more complex traffic situations were built in VR (Albers *et al.* 2016*a*), including environmental influences like sound reflection at the walls of buildings (Figure 25).

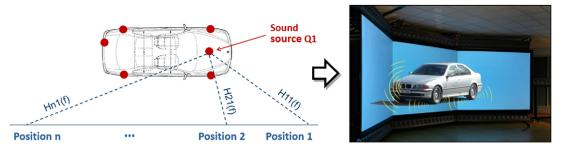






Figure 25. Virtual audio-visual model of a traffic situation; screenshot of a generated audio-visual video clip as described in Siegel *et al.* (2016).

The new development in the second phase of the project was to utilise Artificial Neural Networks (ANNs) for the real-time simulation of the acoustic behaviour of cars, fed by measured data (with special means to delete noise generated by the test equipment itself). This included states "between" the measured data and, to a certain extent, also covered dynamic (transient) states (Siegel *et al.* 2017*a*,*b*). While the approach worked very well for simulation, its usefulness for design purposes is questionable: an autoencoder concept was implied which means that the ANN algorithm determines the relevant parameters for the acoustic behaviour itself (unsupervised learning). The problem is that no relation exists between these – highly abstract – parameters and design parameters of the product.

Another larger project, funded by the German Federal Ministry for Economic Affairs and Energy, was "Acoustically Extended Virtualisation of Products and Production Processes" (AVP³), led by the Fraunhofer Institute of Digital Media Technologies (IDMT) in Ilmenau. In addition to the three academic partners (IDMT; Chair of Engineering Design at TU Ilmenau; Institute of Modelling and Computation at Technische Universität Hamburg-Harburg under the leadership of Prof. Otto von Estorff) the project comprised a number of industrial companies. The sub-project assigned to the Chair of Engineering Design at TU Ilmenau was the "Development of Extended Product Models for Virtual Product Development";

developing innovative approaches to solving problems and modern standards for product data management and virtual product creation." The Association has more than 150 members, 42% of them users of CAx technologies in industry, 38% IT-vendors and consultants, and 20% from science and research (https://www.prostep.org/en/).

in this sub-project proposals were elaborated on how to enhance the so-called STEP standard (ISO 10303 n.d.) in order to capture and transport acoustic product information.

Systems engineering, *MBSE*. A larger project, funded by the DFG and performed in conjunction with scientists of the Chair of Media Production at TU Ilmenau, led by Prof. Heidi Krömker, was the project "User- and Task-Oriented Virtual Model for Product Development", running from 2016 to 2021.

The basic tasks and ideas of the project were:

• Integration of VR techniques in product development processes to enable continuous evaluation of a product under development:

The solution here was to apply systems engineering concepts, especially Model-Based Systems Engineering (MBSE) using the Systems Modelling Language (SysML; ISO/IEC 19514 2017), as a means to model the VR elements and their interrelations. Thus, both the confrontation of the product with different life phases and the increasing details along the product development process would be captured.

The MBSE models would have to control the VR presentation. However, these models do not contain behaviour per se, especially under real-time requirements in VR. Therefore, means to link the MBSE models with a dedicated physics computation software (physics engine) were developed (Figure 26; Mahboob *et al.* 2019*a*). The integration of the physics engine and SysML behaviour models was performed in such a way that the physics engine can later also be replaced by any domain-specific simulation tool (as long as this tool meets real-time requirements).

• Reducing the effort to create VR models, enhancing their re-use:

The solution concept here was a dissection of the VR- and MBSE-model into the product, environment and actor(s) sub-models that could be re-used and re-combined to form different use cases (Mahboob *et al.* 2017). For example, putting different product (model) alternatives into the same environment (model), or sending the same product (model) through different environments (e.g. defined by the different life phases of the product like manufacturing and assembly, use, maintenance) (Figure 27; Mahboob 2020).

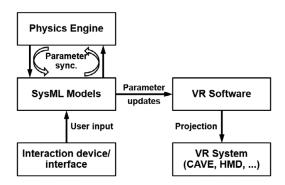


Figure 26. Flow of information between different tools during VR simulation (Mahboob *et al.* 2019*a*).

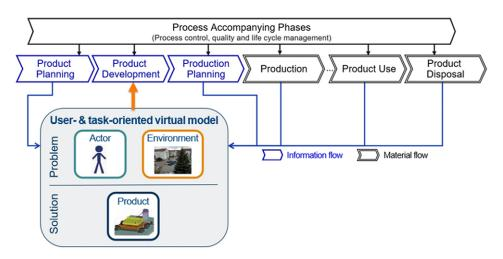


Figure 27. Information about the actor and the environment from product life phases (Mahboob 2020).

One limitation: although the actor model was included inside the methodological foundation of the project and first investigations on its realisation were performed, for reasons of limited time and resources it could not be implemented. A standard VR interaction device was used as its proxy.

• During the project, another issue came up and was addressed: making VR models independent of particular VR technologies and systems:

In the end, a generic description of VR models was developed that allowed the (nearly) identical VR model to be sent to different VR systems: CAVE, Powerwall, Head-Mounted Display (HMD), even smartphones (sVR). The latter was quite new at the time, especially as the tracking of the user relative to the VR scene was done using the inbuilt camera of the smartphone (Mahboob *et al.* 2019*b*).

The results are summarised in the dissertation (doctoral thesis) of Atif Mahboob (2020). The thesis was awarded the 2021 Scientific Award of the prostep ivip Association.¹⁶

Modelling products and product development based on characteristics and properties (CPM/PDD). When Christian Weber came to Ilmenau in 2017, he brought along some additional theoretical approaches. One of those was work on the fourpole (more general: multi-pole) theory as a means to model mechanical and mechatronic systems (Weber 1983, 1986, 1991, 2005*a*; Höhne & Weber 2007). As was already mentioned before (see sub-section "Audio-visual virtual reality in design"), this went into certain parts of modelling the acoustic behaviour of products.

Another approach was modelling products and product development processes based on characteristics (design parameters) and properties (behaviour parameters) of products, first ideas published in Weber & Werner (2000), extensions and additional investigations shown in Weber (2005*b*, 2007, 2008, 2011, 2014). In the course of developing the approach, the whole concept was called "CPM/PDD": Characteristics-Properties Modelling for the product modelling part, and Property-Driven Development for explaining product development processes.

The CPM/PDD approach is based on the distinction between the characteristics (in German: Merkmale) and properties (Eigenschaften) of a product:

• *Characteristics* (C_i) describe what the product consists of and how it looks: part structure, shape, dimensions, materials and surface specifications of all parts. The concept is closely related to what the Ilmenau researchers Hansen and Sperlich defined as "Gestalt" much earlier (Hansen 1974/1976/1985; Sperlich 1983).⁵

The important thing is that only these can be directly influenced or determined by the designer.

• *Properties* (P_j) describe the product's behaviour: function, weight, safety and reliability, aesthetic properties, manufacturability, assemblability, testability, environmental friendliness, cost, and – depending on the type of product and time (!) – maybe much more. Later, a distinction is made between the required and the as-is properties at any given state of the design process. It should be borne in mind that the number of relevant properties required of a product has been continuously increasing over the last two to three decades.

The properties can *not* be directly influenced by the designer, only via the characteristics (and, if permitted, by changing the external conditions to which the artefact is subjected).

The characteristics are very similar to "internal properties" as introduced by Hubka & Eder (1996) and what is called "design parameters" in Suh (1990, 2001). The properties are related to the "external properties" in Hubka & Eder (1996), and to the "functional requirements," according to Suh (1990, 2001). For reasons not discussed here, the authors prefer to use the nomenclature "characteristics/ properties" as defined by Andreasen (1980). The concept of properties, as used here, is also related to the "affordance" approach (Maier & Fadel 2001, 2009).

Between characteristics and properties two main relationships exist:

• *Synthesis*: based on given, that is, required, properties, the product's characteristics are established and appropriate values assigned.

Synthesis is the main task of product development/design: the requirements are, in principle, a list of required properties; the task of the designer is to find appropriate solutions, that is, an appropriate set of characteristics that meet the requirements. In many practical cases, the requirements already contain certain characteristics; however, this means that some known partial solutions (solution patterns) are set from the beginning.

• *Analysis*: based on known/given characteristics (design parameters) of a product, its properties (its behaviour in relevant dimensions) are determined or – if the product does not yet exist – predicted.

During product development/design also many analysis operations are required: in all stages of the development process, they serve the purpose of checking whether the as-is properties of the solution actually meet the required properties.

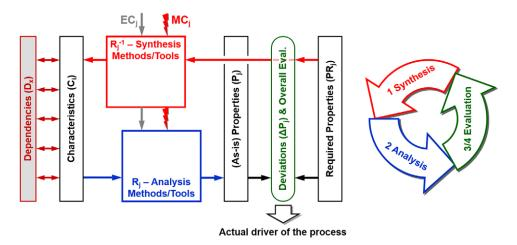


Figure 28. The product development/design process scheme according to the CPM/PDD approach.

Based on these fundamentals (all product-related, therefore part of CPM), the development/design process (PDD) can be expressed as cycles of synthesis (always first!), analysis and evaluation steps (Figure 28):

- The process and every cycle within it always starts with a synthesis step, based on the required properties (PR_j , Soll-properties) or the current deviations between as-is and required properties (see below). Via appropriate synthesis methods/ tools, the characteristics of the solution (C_i) are determined. In original design (New Product Development, NPD) this may only be a few characteristics in the beginning (the famous "first sketch" of the solution). In practice, this is often done by adopting partial solutions from previous designs, catalogues or new technologies (= solution elements/patterns, Weber 2005b; Weber & Husung 2016 – closely related to the concept of Product Generation Development according to (Albers et al. 2015b)). From cycle to cycle the number of characteristics that are fixed will increase ("detailing" of the solution).
- In the second step of each cycle, the properties (*P_j*, *Ist*-properties) resulting from the present solution state are analysed, based on the characteristics established so far. Appropriate analysis methods/tools are needed for this step. What is "appropriate" will, however, change along the development/design process because the solution becomes ever more detailed. The spectrum of methods/ tools is quite wide: experience/guesswork, simplified calculations, physical tests, computer tools, and so forth.
- In the third step, the analysis results of the previous step $(P_j, Ist$ -properties) are used to determine the deviations against the required (*Soll*-) properties (PR_j) . The result of the comparison (ΔP_j) reveals both already sufficiently realised and deficient properties of the design in its current state.
- The designer now has to run an overall evaluation: identify the main issues and decide how to proceed, that is, pick out the property or properties to attack next and select appropriate methods and tools for the subsequent synthesis-analysis-evaluation cycle.

It should be noted that this overall evaluation is the actual driver of the whole product development/design process: If the overall view on the current deviations

delivers entirely satisfactory results the process may end. If the results are not satisfactory another cycle has to be started. "Satisfactory" means here that one cannot expect to bring the differences between *all* as-is and required properties (ΔP_i) to zero; instead, the designer always has to find a compromise.

The scheme of product development/design processes according to the CPM/PDD approach (Figure 28) contains some more elements; they cannot be explained in detail here but should at least be briefly mentioned:

- Dependencies (D_x) between characteristics: designers are familiar with these types of dependencies, for example: geometric or spatial relations between elements, relations between tolerances ("fits"), surface and material pairings, and even conditions of existence (e.g. certain components of the solution requiring or prohibiting others). Today, geometric and spatial dependencies can be captured and administered by parametric CAD or PDM/PLM systems; however, the other types of dependencies are usually outside these systems.
- External conditions (*EC_j*): the results produced by synthesis and analysis methods/tools depend not only on the product's properties or characteristics but also on external conditions, for example: functional and maybe other properties like usability, comfort and safety depend on the use cases taken as a basis; manufacturability depends on manufacturing systems; eco-friendliness depends among other things on the existence of take-back and/or recycling systems. The ECs play the role of constraints under which the designer has to work and the solution has to function.

In most cases, the ECs are set from the beginning of the product development process. However, sometimes the product *and* the external conditions can be (or have to be) designed simultaneously.

• Modelling conditions (*MC_j*): practically all synthesis and analysis methods/tools are based on preconditions which are neither part of the product (characteristics, properties) nor part of the External Conditions. Some examples: load or other operational conditions implied in physical tests (sometimes quite controversial issues, see debates about car test cycles to determine fuel consumption and emissions for conventionally driven cars or the operating ranges of battery-electric vehicles); element types and mesh granularity of a finite element analysis. This may become a problem, especially with computer tools if the Modelling Conditions are hidden in the software.

The CPM/PDD approach influenced the research work at the Chair of Engineering Design of TU Ilmenau (Husung 2012; Erbe 2013; Resch 2016; Hesse 2020; Scheler 2020; Mahboob 2020) and, before that, also at Saarland University, Christian Weber's former affiliation (Steinbach 2005; Deubel 2007; Burr 2008; Müller 2008; Köhler 2009; Conrad 2010; Wanke 2010). It also sparked off more fundamental thoughts on the virtualisation of product models and their use in product development and design (Weber & Husung 2011), it is still a topic today at the re-named Chair of Product and System Engineering, led by Stephan Husung, and it has found positive reception.

Cooperation with industry. Many projects with industry were carried out, most of them with small and medium-sized local companies. As is good practice at TU

Ilmenau, quite often students were involved in these projects (via diploma/bachelor/master theses), not only to cut cost but also as an extremely effective way of teaching practice-related content. In the area of Virtual Reality (VR) applications, some larger projects were accomplished that also taught the researchers lessons (e.g. about the use and usability of VR in design reviews). As is often the case, not much can be disclosed about these industrial projects, with the exception of a joint publication about a mobile robot of which the function and efficiency were studied in VR before the object was actually built and brought to the market (Husung *et al.* 2009*c*).

Ilmenau's work set into perspective. In recent years, the approach of modelling products and product development processes based on characteristics (design parameters) and properties – CPM/PDD – can be seen as the most general of Ilmenau's contributions to Design Science. Put into perspective, it is one of several extended or new explanations of designs and designing (both descriptive and prescriptive) that came up in the 1990s and early 2000s. These approaches were based on the results achieved in the early 1950s until the late 1970s – called the "experiential" and "intellectual phases" in Wallace & Blessing (1999). The extended and new works were not entirely "experimental" according to Wallace & Blessing (1999), but moving into this direction.

Many of the more recent works relate to and support each other, a result of considerably increased worldwide discussions enabled by the Design Society. Without going into details, some of these extended or new approaches (besides CPM/PDD) are:

- Axiomatic Design of Nam P. Suh (1990, 2001)
- Function-Behaviour-Structure (FBS) Model of John Gero, first version published in Gero (1990)
- The Concept-Knowledge (C-K) Theory of Armand Hatchuel and Benoît Weill, first published in Hatchuel & Weill (2003)
- Several notable contributions of the Institute of Product Development (IPEK) at the Karlsruhe Institute of Technology (KIT) under the leadership of Albert Albers:
 - The Contact and Channel Model (C&CM) (Matthiesen 2002; Albers & Alink 2008)
 - The SPALTEN Method (Albers et al. 2002, 2005)
 - The concept of Product Generation Development (Albers et al. 2015b)
 - The Integrated Product Engineering Model (iPeM) (Albers et al. 2016b)

A good overview over most of the mentioned approaches is presented in Chakrabarti & Blessing (2014). In this book, the role of theories, models and methodologies in Design Science is also discussed in a more general manner.

After a very early attempt in Andreasen & Hein (1987), the focus shifted from "Design" to "Integrated Product Development" and to more flexible approaches. To name just the German contributions published as books: (Ehrlenspiel 1995; Lindemann 2005/2009; Gausemeier *et al.* 2012; Ehrlenspiel & Meerkamm 2013; Vajna 2020).

In the new century/millennium, the idea of Design as a Science was taken up again (Weber & Birkhofer 2007), with very influential publications by Horváth

(2004) and Papalambros (2015): This topic is discussed in the Special Interest Group (SIG) on Design Theory of the Design Society (see https://theory. designsociety.org/). (Hatchuel *et al.* 2018) give a good overview of the work in this SIG (until 2018).

As a new approach to design research (Blessing & Chakrabarti 2009) presented a Design Research Methodology (DRM). This concept has had a considerable influence on the activities of design researchers worldwide; it is also the basis of the Summer School on Engineering Design Research (SSEDR), an international PhD course running annually since 1999 and endorsed by the Design Society, described further below.

Finally, the last 20 years have brought new activities in the field of Human Behaviour in Design, e.g. addressed in the Design Society's Special Interest Group (SIG) of the same name (see https://human.designsociety.org/). A good overview over this area is presented in the book (Frankenberger *et al.* 2015). New analysis methods can bring new insights in this area (see e.g. Carbon 2019; Gero & Milovanović 2020; Hay *et al.* 2020). However, it must be admitted that after the activities in the late 1980s and early 1990s (see Section 2.4.3) Ilmenau's contributions to Design Science have had no particular focus here.

2.5.2. Teaching: engineering design courses in the 21st century

Teaching followed the guideline as already established in the early days of the Chair of Engineering Design (see Table 4). The courses offered (consisting of lectures, exercises and project work) are listed in Table 6.

Table 6 lists the contributions to the design education provided by the Chair of Engineering Design (today Chair of Product and Systems Engineering, Prof. Stephan Husung). More courses on wider topics are provided on Machine Elements (Chair of Machine Elements, Prof. Ulf Kletzin) and on Precision Engineering (Chair of Precision Engineering, Prof. René Theska).

Since 2020 some of the courses had to be changed from "mandatory" to "optional" or had to be merged because of restrictions posed by the so-called Bologna process. Unfortunately, this leaves some design-related courses (that are considered to be strenuous and difficult) un-attended and design-related knowledge un-taught.

Between 2000 and 2022 Christian Weber was engaged in the Summer School on Engineering Design Research (SSEDR), an international PhD course organised by Mogens M. Andreasen (Technical University of Denmark (DTU), Lyngby/ Copenhagen, until 2016), Lucienne T.M. Blessing (TU Berlin, later Université du Luxembourg, then Singapore University of Technology and Design), Daniela C.A. Pigosso (DTU, since 2017) and Gaetano Cascini (Politecnico di Milano, since 2020). The course has different locations every year, usually rather remote sites and hosted by colleagues of the Engineering Design community across Europe. In the years 2008, 2013, 2014 and 2017 the course was hosted by TU Ilmenau (taking place in a remote location nearby but involving visits to the university).

2.6. Current activities

At the beginning of 2021, Stephan Husung was appointed as chair of the group. After his doctorate (Husung 2012), he worked for several years in industry before

Design Science _____

Table 6. Chair of Engineering Design at TU Ilmenau, teaching programme ca. 2017	
Course	Remark
CAD Grundkurs (CAD Basic Course)	Mandatory in mechanical, mechatronic, automotive engineering
Maschinenelemente 2 (Machine Elements 2)	Mandatory in mechanical, mechatronic, automotive engineering Joint course with the Chair of Machine Elements (Prof. Ulf Kletzin); contribution on Basics of Engineering Design
Fertigungsgerechtes Konstruieren (Design for Manufacturing)	Mandatory in mechanical and automotive engineering Taught by Uwe Hirte
Entwicklungsmethodik (Development Methodology)	Mandatory in mechanical, mechatronic, automotive engineering
Gestaltungslehre (Embodiment Design)	Optional ^a in mechanical engineering
Fehlertolerante Konstruktion (Fault-Tolerant/ Robust Design)	Optional in mechanical engineering Taught by Torsten Brix
Virtuelle Produktentwicklung (Virtual Product Development)	Optional in mechanical and mechatronic engineering
Kostenrechnung und Bewertung in der Konstruktion (Cost Calculation and Evaluation in Design)	Optional in mechanical engineering Taught by Torsten Brix
Werkstofforientiertes Konstruieren 1/2 (Material-Oriented Design 1/2)	 Service course; mandatory for students of Material Science and Technology at the universities of Ilmenau and Jena Teleteaching as begun by Günter Höhne in 1998 (see Section 2.4.2) Joint course with the Chair of Machine Elements (Prof. Ulf Kletzin); contribution on Basics of Engineering Design and Design for Manufacturing
Digitale Produktmodellierung (Digital Product Modelling)	Service course; covers Basics of Engineering Design, introduction to Computer-Aided Design and Engineering, overview over Machine Elements; mandatory for students of Biomedical Engineering, Engineering Informatics, Media Technology, Technical Cybernetics and System Theory

^a"Optional" means that the course is mandatory only in a particular specialisation of the study programme mentioned. Usually, it is also an elective in other specialisations and other programmes.

> returning to TU Ilmenau. The Chair was now re-named "Product and Systems Engineering" because of current and future needs in product development.

2.6.1. Current research activities

Current industrial demand and revised research clusters. Industry has a growing demand for comprehensive solutions to technical problems of high (and still growing) complexity (Husung et al. 2022a). In most cases, solutions for these

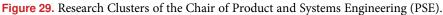
problems cannot be realised by technical products alone, and complementary services are increasingly required. In development, products and services must be created concurrently, based on the given requirements and constraints. It can be observed that product and service development no longer ends with production and delivery, but that solutions must be further developed (e.g. "upgraded") throughout their entire life. In addition to the focus on holistic solutions, the number of required properties of products and services still increases, and their priorities are currently shifting, sometimes dramatically. Examples of properties now prioritised above all are sustainability, safety and security. In the context of sustainability, among other things, information from all product life phases (e.g. for the so-called Scope 3 of the product carbon footprint, that is, indirect emissions that occur either in the upstream supply chain or during product use) must increasingly be collected and evaluated in a consolidated manner for the evaluation of solutions. However, sustainability cannot be achieved by adapting products alone. Business models must also be adapted and expanded.

The demands described above lead to an adaptation and expansion of research activities, and the research clusters shown in Figure 29 have emerged.

In the following sections, selected clusters will be presented in more detail.

Systems engineering, MBSE. The research activities on Systems Engineering and MBSE were enhanced. In the appropriate research cluster, they now focus on the design and support of holistic, cross-domain system development processes (problem-solving processes) from requirements identification and analysis to verification/validation of solutions. Processes, methods and models are developed specifically for the demands in the development and design process. Technical solutions that meet the above-mentioned demands often comprise mechatronic or cybertronic products. These products are described in development by systems that are developed at different levels. For this purpose, the systems are divided into sub-systems on the different levels. The required properties (of course, including the function) are decomposed and distributed to the sub-systems so that they can be developed and verified individually and independently. Figure 30 shows the





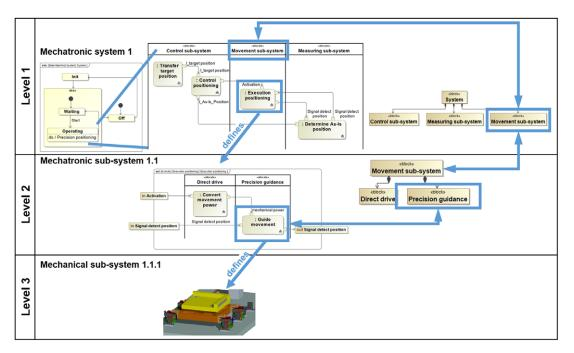


Figure 30. Top-down approach with the distribution of the required sub-functions to the sub-systems (Husung *et al.* 2022*b*).

decomposition process using the example of a precision motion system. When the sub-systems have reached a certain level of maturity, they are integrated into the superordinate system and finally into the overall system. Findings from the integration can lead to modifications of the distributed required properties, so that an iterative top-down and bottom-up process between the system levels is created (see Figures 30 and 31).

Sub-systems sometimes already exist before development (e.g. from previous product generations, see Albers *et al.* 2015b) or will be used multiple times in different products (e.g. a sensor is used in different measuring instruments). Re-using descriptions of the sub-systems that contain information about the implementation of sub-functions and other properties is important, as this re-use can help to improve quality and save time and resources during development. The re-use of any sub-system within a system requires the integration of topdown (system) and bottom-up (sub-system) descriptions (see Figure 31). The description and re-use of the sub-systems (bottom-up) inside multiple systems (top-down) are investigated in research projects using MBSE approaches (Husung et al. 2022c; Zerwas et al. 2022). In MBSE, the information about the system (use cases, requirements, states and related functions, solution elements) and development-related information (e.g. design decisions) is captured in models with static and dynamic aspects in a needs-oriented manner (Husung et al. 2021). A main characteristic of these models is that they contain relations between modelling elements that are realising different aspects of the model (i.e. representing the system vs. a sub-system) (Husung *et al.* 2022*a*). The research questions address the necessary meta-models of the sub-system descriptions as

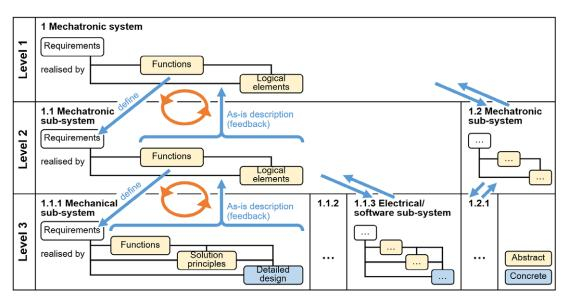


Figure 31. Interactions at the different levels of the system (Husung *et al.* 2022*b*), expanded on the basis of Pohl *et al.* (2012).

well as the approaches to realise the synchronisation between top-down and bottom-up ways of working (see details in Mahboob & Husung 2022 and the dissertation (Mahboob 2020)). Further work complements MBSE approaches with knowledge graphs to transfer knowledge between projects (Faheem *et al.* 2023; Mandel *et al.* 2023).

Robust design. Due to increasing product complexity and at the same time increasing quality demands of different stakeholders, research on Robust Design has found considerable interest during the last years. As part of these activities also TU Ilmenau has intensified its contributions, building on what has been called "Fault Tolerant Design" in Ilmenau (Brix & Husung 2022). Projects are often performed in cooperation with partners in research and industry.

Today, Robust Design is considered in a dedicated Special Interest Group (SIG) of the Design Society (see https://robust.designsociety.org/). Its aims are to build a network of researchers and interested parties from industry on this important topic, to initiate discussions on research results, experiences and use cases, to harmonise terminology and to transfer findings to industry (Campean et al. 2022). Different industrial sectors are represented in the Robust Design SIG, so that in addition to Precision Engineering - the main focus in Ilmenau - challenges and approaches from production engineering, automotive and aerospace industries, medical and drug delivery devices and many others are addressed (Eifler et al. 2023). In research, questions concerning all steps of the development process are discussed, in order to develop robust solutions in the context of the different requirements and external as well as internal influences (Eifler & Schleich 2021; Husung et al. 2023; Li et al. 2023). Increasingly, approaches from Virtual Product Development are being used: from tolerance simulations (Heling et al. 2018) to Pareto optimisations (Bode et al. 2023) and knowledge-based solutions (Faheem et al. 2023; Walsh et al. 2023). Thus, the variance of parameters can be taken into

account early on, helping master the complexity of mechatronic or cybertronic solutions.

Extended design for X, Digital Twin. In order to meet the demands in product development, a wide spectrum of information from the later product life-phases is required. This includes, for example, information about sustainability, as already mentioned above. However, product development also requires, above all, knowledge about the use of the product or changes in its properties (e.g. due to ageing) in order to be able to develop the products even more efficiently in further product generations. Digital Twins are used, among other things, to capture and process instance-specific information (instance means a concrete product instance). In order to enable the Digital Twins to deliver the relevant information in a goal-oriented way, they must already be conceptualised and designed during product development. In joint research activities with TU Darmstadt, methods for the systematic development of Digital Twin solutions are being developed (Koch *et al.* 2022; Husung *et al.* 2023).

In the Design for X cluster, optimisation methods and models are developed and validated for relevant properties. Example fields of application include the design of compliant systems (Harfensteller *et al.* 2022) and of e-bike drive systems (Steck *et al.* 2022).

2.6.2. Teaching: current developments

Teaching will continue in the good tradition of Ilmenau interdisciplinary engineering design education ("Ilmenau School of Engineering Design," see Table 4) with plenty of practical applications.

In order to prepare students for current and future challenges in product development and design, some additional aspects are being integrated into existing or addressed in new courses:

- Mechatronic System Development
- Agile Development Processes
- Application of new Technologies in Product Development
- Integrated Virtual Product Development

Studying means acquiring a wide range of technical, methodological and social skills for later professional life. In addition, students should be able to try out and develop themselves and thus get to know and develop their own strengths better. To make this learning process efficient, they need teaching and learning environments that are specifically tailored to the different needs. TU Ilmenau is already known for the excellent support provided to students by professors and scientific staff as well as the varied campus life.

In order to meet the need for flexible teaching and learning environments even better, future-oriented learning spaces are being created. Product development is a creative activity for finding solutions and assuring properties of the products that are being developed. Against this background, building up students' competences in product development is of special importance in order to apply interdisciplinary knowledge and improve problem-solving skills. In addition, the acquisition of social skills and the ability to work in a team are key elements that must be conveyed in an interplay between teaching and learning. However, this is only possible if imparted object-related and methodological knowledge is actively

applied by the students in practice-related exercises and projects, both individually and in (if possible interdisciplinary) teams.

For this purpose, a newly equipped learning room ("TU Ilmenau Lernwelt"), situated in the university library, has first been used for pilot projects in the winter term 2022/2023 and summer term 2023 (Watty *et al.* 2023). The test case was the course on Development Methodology (see Table 6) where project work in small teams has been used for a long time but could be enhanced by the new creative environment. The task of the students (in groups of 4) was to design a device that would automatically turn pages of books. The official inauguration of "TU Ilmenau Lernwelt" took place on 3rd February 2023.

3. Summary and conclusions

In the early 1950s, three researchers – Werner Bischoff, Friedrich Hansen and Arthur Bock – laid the fundaments of Design Science in Ilmenau. Their ideas had their origins in industry, at the Carl Zeiss company in Jena. After transfer to and further development in academia, they resulted in the "Ilmenau School of Engineering Design" (Ilmenauer Schule der Konstruktionslehre). Since then, the work has been carefully maintained and extended under the leadership of the authors of this article, often in cooperation with neighbouring Chairs at TU Ilmenau, most of which are also well aware of and cherish the "Ilmenau School of Engineering Design".

Many issues have been addressed and contributions made: product description and modelling, design guidesheets, guidelines and catalogues, embodiment design, fault analysis and design review, automation of design activities and the use of computational means in design, at any given time applying current information technology. Existing as well as prospective demands of product development in practice are still seen as the foundation of developments, practical relevance of the results is the target.

In the last couple of decades, in addition to general design theories, procedures and methods, digital models and software solutions have become more and more important, for example for simulation, Virtual Reality applications, Systems Engineering and ontology-based representations.

Since the beginning in the early 1950s, the main focus in Ilmenau's contributions to Design Science has always been precision engineering, including mechanical, electric, electronic, control, software, and optical components; applications in this area have particular importance today as they are crucial in extreme-UV lithography for microelectronics, a very important technique for the manufacture of the most advanced microelectronic devices.

Besides research and transfer to industry, teaching young engineers in design has always been executed with great care. Today, this issue is even more important than in the past for several reasons: new challenges like digitisation (of products and processes) and sustainability; increasing complexity of current and even more so future technical systems and processes (mechatronics, cybertronics, Product-Service Systems, broader view on them as socio-technical systems); interdisciplinary teams as the normal case of engineers' work; last but not least, fighting shortages of young and skilled engineers in Germany (and other parts of Europe) for us to be well prepared to meet the challenges of the future and contribute to the benefit of mankind on this planet.

References

- Albers, A. & Alink, T. 2008 Support of design engineering activity through the contact and channel model – the importance of a continuous and systematic model building. In *Proceedings of the 53rd Internationales Wissenschaftliches Kolloquium/International Scientific Colloquium Ilmenau (IWK/ISC 2008)*. TU Ilmenau (abstract at https://www. db-thueringen.de/receive/dbt_mods_00018304, full paper on CD-ROM).
- Albers, A., Saak, M. & Burkardt, N. 2002 Gezielte Problemlösung bei der Produktentwicklung mit Hilfe der SPALTEN-Methode (Purposeful problem solution during product development supported by the SPALTEN method). In Proceedings of the 47th Internationales Wissenschaftliches Kolloquium/International Scientific Colloquium Ilmenau (IWK/ISC 2002), pp. 83–84. TU Ilmenau (executive summary), full paper on CD-ROM.
- Albers, A., Burkhardt, N., Meboldt, M. & Saak, M. 2005 SPALTEN problem solving methodology in the product development. In DS 35, Proceedings of the 15th International Conference on Engineering Design (ICED '05), pp. 553–554. The Design Society (executive summary), paper no. DS35_317.49 (full paper, CD-ROM), https://www. designsociety.org/publication/23010/.
- Albers, A., Landes, D., Behrendt, M., Weber, C., Siegel, A. & Husung, S. 2015a Determination of acoustic contributions of car components to the far field using transfer functions. In *Proceedings of the 15th Stuttgart International Symposium Automotive and Engine Technologies (Vol. 2)*, pp. 525–536. Springer Vieweg; doi:10.1007/978-3-658-08844-6_92.
- Albers, A., Bursac, N. & Wintergerst, E. 2015b Product generation development importance and challenges from a design research perspective. In New Developments in Mechanics and Mechanical Engineering, Proceedings of the International Conference on Mechanical Engineering (ME 2015) and the International Conference on Theoretical Mechanics and Applied Mechanics (TMAM 2015), pp. 16–21. KIT.
- Albers, A., Behrendt, M., Landes, D., Weber, C., Husung, S. & Siegel, A. 2016a Acoustic source localization on vehicles on a roller test bench for a virtual traffic simulation. In Proceedings of the 27th International Conference on Noise and Vibration Engineering (ISMA 2016) in Conjunction with the 5th International Conference on Uncertainty in Structural Dynamics (USD 2016), pp. 3143–3149. Katholieke Universiteit Leuven.
- Albers, A., Reiss, N., Bursac, N. & Richter, T. 2016b iPeM Integrated product engineering model in context of product generation engineering. In *Proceedings of the 26th CIRP Design Conference, Procedia CIRP (Vol. 50)*, pp. 100–105, Elsevier; doi:10.1016/j.procir.2016.04.168.
- Andreasen, M. M. 1980 Machine design methods based on a systematic approach contribution to design theory. Dissertation (doctoral thesis), Lund University, Sweden (in Danish).
- Andreasen, M. M. & Hein, L. 1987 Integrated Product Development. IFS Publications.
- Andreasen, M. M., Hansen, C. T. & Cash, P. 2015 Conceptual Design Interpretations, Mindset and Models. Springer International Publishing.
- Anschütz, F., Fritsch, M., Höhne, G., Langbein, P., Mehlberg, H. & Otte, V. 1969a Beiträge zum konstruktiven Entwicklungsprozess (Contributions to the development and design process). Joint dissertation (doctoral thesis), Technische Hochschule Ilmenau.
- Anschütz, F., Fritsch, M., Höhne, G., Langbein, P., Mehlberg, H. & Otte, V. 1969b I (all authors): Grundlegende Bemerkungen zum konstruktiven Entwicklungsprozess (Fundamental Remarks on the Development and Design Process), accessible online at www.DMG-Lib.org, document ID 8452009.

- Anschütz, F., Fritsch, M., Höhne, G., Langbein, P., Mehlberg, H. & Otte, V. 1969c II (G. Höhne): Die Funktion technischer Gebilde und ihre Beschreibung im konstruktiven Entwicklungsprozess (The Function of Technical Entities and its Description in the Development and Design Process), accessible online at www.DMG-Lib.org, document ID 7491009.
- Anschütz, F., Fritsch, M., Höhne, G., Langbein, P., Mehlberg, H. & Otte, V. 1969d III (P. Langbein): Neue Aspekte des Grundprinzips und der sich daraus ergebende Weg zur Bildung technischer Prinzipien (New Aspects of the Basic Principle and the Resulting Path to Determine Technical Principles), accessible online at www.DMG-Lib.org, document ID 7493009.
- Anschütz, F., Fritsch, M., Höhne, G., Langbein, P., Mehlberg, H. & Otte, V. 1969e IV (V. Otte): Kombinationsmethoden im konstruktiven Entwicklungsprozess (Combination Methods in the Development and Design Process), accessible online at www.DMG-Lib.org, document ID 7496009.
- Anschütz, F., Fritsch, M., Höhne, G., Langbein, P., Mehlberg, H. & Otte, V. 1969f V (M. Fritsch): Der Übergang Funktion – Bauelement unter Berücksichtigung der integralen Funktionsausnutzung (The Transition Function – Component under Consideration of Function Integration.), accessible online at www.DMG-Lib.org, document ID 7484009.
- Anschütz, F., Fritsch, M., Höhne, G., Langbein, P., Mehlberg, H. & Otte, V. 1969g VI (F. Anschütz): Einige Fragen der Gestaltung technischer Prinzipien (Some Questions on the Embodiment of Technical Principles).
- Anschütz, F., Fritsch, M., Höhne, G., Langbein, P., Mehlberg, H. & Otte, V. 1969h VII (H. Mehlberg): Das Problem der Entscheidung im konstruktiven Entwicklungsprozess (The Problem of Decision Making in the Development and Design Process), accessible online at www.DMG-Lib.org, document ID 7495009.
- Berkhout, A. J. 1988 A holographic approach to acoustic control. *Journal of the Audio Engineering Society* **36** (12), 977–995.
- Berkhout, A. J., de Vries, D. & Vogel, P. 1993 Acoustic control by wave field synthesis. *Journal of the Acoustical Society of America* 93 (5), 2764–2778.
- Biniek, G. 1953 Konstruktionssystematik (Systematic design). Feingerätetechnik 2 (1953), 286–287.
- Birkhofer, H. 2004 There is nothing as practical as a good theory an attempt to deal with the gap between design research and design practice (keynote paper). In DS 32, Proceedings of the 8th International Design Conference (DESIGN 2004) (Vol. 1), pp. 7–14. Faculty of Mechanical Engineering and Naval Architecture, University of Zagreb, https://www.designsociety.org/publication/19727/.
- Bischoff W. & Hansen, F. 1953 Rationelles Konstruieren (Efficient Designing). Konstruktionsbücher Bd. 5, 72pp. VEB Verlag Technik.
- Blessing, L. T. M. & Chakrabarti, A. 2009 DRM, a Design Research Methodology. Springer; doi:10.1007/978-1-84882-587-1.
- Bode, C., Goetz, S., Schleich, B. & Wartzack, S. 2023 Implementation and interpretation of a scrap and failure oriented multi-objective optimization considering operational wear. In DS 123, Proceedings of the 24th International Conference on Engineering Design (ICED '23), pp. 2225–2234. Cambridge University Press; doi:10.1017/pds.2023.223.
- **Borys, E.** 1976 Aufbau eines betrieblichen Informationsspeichersystems für technische Gebilde mittels EDV und Mikrofilmtechnik unter dem besonderen Aspekt der funktionsabhängigen Beschreibung (Development of an internal information repository of technical systems using electronic data processing and microfiche techniques under the special aspect of function-dependent descriptions). Dissertation (doctoral thesis), TH Ilmenau.

- Brandenburg, K., Brix, S. & Sporer, T. 2004 Wave field synthesis from research to applications. In *Proceedings of the 12th European Signal Processing Conference* (*EUSIPCO*) (Vol. 2), pp. 1369–1376. TU Vienna, https://eurasip.org/Proceedings/ Eusipco/Eusipco2004/defevent/papers/cr1938.pdf.
- Britten, W. & Weber, C. 1999 Transforming ISO 1101 tolerances into vectorial tolerance representations a CAD-based approach. In *Proceedings of the 6th CIRP International Seminar on Computer Aided Tolerancing*, pp. 93–100. Kluwer Academic Publishers.
- **Brix, T.** 2001 Feature- und constraint-basierter Entwurf technischer Prinzipe (Feature- and constraint-based design of technical principles). Dissertation (doctoral thesis), TU Ilmenau.
- Brix, T. & Husung, S. 2022 Research and teaching on robust design in early design phases. Bi-monthly Online Research Seminar of the Robust Design Special Interest Group (SIG) of the Design Society, 21st June 2022; doi:10.17632/n9pjyhxkht.1.
- Brix, T., Döring, U. & Reeßing, M. 2007 The digital mechanism and gear library as a tool to support the engineering designer's work. In DS 42, Proceedings of the 16th International Conference on Engineering Design (ICED '07), pp. 251–252. The Design Society (executive summary), full paper no. DS42_P_606, https://www.designsociety.org/pub lication/25452/.
- Burr, H. 2008 Informations management an der Schnittstelle zwischen Entwicklung und Produktionsplanung im Karosserierohbau (Information management at the interface between development and production planning in body-in-white production). Dissertation (doctoral thesis), Saarland University; doi:10.22028/D291-22495.
- Campbell, M. I., Hölttä-Otto, K. & Linsey, J. (eds.) 2016 Design theory and methodology. *Guest editorial, Journal of Mechanical Design* 138 (2016), 10 (Special Issue Design Theory and Methodology, paper no. 100301); doi:10.1115/1.4034269.
- Campean, F., Uddin, A., Bridges, J., Fannon, S. & Yildirim, U. 2022 Evaluation of the impact of collaborative research on robust design methodologies – a large scale empirical case study with an automotive OEM. In DS 122, Proceedings of the 17th International Design Conference (DESIGN 2022), pp. 1–10. Faculty of Mechanical Engineering and Naval Architecture, University of Zagreb, and Cambridge University Press; doi:10.1017/pds.2022.1.
- Carbon, C. 2019 Psychology of design. Design Science Journal 5 (2019), E26; https://doi. org/10.1017/dsj.2019.25.
- Chakrabarti, A. & Blessing, L. T. M. (eds.) 2014 An anthology of theories and models of design – Philosophy. In *Approaches and Empirical Explorations*. Springer; https://doi. org/10.1007/978-1-4471-6338-1.
- Chilian, G. 1987 Die Variationsmethode im konstruktiven Entwicklungsprozeß und die Rechnerunterstützung bei der Variation technischer Prinziplösungen (The variation method in the development and design process and computer-support for variations of technical principal solutions). Dissertation (doctoral thesis), TH Ilmenau.
- Chilian, G., Lotter, E., Henkel, V. & Höhne, G. 2000 Multimediale Wissensvermittlung in der Konstruktionsausbildung (Multimedia-based knowledge transfer in teaching engineering design). In Proceedings of the 45th Internationales Wissenschaftliches Kolloquium/International Scientific Colloquium Ilmenau (IWK/ISC 2000), 4th Workshop Multimedia in Bildung und Wirtschaft, pp. 23–28. Technische Universität Ilmenau.
- Conrad, J. 2010 Semantische Netze zur Erfassung und Verarbeitung von Informationen und Wissen in der Produktentwicklung (Semantic nets for the capturing and processing of information and knowledge in product development). Dissertation (doctoral thesis), Saarland University, Saarbrücken; doi:10.22028/D291-22655.

- Corves, B., Brix, T. & Döring, U. 2011 ThinkMOTION digital mechanism and gear library goes Europeana. In *Technology Developments – The Role of Mechanism and Machine Science and IFToMM* (ed. M. Ceccarelli). Springer.
- **Deubel, T.** 2007 Anforderungs-, kosten- und wertgetriebene Steuerung des Produktentwicklungsprozesses (Requirement-, cost- and value-driven control of the product development process). Dissertation (doctoral thesis), Saarland University; doi:10.22028/ D291-22402.
- Diderot, D., le Rond d'Alembert, J.-B. & de Jaucourt, L. (eds.) 1751–1781 Encyclopédie, ou Dictionnaire raisonné des sciences, des arts et des métiers (Encyclopaedia or a universal dictionary of sciences, arts and crafts). 70,000 articles in 32–36 volumes, released between 1751 and 1781 by different publishing houses in France and Switzerland (also due to censorship restrictions in the editors' still feudal home country).
- Dixon, J. R. 1989 Design theory and methodology. In *Design Theory* '88 (ed. S. L. Newsome, W. R. Spillers & S. Finger). Springer; doi:10.1007/978-1-4612-3646-7_33.
- Eder, W. E. & Gosling, W. 1965 Mechanical systems design. Pergamon Press.
- Ehrlenspiel, K. 1995 Integrierte Produktentwicklung (Integrated product development). Hanser.
- Ehrlenspiel, K. & Meerkamm, H. 2013 Integrierte Produktentwicklung (Integrated product development), 5th edition of Ehrlenspiel, 1995. Hanser.
- Eick, R.-E. 1988 Rechnerunterstützte Konstruktion von Gleichstrommagneten (Computersupported calculation of DC magnets). Dissertation (doctoral thesis), TH Ilmenau.
- Eifler, T. & Schleich, B. 2021 A robust design research landscape review on the importance of design research for achieving product robustness. In DS 109, Proceedings of the 23rd International Conference on Engineering Design (ICED '21), pp. 211–220, Cambridge University Press; doi:10.1017/pds.2021.22.
- Eifler, T., Campean, F., Husung, S. & Schleich, B. 2023 Perspectives on robust design an overview of challenges and research areas across industry fields. In DS 123, Proceedings of the 24th International Conference on Engineering Design (ICED '23), pp. 2885–2894. Cambridge University Press; doi:10.1017/pds.2023.289.
- Elmaraghy, W. H., Seering, W. P. & Ullman, D. G. 1989 Design theory and methodology, DTM '89. In Proceedings of the 1st International Conference on Design Theory and Methodology, Presented at the 1989 ASME Design Technical Conferences. American Society of Mechanical Engineers (ASME).
- Erbe, T. 2013 Beitrag zur systematischen Aktor- und Aktorprinzipauswahl im Entwicklungsprozess (Contribution to the systematic selection of actuators and actuator principles in the development process). Dissertation (doctoral thesis), Technische Universität Ilmenau, https://d-nb.info/1081989823/34.
- Faheem, F., Li, Z. & Husung, S. 2023 Analysis of potential errors in technical products by combining knowledge graphs with MBSE approach. In: Proceedings of the 60th Ilmenauer Wissenschaftliches Kolloquium/Ilmenau Scientific Colloquium (IWK/ISC 2023). TU Ilmenau; doi:10.22032/dbt.58898.
- Frank, G. 1975 Beitrag zur Rationalisierung des konstruktiven Entwicklungsprozesses durch Berücksichtigung der Informationsbeziehungen – Konzipierung eines Mikrofilmgerätesystems (Contribution to the rationalization of the design and development process by consideration of information relations – Conceptualization of a microfilm device system). Dissertation (doctoral thesis), TH Ilmenau.
- Frank, S. 2008 Justierdrehen eine Technologie f
 ür die Hochleistungsoptik (Self-adjusting alignment turning – a technology for high-performance optics). Dissertation (doctoral thesis), TU Ilmenau.

- Frankenberger, E., Badke-Schaub, P. & Birkhofer, H. 2015 Designers The key to successful product development. Springer.
- Gausemeier, J., Lanza, G. & Lindemann, U. 2012 Produkte und Produktionssysteme integrativ konzipieren – Modellbildung und Analyse in der frühen Phase der Produktentwicklung (Conceptualise Products and Production Systems Integratively – Model Building and Analysis in the Early Phase of Product Development). Hanser.
- Geis, A., Husung, S., Oberänder, A., Weber, C. & Adam, J. 2015 Use of vectorial tolerances for direct representation and analysis in CAD-systems. *Proceedings of the 13th CIRP Conference on Computer Aided Tolerancing, Procedia CIRP* 27 (2015), 230–240; doi: 10.1016/j.procir.2015.04.071.
- Gero, J. S. 1990 Design prototypes: a knowledge representation schema for design. AI Magazine 11 (1990), 26–36; doi:10.1609/aimag.v11i4.854.
- Gero, J. & Milovanović, J. 2020 A framework for studying design thinking through measuring designers' minds, bodies and brains. *Design Science Journal* 6 (2020), E19; https://doi.org/10.1017/dsj.2020.15.
- Giron, F. 1996 Investigations about the directivity of sound sources. Dissertation (doctoral thesis), Ruhr-Universität Bochum.
- Gosling, W. 1962 The design of engineering systems. Wiley.
- Grau, A. & Würz, M. 2014 Demontagen (Removal of industrial facilities). In Lebendiges Museum Online (Living Museum Online), Stiftung Haus der Geschichte der Bundesrepublik Deutschland. Foundation House of History of the Federal Republic of Germany, https://www.hdg.de/lemo/kapitel/nachkriegsjahre/doppelte-staatsgruendung/ demontagen.html, webpage established 2014, visited 14-12-2022.
- Gregory, S. A. 1966 The design method. Butterworths.
- Gundermann, B. & Türpe, D. 1978 Ein Beitrag zum Aufbau funktionsorientierter Informationsspeicher für technische Prinzipe und Erzeugnisse (Contribution to the composition of function-oriented information repositories for technical principles and products). Dissertation (doctoral thesis), TH Ilmenau.
- Hansen, F. 1955 Konstruktionssystematik eine Arbeitsweise f
 ür fortschrittliche Konstrukteure (Systematic Design – A Procedure for Progressive Designers), 40 pp. VEB Verlag Technik.
- Hansen, F. 1964/1967 *Justierung (Adjustment)*. 1st ed. VEB Verlag Technik; 2nd ed. VEB Verlag Technik; 2nd edition, accessible online at www.DMG-Lib.org, document ID 4888009.
- Hansen, F. 1955/1968 Konstruktionssystematik Grundlagen für eine allgemeine Konstruktionslehre (Systematic Design – Fundamentals of a General Model of Designing). 1st ed. VEB Verlag Technik, 1955; 2nd ed. VEB Verlag Technik, 1955; 3rd ed. VEB Verlag Technik, 1968, and Hanser, 1968 (191 pages); 2nd and 3rd editions accessible online at www.DMG-Lib.org, document IDs 4891009 and 4886009.
- Hansen, F. 1970 Adjustment of precision mechanisms. Iliffe Books (English version of Hansen, 1964/1967).
- Hansen, F. 1974/1976/1985 Konstruktionswissenschaft Grundlagen und Methoden (Design Science – Fundamentals and Methods). 1st ed. VEB Verlag Technik, and Hanser, 1974; 2nd ed. VEB Verlag Technik and Hanser, 1976; reprint Hanser, München, 1985; 2nd edition, accessible online at www.DMG-Lib.org, document ID 4892009.
- Harfensteller, F., Henning, S., Zentner, L. & Husung, S. 2022 Modelling of corner-filleted flexure hinges under various loads. *Mechanism and Machine Theory* 175 (2022), 104937; doi:10.1016/j.mechmachtheory.2022.104937.
- Hatchuel, A. & Weil, B. 2003 A new approach of innovative design—an introduction to C-K theory. In DS 31, Proceedings of the 14th International Conference on Engineering

Design (ICED '03) (ed. A. Folkeson, K. Gralén, M. Norell & U. Sellgren). The Design Society, pp. 109–110 (executive summary), full paper no. DS31_1794FPC, https://www.designsociety.org/publication/24204/.

- Hatchuel, A., le Masson, P., Reich, Y. & Subrahmanian, E. 2018 Design theory A foundation of a new paradigm for design science and engineering. *Research in Engineering Design* 29 (2018), 5–21, https://minesparis-psl.hal.science/hal-01633021.
- Hay, L., Cash, P. & McKilligan, S. 2020 The future of design cognition analysis. Design Science Journal 6 (2929), E20; doi:10.1017/dsj.2020.20.
- Heling, B., Schleich, B. & Wartzack, S. 2018 Robust-design-optimization of mechanisms based on kinematic requirements considering uncertainties. In *Proceedings of the 15th CIRP Conference on Computer Aided Tolerancing (CIRP CAT 2018), Procedia CIRP* (Vol. 75), pp. 27–32. Elsevier; doi:10.1016/j.procir.2018.04.048.
- Henkel, V. & Kloppenburg, J. 2008 The collection of mechanisms within the Digital Mechanism and Gear Library (DMG-Lib) – a knowledge base for engineers, scientists and students. In *Proceedings of the 53rd Internationales Wissenschaftliches Kolloquium/ International Scientific Colloquium Ilmenau (IWK/ISC 2008)*, pp. 319–320. IWK (book of abstracts), full paper on CD-ROM, https://www.db-thueringen.de/receive/dbt_ mods_00018391.
- Hesse, M. 2020 Untersuchung der Absicherung von Montageprozessen am Beispiel von Produktionsanläufen in der Automobilindustrie (Investigation of the validation of assembly processes using the example of production ramp-up in the automotive industry). Dissertation (doctoral thesis), Technische Universität Ilmenau, https://www.dbthueringen.de/receive/dbt_mods_00045987.
- Heymann, M. 2005 Kunst und Wissenschaft in der Technik des 20. Jahrhunderts zur Geschichte der Konstruktionswissenschaft (Art and Science in 20th Century Technology – on the History of Design Science). Chronos.
- Höhne, G. 1988 Anpassung von methodischem Konstruieren und CAD (Matching methodical design and CAD). In WDK 16, Proceedings of the 5th International Conference on Engineering Design (ICED '88) (Vol. 2), pp. 164–173. Heurista.
- Höhne, G. 1990a ILKON ein flexibles system für den Geräteentwurf (ILKON a flexible [support] system for instrument engineering). Feingerätetechnik 39 (5), 213–215.
- Höhne, G. 1990b Methodisches Konstruieren in Verbindung mit CAD (Methodical design in connection with CAD). Konstruktion 42 (10), 305–311.
- Höhne, G. 1994 Wissensbedarf in der Mikro- und Feinwerktechnik (Knowledge demand in micro and precision engineering). In Proceedings of the Ladenburg Diskurs 1992/1993, Psychologische Und pädagogische Fragen Beim Methodischen Konstruieren (Psychological and Pedagogical Questions in Methodical Design.) (ed. G. Pahl), pp. 137–149. Verlag TÜV Rheinland.
- Höhne, G. & Schorcht, H.-J. 1990 Rechnerunterstützte Entwurfsmethoden in der Gerätetechnik (Computer-aided design methods in instrument engineering. In: WDK 19, Proceedings of the 7th International Conference on Engineering Design (ICED '90) (Vol. 2), pp. 870–871. Heurista.
- Höhne, G. & Seydel, E. 1988 Rechnerunterstützte Entwicklung von Präzisionsgeräten (Computer-aided design of precision instruments). *Feingerätetechnik* 37 (11), 493–497.
- Höhne, G. & Weber, C. 2007 Function and design of mechanical components in mechatronic systems (Invited Paper). In *Proceedings of the 19th International Congress of Mechanical Engineering (COBEM 2007)*. Associação Brasileira de Engenharia e Ciências Mecânicas (ABCM), Paper No. 1975 (CD-ROM, full paper), https://abcm.org.br/anais/ cobem/2007/pdf/COBEM2007-1975.pdf.

- Höhne, G., Schilling, M. & Sperlich, H. 1983 Neue Erkenntnisse der Konstruktionswissenschaft für die Strukturierung technischer Systeme (New findings of design science with regard to the structuring of technical systems). In Proceedings of the 34th Internationales Wissenschaftliches Kolloquium/International Scientific Colloquium Ilmenau (IWK/ISC 1983) (Vol. 3), pp. 43–50. TH Ilmenau.
- Höhne, G., Herrig, M., Meissner, M. & Simon, O. 1989 Erweiterung von CAD durch Beratungssysteme in der Präzisionsgerätetechnik (Extension of CAD by advisory Systems in Precision Engineering). In Proceedings of the 34th Internationales Wissenschaftliches Kolloquium/International Scientific Colloquium (IWK/ISC 1989) (Vol. 3), pp. 29–33. TH Ilmenau.
- Höhne, G., Chilian, G. & Henkel, V. 1999 Teleteaching und Multimedia in der Konstruktionsausbildung (Teleteaching and multimedia in teaching engineering design). In Proceedings of the 44th Internationales Wissenschaftliches Kolloquium/International Scientific Colloquium Ilmenau (IWK/ISC 1999), 3rd Workshop Multimedia in Bildung und Wirtschaft, pp. 19–24. Technische Universität Ilmenau.
- Höhne, G., Brix, T. & Sperlich, H. 2005a Learning from design failures the method of weak point analysis and virtual deviations. In DS 35, Proceedings of the 15th International Conference on Engineering Design (ICED '05), pp. 357–358. The Design Society (executive summary), paper no. DS35_485.49 (full paper on CD-ROM), https://www. designsociety.org/publication/23103/.
- Höhne, G., Brix, T., Henkel, V., Lotter, E., Lotz, M. & Reeßing, M. 2005b Virtual Prototyping von Nano- und Makrosystemen (plenary talk) (Virtual prototyping of nano and macro systems). In Proceedings of the 50th Internationales Wissenschaftliches Kolloquium/International Scientific Colloquium Ilmenau (IWK/ISC 2005). Technische Universität llmenau, https://www.db-thueringen.de/receive/dbt_mods_00025745.
- Höhne, G., Brix, T., Lotz, M., Theska, R., Frank, T. & Hackel, T. 2006 Design of high precision positioning and measuring machines using virtual prototyping. In ABCM Symposium Series in Mechatronics, Proceedings of the Mechatronics Symposium of the 18th International Congress of Mechanical Engineering (COBEM 2005) (Vol. 2), pp. 485–492. Associação Brasileira de Engenharia e Ciências Mecânicas (ABCM), https://abcm.org.br/symposium-series/SSM_Vol2/Section_VII_Nano_%20MEMS/ SSM2_VII_03.pdf.
- Höhne, G., Husung, S., Weber, C. & Brix, S. 2007 Audiovisuelle Produktoptimierung (Audio-visual product optimization). In: Proceedings of the 6th Paderborner Workshop Augmented & Virtual Reality in der Produktentstehung (ARVR 2007, 6th Paderborn Workshop Augmented & Virtual Reality in Product Creation), pp. 25–36. Heinz Nixdorf Institut, Universität Paderborn.
- Horváth, I. 2004 A treatise on order in engineering design research. *Research in Engineering Design* 15 (3), 155–181.
- Hubka, V. 1973 Theorie der Maschinensysteme (Theory of Technical Systems). Springer.
- Hubka, V. 1976 Theorie der Konstruktionsprozesse (Theory of Engineering Design Processes). Springer.
- Hubka, V. & Eder, W. E. 1992 Einführung in Die Konstruktionswissenschaft (Introduction to Design Science). Springer.
- Hubka, V. & Eder, W. E. 1996 Design Science (English version of Hubka & Eder, 1992) with extensions). Springer.
- Husung, S. 2012 Simulation akustischer Produkteigenschaften unter Nutzung von Virtual Reality während der Produktentwicklung (Simulation of acoustical product properties using virtual reality during product development). Dissertation (doctoral thesis), TU Ilmenau, published 2012, https://www.db-thueringen.de/receive/dbt_mods_00020309.

- Husung, S., Höhne, G. & Brix, S. 2007 Multimodale virtuelle Produktentwicklung. In Proceedings of the 10th IFF-Wissenschaftstage/IFF Science Days, Fachtagung Virtual Reality und Augmented Reality zum Planen, Testen und Betreiben technischer Systeme (Symposium Virtual Reality and Augmented Reality for Planning, Testing and Running Technical Systems), pp. 289–296. Fraunhofer-Institut für Fabrikbetrieb und -automatisierung (IFF), https://www.iff.fraunhofer.de/content/dam/iff/de/dokumente/ publikationen/iff-wissenschaftstage-2007-digital-engineering-tagungsband-fraunho fer-iff.pdf (full proceedings).
- Husung S., Sander M., Weber C. & Höhne G. 2008a Optimierung der CAD-VR Datenaufbereitung zur Erzeugung funktionsrelevanter Modellstrukturen. In Proceedings of the 7th Paderborner Workshop Augmented & Virtual Reality in der Produktentstehung (ARVR 2008, 7th Paderborn Workshop Augmented & Virtual Reality in Product Creation), pp. 79–94. Heinz Nixdorf Institut, Universität Paderborn.
- Husung, S., Metag, S., Höhne, G. & Weber, C. 2008b Auralisation of technical systems in VR. In Proceedings of the 53rd Internationales Wissenschaftliches Kolloquium/International Scientific Colloquium Ilmenau (IWK/ISC 2008), Workshop on Virtual Prototyping Applications, pp. 43–46. TU Ilmenau, https://www.db-thueringen.de/receive/ dbt_mods_00018374.
- Husung, S., Weber, C. & Gramstat, S. 2009a Simulation of acoustical product properties for technical systems in virtual environments. In DS 58–5, Proceedings of the 17th International Conference on Engineering Design (ICED '09) (Vol. 5.1), pp. 85–96. The Design Society, https://www.designsociety.org/publication/28683/.
- Husung, S., Neher, J., Gramstat, S., Weber, C., Wender, B. & Augsburg, K. 2009b Auralisierung simulierter akustischer Eigenschaften eines Hinterachsgetriebes unter Nutzung von VR (Auralisation of simulation-based acoustic properties of a car final drive using VR). In Proceedings of the 8th Paderborner Workshop Augmented & Virtual Reality in der Produktentstehung (ARVR 2009, 8th Paderborn Workshop Augmented & Virtual Reality in Product Creation), pp. 257–271. Heinz Nixdorf Institut, Universität Paderborn.
- Husung, S., Rössel, C., Weber, C., Henkel, U. & Roth, M. 2009c Virtuelle Absicherung von Verkettungsautomatisierung mittels mobiler Roboter (Virtual validation of chained automation using mobile robots). In Proceedings of the 12th IFF-Wissenschaftstage/IFF Science Days, Fachtagung Virtual Reality und Augmented Reality zum Planen, Testen und Betreiben technischer Systeme (Symposium Virtual Reality and Augmented Reality for Planning, Testing and Running Technical Systems), pp. 225–233. Fraunhofer-Institut für Fabrikbetrieb und -automatisierung (IFF), https://www.iff.fraunhofer.de/content/ dam/iff/de/dokumente/publikationen/iff-wissenschaftstage-2009-digital-engineeringtagungsband-fraunhofer-iff.pdf (full proceedings).
- Husung, S., Kästner, T., Weber, C., Höhne, G. & Brix, T. 2010a Simulation of acoustical product properties in early phases of the design processes. In: DS 60, Proceedings of the 11th International Design Conference (DESIGN 2010), pp. 1343–1352. Faculty of Mechanical Engineering and Naval Architecture, University of Zagreb, https://www. designsociety.org/publication/29480/.
- Husung, S., Mikalauskas, R., Weber, C. & Kästner, T. 2010b Modelling of sound propagation of technical systems for real-time VR-applications. *MECHANIKA Journal* 84 (4), 33–37, https://mechanika.ktu.lt/index.php/Mech/article/view/15931.
- Husung, S., Sladeczek, C., Rath, M., Brix, S., Brix, T. & Weber, C. 2011 Audiovisuelle VR-Simulation am Beispiel einer Pick-and-Place Maschine. In Proceedings of the 14th IFF-Wissenschaftstage/IFF Science Days, Fachtagung Digitales Engineering zum Planen, Testen und Betreiben technischer Systeme (Symposium Virtual Reality and Augmented Reality for Planning, Testing and Running Technical Systems), pp. 39–46. Fraunhofer-Institut für Fabrikbetrieb und -automatisierung (IFF), https://www.iff.fraunhofer.de/

content/dam/iff/de/dokumente/publikationen/iff-wissenschaftstage-2011-digitalengineering-tagungsband-fraunhofer-iff.pdf (full proceedings).

- Husung, S., Wall, K., Pöschl-Günther, S., Weber, C. & Döring, N. 2013 Netzwerkbasierter Mehrkanal-Soundserver für audio-visuelle VR-Anwendungen. (Network-based multichannel sound server for audio-visual VR applications). In Proceedings of the 11th Paderborner Workshop Augmented & Virtual Reality in der Produktentstehung (ARVR 2013, 11th Paderborn Workshop on Augmented & Virtual Reality in Product Creation), pp. 205–217. Heinz Nixdorf Institut, Universität Paderborn.
- Husung, S., Siegel, A. & Weber, C. 2014 Acoustical investigations in virtual environments for a car passing application. In *Proceedings of the ASME 2014 International Design Engineering Technical Conferences and 34th Computers and Information in Engineering Conference (IDETC-CIE 2014), vol. 1B, DETC2016–59872, V01BT02A055.* ASME Digital Collection; doi:10.1115/DETC2014-34936.
- Husung, S., Weber, C., Kroschel, A., Krone, K.-H., Credo, T., Müller, B. & Ackermann, L. 2016 Application of vectorial tolerances in CAD-systems during the design process. In DS 84, Proceedings of the 14th International Design Conference (DESIGN 2016), pp. 659–668. Faculty of Mechanical Engineering and Naval Architecture, University of Zagreb, https://www.designsociety.org/publication/38876/.
- Husung, S., Weber, C., Mahboob, A. & Kleiner, S. 2021 Using model-based systems engineering for need-based and consistent support of the design process. In *Proceedings* of the 23rd International Conference on Engineering Design (ICED '21), pp. 3369–3378. The Design Society; doi:10.1017/pds.2021.598.
- Husung, S., Weber, C. & Mahboob, A. 2022a Model-Based Systems Engineering A new way for function-driven product development. In *Design Methodology for Future Products* (ed. D. Krause & E. Heyden), pp. 221–241. Springer International Publishing.
- Husung, S., Weber, C. & Mahboob, A. 2022b Integrating model-based design of mechatronic systems with domain-specific design approaches. In DS 122, Proceedings of the 17th International Design Conference (DESIGN 2022), pp. 1895–1904. Faculty of Mechanical Engineering and Naval Architecture, University of Zagreb, and Cambridge University Press; doi:10.1017/pds.2022.192.
- Husung, S., Gerhard, D., Jacobs, G., Kowalski, J., Rumpe, B., Zeman, K. & Zerwas, T. 2022c Model signatures for design and usage of simulation-capable model networks in MBSE. In *IFIP 19th International Conference on Product Lifecycle Management*. Grenoble.
- Husung, S., Koch, Y., Welzbacher, P., Kraus, B., Röhnert, F., Faheem, F. & Kirchner, E. 2023 Systemic conception of the data acquisition of Digital Twin solutions for use caseoriented development and its application to a gearbox. *Systems Journal* 11 (5), 227; doi: 10.3390/systems11050227.
- **ISO 10303** n.d. *Industrial automation systems and integration product data representation and exchange.* International Organization for Standardization (no date given as the parts of ISO 10303 all have different release dates).
- **ISO 362-1** 2009 Measurement of noise emitted by accelerating road vehicles engineering method, Part 1: M and N Categories. International Organization for Standardization.
- **ISO/IEC 19514** 2017 Information technology Object Management Group Systems Modeling Language (OMG SysML). International Organization for Standardization in Cooperation with the International Electrotechnical Commission.
- Jäger, G., Manske, E., Hausotte, T. & Büchner, H.-J. 2009 Nanomeasuring and nanopositioning engineering (invited paper). In *Fringe 2009 – Proceedings of the 6th International Workshop on Advanced Optical Metrology*, pp. 390–397. Springer.

- Jäger, G., Manske, E., Hausotte, T., Müller, A. & Balzer, F. 2016 Nanopositioning and nanomeasuring machine NPMM-200 – a new powerful tool for large-range micro- and nanotechnology. Surface Topography – Metrology and Properties 4 (3), 034004.
- Kesselring, F. 1954 Technische Kompositionslehre (Study of Technical Composition). Springer.
- Koch, Y., Husung, S., Röhnert, F., Mahboob, A., Frank, M. G. & Kirchner, E. 2022 A method for the support of the design for Digital Twin solution and its application on a gearbox system. In DS 122, Proceedings of the 17th International Design Conference (DESIGN 2022), pp. 1609–1618. Faculty of Mechanical Engineering and Naval Architecture, University of Zagreb and Cambridge University Press; doi:10.1017/ pds.2022.163.
- Köhler, C. 2009 Technische Produktänderung Analyse und Beurteilung von Lösungsmöglichkeiten auf der Basis einer Erweiterung des CPM/PDD-Ansatzes (Technical product changes – Analysis and assessment of solution alternatives based on an extension of the CPM/PDD approach). Dissertation (doctoral thesis), Saarland University; doi:10.22028/ D291-22621.
- Koller, R. 1976/1998 Konstruktionsmethode f
 ür den Maschinen-, Ger
 äte- und Apparatebau (Design Method for Mechanical, Instrument and Apparatus Engineering.) 1st ed. Springer, 1976; 4th ed. Springer.
- Leibl, P. 1998 Entwicklung eines featureorientierten Hilfsmittels für die Konstruktion kostengünstiger Produkte (Development of a feature-oriented support tool for the design of cost-efficient products). Dissertation (doctoral thesis), TU Ilmenau.
- Li, J., Horber, D., Keller, C., Grauberger, P., Goetz, S., Wartzack, S. & Matthiesen, S. 2023 Utilizing the embodiment-function relation and tolerance model for robust concept design. In DS 123, Proceedings of the 24th International Conference on Engineering Design (ICED '23), pp. 3771–3780. Cambridge University Press; doi:10.1017/ pds.2023.378.
- Lindemann, U. 2005/2009 Methodische Entwicklung technischer Produkte Methoden flexibel und situationsgerecht anwenden (Methodical Development of Technical Products – Application of Methods in a Flexible and Situation-Appropriate Way). Springer, 1st ed. 2005; 3rd ed. 2009.
- **Lotter, E.** 1978 *Rechnergestützte Kombination im konstruktiven Entwicklungsprozeß* (*Computer-supported combination in the development and design process*). Dissertation (doctoral thesis), TH Ilmenau.
- Lotz, M. 2009 Konstruktion von Messspiegeln hochgenauer Mess- und Positioniermaschinen (Design of measurement mirrors of high-precision measuring and positioning machines). Dissertation (doctoral thesis), Technische Universität Ilmenau.
- Lotz, M., Höhne, G., Hackel, T., Frank, T. & Theska, R. 2007 Design method for functional components of ultra high precision machines. In DS 42, Proceedings of the 16th International Conference on Engineering Design (ICED '07), pp. 755–756. The Design Society (executive summary), full paper no. DS42_P_198, https://iced.designsociety. org/publication/25704.
- Mahboob, A. 2020 Modelling and use of SysML behaviour models for achieving dynamic use cases of technical products in different VR-systems. Dissertation (doctoral thesis), TU Ilmenau, https://www.db-thueringen.de/receive/dbt_mods_00047179; doi:10.22032/ dbt.47179.
- Mahboob, A. & Husung, S. 2022 A modelling method for describing and facilitating the reuse of SysML models during design process. In DS 122, Proceedings of the 17th International Design Conference (DESIGN 2022), pp. 1925–1934. Faculty of Mechanical Engineering and Naval Architecture, University of Zagreb and Cambridge University Press; doi:10.1017/pds.2022.195.

- Mahboob, A., Weber, C., Husung, S., Liebal, A. & Krömker, H. 2017 Model-Based Systems Engineering (MBSE) approach for configurable product use-case scenarios in virtual environments. In DS 87–3, Proceedings of the 21st International Conference on Engineering Design (ICED '17) (Vol. 3), pp. 281–290. The Design Society, https:// www.designsociety.org/publication/39633/.
- Mahboob, A., Husung, S., Weber, C., Liebal, A. & Krömker, H. 2019a The reuse of SysML behaviour models for creating product use cases in virtual reality. In *Proceedings of the* 22nd International Conference on Engineering Design (ICED '19), pp. 2021–2030. The Design Society; doi:10.1017/dsi.2019.208.
- Mahboob, A., Husung, S., Weber, C., Liebal, A. & Krömker, H. 2019b Smartphone as a stand-alone device for rendering, visualization and tracking for use during product development in virtual reality (VR). In *Proceedings of the ASME 2019 International Design Engineering Technical Conferences and 39th Computers and Information in Engineering Conference (IDETC-CIE 2019) (Vol. 1)*, DETC2019–97173, V001T02A079. ASME Digital Collection; doi:10.1115/DETC2019-97173.
- Maier, J. R. A. & Fadel, G. M. 2001 Affordance the fundamental concept in engineering design. In Proceedings of the ASME 2001 International Design Engineering Technical Conferences and 21st Computers and Information in Engineering Conference (IDETC-CIE 2001) (Vol. 4), paper no. DETC2001/DTM-21700. ASME Digital Collection; doi: 10.1115/DETC2001/DTM-21700.
- Maier, J. R. A. & Fadel, G. M. 2009 Affordance based design A relational theory for design. Research in Engineering Design 20 (2009), 13–27; doi:10.1007/s00163-008-0060-3.
- Mandel, C., Schwarz, S., Brix, T., Albers, A. & Husung, S. 2023 Improving system of objectives maturity through systematic reuse of knowledge using ontology-based knowledge representations. In *Proceedings of the 60th Ilmenauer Wissenschaftliches Kolloquium/Ilmenau Scientific Colloquium (IWK/ISC 2023)*. TU Ilmenau; doi:10.22032/ dbt.58908.
- Matthiesen, S. 2002 Ein Beitrag zur Basisdefinition des Elementmodells "Wirkflächenpaare & Leitstützstrukturen" zum Zusammenhang von Funktion und Gestalt technischer Systeme (A contribution to the basic definition of the element model "work surface pairs and contact and channel structures" in order to explain the interrelation between function and shape/gestalt). Dissertation (doctoral thesis), Universität Karlsruhe, IPEK Research Report vol. 6.
- Moll, C. L. & Reuleaux, F. 1854 Atlas zur Construktionslehre für den Maschinenbau, 2 Bde (Atlas for the Study of Design in Mechanical Engineering, 2 vols). Vieweg & Sohn.
- Mühlfriedel, W. & Hellmuth, E. 2004 Carl Zeiss in Jena 1945–1990. Böhlau.
- Müller, J. 1970 Programmbibliothek zur systematischen Heuristik für Naturwissenschaftler und Ingenieure (Program Library of the Systematic Heuristic for Scientists and Engineers). Technisch-wissenschaftliche Abhandlungen des ZIS (Technical-Scientific Treatises of ZIS), no. 69, Zentralinstitut für Schweißtechnik (ZIS, Central Institute of Welding Technology).
- Müller, J. 1990 Arbeitsmethoden der Technikwissenschaften Systematik, Heuristik, Kreativität (Work Methods of the Technical Sciences – Systematic, Heuristic, Creativity). Springer.
- Müller, J. 1994 Akzeptanzprobleme in der Industrie über Ursachen und Wege zu ihrer Überwindung (Acceptance problems in industry – On their causes and ways to overcome them). In Proceedings of the Ladenburg Diskurs 1992/1993, Psychologische Und pädagogische Fragen Beim Methodischen Konstruieren (Psychological and Pedagogical Questions in Methodical Design). (ed. G. Pahl), pp. 247–266. Verlag TÜV Rheinland.

- Müller, M. 2008 Reifegradbasierte Optimierung von Entwicklungsprozessen am besonderen Beispiel der produktionsbezogenen Produktabsicherung in der Automobilindustrie (Optimisation of development processes based on maturity – using the example of the production-oriented product validation in the automotive industry). Dissertation (doctoral thesis), Saarland University; doi:10.22028/D291-22430.
- Pahl, G. (ed.) 1994 Psychologische und pädagogische Fragen beim methodischen Konstruieren – Ergebnisse des Ladenburger Diskurses von Mai 1992 bis Oktober 1993 (Psychological and Pedagogical Questions in the Context of Design Methodology – Results of the Ladenburg Discourse between Mai 1992 and October 1993). Verlag TÜV Rheinland.
- Pahl, G. & Beitz, W. 1983/2006 Engineering Design. 1st ed. Springer, 1983; 3rd ed. Springer, 2006; all English editions translated and edited by K. Wallace & L. T. M. Blessing, https://doi.org/10.1007/978-1-84628-319-2.
- Pahl, G. & Beitz, W. 1977/2013 Konstruktionslehre (Engineering Design). 1st ed. Springer, 1977; 8th ed. (ed. J. Feldhusen, K.-H. Grote). Springer.
- Papalambros, P. 2015 With contributions of 28 additional design researchers (2015): Design science – Why, what and how? Inauguration editorial. *Design Science Journal* 1, E1; https://doi.org/10.1017/dsj.2015.1.
- **Pech, W.** 1988 Rechnerunterstützte Gestellkonstruktion unter Berücksichtigung der Dynamik (Computer-supported design of trestles under consideration of their dynamic behaviour). Dissertation (doctoral thesis), TH Ilmenau.
- Pohl, K., Hönninger, H., Achatz, R. & Broy, M. 2012 Model-Based Engineering of embedded systems – The SPES 2020 Methodology. Springer.
- Prescher, E. 1976 Der Übergang von der Funktion zur Struktur technischer Gebilde bei Verwendung eines funktionsorientierten Konstruktionsunterlagenspeichers (The transition from function to structure of technical systems using a function-oriented design document repository). Dissertation (doctoral thesis), TH Ilmenau.
- Redtenbacher, F. J. 1844 Theorie und Bau der Turbinen und Ventilatoren (Theory and Construction of Turbines and Fans). Friedrich Bassermann.
- Redtenbacher, F. J. 1846 Theorie und Bau der Wasserräder (Theory and Construction of Water Wheels). Friedrich Bassermann.
- Redtenbacher, F. J. 1855 Die Gesetze des Lokomotiv-Baues (The Laws of Locomotive Construction). Friedrich Bassermann.
- **Reeßing, M.** 2016 Softwarewerkzeuge für den phasen- und domänenübergreifenden Entwurf. Dissertation (doctoral thesis), Technische Universität Ilmenau, https://www.dbthueringen.de/receive/dbt_mods_0003321.
- Reeßing, M., Brix, T. & Döring, U. 2011 Providing design solution repositories in the field of mechanism theory. In DS 68–6, Proceedings of the 18th International Conference on Engineering Design (ICED '11) (Vol. 6), pp. 272–281. The Design Society, https:// www.designsociety.org/publication/30634/.
- Resch, J. 2016 Kontextorientierte Entwicklung und Absicherung von festen Verbindungen im Produktentstehungsprozess der Automobilindustrie (Context-oriented development and validation of fixed connections during the product creation process in the automotive industry). Dissertation (doctoral thesis), Technische Universität Ilmenau, https:// www.db-thueringen.de/receive/dbt_mods_00030154.
- **Reuleaux, F.** 1861 Der Construkteur. Ein Handbuch zum Gebrauch Beim Maschinen-Entwerfen (The Designer: A Handbook for Use when Designing Machinery). Vieweg & Sohn.
- Reuleaux, F. 1884 Einführung in die Geschichte der Erfindungen (Introduction to the History of Inventions). Springer.

- **Robens, G.** 2013 Ein Handlungssystem zur Skalierung der simulierten Vorbeifahrt mittels Mikrofonarray für eine effiziente Validierung in kleinen Halbfreifeldräumen im Fahrzeugentwicklungsprozess (An operation system for scaling the indoor pass-by measurement with a microphone array for an efficient validation in small semi-anechoic chambers in the vehicle development process). Dissertation (doctoral thesis), Karlsruhe Institute of Technology (KIT); doi:10.5445/IR/1000033895.
- Rodenacker, W. G. 1970/1991 *Methodisches Konstruieren*. 1st ed. Springer, 1970; 4th ed. Springer.
- Roth, K. 1982/1999 Konstruieren mit Konstruktionskatalogen (Designing with Design Catalogues). 1st ed. Springer, 1982; 3rd ed. (2 volumes). Springer.
- Scheler, M. 2020 Auswahl robuster Wirkprinzipien auf Basis einer Erweiterung des CPM/ PDD-Ansatzes (Selection of robust working principles based on an extension of the CPM/PDD approach). Dissertation (doctoral thesis), Technische Universität Ilmenau; doi:10.22032/dbt.45602.
- Schilling, T. 2008 Augmented reality in der Produktentstehung (Augmented reality in product creation). Dissertation (doctoral thesis), TU Ilmenau.
- Shah, J. J., Mäntylä, M. & Nau, D. S. 1994 Advances in feature based manufacturing. Elsevier.
- Siegel, A., Weber, C., Mahboob, A., Albers, A., Landes, D. & Behrendt, M. 2016 Virtual acoustic model for the simulation of passing vehicle noise. In *Proceedings of the ASME* 2016 International Design Engineering Technical Conferences and 36th Computers and Information in Engineering Conference (IDETC-CIE 2016) (Vol. 1B), DETC2016– 59872, V01BT02A055. ASME; doi:10.1115/DETC2016-59872.
- Siegel, A., Weber, C., Albers, A., Landes, D. & Behrendt, M. 2017a Simulation of acoustic product properties in virtual environments based on artificial neural networks (ANN). In DS 87–4, Proceedings of the 21st International Conference on Engineering Design (ICED '17) (Vol. 4), pp. 573–582. The Design Society, https://www.designsociety.org/ publication/39706/.
- Siegel, A., Weber, C., Albers, A., Landes, D. & Behrendt, M. 2017b Application of artificial neural networks for editing measured acoustical data for simulations in virtual environments. In: Proceedings of the 59th Ilmenauer Wissenschaftliches Kolloquium/Ilmenau Scientific Colloquium (IWK/ISC 2017). Technische Universität Ilmenau, https://www. db-thueringen.de/receive/dbt_mods_00033243.
- Simon, H. A. 1969 The Sciences of the Artificial. MIT Press.
- Sperlich, H. 1983 Das Gestalten im Konstruktionsprozess (Defining layout and embodiment in the design process). Dissertation B (habilitation), TH Ilmenau, accessible online at www.DMG-Lib.org, document ID 6599009.
- Spiller, F. 1998 Möglichkeiten der rechentechnischen Umsetzung von Erkenntnissen aus der Konstruktionssystematik unter Nutzung der Featuretechnologie (Potentials to implement findings of systematic design using feature technology). Dissertation (doctoral thesis), TU Ilmenau.
- Springer, J. P., Sladeczek, C., Scheffler, M., Hochstrate, J., Melchior, F. & Fröhlich, B. 2006 Combining wave field synthesis and multi-viewer stereo displays. In *Proceedings of* the IEEE Virtual Reality Conference (VR 2006), pp. 237–240. IEEE, doi:10.1109/ VR.2006.33.
- Stark, R. 1994 Entwicklung eines mathematischen Toleranzmodells zur Integration in (3D-) CAD-Systeme (Development of a mathematical tolerance model for the integration into (3D-) CAD-systems). Dissertation (doctoral thesis), Saarland University.
- Stark, R. & Weber, C. 1993 Integration von Toleranz- und Geometriebeschreibung in CAD (Integration of tolerance and geometry descriptions in CAD) VDI-Z 135 (7), 67–73.

- Steck, M., Husung, S. & Hassler, J. 2022 Determination and systematization of load situations for eBike drive units as basis for their design and optimization. In Proceedings of the 8th IFToMM D-A-CH Conference 2022, Duisburg-Essen Publications online (DuEPublico). University of Duisburg-Essen; doi:10.17185/duepublico/75445.
- Steinbach, M. 2005 Systematische Gestaltung von Product-Service Systems Integrierte Entwicklung von Product-Service Systems auf Basis der Lehre von Merkmalen und Eigenschaften (Systematic development of product-service systems – integrated development of product-service systems based on the concept of characteristics and properties). Dissertation (doctoral thesis), Saarland University, https://d-nb.info/978083989/04.
- Steinbach, M. & Theska, R. (eds.) 2015 60 Jahre Maschinen- und Gerätebau von der Fakultät für Feinmechanik und Optik an der Hochschule für Elektrotechnik zur Fakultät für Maschinenbau an der Technischen Universität Ilmenau (60 years of mechanical and precision engineering – from the Faculty/Department of Precision Engineering and Optics at the Institute of Technology for Electrical Engineering to the Faculty/Department of Mechanical Engineering at Technische Universität Ilmenau). In Jenaer Jahrbuch zur Technik- und Industriegeschichte (Jena Yearbook on the History of Technology and Industry) (Vol. 18). Vopelius.
- Steinwachs, H.-O. 1976 Praktische Konstruktionsmethode kurz und bündig Anleitung zum methodischen Konstruieren (Practical Design Method – Guide to Methodical Design). Vogel.
- Suh, N. P. 1990 The principles of design. Oxford University Press.
- Suh, N. P. 2001 Axiomatic Design. Oxford University Press.
- Thome, O. & Weber, C. 2001 Tolsys a tolerance support system based on vectorial tolerancing and feature technology. In *Proceedings of the 12th International Conference* on Design Tools and Methods in Industrial Engineering, Paper no. 007 (CD-ROM). Associazione Disegno di Macchine (ADM).
- Toh, C., Cagan, J., Fu, K., McAdams, D. A., McComb, C., Seering, W., Thurston, D. & Wood, K. 2022 DTM past, present, and future reflections on and by the design theory and methodology research community. In *Proceedings of the 34th International Conference on Design Theory and Methodology, Presented at the 2022 ASME International Design Engineering Technical Conferences and Computers and Information in Engineering Conference (IDETC-CIE 2022)*. American Society of Mechanical Engineers (ASME), Paper no. DETC2022–90003, V006T06A028; doi:10.1115/DETC2022-90003.
- Ullman, D. G. 2013 25 years of design theory and methodology. *Guest Editorial, Journal of Mechanical Design* 135 8, paper no. MD-13-1257; doi:10.1115/1.4024846.
- Ullman, D. G. 1992/2017 The mechanical design process. McGraw-Hill, 1st ed. 1992, 6th ed. 2017.
- Ulrich, K. T. & Eppinger, S. D. 1994/2011 Product design and development. McGraw-Hill, 1st ed. 1994; 5th ed. 2011.
- Vajna, S. 2020 Integrated design engineering interdisciplinary and holistic product development. Springer Nature Switzerland AG; doi:10.1007/978-3-030-19357-7.
- VDI. 1964 Engpass Konstruktion (Bottleneck Engineering Design). Verein Deutscher Ingenieure (VDI), VDI Information (Vol. 1, Issue 9).
- VDI. 1977 VDI-Guideline 2222:1977, Konstruktionsmethodik Konzipieren technischer Produkte (Design Engineering Methodics – Conceptioning of Industrial Products). Verein Deutscher Ingenieure (VDI).
- **VDI**. 1987 VDI-Guideline 2221:1987, Systematic approach to the design of technical systems and products (English version of VDI, 1986). Verein Deutscher Ingenieure (VDI)

- VDI. 1986/1993 VDI-Guideline 2221:1986/1993, Methodik zum Entwickeln und Konstruieren technischer Systeme und Produkte (Systematic approach to the development and design of technical systems and products). Verein Deutscher Ingenieure (VDI), 1st ed. 1986; updated version 1993.
- **VDI**. 2004 VDI-Guideline 2206:2004, Entwicklungsmethodik für mechatronische Systeme/ Design methodology for mechatronic systems. Verein Deutscher Ingenieure (VDI).
- VDI. 2019 VDI-Guideline 2221:2019, Entwicklung technischer Produkte und Systeme/Design of technical products and systems; Blatt/vol. 1: Modell der Produktentwicklung/Model of Product Design; Blatt/vol. 2: Gestaltung individueller Produktentwicklungsprozesse/ Configuration of Individual Product Design Processes. Verein Deutscher Ingenieure (VDI).
- Wallace, P. J. 1952 The technique of design. Pitman.
- Wallace, K. M. 2011 Transferring design methods into practice. In *The Future of Design Methodology* (ed. H. Birkhofer), pp. 239–248. Springer.
- Wallace, K. M. & Blessing, L. T. M. 1999 Visions for design research. In Critical enthusiasm – Contributions to design science; festschrift for Mogens M. Andreasen, pp. 193–199. Danish Technical University.
- Wallace, K. M. & Blessing, L. T. M. 2000 An English perspective on the German contribution to engineering design. *Research in Engineering Design* 12 (1), 2–7.
- Walsh, H., Dong, A., Tumer, I. & Brat, G. 2023 Detecting and characterising patterns of failure in complex engineered systems – An ontology development and clustering approach. In DS 123, Proceedings of the 24th International Conference on Engineering Design (ICED '23), pp. 1425–1434. Cambridge University Press; doi:10.1017/ pds.2023.143.
- Wanke, S. 2010 Neue Konzepte zur Verwaltung und Bereitstellung von Lösungen im Produktentwicklungsprozess – CPM/PDD-Lösungsmuster als Grundlage eines verhaltensbeschreibenden Lösungskataloges (New concepts for the administration and deployment of solutions in the product development process – CPM/PDD solution patterns as the base of a solution catalogue describing behaviour). Dissertation (doctoral thesis), Saarland University; doi:10.22028/D291-22645.
- Watty, R., Brix, T., Hirte, U. & Husung, S. 2023 Building agile product design competences in student projects. In Proceedings of the 60th Ilmenauer Wissenschaftliches Kolloquium/ Ilmenau Scientific Colloquium (IWK/ISC 2023). TU Ilmenau; doi:10.22032/dbt.58911.
- Weber, C. 1983 Systematik der hydrostatischen und der Riemen-Stellkoppelgetriebe nach Kriterien des methodischen Konstruierens (Systematic of hydrostatically and belt-coupled power-split variable transmissions according to criteria of methodical design). Dissertation (doctoral thesis), Ruhr-Universität Bochum.
- Weber, C. 1986 Ein Beitrag zur integralen Betrachtungsweise von methodischem Konstruieren und Maschinenelementen (A contribution to an integral approach to methodical design and machine elements). In WDK 14, Methodisches Konstruieren der Maschinenelemente (Methodical Design of Machine Elements) (ed. V. Hubka), pp. 78–102. Heurista.
- Weber, C. 1991 Ableitung von Rechenmodellen f
 ür mechanische Systeme aus Funktionsstrukturen und Gleichungen physikalischer Effekte. (Derivation of mathematical models of mechanical systems from function structures and physical effects). In WDK 20, Proceedings of the 8th International Conference on Engineering Design (ICED '91) (Vol. 2), pp. 873–884. Heurista.
- Weber, C. 1996 What do we call a "feature" and what is its use? Results of FEMEX Working Group I "Feature definition and classification". In *Proceedings of the*

International Symposium on the Tools and Methods for Concurrent Engineering (TMCE 96), pp. 377–385. Technical University of Budapest.

- Weber, C. 2005a Simulationsmodelle f
 ür Maschinenelemente als Komponenten mechatronischer Systeme (Simulation models of machine elements as components of mechatronic systems). In Proceedings of the 50th Internationales Wissenschaftliches Kolloquium/International Scientific Colloquium Ilmenau (IWK/ISC 2005), pp. 605–606. TU Ilmenau (executive summary), full paper no. 14_0_2 on CD-ROM, https://www.dbthueringen.de/receive/dbt_mods_00018003.
- Weber, C. 2005b CPM/PDD an extended theoretical approach to modelling products and product development processes. In Proceedings of the 2nd German-Israeli Symposium on Advances in Methods and Systems for Development of Products and Processes, pp. 159–179. Fraunhofer-IRB.
- Weber, C. 2007 Looking at "DFX" and "product maturity" from the perspective of a new approach to modelling products and product development processes. In *Proceedings of the 17th CIRP Design Conference, "The Future of Product Development"* (ed. F.-L. Krause), pp. 85–104. Springer.
- Weber, C. 2008 How to derive application-specific design methodologies? In DS 48, Proceedings of the 10th International Design Conference (DESIGN 2008) (Vol. 1), pp. 69–80. Faculty of Mechanical Engineering and Naval Architecture, University of Zagreb, https://www.designsociety.org/publication/26774/.
- Weber, C. 2011 Design theory and methodology Contributions to the computer support of product development/design processes. In *The Future of Design Methodology* (ed. H. Birkhofer), pp. 91–104. Springer.
- Weber, C. 2014 Modelling products and product development based on characteristics and properties. In An Anthology of Theories and Models of Design – Philosophy, Approaches and Empirical Explorations, Chapter 16 (ed. A. Chakrabarti & L. T. M. Blessing), pp. 327–352. Springer.
- Weber, C. & Birkhofer, H. 2007 Today's requirements on engineering design science. In DS 42, Proceedings of the 16th International Conference on Engineering Design (ICED '07), pp. 785–786. The Design Society (executive summary), full paper no. DS42_P_511, https://www.designsociety.org/publication/25721/.
- Weber, C. & Husung, S. 2011 Virtualisation of product development/design seen from design theory and methodology. In DS 68–2, Proceedings of the 18th International Conference on Engineering Design (ICED '11) (Vol. 2), pp. 226–235. The Design Society, https://www.designsociety.org/publication/30473/.
- Weber, C. & Husung, S. 2016 Solution patterns their role in innovation, practice and education. In DS 84, Proceedings of the 14th International Design Conference (DESIGN 2016) (Vol. 1), pp. 99–108. Faculty of Mechanical Engineering and Naval Architecture, University of Zagreb, and the Design Society, https://www.designsociety.org/publica tion/38819/.
- Weber, C. & Werner, H. 2000 Klassifizierung von CAx-Werkzeugen für die Produktentwicklung auf der Basis eines neuartigen Produkt- und Prozeßmodells (Classification of CAx-tools for product development based on a novel product and process model). In *Proceedings of the 11th Symposium Design for X (DfX 2000)*, pp. 126–143. Friedrich-Alexander-Universität Erlangen-Nürnberg, https://www.designsociety.org/publica tion/27539/.
- Wögerbauer, H. 1943 Die Technik des Konstruierens (The Technique of Designing). Oldenbourg.

- Zerwas, T., Jacobs, G., Kowalski, J., Husung, S., Gerhard, D., Rumpe, B., Zeman, K., Vafaei, S., König, F. & Höpfner, G. 2022 Model signatures for design and usage of simulation-capable model networks in MBSE. *Systems* 10 (6), 199; doi:10.3390/systems10060199.
- **Zwicky, F.** 1948 *The Morphological Method of Analysis and Construction*, pp. 461–470. Courant Anniversary Volume, Intersciences Publishers.
- **Zwicky, F.** 1969 *Discovery, Invention, Research Through the Morphological Approach.* MacMillan.