# Invasive Plant Science and Management

cambridge.org/inp

# **Research and Education**

**Cite this article:** Link AF, Turnblacer T, Snyder CK, Daugherty SE, Utz RM (2018) Low Recruitment of Native Trees in a Deciduous Forest Associated with Japanese Barberry (*Berberis thunbergii*) Invasion. Invasive Plant Sci Manag 11:20–26. doi: 10.1017/inp.2018.1

Received: 1 November 2017 Accepted: 2 January 2018

Associate Editor: Songlin Fei, Purdue University

Key words: Eastern deciduous forest; seedlings

#### Author for correspondence:

Arthur F. Link III, Falk School of Sustainability, Chatham University, 6035 Ridge Road, Gibsonia, PA 15044. (Email: arthur.link6@gmail.com)

© Weed Science Society of America, 2018.



# Low Recruitment of Native Trees in a Deciduous Forest Associated with Japanese Barberry (*Berberis thunbergii*) Invasion

Arthur F. Link III<sup>1</sup>, Trey Turnblacer<sup>2</sup>, Cierra K. Snyder<sup>2</sup>, Sarah E. Daugherty<sup>2</sup> and Ryan M. Utz<sup>3</sup>

<sup>1</sup>Graduate Student, Falk School of Sustainability, Chatham University, Gibsonia, PA, USA, <sup>2</sup>Undergraduate Student, Falk School of Sustainability, Chatham University, Gibsonia, PA, USA and <sup>3</sup>Assistant Professor, Falk School of Sustainability, Chatham University, Gibsonia, PA, USA

# Abstract

Invasive plants may dramatically impact forest ecosystems by establishing dense populations and suppressing the recruitment of native tree species. One invasive shrub currently spreading throughout eastern deciduous forests of North America, Japanese barberry (Berberis thunbergii DC), may be limiting tree recruitment in stands where it invades. Once established, B. thunbergii becomes densely populated within forest understories and suppresses native plants by competing for limited resources, altering soil conditions, and changing the understory microclimate. To quantify native seedling inhibition caused by B. thunbergii invasion, we conducted an observational study on seedling abundance within forest plots that were either invaded or not invaded by B. thunbergii and used survey data to generate Bayesian models of native seedling densities along gradients of increasing B. thunbergii stem counts and aboveground plant dry mass. Model outputs predicted that *B. thunbergii*-invaded plots had 82% lower seedling densities compared with uninvaded plots. Native tree seedling densities were very low even in areas with moderate B. thunbergii density, suggesting that reduced tree seedling densities are observed even at low densities of invasion. Our findings indicate that forests invaded with B. thunbergii harbor substantially lower densities of native tree seedlings, with potentially significant long-term consequences for forest ecological integrity, biodiversity, and ecosystem services.

# Introduction

The spread of invasive plant species represents an urgent problem for forested ecosystems (Aronson and Handel 2011; Iannone et al. 2015; Strayer et al. 2006). Invasive species outcompete native plants via traits such as very rapid growth rates, compensatory responses to herbivory, and shade tolerance, which allows them to become dominant in the understory (Elgar et al. 2014; Graebner et al. 2012; Van Kleunen et al. 2010). Native tree seedling survival and growth may be impacted by nonnative plant invasions under such conditions (Malik and Bhatt 2016). Although observational studies of tree seedling recruitment have demonstrated detrimental effects, the majority of studies have not employed predictive modeling (Stricker et al. 2015). Precisely quantifying how plant invasions affect tree recruitment will likely be necessary to determine the ecological effects that invasions introduce to forest ecosystems.

The diversity and productivity of eastern North American forests are changing drastically as a result of invasive species (Dobson and Blossey 2015; Stinson et al. 2006). One of the most ubiquitous, exotic, invasive species in the region, Japanese barberry (Berberis thunbergii DC), has spread throughout much of temperate eastern North America (Ehrenfeld 1997, 1999) and has become naturalized in more than 6 Canadian provinces and 32 U.S. states (USDA, NRCS 2017). Due to its popularity as an ornamental, effective seed dispersal, and ability to reproduce through layering, B. thunbergii has established dense understory stands in forested ecosystems throughout a large geographical area (Brand et al. 2012; Manning 1913; Silander and Klepeis 1999). Berberis thunbergii can flourish in various soil and light conditions (Kourtev et al. 1998), can invade undisturbed forest understories (Harrington et al. 2003), and is unpalatable to dominant herbivores such as white-tailed deer [Odocoileus virginianus (Zimmermann)] (Ehrenfeld 1997). Once established, B. thunbergii may impact ecosystem structure by altering soil pH and microbial activity, decreasing nitrogen availability, and creating a more humid and warmer microclimate during winter and cooler conditions during summer (Kourtev et al. 2003; Williams and Ward 2010). Although the species remains relatively understudied compared with other invasive species (Ward et al. 2013), such attributes create the potential to limit forest regeneration (Harrington et al. 2003).

#### **Management Implications**

Myriad factors alter composition of eastern deciduous forests in North America, especially nonnative plant species that may suppress growth and germination in native species. An invasive shrub that may be associated with lower native tree seedling densities is Japanese barberry (Berberis thunbergii DC), which spreads easily in forest understories and has been shown to alter soil chemical and microbiological traits. To date, studies have only suggested that B. thunbergii has been related to limited forest regeneration, and the effects of invasion on native plants remain understudied compared with most other invasive plants in the region. We surveyed native tree seedling densities in forest understory plots located inside and outside of B. thunbergii patches in a suburban forest of Pennsylvania, USA, and generated coefficients for models that estimate tree seedling density along gradients of B. thunbergii invasion. Dramatic reductions in native seedling densities were observed in this study, even at early stages of invasion. The models presented in this study can be used by field practitioners to predict impacts of B. thunbergii on seedling densities at larger spatial scales. Our findings suggest that effective management of this species must be performed at the earliest stages of invasion to prevent severe effects on native tree seedling recruitment and that forests invaded by B. thunbergii may face dramatic structural changes in the near future due to recruitment failure. Consequently, the significant effects we detected imply that limitations on selling, propagating, or trading B. thunbergii are highly warranted.

Although B. thunbergii affects forest understory plants (Nuzzo et al. 2009; Ward et al. 2009, 2013), standard measurements for predicting native tree recruitment in invaded plots have yet to be developed. To address the need to evaluate the limitation of forest regeneration caused by B. thunbergii (Ward et al. 2013), we conducted an observational study on native tree seedlings within forest plots in Allegheny County, PA, that were either invaded by B. thunbergii or uninvaded. Bayesian model frameworks were used to predict the effect of invasion on native seedlings to provide robust parameters that allow forecasting of tree recruitment in invaded forests. We generated parameters to predict native seedling densities along gradients of B. thunbergii invasion intensity by treating B. thunbergii presence as a dichotomous categorical variable and along gradients of B. thunbergii invasion intensity. Models were generated using plot type (uninvaded and B. thunbergii invaded) and the degree of invasion as quantified by B. thunbergii stem count and dry mass as independent variables. Prior research suggested that native tree seedling densities would be depressed in invaded plots (Ward et al. 2013). Our goal, however, was to rigorously quantify such effects for use in land management and restoration applications.

#### **Materials and Methods**

#### Site Selection

Our study was within two temperate deciduous forest tracts located in southwestern Pennsylvania, USA: the Eden Hall Campus of Chatham University (40.6638°N, 79.9559°W) and Irwin Run Conservation Area (40.6242°N, 80.0053°W). Both forests were within close proximity to mixed-use residential zones

in the suburban Pittsburgh metropolitan area and were spaced about 6 km apart. The 157-ha Eden Hall site consisted of secondary growth deciduous forest within a mosaic of agricultural land, coniferous forest, and light urban land cover, and the 29.5ha Irwin Run site was entirely forested with deciduous species. Soils at the two sites were reported to be similar: Hazleton (Typic Dystrudepts), Clymer (Typic Hapludults), and Wharton (Aquic Hapludults) silt loams with all slopes varying between 3% and 15%. These soils have high rock content (0% and 20% fragments) and increased acidity (pH 4 to 5; Andrasko 2011; Soil Survey Staff, USDA, NRCS 2017). The region experienced humid temperate domain with a mean annual precipitation of 88 cm.

The forest composition at both sites reflects the land-use history of the region. Tree assemblages in the study sites originally consisted mainly of eastern hemlock (*Tsuga canadensis* L.), eastern white pine (*Pinus strobus* L.), and American chestnut [*Castanea dentata* (Marsh.) Borkh.] before European colonization. However, widespread logging and land clearance for agriculture occurred across the region and at both sites. By the start of the 19th century, most land cover in the study region was agricultural, and farm abandonment began by the mid-20th century (Brown et al. 2005; Waisanen and Bliss 2002). The current, secondary growth forests are dominated by 50- to 100-year-old oak (*Quercus* spp.), black cherry (*Prunus serotina* Ehrh.), sassafras [*Sassafras albidum* (Nutt.) Nees.], and red maple (*Acer rubrum* L.). Mean canopy cover at both sites is consistently high, with a mean of  $84.9 \pm 1.5\%$  ( $\pm 1$  SE; C Snyder, unpublished data).

The surveys were conducted as part of two other related efforts involving the effects of B. thunbergii on ground-dwelling arthropods and mycorrhizal fungi. Although the two efforts involved differing approaches to site selection, vegetation survey methodology for both projects was consistent and concurrently conducted. Contiguous B. thunbergii understory patches with aerial cover estimated to exceed 90%, were mapped by walking the invasion perimeter with a GPS unit georeferencing contiguous invaded patches (Williams and Ward 2010). Two methods were used to randomly select seedling survey site locations inside and outside B. thunbergii-invaded patches (Figure 1). First, we spaced 28 bordered sites at approximately 15-m increments along B. thunbergii-invaded patches, unless the perimeter abutted land cover other than mature deciduous forest, such as conifer stands. Such sites consisted of pairs, with one placed 10-m within and the other 10-m outside the B. thunbergii patches, and were chosen regardless of the overstory species composition. Second, we used GIS to create a grid of 400 by 1 m<sup>2</sup> plots throughout the forest tracts and randomly selected 14 plots within and outside the B. thunbergii patches. At these locations (termed "interior sites"), we randomly selected three A. rubrum or Quercus spp. individuals with a diameter at breast height (DBH) between 5 and 15 cm to serve as the center point of survey sites and ensured that these sites were immediately adjacent to a source of native tree propagules. We established B. thunbergii survey sites 3 m from the base of each randomly selected tree. Consequently, our plots reflected randomly selected locations at the dynamic edge of the B. thunbergii invasion (bordered sites; n = 28 control and 28 invaded sites) and well within or outside the B. thunbergii invasion (interior sites; n = 42 control and 42 invaded sites).

## Field Measurements

We recorded the abundance of native tree seedlings and *B. thunbergii* at each plot location in July 2016. At sites along

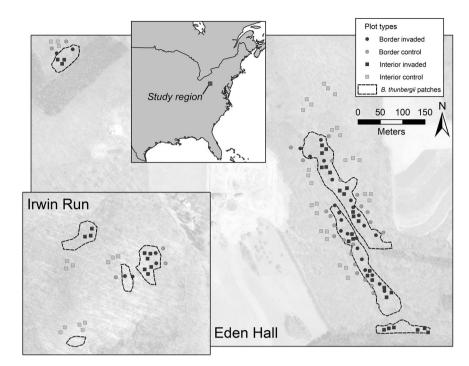


Figure 1. Map of the two study areas and plot locations. Border plots consisted of control and invaded plots 10 m within or outside of contiguous *Berberis thunbergii* patches. Interior plots were well within or outside *B. thunbergii* patches.

the *B. thunbergii* border,  $4\text{-m}^2$  surveys were conducted within a square grid, while at sites well within or outside the border,  $2\text{-m}^2$  surveys were conducted. Plot sizes were adjusted to account for the disparity in sample sizes for each plot type, and we later standardized these measurements by converting counts into area densities ( $n \text{ m}^{-2}$ ). Within each plot, we recorded the abundance of *A. rubrum*, *Quercus* spp., and seedlings of Lauraceae (either *S. albidum* or spicebush [*Lindera benzoin* L.]) under 2.5-cm DBH. The three species groups reflected the majority (>99%) of all species of native woody plants encountered during our surveys. We also recorded the abundance of *B. thunbergii* at each plot by counting stems and recording stem diameter with calipers at 5 cm aboveground. The latter measurement was recorded to estimate *B. thunbergii* dry mass per unit area.

## Statistical Analyses

To establish a *B. thunbergii* stem diameter to dry mass relationship, 45 stems with a minimum of 10-cm length and a range of widths were collected and returned to the lab for analysis. Diameters of these stems ranged from 1 to 25 mm. Each stem and foliage was dried at 50 C for 40 h. A simple regression model that predicted aboveground dry mass from stem width was fit to the data, with *B. thunbergii* dry mass predicted by Equation 1:

$$DM = e^{-2.02 + 1.65 \ln(d)}$$
[1]

where DM is plant dry mass (g) and *d* represents the stem diameter (mm) at 5 cm aboveground as determined via least-squares regression [F(1, 42) = 667.8, P < 0.0001; Figure 2]. Although small, isolated patches of *B. thunbergii* were occasionally recorded in plots designated as control, overall stem counts and dry mass differed between plots categorized as control and invaded by one to two orders of magnitude and were significantly different as detected by a Wilcoxon rank-sum test (control: W = 2.5, P < 0.0001; invaded: W = 3, P < 0.0001). Native seedling abundance between control and treatment plots and along gradients of *B. thunbergii* invasion intensity was predicted using Bayesian regression models. We generated models that combined all recorded seedling species (*A. rubrum*, *Quercus* spp., and Lauraceae spp.) as a dependent variable in addition to species-specific models, with the exception of *Quercus* spp., which were too rare in treatment plots to allow modeling. The dependent variable for all models was seedling density ( $n m^{-2}$ ), and the independent variable terms in separate models

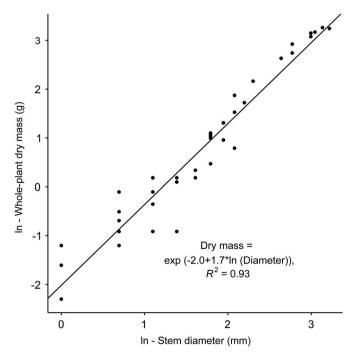


Figure 2. Berberis thunbergii aboveground dry mass as predicted by stem diameter.

included plot type (control and invaded), B. thunbergii stem count, and B. thunbergii dry mass. After a preliminary view of the data, models of seedling densities (s) relating to *B. thunbergii* stem count and plant dry mass (*bt*) were fit to a negative-exponential equation ( $s = a^*e^{(-b^*bt)}$ ), while plot type was modeled as a simple linear equation  $(s = a^{*}bt + b)$ . Prior coefficients were assumed to be normal in all models, but the posterior simulated coefficients were determined to be either negativeexponential or normal (Table 1). The data were not log transformed, because much of the data would be lost due to plots where zero seedlings were recorded (Terwei et al. 2013). Each model was developed using 9,000 Monte Carlo iterations, and convergence diagnostic plots produced were examined for all models to assess fit. We considered posterior values for slopes and intercepts to be significantly different if 97.5% credible intervals did not overlap with zero. Our data were applied to generate prior estimates for regression parameters, because we were unable to find precedent data that quantified B. thunbergii effects on native seedling abundance.

All statistical analyses were conducted in R v. 1.0.136. Bayesian analyses were produced by the program JAGS (Just Another Gibbs Sampler) v. 4.2.0 through the R package 'rjags' v. 4-6 (Plummer 2016).

# **Results and Discussion**

Tree seedling densities were substantially lower in invaded plots compared with uninvaded plots, regardless of species (Table 1). Model outputs predicted plots with *B. thunbergii* to have approximately 82% lower seedling densities compared with

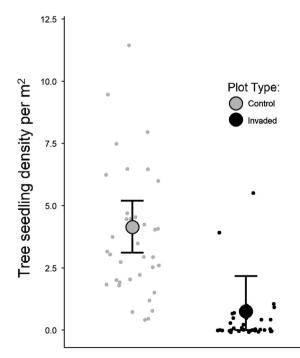
Table 1. Bayesian model coefficients, standard deviations (SD), and credible intervals (2.5% and 97.5%).

| Model and species         | Coefficients | Mean   | SD    | 2.5%   | 97.5%  |
|---------------------------|--------------|--------|-------|--------|--------|
| Density for all seedlings |              |        |       |        |        |
| Plot type <sup>a</sup>    | а            | 4.145  | 0.525 | 3.107  | 5.196  |
|                           | b            | -3.392 | 0.735 | -4.870 | -1.976 |
| Stem count                | а            | 4.730  | 0.619 | 3.534  | 5.970  |
|                           | b            | 0.627  | 0.860 | 0.149  | 2.404  |
| Plant dry mass            | а            | 4.669  | 0.629 | 3.438  | 5.952  |
|                           | b            | 1.133  | 2.615 | 0.011  | 9.933  |
| Acer density              |              |        |       |        |        |
| Stem count                | а            | 3.327  | 0.673 | 2.013  | 4.684  |
|                           | b            | 1.975  | 3.036 | 0.008  | 11.958 |
| Plant dry mass            | а            | 3.269  | 0.720 | 1.882  | 4.672  |
|                           | b            | 4.777  | 4.719 | 0.002  | 14.316 |
| Lauraceae density         |              |        |       |        |        |
| Stem count                | а            | 1.220  | 0.143 | 0.952  | 1.517  |
|                           | b            | 0.027  | 0.083 | 0.000  | 0.243  |
| Plant dry mass            | а            | 1.288  | 0.185 | 0.948  | 1.673  |
|                           | b            | 0.128  | 0.288 | 0.000  | 0.821  |

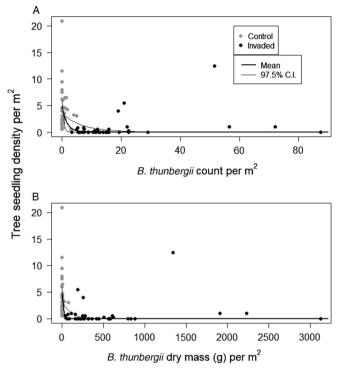
<sup>a</sup>Plot type models are linear, while all others represent a negative-exponential fit.

control plots (Table 1; Figure 3). Densities decreased exponentially along gradients of increasing *B. thunbergii* dry mass and stem count (Table 1; Figure 4). The negative effects of invasion appeared to be expressed even in plots in the initial stages of *B. thunbergii* invasion. Related work has demonstrated linear declines in native plant abundance along gradients of invasive species cover (Kuebbing et al. 2013; Levine 2000; Stohlgren et al. 1999). Considering the substantial loss of tree seedlings and significant changes to soil conditions that accompany invasion (Elgersma and Ehrenfeld 2011; Rusterholz et al. 2017; Silander and Klepeis 1999), *B. thunbergii* appears to be acutely detrimental to native tree recruitment. The geographic extent of *B. thunbergii* invasion suggests that the profound decline in seedling density we detected has the potential to impact forest regeneration in eastern North America at a large spatial scale (Ehrenfeld 1997).

The severity of impact on native regeneration expressed by B. thunbergii in our observations suggests that this species represents a particularly noxious invader. Many studies investigating the impacts of invasive plant species on native flora have not detected negative effects, and if an impact was detected, the evidence was often inconclusive with respect to the mechanisms that allow the invasive to affect native biota (Gaertner et al. 2009; Gurevitch and Padilla 2004). A global meta-analysis on how invasive plants interact with native plant communities revealed that fewer than 50% of all studied species impacted the native flora (Vilà et al. 2011). Invasion severity and impacts are often influenced by local or regional attributes, such as the history of disturbance, the ecosystem's ability to resist the spread of exotic species, and/or the invasive characteristics of the species under consideration (Hejda et al. 2009; Kueffer et al. 2007; Pyšek et al. 2012). Consequently, the severe effects we detected were likely influenced by the legacy of land-use history in our study region, particularly forests that had past agricultural use and the spread of urban land (Lundgren et al. 2004; Mosher et al. 2009; Wang et al. 2016). Although B. thunbergii



**Figure 3.** Comparison of observed tree seedling densities in control and invaded plots. Smaller points show seedling densities within each plot type, while the bigger points and error bars represent Bayesian estimated mean seedling densities and  $\pm 97.5\%$  credible intervals.



**Figure 4.** Observed tree seedling densities as a function of *Berberis thunbergii* (A) stem density and (B) predicted dry mass density within plots. Bayesian model parameters and ±97.5% credible intervals are overlaid on the data.

invasion is most likely to occur in disturbed areas similar to the suburban setting where our study was conducted, invasion can be prominent in native biodiversity hot spots and relatively intact nature preserves (Ehrenfeld 1997; Levine 2000; Stohlgren et al. 1999). Consequently, the need to determine whether the spread of *B. thunbergii* communities posits a similar degree of threat to established forests is urgently needed.

Additionally, the legacy of environmental stressors in the region and related changes to trophic structure in the study forests could interact with B. thunbergii invasion to limit tree recruitment. Less than 1% of all deciduous forests in eastern North America exist in an undisturbed state and have been altered by widespread clearance for agriculture, clear-cut forestry, and land-use changes related to urbanization (Munn 2002; Thompson et al. 2013). Other invasive species, such as garlic mustard [Alliaria petiolata (M. Bieb.) Cavara & Grande] (Meekins and McCarthy 1999), Amur honeysuckle [Lonicera maackii (Rupr.) Herder] (Hartman and McCarthy 2004), and Norway maple (Acer platanoides L.) (Martin et al. 2009), impact native understory diversity and structure in the region as well, and many of these species are present in our study locations, though in lower abundance than B. thunbergii. Native seedling densities may also be reduced due to chronic grazing by O. virginianus (McGarvey et al. 2013), which may be overpopulated in the study area due to the absence of top predators. Under normal circumstances, O. virginianus does not browse B. thunbergii due to its armed stems, and O. virginianus may avoid understories where the shrub grows in thick, recalcitrant stands. However, B. thunbergii stands may promote seed predation by providing cover for other herbivores such as worms, mice, and chipmunks (Haves and Holzmueller 2012; Royo and Carson 2006).

Our results should be applied with consideration of the study limitations, yet we believe our model parameters represent a reasonable estimate of how *B. thunbergii* may be affecting tree recruitment in the region. The area of the study was limited to suburban forests located in a region of western Pennsylvania. Results may differ in areas with different habitats, species composition, and disturbance history, as *B. thunbergii* appears to spread with greater ease in forests with a legacy of land-use disturbance (DeGasperis and Motzkin 2007). Despite the limited spatial scale, our study sites shared similar land histories and species composition, which allowed us to control for potential confounding factors. One location-specific factor that could have affected seedling densities is herbivory. The four seedling species groups we quantified represent a small fraction of tree diversity in the region, and other species may exhibit different patterns when confronted by B. thunbergii invasion. The species that generated our models accounted for >90% of the woody species we encountered during our surveys. Additionally, the tree species that contributed the most data to our models, A. rubrum, represents one of the most resilient and abundant trees in disturbed forests in northeastern North America (Belden and Pallardy 2009; Drury and Runkle 2006). Consequently, finding that even this species appears unable to successfully recruit in B. thunbergii-invaded habitat suggests that recruitment of any tree species will likely be severely compromised by the invasion. The tolerant nature of A. rubrum and herbivore avoidance created by B. thunbergii show that our model parameters represent conservative estimates of how the invasion affects native tree seedling densities.

Although the means by which B. thunbergii suppresses native tree recruitment remains unclear, the implications of our findings for forest management are substantial. Invasive species have been documented to suppress tree sapling recruitment by outcompeting other plants for resources such as nutrients, light, water, and space in multiple forested settings. Further research is needed to identify the specific mechanisms that allow B. thunbergii to impact native seedling recruitment with the unusual severity detected in our results. The dramatic reduction in native tree seedling densities we observed support implementing management practices to control the spread of B. thunbergii, even if the effect is less severe elsewhere. Canada and several U.S. states, including Massachusetts, have banned commercial sales of *B. thunbergii* as an ornamental plant in an effort to control and reduce the spread of invasion. Considering the implications for forests inherent in our study, prohibiting the sale of *B. thunbergii* throughout North America seems a reasonable practice to minimize the significant risks the spread of this species may represent to forests.

Acknowledgments. The authors thank the Fine Foundation, the Falk Foundation, and Chatham University for material and personnel support for this research. The Allegheny Land Trust generously provided access to their reserve at Irwin Run. Alison Molnar, Catherine Giles, and Valerie Skinner contributed valuable field assistance. No conflicts of interest have been declared.

## References

- Andrasko RR II (2011) Summary of soil and hydrogeological investigations supporting a program for soil infiltration of treated sewage effluent at Chatham University Eden Hall Campus Richland Township, Allegheny County, Pennsylvania. Civil and Environmental Consultants, Inc. Project: 092–033.0002
- Aronson MFJ, Handel SN (2011) Deer and invasive plant species suppress forest herbaceous communities and canopy tree regeneration. Nat Area J 31:400–407

- Belden AC, Pallardy SG (2009) Successional trends and apparent Acer saccharum regeneration failure in an oak-hickory forest in central Missouri, USA. Plant Ecol 204:305–322
- Brand MH, Lehrer JM, Lubell JD (2012) Fecundity of Japanese barberry (*Berberis thunbergii*) cultivars and their ability to invade a deciduous woodland. Invasive Plant Sci Manag 5:464–476
- Brown DG, Johnson KM, Loveland TR, Theobald DM (2005) Rural land-use trends in the conterminous United States, 1950–2000. Ecol Appl 15:1851–1863
- DeGasperis BG, Motzkin G (2007) Windows of opportunity: historical and ecological controls on *Berberis thunbergii* invasions. Ecology 88: 3115–3125
- Dobson A, Blossey B (2015) Earthworm invasion, white-tailed deer and seedling establishment in deciduous forests of north-eastern North America. J Ecol 103:153–164
- Drury SA, Runkle JR (2006) Forest vegetation change in southeast Ohio: do older forests serve as useful models for predicting the successional trajectory of future forests? For Ecol Manag 223:200–210
- Ehrenfeld JG (1997) Invasion of deciduous forest preserves in the New York metropolitan region by Japanese barberry (*Berberis thunbergii* DC.). J Torrey Bot Soc 124:210–215
- Ehrenfeld JG (1999) Structure and dynamics of populations of Japanese barberry (*Berberis thunbergii* DC.) in deciduous forests of New Jersey. Biol Invasions 1:203–213
- Elgar AT, Freebody K, Pohlman CL, Shoo LP, Catterall CP (2014) Overcoming barriers to seedling regeneration during forest restoration on tropical pasture land and the potential value of woody weeds. Front Plant Sci 5:1-10
- Elgersma KJ, Ehrenfeld JG (2011) Linear and non-linear impacts of a nonnative plant invasion on soil microbial community structure and function. Biol Invasions 13:757–768
- Gaertner M, Den Breeyen A, Hui C, Richardson DM (2009) Impacts of alien plant invasions on species richness in Mediterranean-type ecosystems: a meta-analysis. Progr Phys Geogr 33:319–338
- Graebner RC, Callaway RM, Montesinos D (2012) Invasive species grows faster, competes better, and shows greater evolution toward increased seed size and growth than exotic non-invasive congeners. Plant Ecol 213:545–553
- Gurevitch J, Padilla D (2004) Are invasive species a major cause of extinctions? Trends Ecol Evol 19:470-474
- Harrington RA, Kujawski R, Ryan HDP (2003) Invasive plants and the green industry. J Arboric 29:42–48
- Hartman KM, McCarthy BC (2004) Restoration of a forest understory after the removal of an invasive shrub, Amur honeysuckle (*Lonicera maackii*). Restor Ecol 12:154–165
- Hayes SJ, Holzmueller EJ (2012) Relationship between invasive plant species and forest fauna in eastern North America. Forests 3:840–852
- Hejda M, Pyšek P, Jarošík V (2009) Impact of invasive plants on the species richness, diversity and composition of invaded communities. J Ecol 97: 393–403
- Iannone BV, Heneghan L, Rijal D, Wise DH (2015) Below-ground causes and consequences of woodland shrub invasions: a novel paired-point framework reveals new insights. J Appl Ecol 52:78–88
- Kourtev PS, Ehrenfeld JG, Häggblom M (2003) Experimental analysis of the effect of exotic and native plant species on the structure and function of soil microbial communities. Soil Biol Biochem 35:895–905
- Kourtev PS, Ehrenfeld JG, Huang WZ (1998) Effects of exotic plant species on soil properties in hardwood forests of New Jersey. Water Air Soil Pollut 105:493–501
- Kuebbing S, Rodriguez-Cabal MA, Fowler D, Breza L, Schweitzer JA, Bailey JK (2013) Resource availability and plant diversity explain patterns of invasion of an exotic grass. J Plant Ecol 6:141–149
- Kueffer C, Schumacher E, Fleischmann K, Edwards PJ, Dietz H (2007) Strong below-ground competition shapes tree regeneration in invasive *Cinnamomum verum* forests. J Ecol 95:273–282
- Levine JM (2000) Species diversity and biological invasions: relating local process to community pattern. Science 288:852–854
- Lundgren MR, Small CJ, Dreyer GD (2004) Influence of land use and site characteristics on invasive plant abundance in the Quinebaug Highlands of southern New England. Northeast Nat 11:313–332

- Malik ZA, Bhatt AB (2016) Regeneration status of tree species and survival of their seedlings in Kedarnath Wildlife Sanctuary and its adjoining areas in Western Himalaya, India. Trop Ecol 57:677–690
- Manning WH (1913) *Berberis thunbergii* naturalized in New Hampshire. Rhodora 15:225–226
- Martin PH, Canham CD, Marks PL (2009) Why forests appear resistant to exotic plant invasions: intentional introductions, stand dynamics, and the role of shade tolerance. Front Ecol Environ 7:142–149
- McGarvey JC, Bourg NA, Thompson JR, McShea WJ, Shen X (2013) Effects of twenty years of deer exclusion on woody vegetation at three life-history stages in a Mid-Atlantic temperate deciduous forest. Northeast Nat 20: 451–468
- Meekins JF, McCarthy BC (1999) Competitive ability of *Alliaria petiolata* (garlic mustard, Brassicaceae), an invasive, nonindigenous forest herb. Int J Plant Sci 160:743–752
- Mosher ES, Silander JA, Latimer AM (2009) The role of land-use history in major invasions by woody plant species in the northeastern North American landscape. Biol Invasions 11:2317–2328
- Munn RE, ed (2002) Encyclopedia of Global Environmental Change, Vol. 2. Chichester, UK: Wiley
- Nuzzo VA, Maerz JC, Blossey B (2009) Earthworm invasion as the driving force behind plant invasion and community change in northeastern North American forests. Conserv Biol 23:966–974
- Plummer M (2016) rjags: Bayesian Graphical Models Using MCMC. R Package v. 4–6. http://mcmc-jags.sourceforge.net/. Accessed: May 28, 2017
- Pyšek P, Jarošík V, Hulme PE, Pergl J, Hejda M, Schaffner U, Vilà M (2012) A global assessment of invasive plant impacts on resident species, communities and ecosystems: the interaction of impact measures, invading species' traits and environment. Global Change Biol 18:1725–1737
- Royo AA, Carson WP (2006) On the formation of dense understory layers in forests worldwide: consequences and implications for forest dynamics, biodiversity, and succession. Can J For Res 36:1345–1362
- Rusterholz HP, Küng J, Baur B (2017) Experimental evidence for a delayed response of the above-ground vegetation and the seed bank to the invasion of an annual exotic plant in deciduous forests. Bas Appl Ecol 20:19–30
- Silander JA, Klepeis DM (1999) The invasion ecology of Japanese barberry (*Berberis thunbergii*) in the New England landscape. Biol Invasions 1: 189–201
- Soil Survey Staff, U.S. Department of Agriculture, Natural Resources Conservation Service (2017) Web Soil Survey. https://websoilsurvey.sc. egov.usda.gov. Accessed: October 31, 2017
- Stinson KA, Campbell SA, Powell JR, Wolfe BE, Callaway RM, Thelen GC, Hallett SG, Prati D, Klironomos JN (2006) Invasive plant suppresses the growth of native tree seedlings by disrupting belowground mutualisms. PLoS Biol 4:e140
- Stricker KB, Hagan D, Flory SL (2015) Improving methods to evaluate the impacts of plant invasions: lessons from 40 years of research. AoB PLANTS 7:plv028
- Stohlgren TJ, Binkley D, Chong GW, Kalkhan MA, Schell LD, Bull KA, Otsuki Y, Newman G, Bashkin M, Son Y (1999) Exotic plant species invade hot spots of native plant diversity. Ecol Monogr 69:25–46
- Strayer DL, Eviner VT, Jeschke JM, Pace ML (2006) Understanding the long-term effects of species invasions. Trends Ecol Evol 21: 645–651
- Terwei A, Zerbe S, Zeileis A, Annighöfer P, Kawaletz H, Mölder I, Ammer C (2013) Which are the factors controlling tree seedling establishment in North Italian floodplain forests invaded by non-native tree species? For Ecol Manag 304:192–203
- Thompson JR, Carpenter DN, Cogbill CV, Foster DR (2013) Four centuries of change in northeastern United States forests. PLoS ONE 8:e72540
- [USDA, NRCS] U.S. Department of Agriculture, Natural Resources Conservation Service (2017) The PLANTS Database. National Plant Data Team, Greensboro, NC 27401-4901. http://plants.usda.gov. Accessed: December 14, 2017
- Van Kleunen M, Weber E, Fischer M (2010) A meta-analysis of trait differences between invasive and non-invasive plant species. Ecol Lett 13:235-245

- Vilà M, Espinar JL, Hejda M, Hulme PE, Jarošík V, Maron JL, Pergl J, Schaffner U, Sun Y, Pyšek P (2011) Ecological impacts of invasive alien plants: a meta-analysis of their effects on species, communities and ecosystems: ecological impacts of invasive alien plants. Ecol Lett 14:702–708
- Waisanen PJ, Bliss NB (2002) Changes in population and agricultural land in conterminous United States counties, 1790 to 1997: agricultural land change. Global Biogeochem Cycles 16:84-1–84-19
- Wang W, Zhang C, Allen J, Li W, Boyer M, Segerson K, Silander J (2016) Analysis and prediction of land use changes related to invasive species and major driving forces in the state of Connecticut. Land 5:25
- Ward JS, Williams SC, Worthley TE (2013) Comparing effectiveness and impacts of Japanese barberry (*Berberis thunbergii*) control treatments and herbivory on plant communities. Invasive Plant Sci Manag 6:459–469
- Ward JS, Worthley TE, Williams SC (2009) Controlling Japanese barberry (*Berberis thunbergii* DC) in southern New England, USA. For Ecol Manag 257:561–566
- Williams SC, Ward JS (2010) Effects of Japanese barberry (Ranunculales: Berberidaceae) removal and resulting microclimatic changes on *Ixodes scapularis* (Acari: Ixodidae) abundances in Connecticut, USA. Environ Entomol 39:1911–1921