Vol. LXXIV No. 5

May 1960

The Journal of Laryngology and Otology

EDITED BY WALTER HOWARTH

> ASSISTANT EDITOR G. H. BATEMAN

Contents

DELAYED FACIAL PARALYSIS OF LOWER MOTOR NEURONE TYPE FOLLOWING HEAD INJURY

CLOSED INJURIES OF THE LARYNX AND PHARYNX Cystadenoma of Larynx F. C. ROBSON and J. D. K. Dawes FRANCIS BAUER

J. F. Simpson " Denis L. Chadwick E. F. Stewart "

CLINICAL RECORDS-

GENERAL NOTES

London Headley Brothers Ltd

109 Kingsway WC2

Annual Subscription £4/4/0 net, U.S.A. \$13

Monthly, 10/- net post free

https://doi.org/10.1017/S0022215100056565 Published online by Cambridge University Press

ADVERTISEMENTS

The Journal of Laryngology and Otology

(FOUNDED in 1887 by MORELL MACKENZIE and NORRIS WOLFENDEN)

EDITED BY

WALTER HOWARTH

ASSISTANT EDITOR G. H. BATEMAN

Original articles which have not been published elsewhere are invited and should be sent to the Editor. They are considered for publication on the under-standing that they are contributed to this *Journal* solely. Reproduction elsewhere, in whole or in part, is not permitted without the previous written consent of the Author and Editor and the customary acknowledgement must be made.
 Manuscripts should be typewritten, on one side only of the paper, and well spaced. Captions to illustrations should be typed on a separate sheet and went of the separate sheet and separate sheet and

The Harvard system of recording references should be used, e.g. GREEN, C., and BROWN, D. (1951) J. Laryng., 65, 33. Abbreviations of Journals should follow the style recommended in World Medical Periodicals, published by World

Health Organization, 1952.
It is most important that authors should verify *personally* the accuracy of every reference before submitting a paper for publication.
3. Galley proofs and engraver's proofs of illustrations are sent to the author.

Corrections, which should be kept to a minimum, must be clearly marked, and no extra matter added. Proofs should be returned within 5 days.

4. Illustration blocks are provided free up to the limit of f to per article; beyond this authors are expected to pay half the cost. Coloured illustrations will be charged in full to authors.

Blocks will normally be held by the Printers for three years after which they will be destroyed. Any author who has borne a part of the cost of his blocks is entitled to have these returned to him, but a request for this must be sent within three years of the appearance of the article, to HEADLEY BROTHERS LTD., 109 Kingsway, London, WC2.

5. Orders for reprints must be sent when returning galley proofs, and for this purpose special forms are supplied.

6. Authors of original communications on Oto-Laryngology in other journals are invited to send a copy, or two reprints, to the Journal of Laryngology. Journals are invited to send a copy, or two reprints, to the *Journal of Laryngology*.
If they are willing, at the same time, to submit their own abstract (in English, French, Italian, or German) it will be welcomed.
7. Editorial communications may be addressed to THE EDITOR, *Journal of Laryngology*, c/o HEADLEY BROTHERS LTD., 109 Kingsway, London, WC2.
8. The annual subscription is four guineas sterling (U.S.A. \$13) post free, it is a subscription of the subscription is four guineas sterling (U.S.A. \$13).

and is payable in advance.

9. Single copies will be on sale at 10s. od. each; copies of parts up to Vol. LXIII which are available may be purchased at 7s. 6d. each.

10. All subscriptions, advertising and business communications should be sent to the publishers, HEADLEY BROTHERS LTD., 109 KINGSWAY, LONDON, WC2.

United States of America

Orders for this Journal may be sent through local bookseller, or to STECHERT-HAFNER, INC., 31-33 East 10th Street, New York, or direct to the publishers, HEADLEY BROTHERS LTD., 109 KINGSWAY, LONDON, WC2, England.

Journal of Laryngology and Otology, 1960

Please mention The Journal of Laryngology and Otology when replying to advertisements

In schools for the DEAFmultitone Telesonic INDUCTION LOOP SYSTEM brings new advantages

- 1 Can be installed in adjoining classrooms without risk of 'spill over'.
- 2 Combines good hearing with complete freedom of movement. Unaffected by distance between pupil and teacher.
- 3 Clear speech at high amplification.
- 4 Any number of pupils may use the same installation.
- 5 The child can use the instrument as a normal hearing aid outside school.



The Kindergarten Class at the London Residential School for Jewish Deaf Children where all classrooms have been installed with the Multitone Telesonic Induction Loop System Write for further details to:



Please mention The Journal of Laryngology and Otology when replying to advertisements

CRC M23

PERDILATAL '

in the treatment of sudden

perceptive deafness

and Méniere's syndrome.

* Vascular spasm may well be responsible for the majority of these cases.1

* Vascular changes in the labyrinth are an important factor in the physiopathology of Ménière's disease.2

* In the treatment of Ménière's disease emphasis must be put upon early restoration of blood flow to the inner ear.3

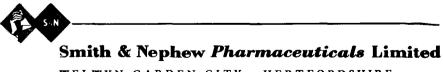
* Perdilatal in doses of at least 6 mg. 4 times a day is the most effective vasodilator for the treatment of these conditions.4

- 1 Fowler, E. P. Ann. Otorhinolaryng., 1950, 59, 980.
- 2 Atkinson, M. Proc. roy. Soc. Med., 1946, 39, 807
- 3 Wilmot, T. J. Brit. med. J., 1957, 2, 1047.

4 Wilmot, T. J. Paper read on February 6th, 1959 at a Meeting of the Section of Otology, Roy. Soc. Med.

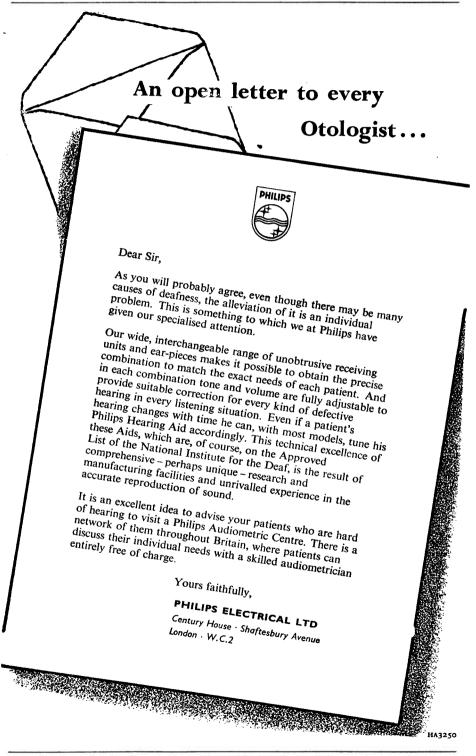
Perdilatal is available in tablets of 6 mg. as PERDILATAL FORTE in 50's, 250's and 1,000's.

* PERDILATAL Brand of Buphenine Hydrochloride




WELWYN GARDEN CITY · HERTFORDSHIRE

Please mention The Journal of Laryngology and Otology when replying to advertisements



Please mention The Journal of Laryngology and Otology when replying to advertisements



"The point is, of course, that Ingrams supply *all* the best makes— English, American and Continental. This means that regardless of whose it is, they can supply each patient with the aid that will give him most help at the price he can afford to pay.

Let me put it another way. No maker makes every type of aid. Therefore, if I send a patient to a manufacturer, he can only recommend the most suitable aid he has: Ingrams on the other hand can choose from their stock the most suitable aid of *any* make. An individual maker only *may* be able to supply the best aid for a particular patient's needs, Ingrams *can* supply it, and invariably do."

Send your patients with confidence to



The independent hearing aid consultants

E.N.T. Specialists are invited to write for Booklet J.

S. C. INGRAM (Hearing Aids) LTD.

On the Approved List of the National Institute for the Deaf.

2, Shepherd Street, Shepherd Market, London, W.I. Telephone : HYDe Park 9041

Resident consultants in all parts of the country.

Please mention The Journal of Laryngology and Otology when replying to advertisements

iv

—— J. & A. CHURCHILL LTD.—

A New Book

DEAFNESS By J. CHALMERS BALLANTYNE, F.R.C.S., D.L.O.

This small book is intended for all who work in this field of social medicine. It covers the basic sciences of Audiology; Diagnosis of Deafness; Hearing Aids; Conductive, Perceptive and Psychogenic Deafness; and has several valuable Appendices. It will appeal to many educationalists, speech therapists, etc. as well as to medical students and practitioners. 71 illustrations. 255.

COMMON DISEASES OF THE EAR, NOSE AND THROAT

By PHILIP READING, M.S., F.R.C.S. Second Edition. 2 coloured plates and 38 text-figures. 22s. 6d.

RECENT ADVANCES IN CEREBRAL PALSY

Edited by R. S. ILLINGWORTH, M.D., F.R.C.P., D.P.H., D.C.H.

136 illustrations.

RECENT ADVANCES IN OTO-LARYNGOLOGY

Third Edition by F. BOYES KORKIS, M.B., Ch.B.(N.Z.), F.R.C.S.(Eng.), D.L.O.

2 coloured plates and 144 text-figures.

By the same author:

EAR, NOSE AND THROAT NURSING

85 illustrations.

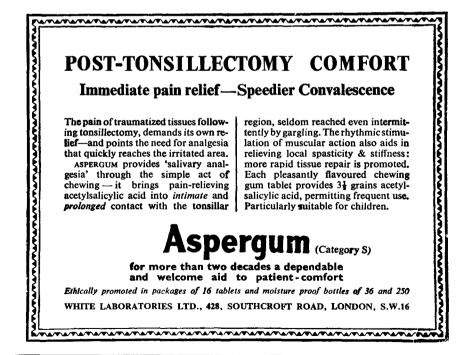
From the U.S.A.

THE ESOPHAGUS: Medical and Surgical Management

By EDWARD B. BENEDICT, M.D., F.A.C.S., and GEORGE L. NARDI, M.D., F.A.C.S.

16 Coloured Plates and 108 text-figures.

------ 104 GLOUCESTER PLACE, LONDON, W.I -



Please mention The Journal of Laryngology and Otology when replying to advertisements

12s. 6d.

50s.

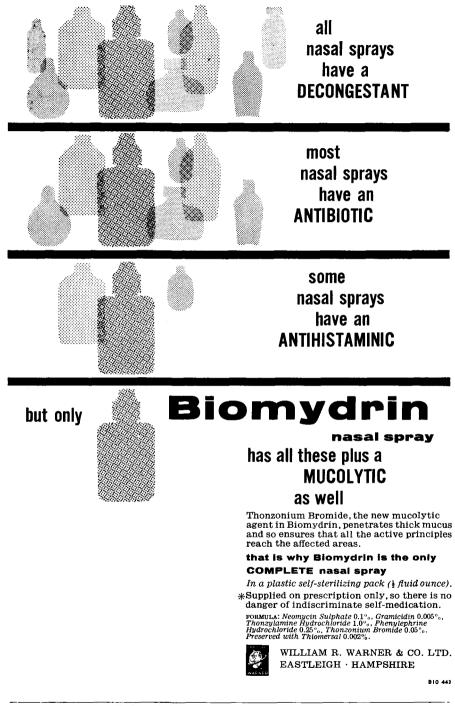
60e

105s.

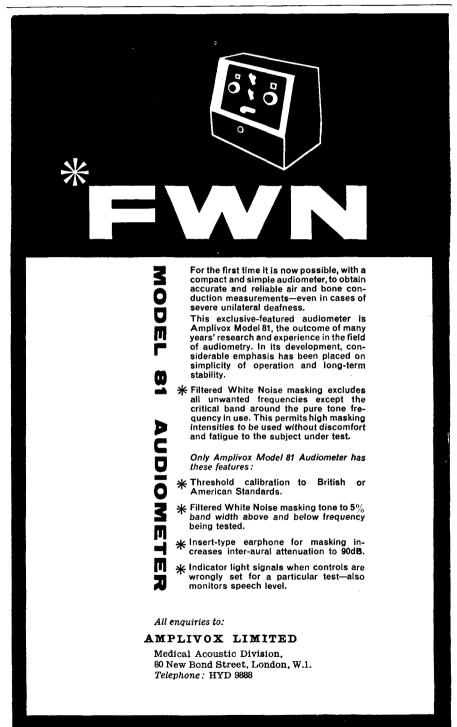
v

lust Published

vi



Please mention The Journal of Laryngology and Otology when replying to advertisements



Please mention The Journal of Laryngology and Otology when replying to advertisements

CONTENTS

	PAGE
DELAYED FACIAL PARALYSIS OF LOWER MOTOR NEURONE TYPE	
FOLLOWING HEAD INJURY. F. C. Robson and J. D. K.	
Dawes (Newcastle-upon-Tyne)	275
THE "CLOSED" FENESTRATION OPERATION. Francis Bauer	75
(Liverpool)	290
A ONE-STAGE PHARYNGO-ŒSOPHAGO-LARYNGECTOMY IN WHICH THE ANTERIOR PORTIONS OF LARYNX AND TRACHEA WERE	
USED FOR RECONSTRUCTION. J. F. Simpson (London)	300
CLOSED INJURIES OF THE LARYNX AND PHARYNX. Denis L. Chadwick	5
(Manchester)	306
CYSTADENOMA OF LARYNX. E. F. Stewart (London)	325
Clinical Records—	
The Van der Hoeve Triad. James T. Lees (Glasgow)	331
Cardiac Arrest During a Nasal Operation. J. Fine (Johannesburg)	333
Feeding Patients After Laryngectomy. J. Miodoński (Cracow)	335
Societies' Proceedings—	0
Royal Society of Medicine—Section of Laryngology	338
General Notes	343

THE LARYNGOSCOPEA Monthly Journal
devoted to the disease of
EAR, NOSE AND THROATOfficial organ for the American Laryngological
Rhinological and Otological SocietyPrice \$14.00 per yearCanada \$13.00 per yearMax A. GOLDSTEIN, M.D.
FOUNDERTHEODORE E. WALSH, M.D.
EDITOR640 SOUTH KINGSHIGHWAY
SAINT LOUIS 10, MO.

Please mention The Journal of Laryngology and Otology when replying to advertisements.