Renewable Agriculture and Food Systems

cambridge.org/raf

Research Paper

Cite this article: Pangapanga-Phiri I, Ngoma H, Thierfelder C (2024). Understanding sustained adoption of conservation agriculture among smallholder farmers: insights from a sentinel site in Malawi. *Renewable Agriculture and Food Systems* **39**, e10, 1–15. https:// doi.org/10.1017/S1742170524000061

Received: 18 August 2023 Revised: 22 December 2023 Accepted: 5 February 2024

Keywords:

climate-smart agriculture; host farmer approach; long-term research; on-farm experiments; sustainable intensification

Corresponding author: Hambulo Ngoma; Email: h.ngoma@cgiar.org

© The Author(s), 2024. Published by Cambridge University Press. This is an Open Access article, distributed under the terms of the Creative Commons Attribution licence (http://creativecommons.org/licenses/by/4.0/), which permits unrestricted re-use, distribution and reproduction, provided the original article is properly cited.



Understanding sustained adoption of conservation agriculture among smallholder farmers: insights from a sentinel site in Malawi

Innocent Pangapanga-Phiri¹ (b), Hambulo Ngoma² (b) and Christian Thierfelder² (b)

¹Center for Agricultural Research and Development (CARD), Lilongwe University of Agriculture and Natural Resources (LUANAR), Lilongwe, Malawi and ²International Maize and Wheat Improvement Center (CIMMYT), Harare, Zimbabwe

Abstract

Smallholder farming systems need climate-proofing and sustainable intensification practices such as conservation agriculture (CA), are promising options. However, there is a general perception that the adoption of CA systems in southern Africa is low. Sentinel sites, where CA has been promoted for a long time, offer forward-looking new insights. This paper, thus, takes a deep dive at Nkhotakota district of Malawi to understand what could have led to the success of CA promotion and subsequent perceived high adoption. We use survey data from 620 farmers, with 298 farmers sampled from treatment areas - known to have had contact with host farmers and 320 from a control group. Overall, 31% of the farmers in both groups adopted full CA over at least a 2-year period. We also find that about 57% of farmers in the treatment area adopted full CA and only 7% of farmers in the control areas. This highlights that longer-term CA promotion with dedicated extension support can enhance the uptake of CA practices. In essence, this paper offers a different perspective to the current narrative that CA systems are too complex and knowledge intensive to be adopted despite its long-term promotion and significant investments. However, there are some nuances: sustained adoption even in sentinel sites is neither 100% nor persistent over the long term. We find an appreciable adoption decay, showing large declines from highs of 57 and 7% in adoption for at least 2 years for treatment and control, respectively, to 12% in the treatment group and practically zero in the control when we condition full CA adoption to at least 7 years. This means that fewer farmers adopted CA for a longer period and suggests some dis-adoption over time even in sentinel sites. The key adoption enablers in the sentinel sites include the availability of training, dedicated longer-term extension support coupled with farmer experiential learning through demonstration plots managed by host farmers. Based on our findings, there is need to consistently promote CA using farmer-centric approaches that include peer-to-peer learning over long periods. This allows farmers time to experiment with different CA options, enable behavioral and lasting change. At policy level, there is need to build and strengthen farmer groups to facilitate easier access to inputs like leguminous crop seeds for farmers practicing CA and to offer market-smart incentives to induce initial adoption in the short term to facilitate sustained adoption.

Introduction

Climate change has devastating effects on agriculture through increased erratic rainfall patterns and prolonged dry spells (Jew et al., 2020), ultimately resulting in reduced yield (Schlenker and Lobell, 2010). Sub-Sahara Africa (SSA) has experienced the worst impacts of climate change on agriculture over the past decades (Shahzad and Amjad, 2022), with projections showing intensifying climate shocks such as droughts and tropical cyclones (Burke and Lobell, 2010; Lobell et al., 2008; Pangapanga-Phiri et al., 2023). Among the major impacts of current and projected climate change include diminishing agricultural productivity and production (Challinor et al., 2014). Smallholder agriculture requires interventions that can increase productivity to meet growing food demands amidst climate change (Cairns et al., 2013). The sixth assessment report of the Intergovernmental Panel on Climate Change (AR6) projects increasing rainfall variability and higher temperatures in southern Africa. Malawi is particularly vulnerable to droughts and floods as epitomized by the El-nino events in 2015/2016 and 2023/2024 seasons, and cyclones Idai and Kenneth experienced in 2019 (IPCC, 2022). Future climate projections indicate that temperature will increase by 2°C on average, and rainfall will reduce by 1.8 and 5.1% in the north and southern regions, respectively, by mid-century in 2050 (CIAT and World Bank, 2018).



Sustainable intensification practices such as conservation agriculture (CA) are considered viable options (Thierfelder, Matemba-Mutasa, and Rusinamhodzi, 2015a; Thierfelder and Mhlanga, 2022). CA is a sustainable cropping system that can help reverse soil degradation, augment soil stabilization, increase land productivity (yield), and reduce labor requirements while producing high net returns (Jew et al., 2020; Ngwira, Thierfelder, and Lambert, 2013; Thierfelder et al., 2016a; 2016b). It is built on three core principles of minimum soil disturbance, crop residue retention, and crop diversification (Thierfelder et al., 2018). CA can cushion farmers from the effects of climate change through its capacity to improve soil fertility, water retention (Thierfelder et al., 2015b), infiltration capacity (Ngwira, Aune, and Thierfelder, 2014a; Ngwira et al., 2014b), and organic carbon (Eze et al., 2020; Shahzad and Amjad, 2022). Thus, CA can help farmers adapt to and mediate the effects of climate change and weather variability (Komarek, Thierfelder, and Steward, 2021; Pangapanga-Phiri and Mungatana, 2021; Steward et al., 2018).

However, the benefits of CA are site specific and the sustained adoption of CA differs across different socioeconomic profiles of farmers (Derpsch et al., 2010; Knowler and Bradshaw, 2007; Giller et al., 2015; Roques et al., 2022). Most CA trials are often supported by projects; hence, they miss out on the heterogeneity of smallholder farmers (Andersson and D'Souza, 2014; Hermans et al., 2021; Ngoma et al., 2021). Furthermore, different institutions frame CA differently, leading to different CA types and performance at farmer level. As a result, the existing benefits and promotion of CA have so far not translated into widespread adoption among smallholder farmers in SSA countries like Malawi (Dougill et al., 2017; Hermans et al., 2021). This leads to pertinent research questions: (i) if CA provides so many benefits for smallholders, why has its adoption not spread like wildfire? and (ii) if stakeholders have promoted CA heavily during the last three decades in SSA given its potential benefits, why has its adoption not picked up more rapidly among smallholder farmers?

Despite arguments for and against CA, its promotion has continued unfettered over the past three decades and adoption among smallholder farmers is rising, although slowly in SSA (Ngoma et al., 2021). There is sustained adoption in areas with long-term promotion (Tufa et al., 2023), hereafter called sentinel CA sites, suggesting that CA confers benefits to smallholder farmers (Kassie et al., 2015; Ngoma, Mason, and Sitko, 2015, 2021; Tambo and Mockshell, 2018). However, there is dis-adoption and abandonment of some forms of CA in SSA, like in Zambia (Arslan, McCarthy, and Lipper, 2013; Ngoma, 2018), and Malawi (Ngwira, Aune, and Thierfelder, 2014a; Ngwira et al., 2014b; Ngwira, Thierfelder, and Lambert, 2013; Thierfelder et al., 2016a). Tufa et al. (2023) reported dis-adoption rates of up to 60% in Malawi, 25% in Zambia, and 10% in Zimbabwe. Nonetheless, CA sentinel sites provide good sites for case studies to gain deeper insights into CA diffusion and adoption dynamics and to draw lessons for CA scaling. This paper takes a deep dive at Nkhotakota district of Malawi, a sentinel site with a perceived high adoption of CA following its consistent promotion since 2005 by the regional non-governmental organization (NGO), Total LandCare and the International Maize and Wheat Improvement Center (CIMMYT) and other actors.

Suffice to mention that this perceived high CA adoption is not ubiquitous across Malawi, raising questions and interest to understand what could have led to the 'apparent' success of CA promotion and the subsequent high adoption in Nkhotakota district. In addition, it is still unclear which specific CA benefits and enablers induced adoption. This study addresses three related research questions: (i) what are the main factors that explain the extent and intensity of CA adoption in Nkhotakota; (ii) what are the main CA benefits that motivate farmers to switch from conventional farming practices to CA? and lastly (iii) to what extent does the host farmer extension approach explain the surge in CA adoption in Nkhotakota district?

The extent of adoption in this study is defined as continuous implementation of the CA practices, namely, minimum tillage (MT), mulching (MU), and crop rotation (CR), for at least 2 years. While the intensity of CA adoption refers to the number of years a farmer continuously implemented any CA practice. These definitions do not necessarily mean use of CA practices on the same plot from year to year, but it could be in different plots if these plots are owned or cultivated by the same household. In addition, the study defines a farmer that undertakes all the three practices of CA as full adopter, otherwise, we consider it as partial CA adoption. Our study used a unique survey design approach where for the treatment group, we randomly sampled respondents among farmers from villages known to have had contact with a CA host farmer. This is the first point of departure from previous studies that used random sampling from the whole population of farmers to assess CA adoption. As such, the findings in this paper should be interpreted to reflect the situation among farmers known to have had some exposure to CA within a CA sentinel site.

We add to literature on CA adoption in southern Africa in two main ways: first, using both quantitative and qualitative approaches, we focus on understanding the role of the host farmer approach in explaining the extent and intensity of CA adoption; and second, we highlight factors that motivated smallholder farmers to move from conventional practices to CA in the study areas. In sum, the study aims to validate methods for successful scaling of CA in Malawi that could provide lessons to other countries and regions in southern Africa.

Conservation agriculture in Malawi

The concept of CA is considered relevant in Malawi because of the high rates of land degradation, increasing water stress, small landholding sizes, and low average livestock heads per household, which further suggests low demand for crop residues for animal feed (Holden et al., 2018; Ngwira, Aune, and Thierfelder, 2014a; Ngwira et al., 2014b). The majority (over 80%) of smallholder farmers depend on rainfed agriculture, hence, are continuously affected by water stress (Pangapanga-Phiri and Mungatana, 2021). As a result, the Government of Malawi, international research institutes, and NGOs advocate for CA as an adaptation measure to climate stress. The Department of Agricultural Research Services (DARS) and Bunda College of Agriculture first conducted on-station and on-farm trials on the effects of CA on maize productivity and soil fertility in Malawi in the 1990s (Kassie et al., 2015). The Sasakawa Global 2000 promoted CA in Malawi from the late 1990s and other institutions such as the International Maize and Wheat Improvement Centre (CIMMYT), Total LandCare (TLC), Concern Worldwide, World Vision International, and the Government of Malawi Department of Agricultural Extension Services (DAES) continued research and extension of the technology from the early 2000s onwards (Dougill et al., 2017; Jew et al., 2020; Mloza-Banda, Makwiza, and Mloza-Banda, 2016; Mloza-Banda et al., 2014; Thierfelder et al., 2013).

CA was reintroduced in some target areas such as Balaka (South), Dowa (Central), and Mzimba (North) regions of Malawi since 2004. These efforts were led by DARS, the Department of Agriculture Extension Services (DAES), and CIMMYT. Since 2005, TLC, with support from CIMMYT expanded CA promotion to other districts such as Nkhotakota (NKK), Salima, Dowa, and Kasungu (Thierfelder et al., 2016a). For instance, CIMMYT implemented a GIZ- and later IFAD-funded project from 2004 to 2012 on CA systems in the Nkhotakota, Salima, Kasungu, and Dowa districts of Central Malawi and Balaka, Machinga, and Zomba districts of Southern Malawi; a CGIAR-funded program called Sustainable Intensification of Maize-Legume Cropping Systems in Eastern and Southern Africa (SIMLESA) was conducted in six districts of central Malawi, namely Kasungu, Mchinji, and Lilongwe in the mid-altitude agro-ecology and Balaka, Ntcheu, and Salima in the low altitude. From 2015 onwards, CIMMYT supported CA research through a GIZ-funded Climate-Smart Agriculture project and the USAID-funded Africa Research in Sustainable Intensification for the Next Generation (Africa RISING) project in Nkhotakota, Dowa, Salima, Balaka, Machinga, and Zomba districts. At present, scaling of CA systems is still ongoing with support from the CGIAR-funded Regional Initiative Ukama Ustawi: diversification for resilient agribusiness ecosystems in East and Southern Africa and the Global Initiative, Sustainable Intensification of Mixed Farming Systems (SI-MFS).

Different approaches have been used to increase CA adoption among smallholder farmers over the years. They have centered around establishing demonstration plots within promotional areas. In some instances, demonstrations have been accompanied by provision of credit or other technical support for agriculture inputs such as seeds, fertilizer, and herbicides as incentives to encourage farmers to adopt CA. For instance, the Government of Malawi and other partners have used lead farmers or demonstration plots, agricultural fairs, and farmer field schools to show the technical details and procedures of various CA practices (Fisher et al., 2018). While TLC and CIMMYT have used the host farmer extension approach to promote the adoption of CA in Nkhotakota district through on-farm demonstration plots under the different projects. In the context of this paper, a host farmer is one of the farmers, trained by a TLC field officer and has his or her own plot to demonstrate CA practices. Furthermore, the host farmer trains and transfers knowledge and skills to other farmers in a village through field days, agricultural fairs, or farmer field schools. The difference between the host and lead farmer approach is that the host farmer has their own plot to demonstrate CA, while the lead farmer does not necessarily need to have any plot to demonstrate CA, except the technical knowledge and transfer they provide to farmers.

Data collection and methods

Farm household survey

We use a household survey of smallholder farmers across three extension planning areas (EPAs) in Malawi's Nkhotakota district, serving as the location for this study (Fig. 1). Covering 4338 square kilometers, with 410,891 inhabitants, Nkhotakota district has a population density of 94 individuals per square kilometer.

Women account for 51% of the population. Temperatures for Nkhotakota range, on average, from 19.7°C in June to 29.7°C in November. Nkhotakota is characterized by a unimodal rainfall 1600 mm.

Using a combination of qualitative and quantitative methods, we interviewed a total of 620 households between October and November 2022. We used a multi-stage cluster sampling procedure, where in the first stage, we purposively chose three EPAs namely, Mwansambo, Zidyana, and Mtosa. CIMMYT and TLC managed CA projects in Mwansambo and Zidyana EPAs since 2005 and never implemented any similar project in Mtosa EPA. On average, the agroecological profiles for the control areas are similar to the treatment areas except for the support from the CIMMYT and TLC CA projects. Mwansambo and Zidyana EPAs are known to have high adoption of CA compared to other areas within the district or across the country. Maize is the most dominant crop farmed by over 90% of the farmers and takes up the bulk of the land under cultivation in the study EPAs. It is followed by groundnuts, planted extensively as a cash crop (National Statistics Office, 2020). Agricultural frontline officers from the government and TLC helped the study team to sample the areas to avoid contamination of information between the two groups.

In the second step, four sections in the treatment areas and two sections in control areas were sampled. In the third step, we randomly selected about 298 and 322 smallholder farmers from the treatment and control areas, respectively. The sampling frame for study participants in the treatment areas were those farmers from villages known to have some contact with any of the host farmers, who worked with TLC. Farmers in the control areas or villages had no known contact with any of the TLC extension staff or TLC-trained host farmers but had some contacts with other farmers and other organizations like the Ministry of Agriculture. However, these organizations were also present in the treatment areas, making the host farmer approach championed by TLC the major missing link from the control areas. To complement the quantitative assessment, the study also consulted 120 farmers through focus group discussions (FGDs), with eight FGDs in the treatment areas. The FGD design accounted for gender disaggregated information, where women and men formed their own groups. Six key informants involving government extension agents, local leaders, lead farmers, and host farmers were also consulted for the study.

The interviews were carried out by well-trained enumerators with a bachelor's degree and experience in agriculture. Primary data were collected using a semi-structured questionnaire. The household survey questionnaire was programmed in a computerized assisted personal interview, the World Bank Survey Solutions, and was deployed to capture data on the socioeconomic status of farmers, agricultural production activities, asset ownership, uses of CA practices, social networks, access to finance, and use of extension services. The server hosting the data was managed and maintained by the Centre of Agricultural Research and Development (CARD) of the Lilongwe University of Agriculture and Natural Resources (LUANAR).

Measuring outcome variables

Two outcome variables, namely, extent and intensity of adoption, are used in this study to understand uptake of CA in Malawi's Nkhotakota district. The extent of CA adoption is measured

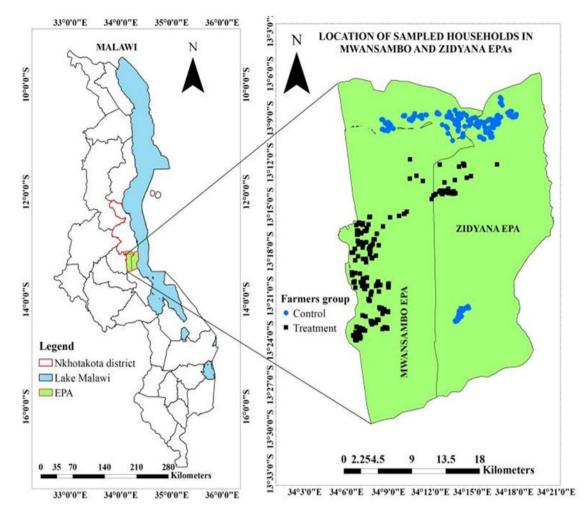


Figure 1. Map of the Nkhotakota district, showing sampled farmers in Mwansambo and Zidyana (treatment, black dots in the center), and Mtosa (control areas, blue dots at the top) extension planning areas.

based on continuous implementation of any of the CA practices on either the same or different plot by a household for at least 2 years. We assume that only households undertaking various CA practices over a long period derive the value for money for investing in CA (Ngoma et al., 2021; Thierfelder et al., 2017; Tufa et al., 2023). The intensity of CA adoption refers to the number of years a farmer continuously implemented any of the CA practices, like MT, MU, and CR. Full adoption is defined as continuous implementation of all the three CA practices, while otherwise, it means partial adoption. Suffice to emphasize here that continuous implementation in this paper includes use of CA on any plot and not necessarily on the same plot.

Estimation strategy

First, we hypothesize that a smallholder farmer continuously adopts any of the CA practices since they improve land productivity. Based on the cross-sectional data, we estimate the following non-linear regression model:

$$A_{ij} = \beta_0 + \omega_j H_{ij} + \beta_j X_{ij} + \varepsilon_{ij} \tag{1}$$

where A_{ij} is a vector of sustained CA adoption measure = 1 if the household continuously adopts any of the CA practices (j = 1, 2,

and 3), namely, MT, MU, or CR, for at least 2 years. The study further assumes that household choices of CA practices influence each other or are jointly determined. Analyzing such choices lends itself to a multivariate probit framework. The study estimates equation (1) based on each CA practice as a binary variable and mutually determined. For instance, agricultural frontline officers stated that MU and MT are adopted jointly, where mulching amplifies the benefits of minimum tillage. Likewise, recent studies, e.g., Tufa et al. (2023) have used multivariate probit regression to understand factors affecting CA adoption. H_{ij} denotes the host farmer who provides software or hardware technical support to farmers within their vicinity. Software technical support includes training on the merits and demerits, as well as technical knowledge of CA. While hardware technical support involves demonstration plots where smallholder farmers can visibly see the benefits of CA. In addition, the hardware support includes providing farmers with CA-related inputs such as herbicides and pesticides. X_{ij} represents a vector of household and farm characteristics such as education in years, age in years, gender of plot manager, membership to farmer's group, reliance on relatives or social capital for agricultural support, and landholding size. ε_{ii} is the stochastic white noise, with zero mean and constant variance (Greene, 2012). Based on the study hypotheses, the parameter of interest for the study from equation (1) is ω_i which

captures the relationship between host farmer extension approach and the extent of adoption of CA practices. We assume a positive relationship between the host farmer approach and the extent of CA adoption. Based on the significant covariance between or across various CA practices, the multivariate probit regression model econometrically provides unbiased estimates explaining the positive effect of host farmer approach on CA adoption. However, there could be some selection bias such that the host farmer variable could be endogenous, which may arise from measurement errors, reverse causality, and unobservable heterogeneity. In this study, we assume the use of well-trained enumerators reduced measurement errors.

Second, the study assumes that host farmer approach influences the intensity of CA adoption. Hence, the study hypothesizes a positive relationship between host farmer approach and the intensity of CA adoption as prior defined. Based on the count or duration modeling, the study specifies the following Poison equation (2) (see detail in Greene, 2012):

$$y_{ij} = \beta_0 + \gamma_j H_{ij} + \beta_j X_{ij} + \varepsilon_{ij}$$
(2)

where y_{ij} is the count-dependent variable measured as the number of years smallholder farmers have continuously implemented all or any of the three CA practices. While other variables and parameters are as previously defined. Similarly, the main parameter of interest for the study from equation (2) is γ_j which indicates the relationship between host farmer approach and intensity of CA adoption.

Results and discussion

Characteristics of the sample

Most of the sample households (80%) were headed by males (Table 1), which is consistent with National Statistics Office (2020), where it is reported that almost one-fifth of households are headed by female farmers in Malawi. Household heads were of productive age, on average 45 years, and were predominantly in monogamous marriages. Households in both the control and treatment areas had an average of six household members, but those from the treatment areas had significantly more adult male members (P < 0.05). Besides, most household heads (69%) in the study area had no formal education qualification. Households that participated in this study were typical farmers, with 90% relying on farming as the main occupation and on average had a total landholding size of 4.17 acres. Cultivable land in the study area averaged 2.48 acres overall, 2.96 acres in the treatment, and 2.02 acres in the control areas. These are similar to results reported by the National Statistics Office (2020). However, the study notes that households in the treatment areas had significantly larger land parcels and cultivated land (P < 0.01).

Social networks and access to credit

Social networks are one of the main channels through which agricultural technologies are diffused (Wang, Lu, and Capared, 2020) through social interaction (Genius et al., 2014). As such, we hypothesized that the success of the host farmer extension approach largely depends on the social network to facilitate diffusion. In this study, we measured social network following (Dearing, 2021; Rogers, Singhal, and Quinlan, 2019; Wang, Lu, and Capared, 2020; Yu, 2022; Zhang, 2018) as: (i) the number of reliable relatives or friends that a household has in leadership positions; (ii) whether there is a household member belonging to a farmer organization; (iii) whether the household is related to the village chieftaincy; and (iv) whether there is a serving member of parliament that hails from the same village as the household head/spouse.

A larger number of farmers in the treatment group had greater social networks than farmers in the control group (Table 2). There were significantly higher number of farmers in the treatment group that: (a) were related to village leadership than in the control group, (b) were members of farmer organizations, and (c) had friends in leadership positions than farmers in the control group (P < 0.05). In terms of access to credit, only 17% of farmers in the sample accessed credit to support various agriculture activities. About 22 and 13% accessed credit in the treatment and control groups, respectively. In terms of what the credit was used for, farmers reported during FGDs that credit was used to purchase inorganic fertilizer, improved seeds, pesticides, or herbicides, and sometimes inputs or equipment used for CA like rippers.

Extent and intensity of adoption of full and partial conservation agriculture

In line with Rogers, Singhal, and Quinlan (2019) and Zhang (2018), instantaneous or year-on-year adoption of CA is facilitated through farmers observing, learning, and discussing CA with host farmers in the treatment areas or lead farmers in the control areas. The study's interest is to assess the extent and intensity of CA adoption based on the definitions provided above. As previously pointed out, TLC had contact with host farmers only, who had contact with farmers within their vicinity. Overall, about 31% of the surveyed farmers continuously adopted full CA in the study areas for at least 2 years (Table 3 and Fig. 2). Slightly more than half of the farmers (57%) in the treatment area adopted full CA, while only 7% of farmers in the control group had full adoption of CA practices for at least 2 years. Partial adoption remains most prevalent. The most common combinations of partial CA adoption in the treatment area included mulching and crop rotation (MUCR) (71%), followed by minimum tillage and mulching (MTMU) (67%) and minimum tillage and rotation (MTCR) (60%). While in the control, the common combinations of partial CA adoption included MUMT (16%), followed by MUCR (9%) and MTCR (8%). A χ^2 test revealed a significant association between the type of CA adopted by treatment (P < 0.05). When we define partial adoption as the use of MT and other practices, MTMU is most prevalent among the treated and control at 67 and 16%, respectively. Moreover, farmers in the treatment group implemented CR, MU, and MT continuously for 5.12 ± 3.93 , 4.60 ± 3.38 , and 3.16 ± 3.49 years (Table 3), suggesting that the length of continuous CA use was significantly higher in the treatment than in the control group (P < 0.05). Similarly, households in the treatment group allocated varying amounts of land toward CA practices, for instance, 2.64 ± 5.25 acres under CR, 1.85 ± 2.15 acres under MT, and 1.74 ± 2.15 acres under MU.

Despite some positives, these results suggest that 69% of the overall sampled farmers did not adopt full CA over the previous 2 years from the 2021/2022 agricultural season. We also find adoption decay, where the proportion of farmers undertaking full CA declines over time. For example, the adoption curve in Figure 2 shows that adoption reduced from highs of 57 and 7% for at least 2 years for treatment and control, respectively, to 12% in the treatment group and practically zero in the control

 Table 1. Socioeconomic characteristics of the sample households

	To	otal	Contr	rol (C)	Treatm	T-value	
	Mean	SD	Mean	SD	Mean	SD	(C-T)
Age in years (#)	45.05	14.51	42.69	14.67	47.60	13.91	-4.27
Gender (female = 1)	19.84	39.91	22.05	41.52	17.45	38.02	1.44
Household size (#)	5.83	2.19	5.89	2.30	5.78	2.07	0.64
hh_female_adults (#)	1.70	0.98	1.68	0.99	1.71	0.97	-0.34
hh_male_adults (#)	1.66	1.14	1.54	1.10	1.79	1.17	-2.78
Married (yes)	84.52	36.20	85.09	35.67	83.89	36.82	0.41
Occupation: farming (yes)	89.84	30.24	90.06	29.96	89.60	30.58	0.19
Years of schooling (#)	7.70	5.13	7.80	5.83	7.58	4.26	0.53
No education (yes)	69.79	45.95	79.13	40.70	59.73	49.13	5.28
Primary education (yes)	14.54	35.28	10.90	31.22	18.46	38.86	-2.68
Junior secondary education (yes)	9.69	29.61	6.23	24.21	13.42	34.15	-3.09
Senior secondary education (yes)	5.33	22.48	3.74	19.00	7.05	25.64	-1.62
Tertiary education (yes)	0.65	8.02	0.00	0.00	1.34	11.53	-2.09
Total_land (acres)	4.17	3.33	3.63	3.32	4.75	3.23	-3.12
Cultivated_land (acres)	2.48	1.67	2.02	1.51	2.96	1.71	-5.01
Rented_land (acres)	0.35	0.71	0.22	0.54	0.49	0.83	-4.72

when we condition full CA adoption to at least 7 years (Fig. 2). This suggests the preponderance of dis-adoption as has been suggested by others, e.g., Arslan et al. (2014). These results also suggest a critical need to identify levers for persistent adoption.

It is worth emphasizing that this result should not be conflated with adoption over time, which in general terms is rising. The main insight from Figure 2 is that farmers that adopt CA do not seem to persist over time. In attempts to explain dis-adoption, farmers highlighted several factors responsible for dis-adoption of CA during FGDs. These include (i) increased weeds and pests perceived to be a result of MT; (ii) lack of by-laws to control grazing, although livestock densities are comparably low in the target areas as compared to other locations in southern Africa; (iii) burning of crop residues by mice hunters or crop residues used as fuel; (iv) perceived high costs of herbicides or pesticides, considered a prerequisite to do CA; (v) high cost of chemical fertilizer, considered important for successful CA implementation; (vi) lack of technical assistance; and (vii) unclear/conflicting extension messages. FGDs also perceived inorganic fertilizer as an important factor for complementing the adoption of CA. Consistent with findings in Mulimbi et al. (2019) and Tufa

et al. (2023), farmers cited the lack of credit to purchase equipment and inputs as one of major factors that contributed to disadoption of CA in the study areas, although this is not only unique to CA.

Perceived CA benefits

Despite the complexity and challenges associated with implementing any technology (Fisher et al., 2018) like CA, results from both individual farmers interviews and FGDs revealed that CA is beneficial among adopters, thereby motivating farmers to switch from conventional to CA. Farmers that implemented CA obtained higher yields per acre than farmers that practiced conventional tillage practice (CTP) (see Fig. 3). For maize and groundnuts, the two most common crops in the study area, we find that CA outperformed conventional. For instance, farms under CA obtained 1524 kg ha⁻¹ more maize yield than farms under CTP, implying that CA significantly enhanced maize productivity. Similarly, farmers using CA produced 595 kg ha⁻¹ more groundnuts per ha than farmers undertaking CTP. These results were consistent with Thierfelder et al. (2013), where authors

Table 2. Social networks and credit accessi	ility between treatment and control groups
---	--

	То	tal	Contr	rol (C)	Treatm	T-value	
	Mean	SD	Mean	SD	Mean	SD	(C-T)
Friends in leadership posts (%)	43.71	49.64	33.85	47.39	54.36	49.89	5.25
Members of famers organization (%)	48.55	50.02	36.02	48.08	62.08	48.60	6.71
Related to village leadership (%)	50.32	50.04	38.20	48.66	63.42	48.25	6.48
Accessed credit in the last 2 years (%)	17.42	37.96	12.73	33.39	22.48	41.82	3.22

	То	tal	Contr	rol (C)	Treatm	ent (T)	<i>T</i> -value
	Mean	SD	Mean	SD	Mean	SD	(C-T)
Individual CA practices (%)							
Mulching (MU)	85.16	35.58	74.22	43.81	96.98	17.14	8.39
Crop rotation (CR)	70.48	45.65	58.07	49.42	83.89	36.82	7.33
Minimum tillage (MT)	73.23	44.31	60.87	48.88	86.58	34.15	7.54
Combined CA practices (%)							
Full CA adoption: MUMTCR	30.97	46.27	6.52	24.73	57.38	49.54	16.35
Partial CA adoption: MUMT	40.65	49.16	16.15	36.86	67.11	47.06	15.07
Partial CA adoption: MTCR	33.39	47.2	8.39	27.76	60.4	48.99	16.42
Partial CA adoption: MUCR	39.19	48.86	9.32	29.11	71.48	45.23	5.75
Number of years undertaking CA: le	ength of implemer	tation					
Years of adopting MU	2.43	3.31	0.42	1.44	4.6	3.38	20.27
Years of adopting CR	3.62	4.07	2.24	3.7	5.12	3.93	9.4
Years of adopting MT	1.74	3	0.43	1.58	3.16	3.49	12.72
Area in acres allocated to CA practi	ces						
Mulching	1.63	2.01	1.04	0.76	1.74	2.15	2.18
Crop rotation	2.34	4.39	1.74	1.29	2.64	5.25	1.75
Minimum tillage	1.7	2.3	1.04	0.86	1.85	2.49	2.05

found that plots under CA had substantially higher yield than plots under CTP systems.

When broken down by type of benefit, a larger number of participants in FGDs indicated that CR improved soil fertility (86%), reduced pest infestation (64%), and induced higher production (79%) (Fig. 4). Similarly, 71 and 64% of FGDs participants reported that MU preserves soil moisture

and promotes soil fertility, respectively. While MT was reported to reduce labor demand during land preparation by 79 and 71%, respectively. These findings are in line with previous studies from sub-Saharan African countries, including Malawi, that show that CA increased grain yields for various crops such as maize and groundnuts (Ngwira, Thierfelder, and Lambert, 2013; Thierfelder et al., 2016*a*).

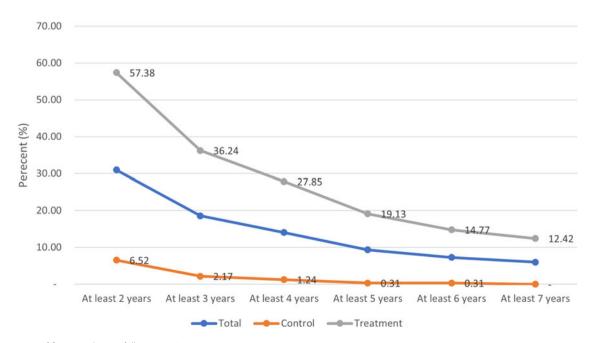


Figure 2. Proportion of farmers adopting full CA over time.

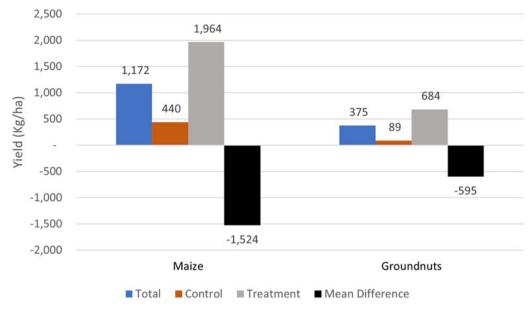


Figure 3. Comparison of farmer reported mean yield (kg) per hectare (ha) between CA and CTP systems.

One of the FGD participants in Zidyana EPA narrated that: 'In times when there was below normal rainfall, crops under CA grew healthy and did not wilt while crops under CTP wilted significantly. Moreover, fields that adopted CA had higher yields than those under CTP.' Another participant from Mwansambo EPA explained that fields under CA did not require a hoe to remove weeds as in CTP systems. Similarly, Tufa et al. (2023) reported that using CA practices such as MU, MT, and CR reduce the effects of climate variability and declining soil fertility through conserving moisture, biofertilization, and changing soil properties. Likewise, Derpsch et al. (2010); Kassam et al. (2009); and Mulimbi et al. (2019) highlight that CA provides better ecosystem functioning and services, which are beneficial to areas affected by climate change. Nevertheless, Thierfelder, Matemba-Mutasa, and Rusinamhodzi (2015a) observed that farmers could derive benefits out of CA adoption only after 2–5 years. Agronomically, this creates a lag in realizing benefits possibly further leading to no adoption or complete abandonment of CA.

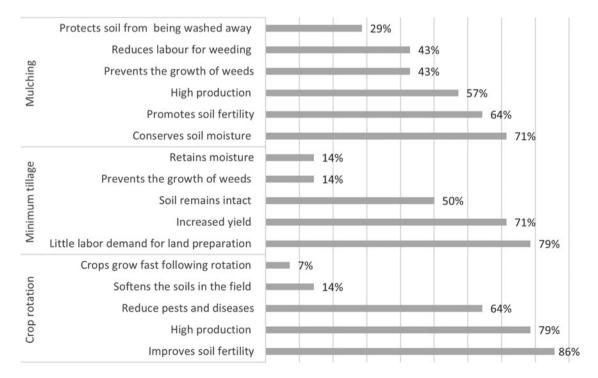


Figure 4. Proportion of farmers that perceived benefits for the three main CA practices in the study area. *Notes*: Based on 120 focus group discussions participants.

Factors determining the extent and intensity of CA adoption

Multivariate probit and Poison regression models were used to estimate the associations between the host farmer approach and the extent and intensity of CA adoption, respectively. Table 4 presents results for the multivariate probit regression for the extent of adoption while Table 5 shows results from the Poison regression for the intensity of adoption.

First, in this study, we aimed at understanding factors influencing the extent of adoption of the various CA practices in the study area, with particular attention paid to the effects of the host farmer approach. Hence, based on the multivariate regression (Table 4), the study found that accessing information from a host farmer was positively related with both the extent and intensity of adoption in the study area. For instance, farmers getting extension support from the host farmer were generally more likely to adopt any of the individual or full CA practices. We observed that social network factors like getting help from relatives residing outside the village are positively related to adoption of MU, MT, and CR. Similarly, longer duration of CA exposure positively influenced farmer's decisions to adopt MU, MT, and CR. This could be related to the fact that longer exposure might allow farmers to better understand the merits and demerits of CA practices. Demonstration plots for CA also influenced household decisions to adopt MU, MT, except for CR. Increased available total arable land at household level enhanced adoption of CR in the study area.

Second, the study assessed factors associated with the intensity of CA adoption using the Poisson regression (Table 5). A Poisson regression is a duration model (see detail in Greene, 2012) hence the dependent variable for this model is the number of years smallholder farmers have continuously implemented CA on their farm. Results suggest that access to CA inputs, project support, and participation in CA projects considerably improved the intensity of MU, MT, and CR adoption in the study area. There is an increasing percentage of farmers in the treatment area continuously implementing CA between 2000 and 2021, with a larger number of farmers adopting full CA after 2010.

Discussion

The role of the host farmer approach in CA adoption

Results revealed that the host farmer approach had a positive effect in enhancing adoption of CA practices among farmers. Not only is this evident as significantly higher numbers of farmers continuously implemented various CA practices but more farmers in the treatment group also adopted full CA than farmers from the control group. The host farmer approach influenced CA adoption by providing CA technical information as was found in Ngwira, Aune, and Thierfelder (2014*a*; Ngwira et al., 2014*b*). In addition, the host farmers established demonstration plots which showcased how CA should be practiced and therefore served as role models for others. During FGDs, farmers indicated that demonstration plots also removed fear for the unknown and debunked some myths regarding CA systems, for example, that practitioners show '*laziness*' if they do not conventionally till their land.

Unlike other studies that found that the host farmer approach only increases awareness of CA but not adoption (Holden et al., 2018), our results suggest that both awareness and adoption increased. Tufa et al. (2023) reported that high investments in CA awareness have not yet translated in equally high CA adoption. However, in this paper based on CA sentinel sites shows that longer term CA promotions increased the extent of CA adoption by 57%, basically, because host farmers in the sentinel area closely monitored, followed up, trained, and demonstrated the merits and demerits of CA adoption. This is in line with other scholars (Jumbe and Nyambose, 2016; Nyanga, 2012; Olawuyi, 2019; Tufa et al., 2023) who noted that longer-term demonstration of CA increased the likelihood of CA adoption. Likewise, Habanyati, Nyanga, and Umar (2020) found that knowledge about CA is an important precursor to adoption. While Knowler and Bradshaw (2007) highlighted that knowledge and information about CA reduced uncertainties and fears associated with CA adoption and its complexities.

The high extent of CA adoption among the treatment farmers could be explained by considering high social capital. Following Rogers, Singhal, and Quinlan (2019)'s adoption and diffusion theory, social networks help farmers discuss various technologies including CA. Usually, farmers would easily believe the success stories experienced by fellow farmers, which implied that they could implement and derive similar benefits as other fellow farmers. In the study area, farmers from the treatment group had higher social networks than farmers from control groups, thereby increasing the likelihood of being exposed to and minimized trust issues regarding CA adoption. During FGDs, it was revealed that adoption of CA in the early phases was highly affected by trust issues. Mulimbi et al. (2019) found that the participation of farmers in associations was believed to lead to greater CA adoption. Increased social networks built more trust and increased CA adoption (Olawuyi, 2019). Through the host farmer approach, the concept of 'baby trial farmers' was introduced, which helped to transfer knowledge. Such groupings increased farmer interactions and augment the probability of adopting CA (Ngwira, Aune, and Thierfelder, 2014a; Ngwira et al., 2014b).

Even though most farmers from the treatment group had adopted different CA principles, about 43% of them did not adopt the full CA package, i.e., a combination of MT, MU, and CR. This finding was not unique to this study, several studies on CA in SSA (Arslan, McCarthy, and Lipper, 2013; Grabowski and Kerr, 2014; Kunzekweguta, Rich, and Lyne, 2017; Tambo and Mockshell, 2018) have reported that partial adoption of CA principles remain prevalent among smallholder farmers. When farmers were exposed to CA, they developed cropping systems (Nkhoma, Kalinda, and Kuntashula, 2017) that were intermediates between CA and CTP systems (Penot et al., 2015). These intermediate cropping systems were developed to address specific agricultural production constraints encountered by farmers under CA. The partial adoption of CA was not only in terms of practices but also the proportion of cultivated land area under CA (Nkhoma, Kalinda, and Kuntashula, 2017). In this study, less than 50% of farmers reported practicing CA on the entire farm. However, Kassam et al. (2009), Thierfelder et al. (2018), Ito, Matsumoto, and Quinones (2007), and Tambo and Mockshell (2018) reported that farmers fail to realize all benefits from CA under partial adoption.

CA adoption dynamics in sentinel sites

Full CA adoption estimated at 31% overall, 57% in the treatment areas, and 7% in the control areas for at least 2 years in this study stands out from the literature. In the whole of Malawi, these numbers are much lower. For example, a recent study by Tufa et al. (2023) that also included parts of Nkhotakota district estimates

		Partial CA adoption									Full CA adoption			
			Mulching		М	inimum tillag	je		Crop rotation	I		MUMTCR		
		dydx	Std. Err.	P value	dydx	Std. Err.	P value	dydx	Std. Err.	P value	dydx	Std. Err.	P value	
Sex (female = 1)	β1	0.011	0.170	0.948	-0.08	0.162	0.593	0.018	0.146	0.905	-0.058	0.047	0.214	
Support from relatives outside the village (number)	β_2	0.018	0.012	0.121	0.004	0.011	0.697	0.005	0.011	0.649	-0.003	0.004	0.416	
Support from relatives within the village (number)	β_3	-0.038	0.017	0.022	0.002	0.014	0.866	0.018	0.012	0.130	0.003	0.004	0.458	
Friends in the leadership position in institutions (yes = 1)	β_4	-0.075	0.160	0.637	0.001	0.152	0.995	-0.121	0.140	0.388	-0.042	0.043	0.338	
Membership to farmers organization (yes = 1)	β_5	0.495	0.142	-0.00	0.235	0.139	0.091	-0.213	0.135	0.116	0.065	0.044	0.136	
Related to local leadership or chieftaincy (yes = 1)	β_6	0.151	0.148	0.308	0.062	0.137	0.652	0.045	0.136	0.743	0.069	0.042	0.098	
Experience (age) of the household head (years)	β_7	0.003	0.005	0.580	0.009	0.005	0.055	0.008	0.005	0.100	0.003	0.001	0.019	
Education of household head (years)	β_8	0.017	0.013	0.208	-0.007	0.014	0.629	-0.006	0.011	0.578	-0.003	0.004	0.401	
Primary education (yes = 1)	β ₉	-0.186	0.201	0.356	-0.144	0.188	0.443	0.448	0.188	0.017	-0.039	0.055	0.476	
Junior secondary education (yes = 1)	β ₁₀	0.130	0.235	0.579	0.023	0.223	0.918	0.394	0.231	0.088	0.091	0.081	0.258	
Senior secondary education (yes = 1)	β ₁₁	-0.264	0.335	0.431	-0.029	0.318	0.926	0.492	0.288	0.087	0.031	0.107	0.773	
Tertiary level education (yes = 1)	β ₁₂	-1.023	0.720	0.155	-0.385	0.488	0.431	-0.543	0.618	0.379	-0.120	0.100	0.230	
Household size (numbers)	β_{13}	0.060	0.033	0.071	0.021	0.032	0.520	-0.018	0.030	0.551	0.004	0.009	0.665	
Total available land (acres)	β_{14}	0.005	0.022	0.815	-0.005	0.020	0.790	0.049	0.023	0.030	-0.004	0.007	0.515	
Improved seed varieties (improved = 1)	β_{15}	0.069	0.140	0.622	-0.179	0.134	0.181	-0.189	0.122	0.121	-0.054	0.043	0.216	
Animal units (index)	β ₁₆	0.148	0.224	0.508	0.106	0.218	0.628	-0.091	0.150	0.544	0.021	0.066	0.750	
Pure stand cropping system (yes = 1)	β ₁₇	0.029	0.293	0.921	-0.302	0.260	0.246	-0.121	0.258	0.639	0.007	0.075	0.927	
Asset related to conservation agriculture (own = 1)	β_{17}	0.330	0.254	0.194	0.621	0.231	0.007	-0.247	0.197	0.209	0.058	0.063	0.350	
Access to credit (amount in kwacha)	β_8	-0.112	0.173	0.518	0.127	0.176	0.470	0.256	0.168	0.129	0.117	0.057	0.040	
Exposure to training duration (years)	β ₁₉	0.072	0.030	0.015	0.068	0.026	0.008	0.105	0.032	0.001	0.025	0.007	00	
Participation in CA demonstration plots (yes = 1)	β_{20}	0.707	0.150	-0.0	0.491	0.143	0.001	-0.008	0.147	0.959	0.028	0.044	0.515	
Received support on conservation agriculture (yes = 1)	β_{21}	-0.394	0.321	0.220	0.229	0.260	0.377	0.520	0.307	0.090	0.115	0.086	0.181	
Accessing support from a host farmer (yes = 1)	β_{22}	1.570	0.165	0	1.014	0.152	00	1.002	0.156	0	0.406	0.044	00	
_cons	βο	-1.838	0.400	0	-1.366	0.390	00	-0.718	0.366	0.050	-2.326	0.419	00	

https://doi.org/10.1017/S1742170524000061 Published online by Cambridge University Press

		Crop	residues' mul	ching	М	inimum tillag	je		Crop rotation		MUMTCR		
		dydx	Std. Err.	<i>P</i> value	dydx	Std. Err.	<i>P</i> value	dydx	Std. Err.	P value	d <i>y</i> dx	Std. Err.	<i>P</i> value
Sex (female = 1)	β1	-0.299	0.256	0.243	0.021	0.144	0.882	0.099	0.183	0.587	0.009	0.063	0.890
Support from relatives outside the village (number)	β_2	-0.033	0.022	0.127	0.016	0.012	0.183	0.008	0.014	0.583	0.005	0.004	0.214
Support from relatives within the village (number)	β_3	-0.063	0.028	0.025	-0.035	0.020	0.086	0.016	0.009	0.071	-0.003	0.006	0.695
Friends in the leadership position in institutions (yes = 1)	β_4	0.363	0.199	0.068	0.059	0.121	0.627	-0.014	0.163	0.931	-0.053	0.051	0.295
Membership to farmers organization (yes = 1)	β_5	-0.126	0.204	0.537	0.105	0.121	0.387	-0.053	0.156	0.735	0.097	0.051	0.057
Related to local leadership or chieftaincy (yes = 1)	β_6	-0.065	0.202	0.749	0.210	0.125	0.093	0.216	0.148	0.145	0.044	0.049	0.361
Experience (age) of the household head (years)	β_7	0.012	0.006	0.048	0.011	0.004	0.015	0.021	0.005	0	0.005	0.002	0.005
Education of household head (years)	β_8	0.015	0.021	0.475	0.006	0.013	0.654	-0.014	0.014	0.322	-0.002	0.006	0.801
Primary education (yes = 1)	β9	-0.136	0.238	0.568	-0.196	0.153	0.199	-0.075	0.207	0.716	0.053	0.058	0.364
Junior secondary education (yes = 1)	β10	0.057	0.263	0.828	0.087	0.181	0.631	0.430	0.200	0.031	0.133	0.072	0.066
Senior secondary education (yes = 1)	β11	0.230	0.410	0.575	0.225	0.220	0.306	0.311	0.274	0.255	0.137	0.117	0.242
Tertiary level education (yes = 1)	β ₁₂	-1.458	0.639	0.022	0.059	0.428	0.890	0.592	0.643	0.357	-0.199	0.232	0.391
Household size (numbers)	β_{13}	0.115	0.041	0.004	0.025	0.026	0.338	0.072	0.032	0.023	0.020	0.011	0.070
Total available land (acres)	β_{14}	0.065	0.021	0.002	0	0.018	0.982	0.059	0.017	0.001	0.009	0.007	0.197
Improved seed varieties (improved = 1)	β_{15}	0.274	0.196	0.162	0.008	0.117	0.944	-0.089	0.142	0.530	-0.052	0.050	0.297
Animal units (index)	β_{16}	0.030	0.208	0.884	-0.122	0.195	0.530	-0.117	0.193	0.543	0.033	0.081	0.679
Pure stand cropping system (yes = 1)	β_{17}	-0.303	0.280	0.279	-0.335	0.157	0.033	-0.140	0.254	0.581	-0.089	0.074	0.227
Asset related to conservation agriculture (own = 1)	β_{17}	0.236	0.223	0.292	0.514	0.127	0	-0.522	0.208	0.012	0.123	0.063	0.053
Access to credit (amount in kwacha)	β_8	-0.006	0.218	0.980	0.142	0.137	0.298	0.103	0.165	0.532	0.093	0.060	0.120
Exposure to training duration (years)	β_{19}	-0.022	0.015	0.152	0.011	0.010	0.302	0.013	0.014	0.354	0.021	0.005	00
Participation in CA demonstration plots (yes = 1)	β ₂₀	0.138	0.196	0.481	0.274	0.130	0.035	-0.323	0.161	0.045	0.231	0.052	00
Received support on conservation agriculture (yes = 1)	β_{21}	0.902	0.196	0	0.287	0.129	0.027	-0.059	0.216	0.786	-0.003	0.058	0.961
Accessing support from a host farmer (yes = 1)	β ₂₂	2.501	0.408	0	1.527	0.244	0	0.711	0.188	0	0.891	0.083	00
Constant	βο	-3.377	0.502	0	-3.114	0.355	0	-0.987	0.402	0.014	-0.674	0.148	00

Notes: Significant factors or variables are highlighted in bold.

full CA adoption in Malawi at 2%. There are several reasons for the disparities. We highlight two. First, our study uniquely and randomly sampled households for interview from actual villages known to have had contact with host farmers rather than sampling of random villages that are known or not known to have had CA exposure. The later approach was used by Tufa et al. (2023). Second, our study focused on sentinel sites within Nkhotakota district where CA has been consistently promoted for more than 15 years by a technically sound NGO (Total LandCare). As such, our site selection is better able to give a longterm perspective of the effects of CA promotion on adoption. Our estimates have very strong internal validity but are weak on external validity; hence, these estimates cannot be generalized to Malawi as a whole but should be related to the Nkhotakota district.

Despite our targeted surveys in sentinel sites, our adoption estimates are not 100% and there is an appreciable adoption decay, implying that more work is needed to reframe and re-align promotion approaches to further increase CA adoption among smallholder farmers in southern Africa. However, this is not unique to CA as other improved agriculture technologies such as crop diversification, agroforestry, and even mineral fertilizers face the same challenges and are rarely adopted in full and on 100% of the land area in Africa (Thierfelder et al., 2018). Our results suggesting the existence of an adoption decay are profound, showing declines in adoption from highs of 57 and 7% for adoption for at least 2 years for treatment and control, respectively, to 12% in the treatment group and practically zero in the control when we condition full CA adoption to at least 7 years. This suggests the preponderance of dis-adoption in line with previous literature, e.g., Arslan et al. (2014) suggest a need for incentives to induce initial adoption and to sustain it. Such incentives could be payments for environmental services or preferential treatment in fertilizer support programs if CA systems were adopted (Ngoma et al., 2021). An example of such a scheme that has drastically improved the uptake of CA is the Pfumvudza program in Zimbabwe which makes receipt of input subsidies conditional on implementing some elements of CA (Mavesere and Dzawanda, 2022).

Determinants of non-adoption and dis-adoption of CA

The study revealed that many farmers from the control group did not adopt or dis-adopted CA farming system at some point. These farmers reported socioeconomic, financial, and technical constraints to CA adoption or reasons for dis-adoption, like CA demanding more labor in the initial years of adoption for weed control. These findings conformed to what was reported by other studies (Ngoma et al., 2021; Habanyati, Nyanga, and Umar, 2020; Ngwira, Aune, and Thierfelder, 2014a; Ngwira et al., 2014b) that farmers that perceived CA to be labor intensive were likely to dis-adopt or never adopt the technology at all. In line with the FGDs revelations, Habanyati, Nyanga, and Umar (2020) reported that households with large household sizes were more likely to adopt CA because productive labor was available for weeding. During the FGDs, one farmer from Zidyana EPA reported that 'mulching required more labor, time, and skills especially when laying out crop residues'. This is further complicated by limited availability of biomass that can be used as crop residues to cover entire CA fields.

Farmers in the FGDs reported that high costs of herbicides and pesticides accelerated CA dis-adoption in the study area. Similarly,

studies by Thierfelder et al. (2016b) and Tsegaye et al. (2017) reported that weed control was an important challenge during the early years of CA adoption and Thierfelder et al. (2024) identify weeds and weed control as the Achilles heel of CA adoption and one where several questions remain unanswered and some answers unquestioned. Tufa et al. (2023) report that weeding is the foremost farm operation for which farmers in southern Africa face labor shortages. Thus, farmers may need support in the early years of introducing CA. For example, Ito, Matsumoto, and Quinones (2007) found that farmers were willing to adopt CA if herbicides were accessible. One key informant from TLC indicated that the provision of herbicides had been a crucial impact of the TLC CA project activities. However, Muoni et al. (2014) and Thierfelder et al. (2024) warn that herbicides may not be affordable for most smallholder farmers and may have undesirable effects on human health and the environment. As such, there is need to explore alternative weed control measures such as biological control (e.g., use of cover crops, microorganisms, integrated weed control) and mechanical weed control (Lee and Thierfelder, 2017).

The lack of technical support to implement CA largely due to poor agriculture extension support systems is another important barrier to adoption (Thierfelder et al., 2016*a*, 2016*b*). Since CA is more complex, capacity building of both farmers and extension agents can therefore foster adoption and implementation of CA. This reinforces that farmer-to-farmer approaches through host farmers could complement other sources of extension to foster adoption. Readers should keep in mind that our study focused on sentinel sites within Nkhotakota district where CA has been consistently promoted for over 15 years. As such, these estimates have high internal validity but low external validity; hence, they cannot be generalized to other parts beyond the study sites.

Conclusion

The devastating effects of climate change on agriculture and livelihoods are more visible now than ever before and they are projected to worsen. Smallholder farming systems need to adapt to the vagaries of climate change to remain productive. Sustainable intensification practices such as CA are promising options. However, lack of widespread adoption despite large investments has led to conclusions that CA systems are unsuitable for smallholder farmers in southern Africa. Sentinel sites where CA has been promoted for a long time, such as Nkhotakota district of Malawi, offer different perspectives because of the perceived high adoption in such areas. Since this high adoption in CA hotspots is hyperlocal and is not ubiquitous, it raises questions and interest to understand what could have led to the perceived success of CA promotion in such areas to inform scaling elsewhere.

This paper took a deep dive at Nkhotakota district of Malawi to study CA adoption dynamics in Mwansambo and Zidyana Extension Plannind Areas (EPAs) for the treatment areas, and Mtosa EPA for the control area. While using survey data from 620 farmers, the study addressed three related questions: (i) what are the main factors that explain the extent and intensity of CA adoption among smallholder farmers; (ii) what are the main benefits associated with CA adoption that motivated farmers to switch from conventional farming practices to CA? and lastly (iii) to what extent does the host farmer approach explain the surge in CA adoption in Nkhotakota district? It is important for readers to keep in mind that our estimates are based on a random sample of farmers who are selected from villages with known contacts with host farmers.

In general, we found that 31% of the surveyed smallholder farmers adopted full CA over at least a 2-year period but there were strong differences between treatment and non-treated areas. About 57% of the farmers in the treatment area adopted full CA, compared to only 7% of farmers in the control area, implying a positive role of the host farmer approach. The adoption estimates from sentinel sites in this paper are much higher than is often reported and highlight the value add of targeted adoption studies.

The main factors that enhanced adoption of CA among farmers in the treatment area were availability of training, extension and advisory services, and demonstration plots by the host farmers. This suggested that CA uptake could be enhanced with increased, targeted, and long-term promotion efforts that include demonstration plots. Thus, in addition to perceived and realized benefits of CA adoption, including enhanced yield, improved soil health, and reduced labor demand during land preparation, the host farmer approach played a critical role in accelerating and strengthening the adoption of CA. However, overall, a larger number of farmers did not adopt full CA, suggesting there are still existing challenges to full CA adoption, namely, (i) labor bottlenecks during weeding, (ii) high cost of herbicides, (iii) lack of knowledge, and (iv) inadequate technical know-how on CA. We also confirm the existence of an adoption decay where the proportion of CA adopters reduces with the length of continuous adoption, suggesting the preponderance of dis-adoption.

Based on the results, we propose three policy recommendations to accelerate the adoption and implementation of CA: *first*, there is need to continue promoting CA using farmer-centric approaches more consistently, e.g., the host farmer approach. Using a farmer-centered approach facilitates experiential learning and can serve as a motivation for peer-to-peer exchange and learning and can reduce misinformation. The host farmer approach can be strengthened by hosting mega-demonstrations to show farmers that CA can be implemented at scale. This can further strengthen extension delivery to farmers and build trust among farmers on specific CA practices. Leveraging digital technologies for rapid and mass extension delivery is key. Second, CA promotion should allow farmers time to experiment with different CA options before adoption. A key policy question relates to the kinds of support needed in this trial-and-error period. For example, herbicides should be provided to help farmers deal with the weed pressure soon after converting from full to minimum tillage, but this will need to be complemented with training on how to use herbicides correctly to reduce side effects on human health and the environment. Other input support that may be needed in the trial stage include inputs like mechanical rippers where animal traction is unavailable, direct seeding implements, and improved leguminous crop cultivars. How to offer such support without creating economic dependence will be the work of coming years and decades. Lastly, there is need to build and strengthen farmer groups to facilitate easy access to inputs such as leguminous crop seeds for farmers practicing CA. Moreover, these farmer groups could be used as one way of sharing knowledge and information about the merits and demerits of CA and could also be used as conduits to operationalize incentive schemes such as payments for environmental services.

Acknowledgement. The authors would like to acknowledge the support provided by the officials from the Government of Malawi, Nkhotakota District Agricultural Office, Total LandCare, and the farmers from Mwansambo, Zidyana, and Mtosa EPAs. This study would not have been possible without their generous support. Particularly, households who provided access to their information, both in groups and individual interviews on the status of conservation agriculture in Nkhotakota district. We thank several research assistants who facilitated data collection during fieldwork, with enumeration leadership from Lumbani Banda, Gloria Chigona, and Madalitso Nkhata. We thank the editor and two anonymous reviewers for very constructive comments that have helped improve the paper.

Funding statement. The authors would like to recognize financial support provided by USAID through the Africa Research in Sustainable Intensification for the Next Generation (Africa RISING, AID-BFS-G-11–00002) project which funded a consortium of partners and was implemented in Nkhotakota by the International Maize and Wheat Improvement Center (CIMMYT) and national partners. Further support was received by the CGIAR Regional Research Initiative Ukama/Ustawi Diversification for resilient agribusiness ecosystems in East and Southern Africa (ESA) funded by a consortium of CGIAR funding partners and from USAID through the Southern Africa Accelerated Innovation Delivery Initiative (AID-I), Rapid Delivery Hub. Findings, interpretations, and conclusions expressed in this paper are entirely those of the authors and do not necessarily represent the views of USAID, CIMMYT, Total LandCare, or other partners.

Competing interests. None.

Ethical clearance. Not required at the time.

References

- Andersson, J.A. and D'Souza, S. (2014) 'From adoption claims to understanding farmers and contexts: a literature review of conservation agriculture (CA) adoption among smallholder farmers in southern Africa', *Agriculture, Ecosystems and Environment*, 187, pp. 116–32. https://doi. org/10.1016/j.agee.2013.08.008
- Arslan, A., Mccarthy, N., Lipper, L., Asfaw, S. and Cattaneo, A. (2014) 'Adoption and intensity of adoption of conservation farming practices in Zambia', Agriculture, Ecosystems and Environment, 187, pp. 72–86.
- Arslan, A., McCarthy, N. and Lipper, L. (2013). Adoption and intensity of adoption of conservation farming practices in Zambia. www.fao.org/ economic/esa
- Burke, M. and Lobell, D. (2010). Climate Effects on Food Security: An Overview. In: Lobell, D., Burke, M. (eds) Climate Change and Food Security. Advances in Global Change Research, vol 37. Springer, Dordrecht. https://doi.org/10.1007/978-90-481-2953-9_2
- Cairns, J.E., Hellin, J., Sonder, K., Araus, J.L., MacRobert, J.F., Thierfelder, C. and Prasanna, B. M. (2013). 'Adapting maize production to climate change in sub-Saharan Africa', *Food Security*, 5, pp. 345–360. https://doi. org/10.1007/s12571-013-0256-x
- Challinor, A.J., Watson, J., Lobell, D.B., Howden, S.M., Smith, D.R. and Chhetri, N. (2014) 'A meta-analysis of crop yield under climate change and adaptation', *Nature Climate Change*, 4(4), pp. 287–91. https://doi.org/ 10.1038/nclimate2153
- **CIAT and World Bank**. (2018) Climate-smart agriculture in Malawi. CSA country profiles for Africa series. International Center for Tropical Agriculture (CIAT); [30], Washington, D.C. 30 p.
- Dearing, J.W. (2021). 'Diffusion of Innovations' in The Oxford handbook of organizational change and innovation. https://doi.org/10.1093/oxfordhb/ 9780198845973.013.23
- Derpsch, R., Friedrich, T., Kassam, A., Hongwen, L., Derpsch, R. and Consultant, F. (2010) 'Current status of adoption of no-till farming in the world and some of its main benefits', *International Journal of Agricultural and Biological Engineering*, 3(1). https://doi.org/10.3965/j. issn.1934-6344.2010.01.001-025
- Dougill, A.J., Whitfield, S., Stringer, L.C., Vincent, K., Wood, B.T., Chinseu, E.L., Steward, P. and Mkwambisi, D.D. (2017) 'Mainstreaming conservation agriculture in Malawi: knowledge gaps and institutional

barriers', Journal of Environmental Management, 195, pp. 25-34. https:// doi.org/10.1016/j.jenvman.2016.09.076

- Eze, S., Dougill, A.J., Banwart, S.A., Hermans, T.D.G., Ligowe, I.S. and Thierfelder, C. (2020) 'Impacts of conservation agriculture on soil structure and hydraulic properties of Malawian agricultural systems', *Soil* and Tillage Research, 201, pp. 1–8. https://doi.org/10.1016/j.still.2020. 104639
- Fisher, M., Holden, S.T., Thierfelder, C. and Katengeza, S.P. (2018) 'Awareness and adoption of conservation agriculture in Malawi: what difference can farmer-to-farmer extension make?', *International Journal of Agricultural Sustainability*, 16(3), pp. 310–25. https://doi.org/10.1080/ 14735903.2018.1472411
- Genius, M., Koundouri, P., Nauges, C. and Tzouvelekas, V. (2014) 'Information transmission in irrigation technology adoption and diffusion: social learning, extension services, and spatial effects', *American Journal of Agricultural Economics*, **96**(1), pp. 328–44. https://doi.org/10.1093/ajae/ aat054
- Giller, K.E., Andersson, J.A., Corbeels, M., Kirkegaard, J., Mortensen, D., Erenstein, O. and Vanlauwe, B. (2015) 'Beyond conservation agriculture', Frontiers in Plant Science, 6, pp. 870. https://doi.org/10.3389/fpls.2015. 00870
- Grabowski, P.P. and Kerr, J.M. (2014) 'Resource constraints and partial adoption of conservation agriculture by hand-hoe farmers in Mozambique', *International Journal of Agricultural Sustainability*, **12**(1), pp. 37–53. https://doi.org/10.1080/14735903.2013.782703
- Greene, W.H. (2012) 'Econometric analysis' in *Prentice Hall*. 7th edn. (Vol. 97). pp. 721–863. Upper Saddle River. Pearson Education Limited.
- Habanyati, E.J., Nyanga, P.H. and Umar, B.B. (2020) 'Factors contributing to disadoption of conservation agriculture among smallholder farmers in Petauke, Zambia', *Kasetsart Journal of Social Sciences*, 41(1), pp. 91–6. https://doi.org/10.1016/j.kjss.2018.05.011
- Hermans, T.D.G., Dougill, A.J., Whitfield, S., Peacock, C.L., Eze, S. and Thierfelder, C. (2021) 'Combining local knowledge and soil science for integrated soil health assessments in conservation agriculture systems', *Journal of Environmental Management*, 286. https://doi.org/10.1016/j. jenvman.2021.112192
- Holden, S., Katengeza, S., Fisher, M. and Thierfelder, C. (2018) 'Can lead farmers reveal the adoption potential of conservation agriculture? The case of Malawi', *Land Use Policy*, 76. https://doi.org/10.1016/j.landusepol. 2018.04.048
- **IPCC.** (2022). Climate change 2022: impacts, adaptation and vulnerability. Available at: https://www.ipcc.ch/report/ar6/wg2/
- Ito, M., Matsumoto, T. and Quinones, M.A. (2007) 'Conservation tillage practice in sub-Saharan Africa: the experience of Sasakawa Global 2000', *Crop Protection*, 26(3), pp. 417–23. https://doi.org/10.1016/j.cropro.2006. 06.017
- Jew, E.K.K., Whitfield, S., Dougill, A.J., Mkwambisi, D.D. and Steward, P. (2020) 'Farming systems and conservation agriculture: technology, structures and agency in Malawi', *Land Use Policy*, 95. https://doi.org/10.1016/ j.landusepol.2020.104612
- Jumbe, C.B.L. and Nyambose, W.H. (2016) 'Does conservation agriculture enhance household food security? Evidence from smallholder farmers in Nkhotakota in Malawi', *Sustainable Agriculture Research*, 5(1), p. 118. https://doi.org/10.5539/sar.v5n1p118
- Kassam, A., Friedrich, T., Shaxson, F. and Pretty, J. (2009) 'The spread of conservation agriculture: justification, sustainability and uptake', *International Journal of Agricultural Sustainability*, 7(4). https://doi.org/ 10.3763/ijas.2009.0477
- Kassie, M., Teklewold, H., Marenya, P., Jaleta, M. and Erenstein, O. (2015) 'Production risks and food security under alternative technology choices in Malawi: application of a multinomial endogenous switching regression', *Journal of Agricultural Economics*, 66(3), pp. 640–59. https://doi.org/10. 1111/1477-9552.12099
- Knowler, D. and Bradshaw, B. (2007) 'Farmers' adoption of conservation agriculture: a review and synthesis of recent research', *Food Policy*, 32(1), pp. 25–48. https://doi.org/10.1016/j.foodpol.2006.01.003
- Komarek, A.M., Thierfelder, C. and Steward, P.R. (2021) 'Conservation agriculture improves adaptive capacity of cropping systems to climate stress in

Malawi', Agricultural Systems, 190. https://doi.org/10.1016/j.agsy.2021. 103117

- Kunzekweguta, M., Rich, K.M. and Lyne, M.C. (2017) 'Factors affecting adoption and intensity of conservation agriculture techniques applied by smallholders in Masvingo district, Zimbabwe', Agrekon, 56(4), pp. 330– 46. https://doi.org/10.1080/03031853.2017.1371616
- Lee, N. and Thierfelder, C. (2017). 'Weed control under conservation agriculture in dryland smallholder farming systems of southern Africa. A review' *Agronomy for Sustainable Development*, **37**, pp. 1–25. https://doi.org/10. 1007/s13593-017-0453-7
- Lobell, D.B., Burke, M.B., Tebaldi, C., Mastrandrea, M.D., Falcon, W.P. and Naylor, R.L. (2008) 'Prioritizing climate change adaptation needs for food security in 2030', *Science*, **319**(5863). https://doi.org/10.1126/science. 1152339
- Mavesere, F. and Dzawanda, B. (2022) 'Effectiveness of Pfumvudza as a resilient strategy against drought impacts in rural communities of Zimbabwe', *GeoJournal*. https://doi.org/10.1007/s10708-022-10812-3
- Mloza-Banda, H.R., Makwiza, C.N. and Mloza-Banda, M.L. (2016) 'Soil properties after conversion to conservation agriculture from ridge tillage in Southern Malawi', *Journal of Arid Environments*, 127. https://doi.org/ 10.1016/j.jaridenv.2015.11.001
- Mloza-Banda, M.L., Cornelis, W.M., Mloza-Banda, H.R., Makwiza, C.N. and Verbist, K. (2014) 'Soil properties after change to conservation agriculture from ridge tillage in sandy clay loams of mid-altitude Central Malawi', *Soil Use and Management*, **30**(4). https://doi.org/10.1111/sum.12139
- Mulimbi, W., Nalley, L., Dixon, B., Snell, H. and Huang, Q. (2019) 'Factors influencing adoption of conservation agriculture in the Democratic Republic of the Congo', *Journal of Agricultural and Applied Economics*, 51(4), pp. 622–45. https://doi.org/10.1017/aae.2019.25
- Muoni, T., Rusinamhodzi, L., Rugare, J.T., Mabasa, S., Mangosho, E., Mupangwa, W. and Thierfelder, C. (2014) 'Effect of herbicide application on weed flora under conservation agriculture in Zimbabwe', *Crop Protection*, 66, pp. 1–7. https://doi.org/10.1016/j.cropro.2014.08.008
- National Statistics Office. (2020). The Fifth Integrated Household Survey (IHS5) 2020 Report 'November Report' Published by National Statistical Office. Available at: www.nsomalawi.mw
- Ngoma, H. (2018) 'Does minimum tillage improve the livelihood outcomes of smallholder farmers in Zambia?', *Food Security*, 10(2). https://doi.org/10. 1007/s12571-018-0777-4
- Ngoma, H., Angelsen, A., Jayne, T. S. and Chapoto, A. (2021). 'Understanding adoption and impacts of conservation agriculture in eastern and southern Africa: a review', *Frontiers in Agronomy*, **3**. https://doi.org/10. 3389/fagro.2021.671690
- Ngoma, H., Mason, N.M. and Sitko, N.J. (2015) 'Does minimum tillage with planting basins or ripping raise maize yields? Meso-panel data evidence from Zambia', Agriculture, Ecosystems and Environment, 212(0), pp. 21– 9. https://doi.org/10.1016/j.agee.2015.06.021
- Ngwira, A., Johnsen, F.H., Aune, J.B., Mekuria, M. and Thierfelder, C. (2014b) 'Adoption and extent of conservation agriculture practices among smallholder farmers in Malawi', *Journal of Soil and Water Conservation*, 69(2), pp. 107–19. https://doi.org/10.2489/jswc.69.2.107
- Ngwira, A.R., Aune, J.B. and Thierfelder, C. (2014a) 'DSSAT modelling of conservation agriculture maize response to climate change in Malawi', *Soil and Tillage Research*, 143. https://doi.org/10.1016/j.still.2014.05.003
- Ngwira, A.R., Thierfelder, C. and Lambert, D.M. (2013) 'Conservation agriculture systems for Malawian smallholder farmers: long-term effects on crop productivity, profitability and soil quality', *Renewable Agriculture and Food Systems*, 28(4), pp. 350–63. https://doi.org/10.1017/ S1742170512000257
- Nkhoma, S., Kalinda, T. and Kuntashula, E. (2017) 'Adoption and impact of conservation agriculture on smallholder farmers' crop productivity and income in Luapula province, Zambia', *Journal of Agricultural Science*, 9 (9), p. 168. https://doi.org/10.5539/jas.v9n9p168
- Nyanga, P.H. (2012) 'Factors influencing adoption and area under conservation agriculture: a mixed methods approach', *Sustainable Agriculture Research*, 1(2), p. 27. https://doi.org/10.5539/sar.v1n2p27
- Olawuyi, S.O. (2019) 'Effect of adoption of alternative conservation agricultural practices on smallholder farmers' production output in South-West

Nigeria', Cogent Social Sciences, 5(1). https://doi.org/10.1080/23311886. 2019.1588447

- Pangapanga-Phiri, I. and Mungatana, E.D. (2021) 'Adoption of climate-smart agricultural practices and their influence on the technical efficiency of maize production under extreme weather events', *International Journal of Disaster Risk Reduction*, 61. https://doi.org/10.1016/j.ijdrr.2021. 102322
- Pangapanga-Phiri, I., Mungatana, E.D., Pangapanga, L. and Nkoka, F.S. (2023). 'Understanding the impact of sustainable landscape management on farm productivity under intensifying tropical cyclones in Southern Malawi', *Tropical Cyclone Research and Review*. https://doi.org/10.1016/j. tcrr.2023.02.002
- Penot, É., Domas, R., Fabre, J., Poletti, S., Macdowall, C., Dugué, P. and Le Gal, P.Y. (2015) 'Le technicien propose, le paysan dispose. Le cas de l'adoption des systèmes de culture souscouverture végétale au lac Alaotra, Madagascar', *Cah Agric*, 24, pp. 84–92. https://doi.org/10.1684/agr.2015.0745
- Rogers, E.M., Singhal, A. and Quinlan, M.M. (2019). 'Diffusion of innovations' in An integrated approach to communication theory and research. 3rd edn, pp. 1–20. https://doi.org/10.4324/9780203710753-35
- Roques, S.E., Kindred, D.R., Berry, P. and Helliwell, J. (2022) 'Successful approaches for on-farm experimentation', *Field Crops Research*, **287**. https://doi.org/10.1016/j.fcr.2022.108651
- Schlenker, W. and Lobell, D.B. (2010) 'Robust negative impacts of climate change on African agriculture', *Environmental Research Letters*, 5(1). https://doi.org/10.1088/1748-9326/5/1/014010
- Shahzad, N. and Amjad, M. (2022). 'Climate change and food security in Pakistan' in World sustainability series. https://doi.org/10.1007/978-3-030-98617-9_33
- Steward, P.R., Dougill, A.J., Thierfelder, C., Pittelkow, C.M., Stringer, L.C., Kudzala, M. and Shackelford, G.E. (2018) 'The adaptive capacity of maizebased conservation agriculture systems to climate stress in tropical and subtropical environments: a meta-regression of yields', Agriculture, Ecosystems and Environment, 251, pp. 194–202. https://doi.org/10.1016/j.agee.2017.09.019
- Tambo, J.A. and Mockshell, J. (2018) 'Differential impacts of conservation agriculture technology options on household income in sub-Saharan Africa', *Ecological Economics*, 151, pp. 95–105. https://doi.org/10.1016/j. ecolecon.2018.05.005
- Thierfelder, C., Baudron, F., Setimela, P., Nyagumbo, I., Mupangwa, W., Mhlanga, B., Lee, N. and Gérard, B. (2018). 'Complementary practices supporting conservation agriculture in southern Africa. A review', Agronomy for Sustainable Development, 38. https://doi.org/10. 1007/s13593-018-0492-8
- Thierfelder, C., Bunderson, W.T., Jere, Z.D., Mutenje, M. and Ngwira, A. (2016a) 'Development of conservation agriculture (CA) systems in Malawi: lessons learned from 2005 to 2014', *Experimental Agriculture*, 52 (4), pp. 579–604. https://doi.org/10.1017/S0014479715000265

- Thierfelder, C., Chisui, J.L., Gama, M., Cheesman, S., Jere, Z.D., Trent Bunderson, W., Eash, N.S. and Rusinamhodzi, L. (2013) 'Maize-based conservation agriculture systems in Malawi: long-term trends in productivity', *Field Crops Research*, 142. https://doi.org/10.1016/j.fcr.2012.11.010
- Thierfelder, C., Matemba-Mutasa, R. and Rusinamhodzi, L. (2015a) 'Yield response of maize (*Zea mays* L.) to conservation agriculture cropping system in Southern Africa', *Soil and Tillage Research*, 146(PB), pp. 230–42. https://doi.org/10.1016/j.still.2014.10.015
- Thierfelder, C. and Mhlanga, B. (2022) 'Short-term yield gains or long-term sustainability?—a synthesis of conservation agriculture long-term experiments in Southern Africa', Agriculture, Ecosystems and Environment, 326. https://doi.org/10.1016/j.agee.2021.107812
- Thierfelder, C., Mhlanga, B., Ngoma, H., Marenya, P., Matin, A., Tufa, A., Alene, A. and Chikoye, D. (2024) 'Unanswered questions and unquestioned answers: the challenges of crop residue retention and weed control in Conservation Agriculture systems of southern Africa', *Renewable Agriculture* and Food Systems, 39. https://doi.org/10.1017/S1742170523000510
- Thierfelder, C., Mupangwa, W., Chivenge, P., Rosenstock, T., Lamanna, C. and Eyre, J. (2017). 'How climate-smart is conservation agriculture (CA)? its potential to deliver on adaptation, mitigation and productivity on smallholder farms in southern Africa', *Food Security*, 9(3). https://doi.org/10. 1007/s12571-017-0665-3
- Thierfelder, C., Rusinamhodzi, L., Ngwira, A. R., Mupangwa, W., Nyagumbo, I., Kassie, G. T. and Cairns, J. E. (2015b). 'Conservation agriculture in Southern Africa: advances in knowledge', *Renewable Agriculture* and Food Systems, 30. https://doi.org/10.1017/S1742170513000550
- Thierfelder, C., Rusinamhodzi, L., Setimela, P., Walker, F. and Eash, N. S. (2016b). 'Conservation agriculture and drought-tolerant germplasm: reaping the benefits of climate-smart agriculture technologies in central Mozambique', *Renewable Agriculture and Food Systems*, 31(5). https://doi. org/10.1017/S1742170515000332
- Tsegaye, W., LaRovere, R., Mwabu, G. and Kassie, G. T. (2017). 'Adoption and farm-level impact of conservation agriculture in Central Ethiopia', *Environment, Development and Sustainability*, 19(6). https://doi.org/10. 1007/s10668-016-9869-5
- Tufa, A., Kanyamuka, J., Alene, A., Ngoma, H., Marenya, P.P., Thierfelder, C., Banda, H. and Chikoye, D. (2023) Analysis of adoption of conservation agriculture practices in southern Africa: a mixed-method approach.
- Wang, G., Lu, Q. and Capared, S.C. (2020) 'Social network and extension service in farmers' agricultural technology adoption efficiency', *PLoS ONE*, 15 (7 July). https://doi.org/10.1371/journal.pone.0235927.
- Yu, P. (2022). 'Diffusion of innovation theory', *Implementation Science: The Key Concepts*. https://doi.org/10.4324/9781003109945-16
- Zhang, X. (2018). 'Frugal innovation and the digital divide: developing an extended model of the diffusion of innovations', *International Journal of Innovation Studies*, 2(2). https://doi.org/10.1016/j.ijis.2018.06.001