Paleobiology

cambridge.org/pab

Invited Article

Cite this article: Simpson C, Halling A, Leventhal S (2024). Levels of selection and macroevolution in organisms, colonies, and species. *Paleobiology* 1–9. https://doi.org/10.1017/pab.2024.12

Received: 15 November 2023 Accepted: 8 March 2024

Corresponding author:

Carl Simpson;

Email: carl.simpson@colorado.edu

© The Author(s), 2024. Published by Cambridge University Press on behalf of Paleontological Society. This is an Open Access article, distributed under the terms of the Creative Commons Attribution-NonCommercial-NoDerivatives licence (http://creativecommons.org/licenses/by-nc-nd/4.0), which permits non-commercial re-use, distribution, and reproduction in any medium, provided that no alterations are made and the original article is properly cited. The written permission of Cambridge University Press must be obtained prior to any commercial use and/or adaptation of the article.







Levels of selection and macroevolution in organisms, colonies, and species

Carl Simpson^{1,2} , Andrea Halling^{1,3} and Sarah Leventhal¹

¹Department of Geological Sciences, University of Colorado, Boulder, Boulder, Colorado 80309, U.S.A.

²University of Colorado Museum of Natural History, Boulder, Colorado 80309, U.S.A.

³Department of Ecology and Evolution, University of Colorado, Boulder, Boulder, Colorado 80309, U.S.A.

Non-technical Summary

Evolutionary success comes to the selfish—or so most of us are taught. Those organisms that reproduce most will of course be better represented in future generations. Current theory has had great success in understanding much of evolution, but it hits a wall when it comes to understanding how ancestrally solitary organisms can aggregate to form new wholes. Current theory expects that the evolution of new wholes is undermined by the selfishness of the parts; if the parts keep reproducing, an emergent whole cannot originate. Yet every animal is a living contradiction of current theory. During development, animal cells divide in the same way their solitary ancestors reproduced, while concurrently the whole animal reproduces itself.

Abstract

The fitness of groups is often considered to be the average fitness among constituent members. This assumption has been useful for developing models of multilevel selection, but its uncritical adoption has held back our understanding of how multilevel selection actually works in nature. If group fitness is only equal to mean member fitness, then it is a simple task to erode the importance of group-level selection in all multilevel scenarios—species selection could then be reduced to organismal selection as easily as group selection can. Because selection from different levels can act on a single trait, body size, for example, there must be a way to translate one level of fitness to another. This allows the calculation of the contributions of selection at each level. If high-level fitness is not a simple function of member fitness, then how do they interlace? Here we reintroduce Leigh Van Valen's argument for the inclusion of expansion as a component of fitness. We show that expansion is an integral part of fitness even if one does not subscribe to the energetic view of fitness from which Van Valen originally derived it. From a hierarchical perspective, expansion is the projection of demographic fitness from one level to the next level up; differential births and deaths at one level produce differential expansion one level above. Including expansion in our conceptual tool kit helps allay concerns about our ability to identify the level of selection using a number of methods as well as allowing for the various forms of multilevel selection to be seen as manifestations of the same basic process.

Are Levels Important?

Of all the ways of thinking of levels in evolutionary biology (Stanley 1975; Van Valen 1975; Eldredge 1979; Lieberman et al. 1993), the evolutionary transitions in individuality (Buss 1987; Maynard Smith and Szathmáry 1995; Michod 1999) highlight just how tricky it is to make sense of the nature of levels and their formation. These specific transitions share the characteristic of the whole consisting of parts with a free-living ancestry. A rich set of empirical examples occur, but there are not enough transitions at a single level to develop a fully satisfying account of the evolution of new levels. For example, we do not know how nascent multicellularity provides an advantage over unicellular competitors (Fenchel 2019; Koehl 2021; Simpson 2023), nor do we know if division of labor in terms of multiple cell types is ancestral or derived (Sebé-Pedrós et al. 2017). These are two important examples, and no doubt other important features of the transition to multicellularity would be discovered if more examples of transitions to new levels are discovered in nature or evolved in the lab (e.g., Bozdag et al. 2021; Halling et al. 2024).

In this paper, we compare two transitions in individuality from an empirical perspective—building off our own work—to develop some insights about just how important hierarchical structure is for the evolution of organisms. We hope to elucidate the varied ways in which evolutionary transitions in individuality and coloniality can occur through examining characteristics of volvocine algae and colonial bryozoans.

What follows is a sketch of the empirical utility of what paleobiologists call the "emergent fitness" perspective (Lloyd and Gould 1993; Grantham 1995; Gould and Lloyd 1998). There



are other concepts of levels and what makes them identifiable or important, such as the emergent trait approach (Grantham 1995). We focus on tracking the evolution of fitness as it emerges. While the approach we outline may seem like a small conceptual advance, we have found that it has opened the door to more and easier empirical work, including theoretical and experimental ties to life history and metabolic theory (White et al. 2022). One consequence we hope will follow from our approach is the broadening of what organisms we consider to be at or near a major transition. For example, it is common to focus on the "complex" multicellular groups (Knoll 2011) to understand the evolution of multicellularity (Simpson 2011). But there are many other multicellular species and lineages (Bonner 2001; McShea 2001; Costa 2006; McShea and Simpson 2011; Herron et al. 2013; Niklas and Newman 2013) that do not possess germ-soma division of labor yet have much to teach, not just about multicellularity but also about how transitions occur. And engaging with these empirical examples should help untangle the conceptual issues around levels of selection, particularly when a new level of fitness is gained. Moreover, these questions are especially tractable with experimental evolution (Pentz et al. 2020, 2023; Bozdag et al. 2023; Conlin and Ratcliff 2023; Pineau et al. 2023; Zamani-Dahaj et al. 2023; Halling et al. 2024). With the framework we present of tracking fitness at multiple levels, we have a single quantitative method to probe the hierarchical structure of organisms (and species). One hope is that we can use this method to quantify the difference between simple colonies and complex multicellular organisms and the relative contribution of species selection and organismal selection to large-scale trends.

Emergent Fitness Is More Than Births and Deaths

Evolutionary success comes to the selfish—or so most of us are taught. Organisms that reproduce more will of course be better represented in future generations. Current theory has had great success in understanding much of evolution, but it cannot explain how ancestrally solitary organisms can aggregate to form new wholes. Current theory expects that the evolution of new wholes is undermined by the selfishness of the parts; if the parts keep reproducing, an emergent whole cannot originate. Yet every animal is a living contradiction of current theory. During development, animal cells divide in the same way their solitary ancestors reproduced, while concurrently the whole animal reproduces itself.

It is not that our theories are wrong; it is just that what we traditionally call evolutionary success is an overly myopic view. In the formulation we present here, one that is explicitly hierarchical in structure, we consider three general ways for frequencies of units to increase over time and so be considered successful: (1) differential persistence of units, (2) differential multiplication of units, and (3) differential expansion of units. Any combination of these can occur. Only the first two aspects of selection are incorporated into current theory. Expansive fitness looks, from the higher level, like growth. But from the lower level, it appears orthodox, as the differential multiplication of parts. Once one adopts a hierarchical framework, one can incorporate the notion of expansive fitness easily and naturally.

Expansion allows us to translate units of fitness at one level into units at another. Population growth at one level is expansion at the next level up. You can see expansion in action during animal development: through cell division, the animal grows. Metazoans derive from single-celled ancestors, and the

ancestral fitness, cell division, is joined by fitness at the whole-animal level

The important role of differential expansion in evolution has barely been recognized, even though it has long been associated with thought on levels of selection. Expansion may also be the most common mode of multilevel selection (Van Valen 1975, 1976; Simpson 2011). Lyell (1832) was the first proponent, evoking the differential expansion of species by competition as a mechanism for faunal turnover. Van Valen (1973, 1975, 1976, 1989, 1991) re-derived and named expansion from his energetic notion of fitness. Using energy control as a yardstick for fitness frees us from counting individual organisms and makes it evident that there are many ways for natural selection to change the frequency of traits in a population over time. The familiar differential persistence and multiplication can do it easily. So too can differential changes in the size of units in a population. Van Valen's contribution to our understanding of levels of selection has been neglected, possibly due to the conceptual hurdle involved in adopting his energy notion of fitness. But Van Valen's contributions align well with Leo Buss's many insights about the evolution of individuality. Although Van Valen's energy view is useful, and may be correct, we do not have to adopt it to use expansion.

Expansion makes multilevel selection easier. Here is how it works.

Expansion Above, Demography Below

The demographic processes of birth and death that occur within a population determine how the size of that population will change over time. If there are more births than deaths, the population grows; if deaths outnumber births, the population will shrink. The net population growth rate is equal to the average birth rate minus the average death rate for constituent members. Populations grow and shrink depending on the demographic activities of their constituents.

Multiplication, where births are involved, and persistence, where deaths are involved, make up the two usual components of demographic fitness. These aspects of fitness can vary among phenotypically varying members of a population. A consequence of this fitness variation is that the frequencies of each phenotype within the population can evolve.

Now take two populations. These populations differ from each other by varying in either the set of phenotypes that their members have or in the relative fitnesses of their members' phenotypes. As a consequence of the fitnesses of members within each population, the two populations will grow at different rates.

If the variation among demographic fitnesses is caused by variation in some phenotype, then natural selection occurs. There is nothing new here. This is just the standard view of natural selection in populations. But zoom out and focus on the whole population. From this view, no group divides or disintegrates, it just changes size. Normally, such a change in size is not called natural selection, even if it nearly satisfies the basic criteria for natural selection outlined by Lewontin (1970) of variation, heredity, and differential reproductive success. Here, all reproduction that does occur takes place among the constituents of a group. Yet the group expands, and its size may very well have ecological and evolutionary significance (Van Valen 1989).

There is no substantive difference between focusing on the member or the group levels in this analysis; rather, it illustrates an important point about expansion and group-level fitness. Traditionally, group fitness is taken to be equal to the mean member fitness (termed the Group Mean Fitness Orthodoxy, for an in-depth review and discussion, see Okasha 2006). But distinguishing between the expansive and demographic components of fitness shows how limited this assumption is. Reproduction is different from growth, and we should not automatically equate them, even though they can be correlated in many organisms. Rather, as we shall argue, the breaking of their relationship is a crucial step in the evolution of new levels or organization.

From a conceptual point of view, expansion is likely to be important in the shift from multilevel selection type 1 (MLS1) to type 2 (MLS2) (Eldredge 1979; Damuth and Heisler 1988; Okasha 2006). Damuth and Heisler (1988) clarified the key differences between the group selection and paleobiological speciesselection frameworks. In MLS1, group fitness is a function of the average fitness of group members. A Gonium colony, for example, develops eight cells that eventually form eight colonies. In contrast, for MLS2, the fitness of the whole group is its own quantity, independent of the fitnesses of members. This was first recognized as the disconnection between speciation and extinction rates and organismal fitness in the paleobiological literature on species selection (Eldredge and Gould 1972; Stanley 1975, 1979; Arnold and Fristrup 1982; Vrba and Gould 1986; Gould and Eldredge 1988; Grantham 1995). In major transitions, such as the origin of multicellularity and coloniality, the dominant level of fitness shifts to the new hierarchically more-inclusive level in a way that seems to match the shift from MLS1 to MLS2 (Okasha 2006).

This shift is commonly thought to occur through the suppression of the lower level of fitness (Michod 1999; Okasha 2006; Abbot et al. 2011). But that is not the only evolutionary path open to organisms undergoing a major transition (Simpson 2011, 2012; Simpson et al. 2020). Recall Lewontin's (1970) criteria for evolution by natural selection: variation, inheritance, and differential success. Evolution by natural selection will not occur if any of those three criteria are absent. Suppression of the lower level of fitness occurs by limiting differential success of constituents. But the suppression of inheritance at the lower level also occurs. For example, in the colonial bryozoan Stylopoma, heritability at the lower part level is lost (Simpson et al. 2020), while heritability at the level of the colony occurs (Simpson et al. 2020; Leventhal et al. 2023). With this, the evolutionary potential of the parts is neutralized, but their ability to increase in numbers remains. In the example of Stylopoma, the loss of heritability permits the growth of the colony by differential birth and death of zooids, and with the presence of heritability and fitness at the colony level (Simpson et al. 2020; Leventhal et al. 2023), evolution occurs at the level of the colony. Both the Stylopoma example and the thought experiment considering a case in colonies where growth is important for ecological (and therefore evolutionary) success highlight just how easy transitions to new levels of organization can be. They also impart a sense of the evolutionary paths open to undergo a transition. Selection (in our broader sense) at a higher level occurs right away, once zooids remain connected together.

To illustrate the potential evolutionary paths open for transitions, we plot in Figure 1 an illustration and comparison of the differences between MLS1 and MLS2. We simplify things by ignoring inheritance and variability and focus on just two levels of population growth rate. Along the x-axis is the growth rate of the members (e.g., the individual *Chlamydomonas* cells or single cells within a *Gonium* colony), and along the y-axis is the growth

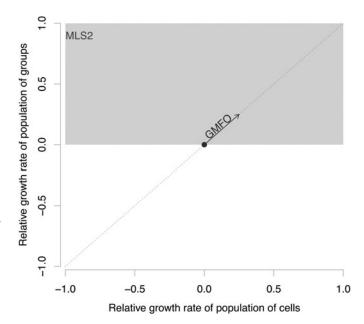


Figure 1. An illustration of a quantitative way to distinguish between group mean fitness orthodoxy (GMFO) encompassed by multilevel selection type 1 (MLS1) and multilevel selection type 2 (MLS2). GMFO occurs when group fitness is equal to the average member fitness and here would plot along the one-to-one line. In contrast, the group fitness in MLS2 is independent of the member fitness. In both, for groups to evolve, they need to increase the relative growth rate of populations of groups, so both require an increase along the y-axis. GMFO is constrained in its path, but MLS2 can occur anywhere within the gray area.

rate of the whole (populations of cells for the unicellular Chlamydomonas or populations of colonies for Gonium and Volvox). In MLS1, group fitness is defined to be equal to the average fitness of members (Okasha 2006), thus evolution under MLS1 is bound to be along the diagonal, where growth rates at the level of the whole are equal to the average growth rate of the parts. And only when a selection gradient moves up toward higher fitnesses, signified by the arrow in the Figure 1, does evolution occur at the group level. The situation for MLS2 is starkly different. MLS2 has no constrained definition equating finesses at the two levels (Damuth and Heisler 1988; Okasha 2006; Simpson 2011), and evolution of the group will occur if selection acts to move from central point in Figure 1 to anywhere within the gray box. This area has a net positive fitness at the level of the whole, and it does not matter what the part-level fitness does, including evolution along the left side of the graph, where the growth rate of constituents can decrease.

If the part-level fitness is freed up, as with the example of *Stylopoma*, and lacks evolutionary potential from a loss of heritability, then the demographic pattern shown on the x-axis of Figure 1 becomes a measure of growth of individual colonies.

The Decoupling of Fitnesses across Multicellular Volvocine Algae and Bryozoan Colonies

The shift from MLS1 to MLS2 and the accompanying redirection of part-level fitness into growth can easily be seen empirically in the volvocine algae and in the colonial bryozoans. In Figure 2, we plot growth rates for colonies against the growth rates of populations of colonies (similar to the plot in Fig. 1). The diagonal line signifies an MLS1 situation in which the growth rate of

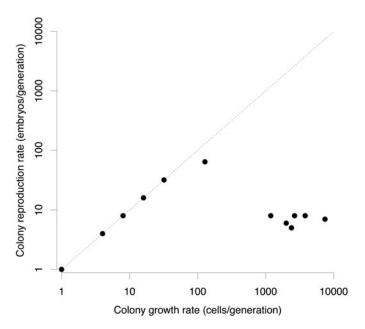


Figure 2. The cell- and colony-level demographics of 12 species of volvocales algae. The diagonal one-to-one line here is similar to that in Fig. 1, where multilevel selection type 1 (MLS1) is constrained to operate. In the volvocales, we can observe a shift from an MLS1-dominated situation in *Chlamydomonas*, *Tetrabenia*, *Gonium*, and *Pandorina*. However, *Pleodorina* and species of *Volvox* plot within an off-diagonal region characterized by multilevel selection type 2 (MLS2), where colony reproductive rates are independent of a colony's somatic growth. Data from Koufopanou (1994).

populations of colonies is equal to the growth rate of cells (or zooids) within the colony corresponding to the Group Mean Fitness Orthodoxy.

The volvocine algae include unicellular, simple colonial, and multicellular species such as those in the polyphyletic genus *Volvox*. Using cell number data from Koufopanou (1994), we plot the pattern of somatic growth rate and colony reproductive rate for a dozen species of volvocales (Fig. 2). In the unicellular *Chlamydomonas*, its asexual life cycle involves the division of the mother cell into 4, 8, and, rarely, up to 32 daughter cells that break out of the extracellular membrane before dispersing as unicells (Kirk 1998), and so it plots on the one-to-one line in Figure 2. Similarly, in the multicellular *Gonium*, each cell of the colony divides into a typically eight-celled offspring colony before dispersing as a unit. In *Gonium*, all constituent cells give rise to new colonies, and so it is a clear example of MLS1, as the cell-level growth rate is equal to the colony-level growth rate.

This coupling between fitness at the cell and colony levels continues with other volvocales genera such as *Pandorina*, but begins to break down with the genus *Pleodorina*, which consists of equal numbers of somatic and germ cells. Only the germ cells give rise to the next generation of *Pleodorina* colonies. This pattern is also broken in species of *Volvox*, with strong differentiation between germ and somatic cells. In these species, the number of offspring colonies is a function of the number of germ cells, whereas the number of somatic cells is independent and much larger (Fig. 2).

Two aspects of this pattern are important. First, from the perspective of MLS2, it is important that the fitness at the colony level is now decoupled from the fitness of cells. This occurs when species begin to plot off the one-to-one line in Figure 2 in the genera *Pleodorina* and *Volvox*. The number of offspring

that a Volvox colony can produce may be correlated with the size of the colony, but it is not determined by colony size alone. Second, it is not as if the somatic cells are unimportant. From an expansion point of view, the number of somatic cells is variable, and the overall size of the colonies is a function of that somatic growth. Moreover, there is more variation in somatic cell numbers among species of Volvox than there is in the number of germ cells (and therefore offspring colonies) they produce. This is a surprising pattern: colony-level reproductive rates are highest in genera such as Eudorina that fall along the one-to-one line (indicating they are in MLS1 mode). With the shift to MLS2, a drop in colony-level reproductive rates is matched with more than an order-of-magnitude increase in somatic growth rates. Evolution along these lines would not be possible in conventional thinking. But with our multilevel view of expansion, it is easy to understand that this decrease of offspring colony production is not a sacrifice of fitness because of the importance of colony size to motility and resource acquisition (Short et al. 2006; Solari et al. 2006a,b; Simpson 2021; Crockett et al. 2023; Halling et al. 2024). The expansive component of fitness (represented by the frequency of somatic cells) still remains and is therefore of critical evolutionary importance as a phenotype. So it is not the germ-soma division that strictly drives a Volvox colony to evolve in an MLS2 mode; rather, an MLS2 mode occurs due to the trade-off between colony size and colony reproductive rate. To us, at least, this makes it easier to understand that the germ-soma division acts more for structuring patterns of inheritance than it does for modulating the shift from MLS1 to MLS2 (Simpson 2011, 2012; Simpson et al. 2020).

The colonial bryozoans also plot in the region of the graph, signifying a disconnect between growth rates and reproductive rates (Fig. 3). Unfortunately there are no solitary relatives to serve as points of comparison, but data from five living Caribbean species (Jackson and Wertheimer 1985) show that growth rates, in terms of zooids added to the colony per day, are larger than the daily rate of larval production recorded by the presence of ovicells, which are reproductive members of colonies. As with species within the volvocales, these bryozoans are clearly operating under an MLS2-type situation, with colony fitness and evolution occurring primarily at the colony level. The asexual reproduction of zooids is likewise now expressed phenotypically as growth rates of the colony.

Occupancy in Macroevolution

The existence of morphological stasis within species is the main piece of evidence that requires microevolution to be screened off from and independent of macroevolution (Eldredge and Gould 1972; Gould 2002). Stasis is common in nature (Hunt 2007) and acts to isolate evolution within species from the macroevolutionary processes acting among species (Stanley 1975). Although stasis is not necessary for species selection to operate, stasis does simplify the action of species selection (Simpson 2017). Conceptually, stasis neutralizes within-species change, allowing among-species evolutionary processes to act. This is akin to the traditional thinking of germ-soma division of labor, which neutralizes any within-organism change and permits among-organism selection to act. Is there any pattern at this species scale that resembles expansion? Perhaps the rise and fall of geographic range size (Jernvall and Fortelius 2004; Foote 2007; Foote et al. 2007; Liow and Stenseth 2007; Liow et al. 2010) may be a species-level manifestation of expansion.

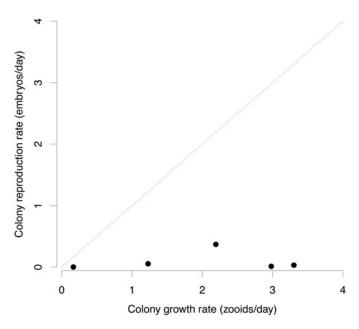


Figure 3. The zooid- and colony-level demographics of five species of cheilostome bryozoans. The diagonal one-to-one line here is similar to that in Fig. 1, where multilevel selection type 1 (MLS1) is constrained to operate. All bryozoan species plot in the off-diagonal region where multilevel selection type 2 (MLS2) dominates and maintain significant colony growth through the option of zooid birth and death rates.

Geographic ranges are not static, but rather tend to expand and contract symmetrically over the duration of genera and species. This specific rise and fall pattern is difficult to explain by physical processes that unfold over long timescales, such as changes in habitat area or climate, because taxa at different stages in their duration are not affected by these changes in the same way. Unless all taxa are the same age when environments change extent (as could be the case with the turnover pulse hypothesis [Vrba 1993, 2005]), a drastic reduction in range size due to a regression, for example, will be experienced by old and young taxa and therefore spreads the effects of one event over the whole path of the rise and fall pattern. This does not preclude a physical control of the absolute magnitude of geographic range size or of the number of species rising or falling in range size at any point in Earth history (Spiridonov et al. 2020, 2022; Spiridonov and Eldredge 2024).

We do suspect that biotic interactions may have the power to limit ranges so that genera keep the geographic ranges of others at bay. Biotic interactions also vary over the duration of a taxon as it evolves and the composition of its community shifts, which may provide a mechanism for the expansion and contraction of geographic range over time. The biotic nature of the rise and fall pattern has not been demonstrated, and a likely alternative is that this is just due to averaging random walks (Foote 2007; Foote et al. 2007). Yet these rise and fall patterns predict an individual taxon's extinction (Jernvall and Fortelius 2004; Tietje and Kiessling 2013; Kiessling and Kocsis 2016; Žliobaitė et al. 2017), which suggests more signal than noise in the patterns. More work is needed to test for the role of biotic interactions in determining range sizes.

If this pattern is biotic in origin, then geographic occupancy represents a quantifiable measure of microevolution within species, even if those species exhibit morphological stasis, and an opportunity to further develop a quantitative theory of how species selection and microevolution interact (Jablonski 2017a,b;

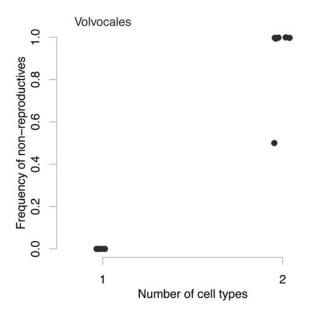
Simpson 2017) that is equivalent to the quantitative theory of organismal and colonial multilevel selection with expansion, persistence, and multiplication outlined earlier. Much like the role of sterile workers in the conventional thinking in the evolution of eusociality, stasis does not permit the contribution of microevolutionary change to macroevolutionary trends, because there is no within-species change. Instead, geographic range size evolution could well be a species-level version of expansion, because range size increases tend to be associated with the abundance of individuals of a species present in time. The main drivers of a large-scale trend may be species-level selection, but the role of species-level expansion could also be important through the covariance of geographic range size with extinction and speciation rates (Payne and Finnegan 2007) and inheritance of range sizes among species (Jablonski 1987; Hunt et al. 2005).

Adaptation and Multilevel Selection

The number of cell types in multicellular organisms and body types in colonial invertebrates is a convenient measure of the amount of adaptation that has taken place at the level of the group (Bell and Mooers 1997; McShea 2001; McShea and Changizi 2003; McShea and Simpson 2011; Simpson 2012). The majority of colonial animals possess only one body type (e.g., either polymorph types in bryozoans or caste types in eusocial insects), and the majority of multicellular organisms possess only one to seven cell types (Simpson 2012). When new cell or body types do evolve, reproductive division of labor always evolves first (Simpson 2012) and, as such, would plot off the MLS1 one-to-one line in Figures 1–3 and well within the MLS2 territory.

Simpson (2012) compiled the relative frequency of reproductive and non-reproductive members and the number of body types for colonial animals. Using the bryozoan component of his dataset and data from volvocales (Koufopanou 1994), we can compare among species the number of body types (or cell types for volvocales) in a colony and the relative frequency of non-reproductive members (Fig. 4). The relative frequency of non-reproductive members measures the distance from the MLS1 one-to-one line: for MLS1 species, the frequency of nonreproductive members will be 0, but for those species far into the MLS2 area, the frequency can range from nonzero to an asymptote near 1. We find hints that the more cell types in volvocales and body types in bryozoans, the rarer reproductive members become (Fig. 4). This means that the more colony-level adaptation that occurs, the deeper into MLS2 territory (farther from the MLS1 line) the species sits. While this metric does not take into account the absolute size of the colony, it does mean that the somatic part of the colony become numerically dominant.

But can species selection lead to adaptation at the species level? Given that species selection is common (Simpson and Müller 2012), species-level traits can be heritable (Jablonski 1987; Hunt et al. 2005), and extinction and speciation are unlikely to be a function of organismal fitness (Simpson 2016), could populations of species not evolve adaptations? Here, we suspect Gould (2002) is right, that the population size of species involved is too small for effective selection. Moreover, the constituent organisms of a species can and do evolve, even if stasis is a common feature (Hunt 2007; Hunt et al. 2015). In this way, species selection is different from the evolution of colonies, because in colonies, the heritability of members is neutralized (Simpson et al. 2020). What is then likely to occur in cases of species selection is an interaction



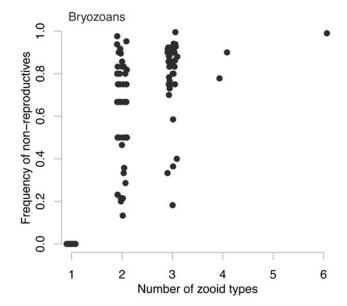


Figure 4. Patterns of group-level adaptation as a function of the relative frequency of non-reproductive colony members for both volvocine algae and bryozoans. Data from Koufopanou (1994) and Simpson (2012).

between the species and organismal levels rather than a clearly dominant level, as is the case in colonial animals. One example of this interplay between levels is in the evolution of photosymbiosis and coloniality in scleractinian corals (Simpson 2013). In this two-level and multivariate case, species selection acts in opposition to the phenotypic variation determined by organismal microevolution, and the result is a non-trend where, for 200 Myr, 50% of all species are photosymbiotic.

It is easier for levels of selection to be oppositional when phenotypes are multivariate (Lande and Arnold 1983; Simpson 2013, 2017). Additionally, the fact that the coral photosymbiosis example is structured the way it is, because two species (host and symbiont) potentially interact at cross-purposes, suggests that other symbioses might also be prone to similar constraints on their macroevolution. If true, then constraints due to the inherently multivariate selection on species pairs may explain the relative rarity of symbiotic clades over macroevolutionary timescales. Although symbioses are extremely common across the tree of life, individual clades with symbiotic species are often species poor, as, for example, in bivalves (Vermeij 2013). At the same time, our levels of selection view also highlights how special clades with ubiquitous symbionts, such as eukaryotes, are, because these transitions must have involved an evolutionary discovery that overcame the dual challenges inherent in multivariate and multilevel selection.

Fitness Is a Vector

The clean hierarchical relationship between expansion and demographic fitness among two adjacent levels makes it easy to shift conceptual focus between the part level and the level of wholes. But this view has some consequences that require consideration.

Fitness is usually assumed to be a scalar, expressible by a single number. Each organism (or other unit) has a propensity to contribute to the future only by reproducing or persisting. The usual demographic aspects of fitness, reproduction and persistence, can easily be multiplied to give the total fitness of the unit. Fitness, in the traditional scalar view, is the product of reproduction and

persistence and may be modified by adding or subtracting any group selection that may occur. But growth too can influence the contribution of an evolutionary entity to the future. In most familiar organisms, say a blue jay or a puppy, this is not a reasonable approximation, because whatever growth, and therefore expansive fitness, accrues in an organism is lost when it dies. But consider a colonial organism with indeterminate growth such as a bryozoan to see how growth can be important. One large bryozoan colony can easily contain as many zooids as 100 small colonies and can even persist for many hundreds or thousands of zooid generations. Differential colonial growth can influence the frequency of traits in a population as readily as differential reproduction does because of the ecological importance of overgrowth interactions (Buss and Jackson 1979; McKinney and Lidgard 1992; Lidgard et al. 1993, 2021; Jablonski et al. 1997; Sepkoski et al. 2000; Liow et al. 2016, 2017, 2019). This example also highlights the hierarchical relationship between expansion and demographic fitness components; zooid-level demography leads to colony growth.

The hierarchical equivalence between expansion and demographic fitness is not evidence against a higher level of selection. Rather, it allows us to translate fitness at one level to fitness at the next level up in a clean and clear way. Expansion is the projection of the reproductive and persistence aspects of fitness of the parts onto the whole. In the absence of these two fitness components of the whole, the whole still has expansive fitness. But even if the whole multiplies, it may still expand. At each level, all three components of fitness, the two demographic components of persistence and multiplication and the one expansive component, are independent of each other. There may of course be interactions between components, but they are neither universal nor necessary.

This hierarchical relationship between fitness at many levels makes clear that the usual conception of fitness as a single scalar value is erroneous. The demographic processes of selection at each of multiple levels can be and often are decoupled from one another. Each level contributes its own value to a vector of fitness. Here, each element of the vector of fitnesses measures

the fitness of a single level. The expansive component of fitness at one level is equal to the demographic components one level down and is recorded in the element in the vector representing fitness one level down. Van Valen (2003) argued for considering that fitness is a vector, each element corresponding to a timescale of evolution. These concepts are related to each other because, for the most part, higher levels of selection take place over longer timescales.

Conclusions

The conceptual advance of Damuth and Heisler (1988) came from recognizing the key differences between models of kin selection and altruism (in MLS1) and those for species selection (MLS2). For major transitions generally, it is likely that there is a shift from MLS1 to MLS2 (Okasha 2006). We see this in Figure 2 for the volvocales.

Nevertheless, how the shift from MLS1 to MLS2 occurs has been challenged by conceptual issues focused on how the cells or animals within a colony lose their fitness (Okasha 2006) rather than how a new level of fitness is gained. We see in *Volvox* and bryozoan colonies that new levels of fitness are gained once reproductive division of labor evolves (Figs. 2, 3). With expansion, Van Valen (1976, 1989, 1990) shows us another way to understand this shift that does not require colony members to be sterile or lose their reproductive abilities. With expansion, colony members can maintain reproductive abilities, but evolution can occur at the level of the colony, if the colony is the dominant level of heritability (Rice 2004; Simpson 2012; Simpson et al. 2020; Leventhal et al. 2023).

Similarly, species selection and related phenomena such as the effect hypothesis (Vrba 1980) or species sorting (Vrba and Gould 1986) are mired in conceptual issues that echo those that surround the major transitions. Species selection and the heritability of species-level traits seem to have all the ingredients to produce macroevolutionary trends. Yet trends are relatively rare given how common differential rates of speciation and extinction are—even for traits such as geographic range that are known to have some heritability (Jablonski 1987; Hunt et al. 2005). We suspect that this pattern among macroevolutionary trends mirrors the frequencies of major transitions that unambiguously result in complex multicellularity or eusociality. The clearest patterns of higher levels of selection are those in which there is no ambiguity in what levels are acting; in nature, those situations may, in fact, be rare. Moreover, once the spatial or temporal scale of the clade of species becomes large enough, interactions and competition among species' populations, termed "avatars" by Damuth (1985), may start to dominate and erode any directional trends in a way similar to the variable magnitude and direction of natural selection commonly observed in nature (e.g., Grant and Grant 2002). Large spatial and temporal scales may also pool variable geographic and environmental contexts leading to geological-scale processes playing a role in controlling diversity dynamics (Spiridonov et al. 2020, 2022).

But expansion, and its empirical utility in cleanly identifying the hierarchical nature of levels (expansion at one level is produced by differential reproduction and survival of the level below), allows us to study the rich variety of cases in which organisms live at the interface of two levels. Bryozoans serve as a wonderfully rich example of living at the interface of the zooid and colony levels. The life-history aspects of growth and sexual reproduction vary dramatically among species (McKinney and Jackson 1991; Herrera et al. 1996a,b) as do colony-level phenotypes such

as polymorphism (Hughes and Jackson 1990; Simpson et al. 2017; Schack et al. 2018, 2020).

With expansion in our intellectual and quantitative tool kit, we are likely to see that bacterial multicellularity is not so simple. How does the growth of bacterial colonies compare to the rate of formation of new colonies? If group-living bacteria form new colonies, why do they not evolve more complex forms? One reason may be that the structure of bacterial genomes tends to lose genes, and group living, along with the reduction in effective population size that accompanies it, increases the rate of gene loss though drift (Bingham and Ratcliff 2024). Bingham and Ratcliff's (2024) insight that colony structure necessarily reduces effective population size matches the patterns we see in Figures 2 and 3 for eukaryotic unicellular and animal colonies. For bacteria, the process leads to a more erosion-prone genome, but for eukaryotes, this reduction in effective population sizes leads to more effective genomic gains (Bingham and Ratcliff 2024).

Expansion is a simple tool, but even a cursory application of it can yield insights. Of all the examples of transitions to multicellularity and colonial or social living in animals, only eusocial Hymenoptera represent the conventional case wherein colonies reproduce, while the majority of members are sterile. There is a richness in every other example we know of: examples where cells divide and organisms reproduce and the balance of what level dominates evolution can be tipped by patterns of heredity. Cases in which ancestral levels of fitness remain, but are channeled into development. We are sure we will find lots of new multilevel biology now that we know how to look for it.

Acknowledgments. C.S thanks Doug Erwin, Dan McShea, Jeremy Jackson, Wolfgang Kiessling, and Leigh Van Valen for discussions about expansion over the years. Thanks to Dan McShea, Mark Patzkowsky, and Andrej Spiridonov for helpful and insightful reviews. This paper is dedicated to John Damuth, who first walked the path we follow in this paper. A.H. was supported by NSF GRFP and S.E.L. by a NMNH predoctoral fellowship, Richard K Bambach Student Research Award from the Paleontological Society, and the Benson Fellowship.

Competing Interests. The authors declare no competing interests.

Literature Cited

Abbot, P., J. Abe, J. Alcock, S. Alizon, J. A. C. Alpedrinha, M. Andersson, J.-B. Andre, et al. 2011. Inclusive fitness theory and eusociality. *Nature* 471: E1–E4.

Arnold, A. J., and K. Fristrup. 1982. The theory of evolution by natural selection: a hierarchical expansion. *Paleobiology* 8:113–129.

Bell, G., and A. Ø. Mooers. 1997. Size and complexity among multicellular organisms. *Biological Journal of the Linnean Society* 60:345–363.

Bingham, E. P., and W. C. Ratcliff. 2024. A nonadaptive explanation for macroevolutionary patterns in the evolution of complex multicellularity. Proceedings of the National Academy of Sciences USA 121:e2319840121.

Bonner, J. T. 2001. First signals: the evolution of multicellular development. Princeton University Press, Princeton, N.J.

Bozdag, G. O., E. Libby, R. Pineau, C. T. Reinhard, and W. C. Ratcliff. 2021.

Oxygen suppression of macroscopic multicellularity. *Nature Communications* 12:2838.

Bozdag, G. O., S. A. Zamani-Dahaj, T. C. Day, P. C. Kahn, A. J. Burnetti, D. T. Lac, K. Tong, et al. 2023. De novo evolution of macroscopic multicellularity. *Nature* 617:747–754.

Buss, L. W. 1987. The evolution of individuality. Princeton University Press, Princeton, N I

Buss, L. W., and J. B. C. Jackson. 1979. Competitive networks: nontransitive competitive relationships in cryptic coral reef environments. *American Naturalist* 113:223–234.

Conlin, P. L., and W. C. Ratcliff. 2023. Evolution: understanding the origins of facultative multicellular life cycles. *Current Biology* 33:R356–R358.

- Costa, J. T. 2006. *The other insect societies*. Belknap Press of Harvard University Press, Cambridge, Mass.
- Crockett, W. W., J. Shaw, C. Simpson, and C. P. Kempes. 2023. Physical constraints during Snowball Earth drive the evolution of multicellularity. bioRxiv 2023.12.07.570654.
- **Damuth**, J. 1985. Selection among "species": a formulation in terms of natural functional units. *Evolution* **39**:1132–1146.
- Damuth, J., and I. L. Heisler. 1988. Alternative formulations of multilevel selection. Biology and Philosophy 3:407–430.
- Eldredge, N. 1979. Alternative approaches to evolutionary theory. Bulletin of Carnegie Museum of Natural History 12:7–19.
- **Eldredge**, **N., and S. J. Gould**. 1972. Punctuated equilibria: an alternative to phyletic gradualism. P. 115 *in* T. J. M. Schopf, ed. *Models in paleobiology*. Freeman, Cooper, San Francisco.
- Fenchel, T. 2019. Filter-feeding in colonial protists. Protist 170:283-286.
- Foote, M. 2007. Symmetric waxing and waning of marine invertebrate genera. Paleobiology 33:517–529.
- Foote, M., J. S. Crampton, A. G. Beu, B. A. Marshall, R. A. Cooper, P. A. Maxwell, and I. Matcham. 2007. Rise and fall of species occupancy in Cenozoic fossil mollusks. *Science* 318:1131–1134.
- **Gould, S. J.** 2002. *The structure of evolutionary theory.* The Belknap Press of Harvard University Press, Cambridge, Mass.
- Gould, S. J., and N. Eldredge. 1988. Species selection—its range and power. Nature 334:19.
- Gould, S. J., and E. Lloyd. 1998. Individuality and adaptation across levels of selection: how shall we name and generalize the unit of Darwinism? Proceedings of the National Academy of Sciences USA 96:11904–11909.
- Grant, P. R., and B. R. Grant. 2002. Unpredictable evolution in a 30-year study of Darwin's finches. *Science* **296**:707–711.
- Grantham, T. A. 1995. Hierarchical approaches to macroevolution: recent work on species selection and the "effect hypothesis." *Annual Review of Ecology and Systematics* 26:301–321.
- Halling, A., B. Goodson, A. Hirschmann, B. A. Wing, and C. Simpson. 2024. Experimental Snowball Earth viscosity drives the evolution of motile multicellularity. *bioRxiv* 2024.02.06.579218.
- Herrera, A., J. Jackson. 1996a. Life history variation among "dominant" encrusting cheilostomate Bryozoa. Pp. 117–123 in D. P. Gordon, A. M. Smith, and J. A. Grant-Mackie, eds. Bryozoans in space and time. Proceedings of the 10th International Bryozoology Conference. National Institute of Water & Atmospheric Research (NIWA), Wellington, New Zealand.
- Herrera, A., J. Jackson, D. Hughes, J. Jara, and H. Ramos. 1996b. Life-history variation in three coexisting cheilostome bryozoan species of the genus Stylopoma in Panama. *Marine Biology* 126:461–469.
- Herron, M. D., A. Rashidi, D. E. Shelton, and W. W. Driscoll. 2013. Cellular differentiation and individuality in the "minor" multicellular taxa. *Biological Reviews* 88:844–861.
- Hughes, D. J., and J. B. C. Jackson. 1990. Do constant environments promote complexity of form? The distribution of bryozoan polymorphism as a test of hypotheses. *Evolution* 44:889–905.
- Hunt, G. 2007. The relative importance of directional change, random walks, and stasis in the evolution of fossil lineages. *Proceedings of the National Academy of Sciences USA* 104:18404.
- Hunt, G., K. Roy, and D. Jablonski. 2005. Species-level heritability reaffirmed: a comment on "On the Heritability of Geographic Range Sizes'." American Naturalist 166:129–135.
- Hunt, G., M. J. Hopkins, and S. Lidgard. 2015. Simple versus complex models of trait evolution and stasis as a response to environmental change. Proceedings of the National Academy of Sciences USA 112:4885–4890.
- Jablonski, D. 1987. Heritability at the species level: analysis of geographic ranges of Cretaceous mollusks. Science 238:360–363.
- Jablonski, D. 2017a. Approaches to macroevolution: 1. General concepts and origin of variation. Evolutionary Biology 44:427–450.
- Jablonski, D. 2017b. Approaches to macroevolution: 2. Sorting of variation, some overarching issues, and general conclusions. *Evolutionary Biology* 44:451–475.

Jablonski, D., S. Lidgard, and P. D. Taylor. 1997. Comparative ecology of bryozoan radiations: origin of novelties in cyclostomes and cheilostomes. *Palaios* 12:505–523.

- Jackson, J. B. C., and S. P. Wertheimer. 1985. Patterns of reproduction in five common species of Jamaican reef-associated bryozoans. *In Bryozoa:* Ordovician to Recent. Olsen and Olsen, Dredensborg, Denmark, pp. 161–168.
- Jernvall, J., and M. Fortelius. 2004. Maintenance of trophic structure in fossil mammal communities: site occupancy and taxon resilience. American Naturalist 164:614–24.
- Kiessling, W., and Á. T. Kocsis. 2016. Adding fossil occupancy trajectories to the assessment of modern extinction risk. *Biology Letters* 12:20150813.
- Kirk, D. L. 1998. Volvox: molecular-genetic origins of multicellularity and cellular differentiation. Cambridge University Press, Cambridge.
- Knoll, A. H. 2011. The multiple origins of complex multicellularity. Annual Review of Earth and Planetary Sciences 39:217–239.
- Koehl, M. 2021. Selective factors in the evolution of multicellularity in choanoflagellates. *Journal of Experimental Zoology B* 336:315–326
- Koufopanou, V. 1994. The evolution of soma in the Volvocales. American Naturalist 143:907–931.
- Lande, R., and S. J. Arnold. 1983. The measurement of selection on correlated characters. Evolution 37:1210–1226.
- **Leventhal, S., S. Jamison-Todd, and C. Simpson.** 2023. Aggregate trait evolvability and macroevolution in two sister species of the bryozoan *Stylopoma*. *Evolutionary Biology* **50**:78–89.
- Lewontin, R. C. 1970. The units of selection. Annual Review of Ecology and Systematics 1:1–18.
- Lidgard, S., F. K. McKinney, and P. D. Taylor. 1993. Competition, clade replacement, and a history of cyclostome and cheilostome bryozoan diversity. *Paleobiology* 19:352–371.
- **Lidgard, S., E. Di Martino, K. Zágoršek, and L. H. Liow.** 2021. When fossil clades "compete": local dominance, global diversification dynamics and causation. *Proceedings of the Royal Society of London B* **288**:20211632.
- Lieberman, B., W. Allmon, and N. Eldredge. 1993. Levels of selection and macroevolutionary patterns in the turritellid gastropods. *Paleobiology* 19:205–215.
- Liow, L., T. Reitan, K. Voje, P. Taylor, and E. Di Martino. 2019. Size, weapons, and armor as predictors of competitive outcomes in fossil and contemporary marine communities. *Ecological Monographs* 89:e01354.
- Liow, L. H., and N. Stenseth. 2007. The rise and fall of species: implications for macroevolutionary and macroecological studies. *Proceedings of the Royal Society of London B* 274:2745–2752.
- Liow, L. H., H. J. Skaug, T. Ergon, and T. Schweder. 2010. Global occurrence trajectories of microfossils: environmental volatility and the rise and fall of individual species. *Paleobiology* 36:224–252.
- Liow, L. H., E. Di Martino, K. L. Voje, S. Rust, and P. D. Taylor. 2016. Interspecific interactions through 2 million years: are competitive outcomes predictable? *Proceedings of the Royal Society of London B* 283:20160981.
- Liow, L. H., E. Di Martino, M. Krzeminska, M. Ramsfjell, S. Rust, P. D. Taylor, and K. L. Voje. 2017. Relative size predicts competitive outcome through 2 million years. *Ecology Letters* 20:981–988.
- Lloyd, E., and S. J. Gould. 1993. Species selection on variability. Proceedings of the National Academy of Sciences USA 90:595–599.
- Lyell, C. 1832. Principles of geology, Vol. 2. J. Murray, London.
- Maynard Smith, J., and E. Szathmáry. 1995. The major transitions in evolution. Oxford University Press, New York.
- McKinney, F. K., and J. B. C. Jackson. 1991. Bryozoan evolution. University of Chicago Press, Chicago.
- McKinney, F. K., and S. Lidgard. 1992. Competitive overgrowth and post-Paleozoic macroevolution of marine Bryozoa. *Paleontological Society Special Publication* 6:205–205.
- McShea, D. W. 2001. The minor transitions in hierarchical evolution and the question of a directional bias. *Journal of Evolutionary Biology* 14:502–518.
- McShea, D. W., and M. Changizi. 2003. Three puzzles in hierarchical evolution. *Integrative and Comparative Biology* **43**(1):74.
- McShea, D. W., and C. Simpson. 2011. The miscellaneous transitions in evolution. Pp. 19–33 in K. Sterelney, B. Callcott, and W. Callebaut, eds. *The major transitions revisited*. MIT Press, Cambridge, Mass.
- Michod, R. E. 1999. Darwinian dynamics: evolutionary transitions in fitness and individuality. Princeton University Press, Princeton, N.J.

- Niklas, K. J., and S. A. Newman. 2013. The origins of multicellular organisms. *Evolution and Development* 15:41–52.
- Okasha, S. 2006. Evolution and the levels of selection. Oxford University Press,
- Payne, J. L., and S. Finnegan. 2007. The effect of geographic range on extinction risk during background and mass extinction. Proceedings of the National Academy of Sciences USA 104:10506–10511.
- Pentz, J. T., P. Márquez-Zacarías, G. O. Bozdag, A. Burnetti, P. J. Yunker, E. Libby, and W. C. Ratcliff. 2020. Ecological advantages and evolutionary limitations of aggregative multicellular development. *Current Biology* 30:4155–4164.e6.
- Pentz, J. T., K. MacGillivray, J. G. DuBose, P. L. Conlin, E. Reinhardt, E. Libby, and W. C. Ratcliff. 2023. Evolutionary consequences of nascent multicellular life cycles. *eLife* 12:e84336.
- Pineau, R. M., D. Demory, E. Libby, D. T. Lac, T. C. Day, P. Bravo, P. J. Yunker, J. S. Weitz, G. O. Bozdag, and W. C. Ratcliff. 2023. Emergence and maintenance of stable coexistence during a long-term multicellular evolution experiment. bioRxiv 2023.01.19.524803.
- Rice, S. H. 2004. Evolutionary theory: mathematical and conceptual foundations. Sinauer Associates, Sunderland, Mass.
- Schack, C. R., D. P. Gordon, and K. G. Ryan. 2018. Modularity is the mother of invention: a review of polymorphism in bryozoans. *Biological Reviews* 94:773–809
- Schack, C. R., D. P. Gordon, and K. G. Ryan. 2020. Community assembly in a modular organism: the impact of environmental filtering on bryozoan colony form and polymorphism. *Ecology* 101:e03106.
- Sebé-Pedrós, A., B. M. Degnan, and I. Ruiz-Trillo. 2017. The origin of Metazoa: a unicellular perspective. Nature Reviews Genetics 18:498.
- Sepkoski, J. J., F. K. McKinney, and S. Lidgard. 2000. Competitive displacement among post-Paleozoic cyclostome and cheilostome bryozoans. Paleobiology 26:7–18.
- Short, M. B., C. A. Solari, S. Ganguly, T. R. Powers, J. O. Kessler, and R. E. Goldstein. 2006. Flows driven by flagella of multicellular organisms enhance long-range molecular transport. *Proceedings of the National Academy of Sciences USA* 103:8315–8319.
- Simpson, C. 2011. How many levels are there? How insights from evolutionary transitions in individuality help measure the hierarchical complexity of life. Pp. 199–226 in B. Calcott and K. Sterelney, eds. *The major transitions in evolution revisited*. MIT Press, Cambridge, Mass.
- Simpson, C. 2012. The evolutionary history of division of labour. Proceedings of the Royal Society of London B 279:116–121.
- Simpson, C. 2013. Species selection and the macroevolution of coral coloniality and photosymbiosis. *Evolution* 67:1607–1621.
- Simpson, C. 2016. The case for species selection. bioRxiv 084046.
- Simpson, C. 2017. The measurement of species selection on evolving characters. bioRxiv 176438.
- Simpson, C. 2021. Adaptation to a viscous Snowball Earth Ocean as a path to complex multicellularity. *American Naturalist* 198:590–609.
- Simpson, C. 2023. Coming together to understand multicellularity. Trends in Ecology and Evolution 38:385–386.
- Simpson, C., and J. Müller. 2012. Species selection in the molecular age. Pp. 116–134 in J. Müller and R. Asher, eds. From clone to bone: the synergy of morphological and molecular tools in paleobiology. Cambridge University Press, New York.
- Simpson, C., J. B. C. Jackson, and A. Herrera-Cubilla. 2017. Evolutionary determinants of morphological polymorphism in colonial animals. *American Naturalist* 190:17–28.

- Simpson, C., A. Herrera-Cubilla, and J. B. C. Jackson. 2020. How colonial animals evolve. *Science Advances* 6:eaaw9530.
- Solari, C. A., S. Ganguly, J. O. Kessler, R. E. Michod, and R. E. Goldstein. 2006a. Multicellularity and the functional interdependence of motility and molecular transport. *Proceedings of the National Academy of Sciences USA* 103:1353–1358
- Solari, C. A., J. O. Kessler, and R. E. Michod. 2006b. A hydrodynamics approach to the evolution of multicellularity: flagellar motility and germsoma differentiation in volvocalean green algae. *American Naturalist* 167:537–554.
- **Spiridonov, A., and N. Eldredge**. 2024. The Bretskyan hierarchy, multiscale allopatry, and geobiomes—on the nature of evolutionary things. *Paleobiology*. https://doi.org/10.1017/pab.2023.37.
- Spiridonov, A., R. Stankevič, T. Gečas, A. Brazauskas, D. Kaminskas, P. Musteikis, T. Kaveckas, T. Meidla, G. Bičkauskas, and L. Ainsaar. 2020. Ultra-high resolution multivariate record and multiscale causal analysis of Pridoli (late Silurian): implications for global stratigraphy, turnover events, and climate-biota interactions. Gondwana Research 86:222–249.
- Spiridonov, A., L. Balakauskas, and S. Lovejoy. 2022. Longitudinal expansion fitness of brachiopod genera controlled by the Wilson cycle. *Global and Planetary Change* 216:103926.
- Stanley, S. M. 1975. A theory of evolution above the species level. Proceedings of the National Academy of Sciences USA 72:646–650.
- Stanley, S. M. 1979. Macroevolution. Freeman, San Francisco.
- **Tietje, M., and W. Kiessling.** 2013. Predicting extinction from fossil trajectories of geographical ranges in benthic marine molluscs. *Journal of Biogeography* **40**:790–799.
- Van Valen, L. 1973. A new evolutionary law. Evolutionary Theory 1:1-30.
- Van Valen, L. 1975. Group selection, sex, and fossils. Evolution 29:87-94.
- Van Valen, L. 1991. Biotal evolution: a manifesto. Evolutionary Theory 10:1–13.
- Van Valen, L. M. 1976. Energy and evolution. *Evolutionary Theory* 1:179–229. Van Valen, L. M. 1989. Three paradigms of evolution. *Evolutionary Theory*
- Van Valen, L. M. 1990. Levels of selection in the early Cenozoic radiation of mammals. Evolutionary Theory 9:171–180.
- Van Valen, L. M. 2003. Fitness-scalar or vector? Evolutionary Theory 12:155–157.
- Vermeij, G. J. 2013. The evolution of molluscan photosymbioses: a critical appraisal. *Biological Journal of the Linnean Society* **109**:497–511.
- Vrba, E. S. 1980. Evolution, species and fossils: how does life evolve? South African Journal of Science 76(2):61–84.
- Vrba, E. S. 1993. Turnover-pulses, the Red Queen, and related topics. American Journal of Science 293(A):418.
- Vrba, E. S. 2005. Mass turnover and heterochrony events in response to physical change. *Paleobiology* 31(Suppl. to No. 2):157–174.
- Vrba, E. S., and S. J. Gould. 1986. The hierarchical expansion of sorting and selection—sorting and selection cannot be equated. *Paleobiology* 12:217–228.
- White, C. R., L. A. Alton, C. L. Bywater, E. J. Lombardi, and D. J. Marshall. 2022. Metabolic scaling is the product of life-history optimization. *Science* 377:834–839.
- Zamani-Dahaj, S. A., A. Burnetti, T. C. Day, P. J. Yunker, W. C. Ratcliff, and M. D. Herron. 2023. Spontaneous emergence of multicellular heritability. *Genes* 14:1635.
- **Žliobaitė, I., M. Fortelius, and N. C. Stenseth.** 2017. Reconciling taxon senescence with the Red Queen's hypothesis. *Nature* **552**:92–95.