

THE JOURNAL OF ECONOMIC HISTORY

VOLUME 77 SEPTEMBER 2017 NUMBER 3

"High & Dry": The Liquidity and Credit of Colonial and Foreign Government Debt and the London Stock Exchange (1880–1910)

MATTHIEU CHAVAZ AND MARC FLANDREAU

We gather a new database to conduct the first historically informed study of the importance of liquidity and credit for government bonds between 1880 and 1910. We argue that colonial and sovereign debt markets were segmented owing to differences in underlying information asymmetries. The result was heterogeneous pricing of colonial and sovereign debt, and different market microstructures and clienteles, themselves influenced by political, institutional, and financial arrangements. We find that sovereign spreads mainly reflected credit risks, while colonial spreads mainly reflected liquidity risks. Liquidity premia were economically large and significant, contributing between 10 percent and 39 percent of colonial spreads. These findings help understanding why the seemingly dry subject of colonial illiquidity inspired passionate disputes and ground-breaking reforms of financial imperial institutions.

In September 1888, William Westgarth, the owner and manager of the London Stock Exchange brokerage firm W. Westgarth and Co. that specialized in colonial bonds arrived in Auckland, New Zealand. This was

The Journal of Economic History, Vol. 77, No. 3 (September 2017). © The Economic History Association. All rights reserved. doi: 10.1017/S0022050717000730

Matthieu Chavaz is Senior Economist, Bank of England, 20 Moorgate, London EC2R 6DA. E-mail: matthieu.chavaz@bankofengland.co.uk. Marc Flandreau is Howard S. Marks Professor of Economic History, Department of History, University of Pennsylvania, College Hall, Philadelphia PA, 19104, USA. E-mail: mfl@sas.upenn.edu.

Special thanks are due to Riad Rezzik for extensive discussion and insight and for sharing data with us. We are very grateful to Bernard Attard for detailed remarks and for sharing with us insights and quotations. We benefitted from comments from Cedric Tille, Adrien Verdelhan, Kim Oosterlinck, and Francois R. Velde. We also thank Ron Alquist for sharing some of his data. Joanna Kinga Slawatyniek, Samuel Segura, Alexander Bandhu, Roxanna Elena Manea, and Adnan Guel provided able research assistance. We both acknowledge financial support from the Swiss National Science Foundation (SNSF)—supported Sinergia project "Macroeconomics of Financial Crises." Flandreau acknowledges financial support from the Graduate Institute of International and Development Studies and Development, Geneva. The opinions reflected in this work are the authors' and not those of the Bank of England.

the beginning of a "road show" that took him through British Australasian possessions, where he met with local government treasurers, and ended in London with a crowded meeting at the Royal Colonial Institute. The motive was a wide-sweeping reorganization of colonial borrowing on the London Stock Exchange. Westgarth's main insight was that the regard London investors had for colonies credit was already "high," but that colonial bonds liquidity was desperately "dry." As a result, colonies paid too much to borrow, contrasting with sovereign borrowers such as Turkey, which had not such a good credit but highly liquid bonds.

The problem identified by Westgarth seems merely technical. However, his solution "to consolidate all [Australian] debts into one uniform stock" issued by a politically unified Australian Federation that included New Zealand involved nothing short of a reshuffle of imperial architecture. The reward from such an institutional transformation would have been large. According to his counterfactual estimate (Figure 1), the price of the newly-created perpetual 3 percent Australasian bond would have been between 11 percent (New South Wales) and 25 percent (New Zealand) higher than that similar 3 percent loans issued independently by the individual colonies. Expressed otherwise, this would have amounted to a reduction of borrowing costs from 33 to 75 basis points.²

Westgarth was not the only contemporary observer to see a direct link between colonial illiquidity and the grander question of the design of empire. In 1895, a few years after Westgarth's proposals, the newly appointed Colonial Secretary, Joseph Chamberlain, took up Westgarth's idea and suggested the launch of a "Colonial Consol," in essence a fund which would borrow and then re-lend to colonies. Chamberlain speculated that the Colonial Consol would secure terms as good as those enjoyed by the British Consol since the two bonds would be equally liquid. The proposal was opposed by the Treasury Secretary, Edward Hamilton, and eventually shelved (although a variant of it re-emerged in

¹ Westgarth (1889a, 1889b, pp. 23–24). According to Westgarth, Turkish bonds were "alike one of the most marketable and one of the least esteemed stocks in the London market. *Thus such marketability comes, from its great convenience, to have a distinct value of its own, additional to that arising from quality.*" In contrast, colonial bonds lacked "marketability" or "salability." Contemporaries used the term "stocks" to refer to bonds. We use the modern term "bonds" in the text to avoid confusion, but keep contemporary terminology in citations.

² Westgarth (1889b, p. 248). Westgarth's colonial brokerage firm was an important operator in Australasian bonds, in effect participating in underwriting syndicates. Westgarth had an immediate interest in bond market liquidity. His insights on the perils of illiquidity were also premonitory: W. Westgarth and Co. collapsed in 1890, having failed to place a large number of Victoria bonds that it had underwritten. On Westgarth, see Serle (1976).

³ Westgarth's efforts to promote lending to Australia and New Zealand has the attention of British colonial finance historians (Attard 2015).

In this table the five columns A to E represent as follows:—

- A. The price a 3-per-cent. would bring to each colony if issued quite separately and unconnectedly, as the colonies hitherto have issued their loans.
- B. The price if they agreed in issuing a stock uniform in all respects, except; that each colony was responsible only for its own issue.
- C. The price if a financial federation could be achieved, so as to make but one and the same stock.
- D. The price if the federation were politically complete.
- E. The price to which the D stock might be expected to rise after some interval—say two to three years from the first issue—to accustom investors to the stock, and secure their adequate confidence.

 Faithfully yours,

Hon. Sir H. A. Atkinson

W. WESTGARTH.

	_	A.	B.	C.	D.	E.
New South Wales Victoria South Australia Queensland Tasmania New Zealand		 90 90 87 87 85 80	92 92 90 90 88½ 85	94	96	100

FIGURE 1 WESTGARTH'S TABLE OF COLONIAL 3 PERCENT BOND PRICES UNDER ALTERNATIVE COUNTERFACTUALS (PRICE IN POUND STERLING FOR A £100 NOMINAL BOND)

Source: Westgarth (1889c); A: Price if individual 3 percent are issued; B: Price if 3 percent issued are standardized (maturity etc.); C: Price if financial federation achieved (issue of a "Eurobond"); D: Price if financial federation bolstered by political federation; E: Price after markets have understood the significance of the changeover.

1899 to assist Crown colonies borrowing, known as the Colonial Loan Act) because Hamilton was wary that the arrangement would encourage colonies to take up too much debt.⁴

The question of liquidity has been ignored in existing research on foreign and colonial debt, despite Charles Goodhart's warning that early twentieth century British bankers worried that colonial bonds might have lacked "marketability" (Goodhart 1972, p. 132). Grand narratives of empire are silent on the subject. Peter Cain and Anthony Hopkins (2001) emphasize the City's concern with credit but ignore liquidity. Lance Davis and Robert Huttenback (1986) quantitative study does the same. Ron Alquist (2010) focuses on the question of liquidity in the late nineteenth century and early twentieth century but he claims that liquidity did not matter for colonial bonds because, he suggests, political subjection would have made those bonds "immune" to liquidity shocks (Alquist 2010, p. 220).

⁴ Jessop (1976, p. 156).

Although neglected in research on empire, liquidity has received substantial attention with the subprime and Eurozone crises after 2007. Modern policy makers are well aware of the economic importance of liquidity, while economists have become sensitive to the methodological challenges involved in separating liquidity and credit premia. We argue that the context of empire is particularly apt to solve the conundrum. The bonds of British colonies were (implicitly) backed by their "parent" government and thus faced negligible credit risk. This means that colonial spreads might largely have reflected a pure liquidity risk (Accominotti, Flandreau, and Rezzik 2011).⁵

To test this hypothesis, we develop a framework that permits us to separate liquidity from credit. First we show how the framework of the existing macro-financial history literature can be adapted to deal with liquidity. Second, we show how an indicator of liquidity (or rather illiquidity) can be inferred from London market's official price list. This list was known at the beginning of our period as the *London Daily Stock and Share List* and after 1899 as the *London Stock Exchange Daily Official List*. We refer to it from now on as the *Official List*. Third, we construct a database for secondary market prices and the indicator of (il)liquidity for all bonds issued by sovereign and colonial borrowers reported in the *Official List* for the period 1872–1909. As a result, we can demonstrate quantitatively the importance of liquidity in the market for colonial debts, and explain why it became a source of political concern.

MODELLING LIQUIDITY

Modern asset pricing literature has accumulated comprehensive evidence on the role of liquidity in asset prices, especially for U.S. Treasuries. Yakov Amihud and Haim Mendelson (1986) first defined asset liquidity as the costs of immediate execution incurred by an investor. In practice, executing transactions requires resorting to a broker. Thus, an asset's liquidity is best captured by its bid-ask spread, that is, the difference between the price at which a broker accepts to buy the asset from the seller and the one at which he sells it to a buyer. Transaction costs mechanically diminish the investor's expected return. Thus, investors should be compensated by earning higher yields from less liquid assets. Amihud and Mendelson (1991) confirm that U.S. Treasury bills

⁵ Schwarz (2014) uses a similar intuition in the modern context. She focuses on the spread between the yield of German federal government debt and the guaranteed debt of a German development agency (KfW, Kreditanstalt fur Wiederaufbau) to measure liquidity premia.

with higher bid-ask spreads have higher expected returns.⁶ Identifying liquidity effects in bond markets where both credit risk and illiquidity are present has proved more challenging, as exemplified by the inconclusive literature on Eurozone government spreads.⁷

One reason is that the standard measure of bond illiquidity—the bid-ask spread—may in some circumstances be observationally correlated with credit risk because the bid-ask spread not only compensates the broker for the cost of processing orders, but also for "inventory" costs (holding a suboptimal portfolio of bonds while waiting for a buyer) and "adverse selection" costs (transacting with a party better informed about the true value of the asset) (Stoll 1989). In a sovereign debt crisis for instance, a broker finds fewer buyers, leading the bid-ask spread to increase as liquidity deteriorates. Simultaneously however, both the broker's cost of holding to a portfolio of sovereign bonds (or the average duration thereof) and the risk of dealing with a better-informed counterparty increase as well. Brokers may thus widen bid-ask spreads to deter trading in questionable sovereigns, generating a spurious correlation between liquidity and credit risk. This does not mean that the bid-ask spread is not the best available proxy for bond liquidity, but it is a reminder that one needs to control for both credit risk and liquidity risk when regressing bond yields on bid-ask spreads.

MACRO-ECONOMETRIC LITERATURE ON GOVERNMENT BOND SPREADS IN THE LATE NINETEENTH CENTURY

The modern literature on pre-1914 government bond spreads has focused on two aspects of the determination of government borrowing spreads. First, research has sought to determine which variables affected credit risk. This literature uses panel or cross-section analyses to identify the effects of alternative candidates such as debt, fiscal policy, or monetary policy. The upshot of this literature, as distilled for instance in Marc Flandreau and Frédéric Zumer (2004) is that government credit risk is well proxied by credit variables such as the debt burden. Second, a separate question is that of the relation between credit risk and empire. Davis

⁶ See Krishnamurthy (2002), Fontaine and Garcia (2007), and Li et al. (2009) for subsequent explorations. Recently, literature has focused on premia paid by investors to compensate the risk that asset prices may fluctuate along with market liquidity (Pástor and Stambaugh 2003; Acharya and Pedersen 2005).

⁷ Codogno, Favero, and Missale (2003); Bernoth and Erdogan (2011); Beber, Brandt, and Kavajecz (2009); Favero, Pagano, and Von Thadden (2010); Schwarz (2014).

⁸ See Bordo and Rockoff (1996), Flandreau, Le Cacheux, and Zumer (1998), Mauro, Sussman, and Yafeh (2002), Obstfeld and Taylor (2003), Flandreau and Zumer (2004), Mitchener and Weidenmier (2008).

and Huttenback (1986, p. 171) suggested that imperial subjection had a "favorable" effect on colonial borrowing costs (it reduced them) and they sought to construct a measure of this effect by matching similarly developed sovereign and empire countries and comparing borrowing costs. Subsequent analyses of the empire effect included empire as treatment (Obstfeld and Taylor (2003); Ferguson and Schularick (2006)). As shown in Olivier Accominetti, Marc Flandreau, and Riad Rezzik (2011), they are severely biased by model mis-specification, because if investors looked at empire as a credit risk-reducing technology, similar changes in variables affecting credit risk did not have the same effect for colonies and sovereigns. A British investor believing that Britain stands by its colony will not be as wary of a drift in the government debt of New Zealand as he or she would be of the same taking place in Argentina. Therefore, in order to price the risk of colonial bonds, investors had just to turn to the risk of the metropolitan government, as opposed to investigating local factors (Flandreau 2006).

In summary one should never pool colonies and sovereigns in the same model unless different sensitivities to fundamentals are allowed. This leads us to the following workhorse model where the borrowing cost (yield spread) of country c in year t is explained as a function of a set of fundamentals $X_{c,t}$. The model allows for different sensitivities depending on whether the country is a colonial subject or not. This specification is shown in equation 1 ($Yield_{c,t}$ is the yield on one representative bond issued by country c and $Yield_{UK,t}$ is the yield on the British Consol, the British benchmark long-term bond):

$$\begin{aligned} \textit{Yield}_{c,t} - \textit{Yield}_{\textit{UK},t} &= \beta_1 \cdot \textit{Colony}_c + \beta_2 \cdot X_{c,t} \\ &+ \beta_3 \cdot \textit{Colony}_c \times X_{c,t} + \textit{FE}_c + \varepsilon_{c,t} \end{aligned} \tag{1}$$

Liquidity in Panel Regressions

Equation (1) can be expanded to deal with liquidity effects. Formally the equation we consider is the following:

$$\begin{aligned} & \textit{Yield}_{i,c,t} - \textit{Yield}_{\textit{UK},t} = \beta_1 \cdot \textit{CreditRisk}_{c,t} \\ & + \beta_2 \cdot \textit{Colony}_c \times \textit{CreditRisk}_{c,t} + \beta_3 \cdot \textit{Illiquidity}_{i,c,t} \\ & + \beta_4 \cdot \textit{Colony}_c \times \textit{Illiquidity}_{i,c,t} + \textit{FE}_c + \varepsilon_{i,c,t} \end{aligned} \tag{2}$$

This model contains two main innovations. First, it considers the entire set of securities (indexed by i) issued by each country, rather than one unique bond per country. The reason for our choice is that liquidity is

predominantly an asset-specific factor, so that averaging out bonds or picking a benchmark security entails erasing relevant information. The second innovation allows colonial spreads to react differently to credit risk (as recommended by Accominotti, Flandreau, and Rezzik (2011)) and also to liquidity. There are theoretical and historical motivations for this choice. While implicit metropolitan guarantee eliminated information asymmetries in the colonial market, such asymmetries persisted in the sovereign debt market, resulting in segmentation, as reflected in different types of intermediaries (underwriters) and bond clienteles. Different underwriting techniques may have led to different levels of bond liquidity, while different clienteles may also have had different preferences for bond liquidity. Thus, this second innovation allows us to capture segmentation—the likely effect of institutional heterogeneity on information asymmetries and investors characteristics.

MEASURING LIQUIDITY

Modern research emphasizes the so-called relative bid-ask spread as the preferred proxy for the liquidity of a bond i at time t (Fleming 2003). It is the ratio between the bid-ask spread and the bond price:

$$Liquidity_{i,t} = \frac{Ask \ Price_{i,t} - Bid \ Price_{i,t}}{Price_{i,t}}.$$
 (3)

Operationalizing bid-ask spreads historically is not straightforward. At first sight, something similar does exist for the historical context under study. Informed contemporary sources emphasize the significance of what they describe as the "dealer's (or jobber's) turn" in effect the spread between a broker's buying and selling prices (Westgarth 1889a, p. 250). However, to date, there is no evidence of the dealer's turn having been recorded.

What does exist, however, is a different concept which has been mistaken for a bid-ask price.¹¹ The "Official List" does provide so-called "closing quotations" in the shape of an interval (e.g., "90–91" or "66–68"). But the closing quotations bracket was *not* the dealer's turn. Rather it reflected a loosely defined trading range as certified by the authority

⁹ By definition benchmark bonds tend to be the most liquid ones, and are thus not representative of the average liquidity outlook of a given borrower.

¹⁰ See Hall (1963), Suzuki (1994), Sunderland (2004), Flandreau and Flores (2009), Flandreau et al. (2010), Sunderland (2013), and Attard (2013) for a discussion of the role of intermediaries in alternative markets.

¹¹ For an incorrect interpretation of the closing quotations, see Alquist (2010).

printing the *Official List*. Contemporary experts explicitly stated that the closing quotations were not to be confused with true dealer's turns. Charles Duguid (1905) emphasizes this and states that buying and selling could occur at prices substantially within those posted in the (sometimes extremely large) "closing" bracket. Likewise, George Clare (1898, p. 5) writes that the closing quotation "is frequently quite nominal and only to be looked upon as an expert's opinion of the price at which business might perhaps be done" and adds that anyone concerned with getting a given valuation right (such as trustees involved in assessing the value of an estate for probing inventories) should "not [...] trust the [closing prices bracket in the] List quotation, but seek the advice of a broker or other expert."

Contemporary testimony suggests that, while the closing quotations were not a bid-ask spread, they did contain valuable information regarding liquidity. For instance, Duguid (1905, pp. 65-66) claims that "the width of the [closing quotations] margin" enabled investors "to form an idea of the condition of the market" for a given security. He notices that "[brackets for the] quotations of securities which are very actively dealt in are narrow, whilst those of the out-of-the-way securities are wide. It is naturally the case that the [price brackets] of stocks which, because of the limited market, cannot easily be bought or sold, are less favorable, or wider, than the prices of those in which the market is free." Further, he suggests that the time series behavior of the closing quotations could be informative too, because in periods of "nervousness or panic" intermediaries were reluctant to commit to "deal except at a wide margin" and this was reflected in wider closing quotations. In other words, the closing quotations may not be the dealer's turn, but they may correlate with liquidity.

It is in fact possible to test this claim. We cannot observe the "true" bid-ask spread, but we can examine whether the size of closing quotations does correlate with recognized correlates of liquidity. According to the modern literature, these correlates chiefly consist in the volume of the issue, trading activity and age (because bonds closer to issuance have fewer buy-and-hold investors and are traded more actively). We sorted colonial and sovereign bonds at each point in time into five portfolios according to the size of the closing quotations bracket and then report the group average for four variables available in our data and close to

¹² Crabbe and Turner (1995); Bekaert, Harvey, and Lundblad (2007); Amihud and Mendelson (1991).

the modern correlates of liquidity: (1) *Volume*, (2) % *Non-Zero* (a variable that reflects whether reported closing prices did exhibit changes compared to previous month), (3) % *Business Done* (which takes value one if there is evidence of transactions in the "business done" column, and thus captures more active trading/reporting), and finally, (4) *Age*, the age of the security issue in years. Closing quotations brackets, loan volumes, evidence of trading activity, and bond age have been hand-collected from the *Official List*. Under the assumption that the closing quotations bracket is truly informative of underlying liquidity, we should observe that bonds with smaller brackets (more liquid bonds) tend to be associated with larger issues, more frequent changes of closing prices, more frequent evidence of activity ("business done") and younger issues.

The results in Table 1a strongly support the hypothesis that closing quotations brackets have informational value for liquidity (especially clear in the case of colonials). Bonds with higher liquidity (lower closing price bracket) tend to exhibit a larger volume, more frequent closing price updates, greater evidence of business done and are also younger. Consider the group of colonial securities with the largest brackets (by assumption, the most "illiquid" ones): for this category, the incidence of business done reports is only 20 percent but it rises gradually to 46 percent for the securities with the lowest closing quotations brackets (the most "liquid" ones). There is therefore a tight correspondence between the information in the closing quotations bracket and extraneous measures of market liquidity. Table 1b provides a matrix of covariance between the liquidity indicator (closing quotations) and alternative measures of liquidity, further supporting our claims. In other words, closing quotations are not bid-ask spreads but they are an indicator of liquidity. Therefore, we will rely on closing quotations as our individual asset-specific liquidity indicator. Note that by construction, a larger indicator means a less liquid security, because it is associated with a wider bracket of the closing quotation.13

The Liquidity of Government Debt: Statistical Features

In Figure 2 we show the distribution of our liquidity indicator for alternative groups of securities during the period 1872 to 1909 (see

¹³ As one referee suggested, an alternative is to rely on a method by Corwin and Schultz (2012) that uses daily high/low prices to construct an approximation of the bid-ask spread. This information was not reported in the *Official List*.

TABLE 1A
BOND CHARACTERISTICS, BY CLOSING QUOTATIONS SORTED PORTFOLIOS

	Yield	Closing Quot.	Volume	Percent Non-Zero	Percent Business Done	Age
Colonial Bonds						
Illiquid	1.71	5.63	3.02	0.38	0.20	20.52
2	1.29	2.00	2.70	0.47	0.25	14.00
3	1.28	1.91	3.35	0.46	0.26	15.23
4	1.13	1.65	4.10	0.54	0.37	12.76
Liquid	1.02	1.37	5.52	0.61	0.46	11.79
Illiq-Liq	0.69	4.26	-2.50	-0.23	-0.26	8.73
Sovereign Bonds						
Illiquid	2.67	2.65	6.30	0.65	0.19	17.92
7	2.90	2.03	5.40	0.71	0.27	17.61
8	1.99	1.80	9.62	0.63	0.26	16.35
9	2.40	1.37	10.94	0.75	0.44	12.81
Liquid	2.31	0.92	47.54	0.87	0.65	11.91
Illiq-Liq	0.36	1.73	-41.25	-0.22	-0.46	6.01

Notes: This table shows mean characteristics of colonial (top panel) and sovereign bonds (bottom panel). Characteristics are averaged in five portfolios assembled at the beginning of each year depending on a bond's closing quotations. *Liquid* and *Illiquid* are the portfolios with lowest and highest closing quotations, respectively. *Illiq—Liq* corresponds to the difference between these two portfolios. *Yield* is the coupon-price ratio, in percentage. *Closing Quot*. is the difference between high and low closing prices. *Volume* is the bond's initial issue size, in pounds. *Non-Zero* is one if the bond price changed between t and t-1, and zero otherwise. *Done* is one if the "business done" column shows trading activity, and zero otherwise. *Age* is the time elapsed since bond issue, in years.

Source: Authors' calculations based on the Official List and Burdett's (various issues).

Appendix 1 in the Online Appendix for the behavior of the indicator for individual countries). Figure 2 follows the presentation of bond prices in the *Official List*. The left panel shows the distribution for securities listed under the "British Stocks" entry (typically Consols and British-guaranteed bonds such as the securities of India). The center panel shows the distribution for securities under "Colonial Stocks." The right panel shows the distribution for securities under "Foreign Stocks" (non-colonial foreign government debt). The general message is that British bonds tended to be more liquid (they concentrated in the high liquidity bracket) than both colonial and sovereign bonds. Within British bonds (where the Consol reigned supreme as the most liquid investment), indicators clustered around 0.125, 0.25, and 0.5 percent. In contrast,

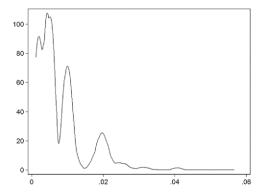
Table 1b
CORRELATIONS BETWEEN EXPLANATORY VARIABLES

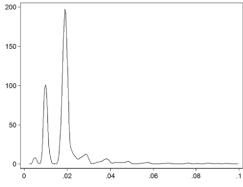
	Closing		Percent	Percent	
	Quot.	Volume	Non-Zero	Done	Age
Colonial Bonds					
Closing quot.	1				
Volume	-0.1528	1			
Percent non-zero	0.1639	-0.2094	1		
Percent done	-0.1627	0.5186	-0.1878	1	
Age	0.4301	-0.2021	0.1897	-0.2085	1
Sovereign Bonds					·
Closing quot.	1				
Volume	-0.3136	1			
Percent non-zero	0.0982	-0.1651	1		
Percent done	-0.2432	0.2855	-0.1712	1	
Age	0.1126	-0.0038	0.096	-0.1664	1

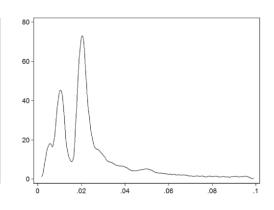
Notes: This table shows pairwise correlations between characteristics of colonial (top panel) and sovereign bonds (bottom panel). *Closing Quot.* is the difference between high and low closing prices. *Volume* is the bond's initial issue size, in pounds. *Non-Zero* is one if the bond price changed between *t* and *t*-1, and zero otherwise. *Done* is one if the "business done" column indicates some trading activity, and zero otherwise. *Age* is the time elapsed since bond issue, in years. *Sources*: Authors' calculations based on the *Official List* and *Burdett*'s (various issues).

liquidity indicators for colonials and sovereigns hovered around 2 percent.

We plotted indices of average liquidity of colonial and sovereign securities over time in Figure 3. This is only a heuristic exercise because the composition of the indicator changes as new bonds are issued and old ones retired, and no effort is made to control for those changes. Accordingly, one should not try to read anything in the long run trends; however, over the short run, because the composition of the indicators changes little, the indicators provide valuable information. As an eyeball test shows, correlation between the colonial and sovereign indicators is positive, but far from perfect and the two indices exhibit occasional "de-coupling," that is, they suddenly diverge from their previous apparent pattern of correlation. Characteristically, this happened in episodes of market turbulences, such as during the Egyptian debt crisis of 1876 or the "Baring crisis" in 1890 (Argentina's default in 1889 and the failure of the House of Barings). We see that in both cases the liquidity indicator for sovereigns shot up, not so for colonials. This is consistent with the fact that during episodes







 $\label{eq:figure 2} Figure \ 2$ DISTRIBUTION OF LIQUIDITY INDICATORS (RATIO OF CLOSING QUOTATIONS BRACKET TO BOND PRICE)

Notes: British (left), colonial (center) and sovereign (right) bonds. Density is cut at .1 in the center and right panels for better visualization. *Source*: Authors' database based on the *Official List*.

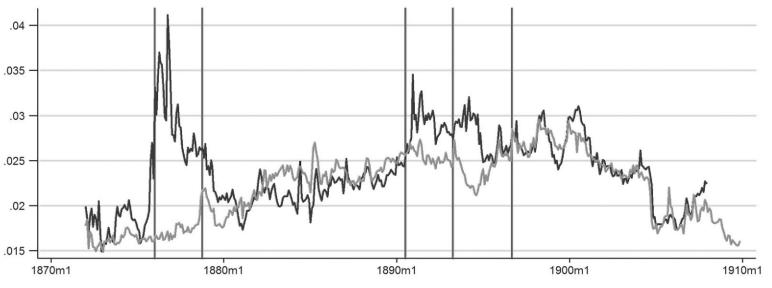


FIGURE 3
MEAN LIQUIDITY INDICATOR
(RATIO OF CLOSING QUOTATIONS BRACKET TO BOND PRICE)

Notes: Sovereign bonds (black line) and colonial bonds (gray line). Vertical lines indicate the Egyptian default (1876m1), the 1878 banking crisis (1878m10), the Baring crisis (1890m7), the Australian banking crisis (1893m3) and the 1896 panic (1896m7).

Source: Authors' database based on the Official List.

of sovereign default, brokers in foreign debt markets reacted strongly to the risk of adverse selection. But brokers in colonial debt knew that the instruments they dealt in were immune from default.

This does not mean that colonies were simply insulated from the shocks affecting the *liquidity* of bond markets in general. Rather, the evidence suggests that they could be subjected to their own turbulences. This is quite visible during the banking crisis of 1878, when a scramble for liquid assets by British banks took place (Collins 1989). One should expect that the demand for safe but illiquid instruments (such as colonial debts) prompted leading dealers in colonial debt markets to protect themselves from the consequences of this scramble for liquidity by increasing spreads just as seen. As Figure 3 shows, this widening of spreads affected colonials, but not sovereigns. We interpret this as reinforcing our argument that colonial and sovereign markets were segmented.

CREDIT, LIQUIDITY AND THE YIELD ON GOVERNMENT BONDS: EMPIRICAL EVIDENCE

Baseline Estimates

We now use equation 2, the benchmark model, to study the effect of our illiquidity indicator on individual yields. Our prior is that illiquidity was priced, less liquid bonds commanding a higher yield. Yield spreads were hand-collected from the *Official List. Illiquidity* is computed as the closing quotations bracket divided by the price (itself proxied by the average between the upper and lower bracket). *Credit Risk* is the classic debt service ratio extensively used in the literature, taken from Flandreau and Zumer (2004). *Volume* and *Age* were collected from the *Official List* as described previously. (Online Appendix 2 contains further details on sample, data, and sources). To prevent abnormal observations from driving results, observations during a time when a country is in default were excluded from the benchmark regression.

The results from estimation of different variants of equation 2 are shown in Table 2.¹⁴ To better identify the contribution of the different variables, we first estimate minimalistic variants. We start with a model that only includes liquidity, credit as well as an issuer-fixed effect, which we run separately for colonial and sovereign issuers (results given in columns 1 and 2). Liquidity and credit are correctly signed for both

¹⁴ Note that all regressions allow for serial correlation and heteroskedasticity. To allow for an arbitrary form of serial dependence, we cluster standard errors by bond.

TABLE 2
YIELD SPREADS. LIOUIDITY AND CREDIT: PANEL EVIDENCE

Sample:	(1) Colonies	(2) Sovereigns	(3) Colonies	(4) Sovereigns	(5) Pooled	(6) Pooled
Dep. Variable:	Yield	Yield	Yield	Yield	Yield	Yield
Illiquidity	12.71*** (1.659)	11.70 (7.357)	12.04*** (1.756)	5.776 (11.681)	11.70 (7.330)	17.91** (8.687)
Credit risk	0.288 (0.332)	4.037*** (1.058)			4.037*** (1.054)	3.427** (1.327)
Volume						-0.000789 (0.090)
Age						0.000485 (0.005)
Colony					-1.017*** (0.319)	1.205 (1.425)
Colony × Illiquidity					1.012 (7.516)	-9.156 (8.811)
Colony × Credit Risk					-3.749*** (1.105)	-2.933** (1.365)
Colony × Volume					(1.103)	-0.177* (0.094)
Colony × Age						0.0143** (0.006)
Issuer FE	Yes	Yes	No	No	Yes	Yes
N R ²	2504 0.356	1388 0.516	2504 0.216	1388 0.00191	3892 0.573	3426 0.613
Illiquidity if colony			12.71*** (1.658)			8.750*** (1.470)
Credit risk if colony			0.288 (0.332)			0.494 (0.317)
Volume if colony			, ,			-0.178*** (0.027)
Age if colony						0.0148*** (0.003)

^{* =} Significant at the 10 percent level.

Notes: This table shows results of an OLS regression of bond yield spreads against different sets of explanatory variables and using different samples for the 1880–1909 period (yearly frequency). Columns 1 and 3 use colonial bonds only. Columns 2 and 4 use sovereign bonds only. Columns 5 and 6 use the entire sample. Yields are measured as coupon-price ratio in excess of the yield on the benchmark British Consol. Illiquidity is measured by the ratio of closing quotations bracket to bond price. Credit Risk is measured by the debt service-to-revenues ratio. Volume is the bond's initial issue size, in pounds. Age is the time elapsed since bond issue, in log years. All regressions feature bond-level clustered standard errors. Illiquidity if Colony and the respective standard errors add the Liquidity and Illiquidity x Colony parameter estimates and test the hypothesis that the sum is zero. Credit Risk if Colony, Volume if Colony and Age if Colony are defined analogously.

Source: Author's database as collected from the Official List.

^{**=} Significant at the 5 percent level.

^{*** =} \widetilde{S} ignificant at the 1 percent level.

groups, with higher illiquidity and credit risk being associated with higher yield spreads. However, liquidity is only significant for colonials: In this market, investors demand a positive premium for holding illiquid bonds because of their higher transaction costs (Amihud and Mendelson 1986). Point estimates suggest that a one basis point deterioration of liquidity results in a 0.127 basis point increase in spreads. Alternatively, a onestandard deviation change in the liquidity indicator (2.74 basis points) would result in a 0.35 basis point increase in spreads. This is a substantial change, amounting to 26 percent of the average colonial yield spread (1.35 percent). In other words, liquidity matters a great deal. To enable us to assess the overall explanatory power of liquidity, columns 3 and 4 show the results from a regression of spreads on liquidity alone. At 22 percent, the R^2 of this liquidity-only model for colonial spreads is larger than that found in modern studies.¹⁵ Another suggestive result can be seen by comparing columns 1 and 3: the point estimate of liquidity remains remarkably stable for colonials regardless of whether credit risk is controlled for, indicating negligible contamination through multicollinearity. The opposite holds for sovereigns, comparing columns 2 and 4. This is consistent with the fact that dealers reacted to an increase in sovereign credit risk by posting larger "turns" reflected in wider closing quotations.

In columns 5 and 6, we report estimates pooling colonials and sovereigns, but allowing for different sensitivity of yield spreads to credit and liquidity, respectively. Column 5 reports results for the stripped-down model while column 6 includes the bond's current volume and age, the latter a proxy for time-to-maturity. ¹⁶ To facilitate comparison between sovereign and colonial elasticities, the bottom of the regression tables reports the sensitivity of spreads to credit and liquidity for colonies. ¹⁷ As in Accominotti, Flandreau, and Rezzik (2011), being a colony resulted in

 $CreditRisk + CreditRisk \times Colony$ (t-statistics correspond to a one-sided test of the null that this sum is zero).

¹⁵ This is about four times lower than the effect found by Chen, Lesmond, and Wei (2007) for modern U.S. corporate bonds. However, no meaningful comparison can be made between our indicator of liquidity and genuine bid-ask spreads as they have different scales. Modern measures are substantially narrower (24.5 to 77 basis points for short-term bonds, and 52 to 87 basis points for long-term ones) than in our sample (245 basis points for colonials, and 176 basis points for sovereigns). A proper comparison of elasticities would have to control for this and it is unclear how this could be done.

¹⁶ These variables have been identified by modern studies using characteristics-based models similar to ours (Chen, Lesmond, and Wei (2007); Dick-Nielsen, Feldhütter, and Lando (2011); Friewald, Jankowitsch, Subrahmanyam (2012)).

¹⁷ This is the sum of the elasticity to credit—respectively illiquidity—and of the elasticity to the interactive term:

considerably lower sensitivity of interest spreads to credit. The colonial parameter is only 0.29 (column 5) or 0.49 (column 6) compared to 4.04 and 3.43 for sovereigns, a 20 and 10-fold difference, respectively.

As in columns 2 and 4, liquidity for sovereigns is insignificant in column 5 (but it is significant in columns 6). However, a formal test shows that the size of liquidity premia may not have been significantly different in the two markets (*Colony x Illiquidity* is not statistically significant in both columns 5 and 6); but the conclusion still remains that liquidity premia were unambiguously significant for colonials only. Results in column 6 show that this conclusion survives the introduction of additional explanatory variables (bond age and volume), which may be correlated with liquidity (as noted earlier). Bond age and volume are significant for colonies only. Older and smaller bonds bear higher yield spreads, credit and liquidity being equal, but these effects are muted for sovereign bonds. However, other results remain qualitatively similar.¹⁸

Finally, using results from the regression in column 1 of Table 2, we document in Table 3 the economic significance of colonial liquidity premia. Column 1 gives the average yield spread (over the British Consol) of the individual colonies. Columns 2 and 3 report each colony's average liquidity premium in basis points and percentage of mean yield spreads, respectively.¹⁹ The contributions of liquidity premia are always very large—peaking at 39 percent for South Australia. Excluding Egypt (a largely sovereign part of the Ottoman Empire that became a British colony), liquidity explains 19.6 percent of yield spreads for the average colony. Column 4 gauges the economic importance of liquidity premia from the vantage point of colonial treasurers. Results show that liquidity premia translate into 5 percent of yearly fiscal expenses for the average colony (ex-Egypt). The number is always equal to or larger than 2 percent, and peaks above 10 percent (13.1 percent for South Australia). Although the exercise is illustrative only because the secondary market yield and liquidity premia used here may not correspond one-to-one to the *primary* market costs faced by colonial treasurers, estimates do suggest that the problem of colonial liquidity was material. They also rationalize why liquidity became an important political issue.

¹⁸ A possible interpretation for the positive effect of bond age on yields is that colonial bonds are more likely to be held by longer-term investors, who require a premium for a bond with short time-to-redemption. Older bonds being in general closer to their redemption points, they will thus be penalized by investors (explaining the higher yields).

¹⁹ Figures are computed by multiplying the parameter estimates from the regression of colonial yield spreads on liquidity and credit in column 1 of Table 2 with each colony's mean liquidity indicator.

TABLE 3
ECONOMIC IMPORTANCE OF COLONIAL LIQUIDITY PREMIA

		Liquidity Premium Expressed as:				
	(1) Yield Spread (Perc. Points)	(2) Basis Points	(3) Percent of Yield Spread	(4) Percent of Yearly Government Revenue		
Canada	1	.22	22	5.6		
Cape	1.3	.19	15	3.7		
Ceylon	1.1	.21	18	2.3		
Egypt	1.4	055	-3.9	-1.5		
Jamaica	1.1	.2	19	2.7		
Mauritius	1.3	.25	19	2.0		
Natal	1.3	.19	15	2.9		
New South Wales	1.2	.28	23	5.3		
New Zealand	1.7	.18	1	3.6		
Natal	1.3	.19	15	2.9		
Queensland	1.2	.24	2	6.5		
South Australia	1.4	.55	39	13.1		
Tasmania	1.5	.37	25	8.7		
Victoria	1.2	.19	15	3.6		
Western Australia	.94	.18	19	3.4		
Average (w/o Egypt)	1.25	.25	196	4.9		
Average	1.26	.23	18	4.4		

Notes: This table shows the mean colonial bond yield (coupon-price ratio, column 1) and estimates of liquidity premia for colonies (columns 2 to 4). Premia are calculated by multiplying the parameter estimates from an OLS regression of colonial yield spreads on an indicator of illiquidity (ratio of closing quotations spread to bond price) for the 1880–1909 period (yearly frequency) with each colony's mean liquidity indicator during the same period. In column 2, the premium is expressed in basis points. In column 3, the premium is expressed as percentage of the mean yield (column 1). In column 4, the premium is expressed as percentage of government revenue (as collected from Flandreau and Zumer (2004)). Specifically, we multiply the ratio of interest service expenses to total government expenses with the ratio of liquidity premium to total yield (column 3).

Source: Author's database as collected from the Official List.

Robustness

We now perform a number of robustness checks to ensure that our measurement of the effect of liquidity is not contaminated by credit. We start by purging out all variations in credit risk through the use of country-time dummies. The intuition is as follows: the liquidity risk for two different New Zealand bonds in 1892 can differ, but their credit

	Issuer-Year	Fixed Effect	Absolute Cl	losing Quot.	Issuer-Leve	el Regression
Sample:	(1) Colonies	(2) Sovereigns	(3) Colonies	(4) Sovereigns	(5) Colonies	(6) Pooled
Dependent Variable:	Yield	Yield	Yield	Yield	Yield	Yield
Illiquidity	4.104*** (0.938)	10.70 (12.287)	0.0773*** (0.014)	-0.0695 (0.111)	13.84* (6.977)	14.02 (13.096)
Credit Risk			0.532* (0.312)	2.354** (1.174)	1.425 (0.999)	3.565* (1.768)
Volume	-0.0929*** (0.019)	0.0016 (0.099)	-0.177*** (0.027)	-0.157 (0.103)		
Age	0.0413*** (0.003)	0.00677 (0.007)	0.0149*** (0.003)	0.00234 (0.006)		
Colony × Illiquidity						-0.328 (14.030)
$Colony \times Credit \ Risk$						-3.908* (1.957)
Issuer FE	Yes	Yes	Yes	Yes	Yes	Yes
Issuer-Year FE	Yes	Yes	No	No	No	No
N R ²	3241 0.841	1160 0.688	2266 0.522	1228 0.602	717 0.760	717 0.774

TABLE 4
YIELD SPREADS, LIQUIDITY AND CREDIT: ROBUSTNESS CHECKS

Notes: This table shows results of an OLS regression of bond yield spreads against different sets of explanatory variables and using different samples for the 1880–1909 period (yearly frequency). Columns 1 and 2 feature issuer × year fixed effects. In columns 3 and 4, *Illiquidity* is measured by the absolute closing quotations bracket. Columns 5 and 6 use dependent and independent variables averaged by issuer. All regressions feature bond-level clustered standard errors.

Source: Author's database as collected from the Official List.

risk must be the same because they are issued by the same authority. Introducing country-time fixed effects allows one to abstract completely from credit risk and to focus on liquidity. The procedure is applied to both colonials and sovereigns, and results are presented in columns 1 and 2 of Table 4. We find that illiquidity is strongly significant for colonials, even when credit risk is controlled for in this way. This bolsters our conclusion that illiquidity determines colonial yields. By contrast, the same procedure yields insignificant effects of liquidity for sovereigns suggesting that it is more difficult to separate liquidity from credit for sovereigns.

^{* =} Significant at the 10 percent level.

^{**=} Significant at the 5 percent level.

^{*** =} Significant at the 1 percent level.

Another potential source of contamination of our liquidity indicator by credit risk is that its numerator—the bond's closing quotations bracket—should reflect only liquidity, but its denominator—the bond's price—may reflect both liquidity and credit. A natural test of whether this is an issue consists in replacing our indicator of liquidity with the absolute value of the closing quotations bracket (i.e., using the numerator only). Columns 3 and 4 show that this substitution leaves earlier results unaffected.

Another potential problem is that some countries (those issuing a large number of bonds) are over-represented in our sample. This could bias results if those large issuers also display idiosyncratic risk behavior, being for instance high credit risks (like Argentina) or low ones (like Canada). To see if this matters, we assemble a new sample, which includes only one bond per country. (To ensure that this bond is representative, we construct a synthetic bond by taking the average yield and closing quotation for each country at each point in time.) As seen in columns 5 and 6, qualitative conclusions do not change, albeit with a somewhat lower statistical significance level.

A final potential problem with our liquidity indicator is that closing brackets tend to be highly auto-correlated, which may generate spurious estimates. Clustering standard errors by bond as we do throughout the article should address that concern. Here we mitigate further concerns by re-estimating the benchmark equation 2 for colonies separately for each year. Figure 4 plots the resulting liquidity (left panel) and credit (right panel) parameter estimates and confidence bands. Liquidity is significant for all years, which excludes the possibility that our results are spurious. Moreover, point estimates are remarkably stable over time. They are larger only from 1880 to 1884. In contrast, the right panel confirms that credit is insignificant for the vast majority of years.

Comparing with Alquist

Our results thus far invariably point to the importance of liquidity in the pricing of colonial bonds. However, the exact opposite has been argued by Alquist (2010, p. 227). He claims that "the implicit guarantee [enjoyed by colonial bonds] immunized colonial bond returns against fluctuations in market liquidity." While we refer the reader to Online Appendix 3 for a thorough discussion of the matter, the reason for our different results boils down to alternative assumptions regarding the *segmentation* of the two markets. According to Alquist, colonial and sovereign debt markets were integrated, because colonial and sovereign debts "were traded in a single, centralized market [the London Stock Exchange]"

Notes: These figures show the parameter estimates obtained from a cross-sectional OLS regression of colonial bond yield spreads against the benchmark illiquidity and credit indicators, ran separately for each year. Left and right panels show the parameter estimates (dashed line) and confidence bands (black and gray lines) for the illiquidity and credit indicator, respectively.

Source: Author's database as collected from the Official List.

Liquidity and Credit of Government Debts

(Alguist 2010, p. 220). We argue by contrast that they were segmented, because of differences in asymmetries of information, which conjured up differences in intermediaries and clienteles. In other words, it is one thing to trade securities in the same building. It is another thing to ensure that colonial and sovereign debt markets were integrated in the sense of being subjected to the same laws of motion. Because of his unwarranted assumption, Alquist goes on to construct a measure of "market liquidity" which averages out both colonial and sovereign bid-ask spreads. But this is essentially like averaging out the two lines in Figure 3, although they exhibit very different behaviors. What the results we report in Online Appendix 3 show is that the implicit imperial guarantee did not immunize colonial returns at all against market liquidity shocks: colonial returns did react to *colonial* market illiquidity. What imperial subjection did was mitigating credit risk, not immunizing against fluctuations in market liquidity. In fact, as we now suggest, it made the liquidity prospects of colonial bonds much worse

THE CREDIT CURSE: MICRO-STRUCTURES AND INSTITUTIONAL ARRANGEMENTS

Imperial subjection was both a blessing and a curse for colonial finance. Because default was not an option, information on the fundamentals of colonies was not as relevant as it was for sovereigns. This reduced the credit risk—the "blessing." However, this absence of credit risk affected colonial liquidity—the "curse"—via two main channels. First, the absence of asymmetric information deterred aggressive traders (in particular, merchant banks), which dominated the sovereign bond market, from engaging in active trading in colonial bonds. The lack of such agents impaired colonial liquidity. Second, the absence of asymmetries invited a clientele of investors looking for risk-free assets such as commercial banks, insurance companies, or "ordinary" investors, all typically not very active traders.

Market Micro-Structures: Risk, Empire and Liquidity

We claim that the ways in which market intermediaries handled information asymmetries cast a long shadow on the liquidity of foreign government debt. Different regimes of information asymmetries gave rise to different market micro-structures and these contributed to the results reported in previous sections. Consider first foreign sovereign debts introduced in the London Stock Exchange. This was done through underwriting banks and underwriting syndicates (Suzuki 1994). Underwriting

acted as a signal of credit worthiness. The reputation of the bankers substituted for the reputation of the borrowing government, and because they wanted to maintain the reputation of their securities, prestigious underwriters also stood ready to re-purchase these bonds from their clientele (Flandreau and Flores 2009). This promoted liquidity. At the other end of the spectrum, less credit-worthy borrowers were underwritten by less prestigious banks who did not offer liquidity services. But because such governments were serious credit risks, they invited a whole set of active traders who specialized in volatile instruments. Paolo Mauro, Nathan Sussman, and Yishay Yafeh (2002) have documented the existence of large potential trading gains from substantial volatility due to political and other news. This encouraged traders to invest in information acquisition (Flandreau 2003). As a result, a considerable amount of information was collected and divulged, promoting liquidity (see Veldkamp (2006) for a theoretical discussion of this mechanism).

Just like the existence of substantial credit risks and asymmetries of information in the sovereign debt market prompted the emergence of an underwriting ecology with consequential effects on liquidity, the safer character of colonies, and the political and legal remedies that existed against colonial delinquents, also invited a different set of intermediaries with consequences on liquidity. Reflecting the more limited reputational risks involved with colonies, the Bank of England, while virtually absent from the sovereign debt market (except when it was issuing a foreign loan fully guaranteed by the British state) often acted as the banker for colonies (Sayers 1976). Unlike sovereign debt, colonial debt also involved London Stock Exchange brokers as originators. Evidence in Alan Hall (1963, p. 75 ff.) and Bernard Attard (2013, pp. 105–7) underscores the early involvement of brokers, in the 1870s at least, in conjunction with the colonial agent for the loan issue (such as colonial banks). Unlike what happened with foreign government debt, colonial brokers did not fully underwrite the issue, but instead pledged to do their best to find buyers. As described by Hall (1963, p. 101) lack of "formal" underwriting meant that shocks affecting the money market could temporarily impair the distribution of colonial debt and lead to the failure of some issues, although in general the "unallotted balance was successfully reissued shortly afterwards."

There is anecdotal evidence that the key problem in colonial issues was how to handle liquidity shocks. It is reported that brokers speculated in new issues, leveraging themselves and taking advantage of liquidity shocks to trade profitably. This was not without dangers. A few months after the Baring crisis, Westgarth & Co. failed, having found itself holding securities of the state of Victoria it could not sell in the new

market conditions. The *Sydney Morning Herald* (13 October 1890) states that a total of nine brokers failed at that point. The article speculates that the event will "undoubtedly have the effect of making syndicates more cautious in future. We do not apprehend, however, that syndicates will not be formed to take up our loans." This makes sense, since dealing in colonial debt remained attractive. But the episode helps to explain why operators in colonial debt worried about illiquidity.

In this situation of chronic colonial illiquidity lies the origin of what we call the "credit curse." The sound but dull colonies were penalized by their unexciting nature. They were initially sponsored by agents with less financial means, eager to sell the bonds to a clientele of buy-and-hold investors. It is possible that the growing importance of large commercial banks in this market owed to their superior knowledge of the amount of potential savings available at any point in time, information they acquired as main deposit-takers for middle-class savers. Also, it is easy to see why illiquidity was a chronic disease. Once the bonds had reached the pocket of the buy-and-hold investor, they were unlikely to be quickly resold which did nothing to promote liquidity. Summing up, we suggest that the features observed in previous sections can be accounted for by emphasizing the microeconomic consequences of the difficult enforcement of sovereign debts and the safer character of colonial securities. Everything happened as if the smaller colonial credit risks "caused" their more substantial liquidity risks.

Liquidity and Cross-Listing

We now turn to the apparent insensitivity of foreign sovereign debt to illiquidity observed in Table 2. Our discussion of the role of intermediaries and information explains why sovereigns exhibited greater liquidity than colonials. But it does not fully explain why a holder of sovereign bonds should not have required compensation for illiquidity, however small. A possible explanation is that foreign debt traded in London really comprised two subsets. For some borrowers, the market was predominantly located in London but for others, the bulk of holdings and trading was located in the issuing country. In such cases, it might have been that liquidity in London was a less significant factor in explaining (internationally priced) yields. In other words, owing to relatively cheap arbitrage between London and the home market, London prices were set by arbitrage with foreign prices, regardless of London illiquidity. If they could not buy or sell a given security in London, sophisticated London traders could buy or sell it abroad. Table 5 lends some support to this view. In column 1, we report the results from the sovereigns-only regression

	(1)	(2)
With Non-London Based Issuers:	(1) Yes	(2) No
Dependent Variable:	Yield	Yield
Illiquidity	11.70 (7.357)	25.95*** (9.733)
Credit Risk	4.037*** (1.058)	3.085** (1.335)
Issuer Country FE	Yes	Yes
N	1388	1020
R^2	0.516	0.538

TABLE 5
SOVEREIGN YIELD SPREADS, LIQUIDITY AND CREDIT:
WITH AND WITHOUT NON- LONDON BASED ISSUERS

Notes: This table shows results of an OLS regression of sovereign bond yield spreads against a liquidity and credit proxy for the 1880–1909 period (yearly frequency). Column 1 uses all sovereign issuers. Column 2 only includes issuers using London as prime issuing market, thus excluding the Netherlands, Portugal, Spain, and Russia. Yields are measured as coupon-price ratio in excess of the yield on the benchmark British Consol. Illiquidity is measured by the ratio of closing quotations bracket to bond price. Credit Risk is measured by the debt service-to-revenues ratio. All regressions feature bond-level clustered standard errors.

Source: Author's database as collected from the Official List.

shown in column 2 of Table 2, showing liquidity to be insignificant. In column 2, we run the same regression, but this time excluding the countries for which the "home" market was known to be located abroad: the Netherlands (Amsterdam), Portugal (Paris and Lisbon), Spain (Paris and Madrid), and Russia (Paris and Saint-Petersburg). As can be seen, illiquidity now shows some significance (at the 10 percent threshold). This implies a different interpretation of the apparent insensitivity of sovereign yield spreads to measures of liquidity: it is not that the London market for foreign sovereigns did not care about illiquidity, but rather that, for some sovereigns, a London-based measure of liquidity is not informative of true "global" liquidity.²⁰

^{* =} Significant at the 10 percent level.

^{**=} Significant at the 5 percent level.

^{*** =} Significant at the 1 percent level.

²⁰ One referee encouraged us to reflect on how cross-listing might also affect the informational content of our liquidity measures for colonies. First, it is well-known that foreign stock exchanges never played a significant role for British colonial debt. Second, Thomas (1973) does not emphasize the role of provincial exchanges either. Our own investigation of price lists suggests that some colonial bonds were traded in regional exchanges such as Manchester and Glasgow. These markets would typically quote the most liquid colonial bonds only, by one count a quarter only of the population of colonial bonds in London (the share of colonial bonds in London that are found in the *Official list* in Glasgow was 22.7 percent in 1875 and 26.5 percent in 1905). It is our impression that London had a virtual monopoly over colonial debt, making the closing quotations in this market a good measure of their liquidity.

COLONIAL BONDS AND THEIR CLIENTELES

Bankers and Widows

We continue our foray by investigating the role of clienteles. Given that colonial bonds were devoid of asymmetric information, they were sought after by investors in need of risk-free stores of value, be it because of the nature of their business (such as banks) or because of limited information and/or legal constraints and norms of prudent investment (as was the case for "ordinary" investors). The late Victorian era saw a formidable surge in the resources of both types of investors (Feinstein and Pollard 1988). Several scholars have emphasized that, in the late nineteenth century, colonial bonds featured prominently in British banks' rapidly growing investment portfolios (Goodhart 1972; Cassis 2002; Collins and Baker 2003). About 35 percent of the Metropolitan Bank of England and Wales' investment portfolio consisted of colonial bonds in 1889 (Goodhart 1972, pp. 469–78). Likewise, 21 percent of London and Midland Bank's head office investment portfolio consisted in colonial bonds in 1890 (Goodhart 1972, pp. 483–90). Importantly, Goodhart (1972, p. 132) adds that there was "little switching between [these] stocks. [...] The large London banks at this time were long-term holders of the very best grade securities." Banks would thus hardly trade their bonds, which is consistent with our hypothesis that colonial bonds suffered from a lack of liquidity. But as Goodhart explains, they also worried about the risks of this illiquidity in crisis times.

Another increasingly significant market agent was as we said, the prudent buy-and-hold investor epitomized by the English "widow." With the growth in the wealth of individual investors came a growing number of manuals and publications addressing the concerns of the layman investor. A common view of those manuals was that colonial bonds were perfect for the prudent investor. William Cotton (1898, pp. 56–57) claimed that British colonial loans "have always been a favorite mode of investing money," and that "experience has shown that, so far, the investment has been a safe one" despite occasional and temporary price fluctuations. Duguid (1905, p. 52) notes that "colonial [bonds] are almost without exception solid investment."

In Online Appendix 3, we show results from an asset pricing model that lends support to the notion that colonial bonds were sought after by clienteles with different appetite for illiquidity. Specifically, we find that less liquid colonial bonds are less sensitive to colonial market liquidity than more liquid ones. This is the reverse of the classic scramble for

liquidity effect (Acharya and Pedersen 2005), which we find to hold in the sovereign debt market. We suggest that this arose because "widows" favored the least liquid colonial bonds (because they offered a higher coupon) while bankers favored the most liquid ones (being more easily sellable in crisis times). Widows would hold to their bonds in crisis times while bankers might liquidate them, explaining the greater sensitivity of more liquid colonials to liquidity shocks.

Bonds for Widows: The Colonial Stock Acts of 1877 and 1900

The potential for colonial bonds to cater to the needs of an expanding population of "ordinary" Victorian investors did not go unnoticed by experts, financiers, and colonial leaders. As they reasoned, increased demand for colonial bonds would raise their price, reducing colonies' interest expenses. In addition, unlike banks, "widows" would not have to liquidate bonds in times of liquidity crises. Ensuring a steady increase of the share of "pensioners" within colonial bond purchasers would thus lower the premium paid by colonies to compensate investors for liquidity risk. For this to happen, legal hurdles had to be overcome. One key signal to convince prudent investors to purchase colonial bonds was whether the said investments were eligible as so-called Trustees or trust fund investment. Intermediaries thus set their mind to devising ingenious institutional or legal solutions that would encourage savers to hold colonial securities. The result was the Colonial Stock Acts of 1877 and 1900.²¹

The Colonial Stock Act of 1877 was promoted by New Zealand's former Premier Julius Vogel, then agent-general for New Zealand in London. This Act sought to give a boost to the popularity of colonial bonds by allowing colonies to issue so-called "inscribed stocks." Inscribed stocks had their ownership registered at the Bank of England or at a major bank (known as the "registrar"), thus protecting the owner of the bond against loss or fraud. In contrast, bonds to bearer—the most common type of bonds until then—were more easily bought and sold, making them a favorite of speculators or bankers (Duguid 1905). This very convenience represented a significant risk for the prudent buy-and-hold investor and for reasons of liability, trustees typically preferred inscribed stocks. The

²¹ Westgarth turned out to be associated with the lobbying in favor of the first Act. According to him, the objective was for colonial debts to be able to tap the resources of "the poorer clergy and curates, the widows and orphans" (Westgarth 1889a, pp. 248, 251–52). On the role of Westgarth in the promotion of the Act of 1877, see Dalziel (1975, p. 57).

permission given to colonies to issue inscribed bonds had therefore the potential to enable colonial borrowers to fully avail themselves of the clientele of ordinary investors.

Some imperial hopefuls such as George Baden-Powell (1889), M.P., brother of Robert Baden-Powell, felt that inscription was not enough. The ultimate prize was the much-coveted status of Trustee investment—the inclusion in the Trustee list. The effect of including colonial bonds in the Trustee list was for trustees (but also for institutional investors constrained by norms of prudence such as insurance companies) in case where the trust deed had not formally authorized the trustees to undertake such investments, to nonetheless be able to invest in colonial bonds without incurring personal liability. Thus, inclusion in the Trustee list was expected to increase the demand for colonial bonds and reduce colonial borrowing costs. The plan was supported in the colonies and in the London Stock Exchange.²²

The Act of 1900 eventually satisfied these demands but, in return, required reductions in colonial legislative sovereignty in financial matters. These were intended to address the problem of moral hazard. One condition for Trustee status was that the colony would show that funds for payment of the coupon and amortization had been provided for. Another was that the colony should place on record "a formal expression of their opinion, that any Colonial legislation which appears to the Imperial Government to alter any of the provisions affecting the stock to the injury of the stockholder, or to involve a departure from the original contract in regard to the stock, would properly be disallowed" (Baster 1933, p. 603). Colonial financial legislation thus received a junior status vis-à-vis courts in Britain where bondholders could secure remedies (Accominotti, Flandreau, and Rezzik 2011).

Although generally amicable to the notion that the Act of 1900 was a milestone, previous appraisal has struggled with finding any hard evidence of a substantial effect of the Act. An early assessment was provided by

²² In fact, the conferring of Trustee status to colonial bonds had been considered during the debates that led to the first Colonial Stock Act of 1877 (Baster 1933, p. 602). It was submitted again to Parliamentary approval as part of a wide-reaching reform of trustee norms in 1888. The proposal was again rejected on the grounds that it constituted a subsidy in favor of the colonies. There had been governmental concerns that this would create moral hazard (see Westgarth 1889a). Another less discussed Colonial Stock Act was also adopted in 1892, aimed at facilitating the transfer by deed of securities registered under the previous Act (Baster 1933, p. 602). We abstract from it here as it seems to have merely made legal a common practice. It took an additional decade and, according to Jessop (1976), the activism of Chamberlain and the special circumstances of the late 1890s for government attitude to change. The Colonial Stock Act of 1900 was adopted in a context of imperial enthusiasm conjured up by the Jubilee celebrations in 1897, as the Boer War in South Africa saw the colonies "standing by" the mother country. It had become increasingly difficult politically to ignore the renewed requests by self-governing colonies (in particular, Canada) to see their bonds included in the Trustee list.

William Stevens Fielding, Canadian finance minister of the time who claimed the Act might increase the price of colonial securities by 2 or 3 percent (a reduction of yields between 7 and 10 basis points).²³ Using bond price data and a primitive form of structural break analysis, Albert Baster (1933) argued that the yield reduction had been of 12 to 37 basis points at most and wondered whether the Act of 1900 had brought a "real saving." Davis and Huttenback (1986) compared average spreads before and after the Act of 1900 and concluded that they were actually larger after.

An Empirical Exploration of the Stock Acts of 1877 and 1900

We use equation 2 to revisit the impact of the Colonial Stock Acts of 1877 and 1900. Previous studies have simply compared colonial bond prices before and after the adoption of the Acts. This obscures the fact that the Acts did not apply uniformly to all colonial securities. We construct instead a set of dummy variables that take value 1 when a given bond i is covered by one of the Acts. Specifically, $Inscribed_{i,c,t}$ is 1 if i is an inscribed bond as per the Act of 1877, and *Trustee* is 1 if i belongs in the Trustee list by virtue of the Act of 1900.²⁴ Moreover, while previous writers assumed that the Acts were meant to bring a transformation in colonial credit prospects, we consider the possibility that they brought a transformation in clientele. Specifically, our analysis recognizes that the effect of the Acts for bond pricing could have been twofold. First, it could have increased demand for those bonds falling within the remit of the Acts, while leaving the effects of credit and liquidity on the pricing of bonds unchanged. Second, it could have attracted a clientele with different preferences, resulting in a different sensitivity of the concerned bonds to both liquidity and credit. We thus add Inscribed and Trustee and Trustee to the previous model as dummy variables (to test the first hypothesis) and as interaction terms with *Illiquidity*_{ict} and *Credit*_{ct}(to test the second hypothesis).25

²³ Canada, House of Commons Debates, 8th Parliament, 5th Session: Vol. 1, pp. 2602–4. The bond was assumed to trade at 90 before the reform, and 92 or 93 after. To measure the yield reduction, we hypothesize a 3 percent bond.

²⁴ We collected information as to the Inscribed status from the bond denominations in the *Official List*. Trustee status was granted in a piece-meal fashion following an examination of the colonies' finances by Treasury officials, starting with Canada in 1900 and ending with West African colonies in 1902. We collect dates of Treasury approvals from Ellissen (1904).

²⁵ To better isolate the reforms' impact from confounding changes impacting all bonds, these regressions additionally include time fixed effects. Since the passing of the 1877 Act predates the start of the sample, identification of the corresponding regression parameter mainly exploits the cross-sectional dimension of the panel in theory. In practice, however, colonies did not regularly issue inscribed stock until the mid-1880s (see Figure 5), which means that the time dimension is effectively exploited as well.

THE ACT OF 1877

In Table 6 we provide the result of a set of regressions, starting with the Act of 1877 (columns 1 and 2). Column 1 probes whether inscription increased demand while leaving investors' tolerance to illiquidity and credit risk unchanged. Thus, we allow for inscribed stocks to have a different risk-adjusted yield spread (intercept), but not a different sensitivity to liquidity and credit. Results suggest that issuing inscribed stocks secured a significant interest reduction (a "bonus") of 46.5 basis points on average. This is substantial, given that average colonial spread was 1.5 per cent (150 basis points) in 1885, the year inscribed stocks started to become popular for new issues (Figure 5).

In column 2, we allow inscribed stocks to have different sensitivity to credit and liquidity by introducing interaction terms. If, as envisioned by supporters of the Act, inscribed stocks attracted a new buy-and-hold clientele, then the Act should make yields less sensitive to illiquidity. Results support this. They show that stock inscription almost halved the pricing of liquidity: the sensitivity of inscribed colonial stocks to illiquidity is 7.4 (=13.6-6.2), against 13.6 for non-inscribed colonial stocks consistent with the hypothesis that inscription worked by attracting long-term, patient investors. The table further shows that inscribing a bond also results in reduced sensitivity to credit risk, but the effect is not statistically significant. Overall, this suggests that, while the Act of 1877 has been previously discussed as a signal about the existence of an implicit metropolitan credit guarantee, the main effect of inscription operated through enhanced insensitivity to illiquidity.²⁶ This is consistent with our view that the Act brought a transformation in clientele rather than a transformation in colonial credit prospects. This suggests that the technical innovation of inscription was important, aside and beyond yet-to-come institutional innovations pertaining to colonial control.

²⁶ The possibility for colonies to issue inscribed bonds ("stocks") under the Act of 1877 brought a notable, albeit ambiguous, amelioration to the ambivalent riskiness of colonial bonds. This is because inscription with a British registrar—the London-based intermediary responsible to inscribe bond property on its books and process coupon payments—rendered the colony's agent "liable" and suable before English courts. This is at least the interpretation favoured by colonial enthusiasts like Baden-Powell (1889, p. 329). British officials did not seem to fully share this view, as shown, for example, by Chancellor Goschen's arguments against the inclusion of colonial bonds as trustee investments as part of the 1888 reform debates in Parliament.

TABLE 6
YIELD SPREADS, LIQUIDITY, CREDIT AND INSTITUTIONAL ARRANGEMENTS

Dependent Variable:	(1) Yield	(2) Yield	(3) Yield	(4) Yield	(5) Yield
Illiquidity	13.59* (7.011)	13.81* (7.018)	13.53* (7.128)	13.51* (7.128)	13.78* (7.027)
Credit Risk	2.140** (1.016)	2.151** (1.015)	1.668 (1.034)	1.662 (1.035)	2.159** (1.017)
Colony	-1.098*** (0.294)	-1.136*** (0.301)	-1.599*** (0.310)	-1.602*** (0.311)	-1.138*** (0.301)
Colony × Illiquidity	-3.779 (7.138)	-3.850 (7.144)	-1.466 (7.272)	-1.418 (7.278)	-3.815 (7.153)
Colony × Credit Risk	-1.646 (1.044)	-1.520 (1.076)	-1.276 (1.079)	-1.268 (1.082)	-1.522 (1.077)
Inscribed	-0.465*** (0.058)	-0.264* (0.138)			-0.267* (0.138)
Inscribed× Illiquidity		-6.201** (3.128)			-5.901* (3.170)
Inscribed× Credit Risk		-0.367 (0.493)			-0.363 (0.489)
Trustee			-0.223*** (0.076)	-0.0966 (0.224)	0.0333 (0.219)
Trustee× Illiquidity				-6.607* (3.949)	-4.683 (5.090)
Trustee× Credit Risk				-0.0355 (0.679)	0.0661 (0.692)
Issuer FE	Yes	Yes	Yes	Yes	Yes
Year FE	Yes	Yes	Yes	Yes	Yes
N	3892	3892	3892	3892	3892
R^2	0.638	0.639	0.618	0.618	0.639

^{* =} Significant at the 10 percent level.

Notes: This table shows results of an OLS regression of bond yield spreads against different sets of explanatory variables and using a pooled sample of colonial and sovereign bonds for the 1880–1909 period (yearly frequency). Yields are measured as coupon-price ratio in excess of the yield on the benchmark British Consol. Illiquidity is measured by the ratio of closing quotations bracket to bond price. Credit Risk is measured by the debt service-to-revenues ratio. Colony is 1 if issuer is a colony, and 0 otherwise. Inscribed is 1 if bond is an inscribed stock, and 0 otherwise. Trustee is 1 if bond is eligible as trustee investment, and 0 otherwise. Volume is the bond's initial issue size, in pounds. Age is the time elapsed since bond issue, in log years. All regressions feature bond-level clustered standard errors.

Source: Author's database as collected from the Official List.

^{**=} Significant at the 5 percent level.

^{*** =} Significant at the 1 percent level.

OUTSTANDING VOLUME OF ISSUED COLONIAL BONDS, BY YEAR (£MIO.)

Notes: Bonds to bearer (black line) vs. inscribed stocks (gray line). *Source*: Authors' database as collected from the *Official List*.

THE ACT OF 1900

We perform a similar analysis for the Act of 1900. Column 3 in Table 6 suggests that inclusion in the Trustee list following the Act of 1900 resulted in a risk-adjusted (intercept) yield spread lower by 22.3 basis points. In column 4, as we allow Trustee investment status to have an effect on liquidity and credit risk sensitivity (via interaction terms), the significance of the intercept vanishes. Again, as we found for inscription, the results suggest that the main effect of Trustee investment status was a lower sensitivity of spreads to liquidity. But this result is obtained only if we omit to control for inscription. If this is done (column 5), the effect of inclusion in the Trustee list becomes statistically insignificant.

In summary, we find significant effects for the Act of 1877, but no separate effect for the Act of 1900. While our results for 1900 are not inconsistent with the conventional view that the Act had a limited impact. we argue that they also explain why contemporaries placed so much faith in such legal innovations: In fact, the "disappointing" outcome of the Act of 1900 stems from the fact that its effects had been already secured by the process of inscription. Indeed, before we control for inscription, we find a significant effect of the Act of 1900. In other words, the conclusion is that the behavior of investors anticipated the Act of 1900.²⁷ A possible interpretation is provided by legal historian Chantal Stebbings (2002, pp. 145–46). Trustee status operated principally as a default clause in case the deed had imposed no instruction. In such cases, Trustees had to abide by rules of prudence, which required them to follow the Trustee list. But it was possible for deeds to allow for investment in colonial bonds despite the absence of a formal Trustee investment status. As Stebbings explains, such provisions became increasingly popular in the context of the late nineteenth century capital export boom.²⁸ Our evidence suggests that inscription was the signal that set the process in motion. According to this interpretation, colonial markets had largely anticipated the Act of

²⁷ See also Attard (2015) for a relevant discussion. Ten years before the adoption of the Act of 1900, Westgarth conjectured that Trust funds had already come to represent a "large and increasing" share of colonial bondholders (Westgarth 1889a, p. 248).

²⁸ See also Burn (1899, p. 497) for a similar view from the vantage point of a contemporaneous actuary. Quoting an investment manual for trustees (Denny Urlin 1899), he details that Canadian and Australian bonds were among the deeds' favorite choices. Moreover, we note that Scottish trustees had already been granted the permission to invest in colonial inscribed stock with the passage of the 1884 Scots Trusts Act and this was followed by an expansion of colonial investment trusts often sponsored by Scottish financiers. Many of the investment trusts that were started in the mid-1880s were incorporated in Scotland but listed in the London Stock Exchange.

1900. This final conclusion underscores the importance in interpreting bond price and bond yields, of looking closely at market structures and clienteles, as we have done in this article.

CONCLUSION

This article explores the role of liquidity in late nineteenth century government bond markets. We have found that illiquidity premia represented a substantial share of colonial spreads (between a quarter and a half). According to our computations, the economic costs of colonial illiquidity represented an average 4.5 percent of colonial government revenues. We argued that the magnitude of these costs explains the recurring concerns raised by contemporaries and why colonial illiquidity attracted the attention of leading policy makers such as Joseph Chamberlain. We put the concern to promote colonial liquidity at the heart of several famous reform proposals of the late nineteenth century, such as the Colonial Stock Acts of 1877 and 1900 and measured the effects of these Acts. The conclusion that liquidity was important both in policy and in practice is opposite to Alguist (2010) who has argued that imperial subjection rendered colonial bonds immune to liquidity problems. We found they were not and we explained why. We have shown that the difference between the two sets of results arises from taking in account the segmentation that existed between colonial and sovereign debt markets. We also explained the macroeconomic origin of this segmentation (the implicit British guarantees) and its microeconomic corollaries (different intermediaries and clienteles).

A striking contrast between colonial and sovereign debt markets our study highlights is that as a pricing factor, liquidity mattered less for sovereigns than it did for colonial bonds. This provides a kind of mirror image for the (already established) finding that credit risk mattered much more for sovereign than colonial borrowers. We explained that these results have to do with the different nature of sovereign and colonial debts. Empire cast a long shadow on the severity of information asymmetries in the two markets, which can be read in their respective microstructure and clienteles. Imperial control—or anticipations thereof—limited colonial bond price gyrations. The resulting stability deterred more prestigious underwriters and active investors from participating in the colonial market. The result was to make the colonial market a very dull one. This dullness—along with legal reforms—allowed colonial bonds to attract a clientele of "buy-and-hold" investors such as joint-stock banks or "ordinary" investors. The consequence was illiquidity. In return,

colonies incurred substantial payments to London investors in the form of liquidity premia. The growing importance of the "ordinary" clientele had a second-round effect that somewhat reduced the cost for colonies by raising demand for colonial bonds. However, this second-round effect was never strong enough to eliminate liquidity premia altogether.

From the vantage point of the historical literature on bond spreads, a major contribution of this article is not solely to show why and when liquidity mattered, but to demonstrate the advantage of integrating a better understanding of the operation of the foreign debt markets into the study of government bond prices. In other words, we need to combine micro- and macro-economic insight. This is a novel point in historical bond spread analysis, which has remained thus far purely macro-historical. We argue it should be micro-historical too. In particular, a contribution of our analysis is to encourage future researchers to integrate carefully the operation of markets into traditional bond spread regressions. In this instance, we argued that imperial control, far from simply removing the default risk of colonies, actually encouraged the emergence of a specific market set-up. And we showed that this set-up had consequences on market liquidity.

At the end of the day, what our study calls for is a revisiting—or at least an update—of some older ideas on the effects of empire for colonies and investors. Following Davis and Huttenback (1986), it has become common to interpret empire as a system of subjection whose main effect was to reduce the cost of colonial borrowing at the expense of the British taxpayer. In effect, the argument goes, colonies enjoyed a credit guarantee for which they paid no premium. This article nuances this view: our findings confirm that empire lowered colonial credit risk, but it also suggests that this very safety proved to be a mixed blessing for colonial liquidity. While more research is needed to evaluate which of these effects weighed more in each colonial budget, our findings suggest that the financial impact of empire for both colonial budgets and British investors was more subtle than commonly thought. The absence of colonial credit risk, by deterring speculators and merchant banks alike from doing significant business in colonial debt, allowed banks and "widows" in search of safe assets to do so while earning a premium for shouldering liquidity risks, a combination they would never have received from British Consols.

All this may explain what we described in the introduction: why seemingly dry pieces of legislation like the two Colonial Stock Acts summoned passions, why some contemporaries became obsessed with colonial illiquidity and why their reform plans met resistance. Indeed, while the likes of Westgarth and Chamberlain thought that colonial illiquidity could be

addressed through institutional reform, they encountered the hostility of the British Treasury who felt that with no credit or liquidity risk left, there would be very little to stand in the way of a colonial borrowing binge. The conclusion to all this may be that liquidity is always and everywhere a political phenomenon. This should come as no surprise to observers of the recent European debt crisis.

REFERENCES

- Accominetti, Olivier, Marc Flandreau, and Riad Rezzik. "The Spread of Empire: Clio and the Measurement of Colonial Borrowing Costs." *Economic History Review* 64, no. 2 (2011): 385–407.
- Acharya, Viral V., and Lasse Heje Pedersen. "Asset Pricing with Liquidity Risk." *Journal of Financial Economics* 77, no. 2 (2005): 375–410.
- Alquist, Ron. "How Important Is Liquidity Risk for Sovereign Bond Risk Premia? Evidence from the London Stock Exchange." *Journal of International Economics* 82, no. 2 (2010): 219–29.
- Amihud, Yakov, and Haim Mendelson. "Asset Pricing and the Bid-Ask Spread." *Journal of Financial Economics* 17, no. 2 (1986): 223–49.
- ——. "Liquidity, Maturity, and the Yields on US Treasury Securities." *Journal of Finance* 46, no. 4 (1991): 1411–25.
- Attard, Bernard. "The London Stock Exchange and the Colonial Market: The City, Internationalisation and Power." In *The Foundations of Worldwide Economic Integration: Power, Institutions, and Global Markets, 1850–1930,* edited by Christof Dejung and Niels P. Petersson, 89–111. New York: Cambridge University Press, 2013.
- ——. "Imperial Central Banks? The Bank of England, London & Westminster Bank, and the British Empire before 1914." In *Les banques centrales, la Nation et les Etats*, edited by O. Feiertag. Paris: Albin Michel, 2015.
- Baden-Powell, Sir George. "Discussion of 'Australasian Public Finance'." *Proceedings of the Royal Colonial Institute, 1888–89 XX*, 255–56. London: Royal Colonial Institute, 1889.
- Baster, Albert Stephen James. "A Note on the Colonial Stock Acts and Dominion Borrowing." *Economic History* 8 (1933): 602–608.
- Beber, Alessandro, Michael W. Brandt, and Kenneth A. Kavajecz. "Flight-to-Quality or Flight-to-Liquidity? Evidence from the Euro-Area Bond Market." *Review of Financial Studies* 22, no. 3 (2009): 925–57.
- Bekaert, Geert, Campbell R. Harvey, and Christian Lundblad. "Liquidity and Expected Returns: Lessons from Emerging Markets." *Review of Financial Studies* 20, no. 6 (2007): 1783–831.
- Bernoth, Kerstin, and Burcu Erdogan. "Sovereign Bond Yield Spreads: A Time-Varying Coefficient Approach." *Journal of International Money & Finance* 31, no. 3 (2011): 639–56.
- Bordo, Michael D., and Hugh Rockoff. "The Gold Standard as a Good Housekeeping Seal of Approval." *Journal of Economic History* 56, no. 2 (1996): 389–428. *Burdett's Official Intelligence*, various issues.

- Burn, Joseph. "Some Considerations in Reference to the Fall in the Rate of Interest Experienced in the Past, and the Probability of its Continuance." *Journal of the Institute of Actuaries* 34, no. 5 (1899): 474–509.
- Cain, Peter J., and Anthony G. Hopkins. *British Imperialism*, 1688–2000, 2nd ed. London: Longman, 2001.
- Cassis, Youssef. *Finance and Financiers in European History 1880–1960*. Cambridge: Cambridge University Press, 2002.
- Chen, Long, David A. Lesmond, and Jason Wei. "Corporate Yield Spreads and Bond Liquidity." *Journal of Finance* 62, no. 1 (2007): 119–49.
- Clare, George. The London Daily Stock and Share List: A Course of Lectures, Delivered at the Institute of Actuaries, Staple Inn Hall, During the Session 1897–98. London: C. & E. Layton, 1898.
- Codogno, Lorenzo, Carlo Favero, and Alessandro Missale. "Yield Spreads on EMU Government Bonds." *Economic Policy* 18, no. 37 (2003): 503–32.
- Collins, Michael. "The Banking Crisis of 1878." *Economic History Review* 42, no. 4 (1989): 504–27.
- Collins, Michael, and Mae Baker. *Commercial Banks and Industrial Finance in England and Wales, 1860–1913*. Oxford: Oxford University Press, 2003.
- Corwin, Shane A., and Paul Schultz. "A Simple Way to Estimate Bid-Ask Spreads from Daily High and Low Prices." *Journal of Finance* 67, no. 2 (2012): 719–60.
- Cotton, William. Everybody's Guide to Money Matters. With a Description of the Various Investments Chiefly Dealt in on the Stock Exchange. London: F. Warne, 1898.
- Crabbe, Leland E., and Christopher M. Turner. "Does the Liquidity of a Debt Issue Increase with its Size? Evidence from the Corporate Bond and Medium-Term Note Markets." *Journal of Finance* 50, no. 5 (1995): 1719–34.
- Dalziel, Raewyn. *The Origins of New Zealand Diplomacy: The Agent-General in London, 1870–1905.* Wellington: Victoria University Press, 1975.
- Davis, Lance Edwin, and Robert A. Huttenback. *Mammon and the Pursuit of Empire: The Political Economy of British Imperialism, 1860–1912.* Cambridge: Cambridge University Press, 1986.
- Dick-Nielsen, Jens, Peter Feldhütter, and David Lando. "Corporate Bond Liquidity Before and After the Onset of the Subprime Crisis." *Journal of Financial Economics* 103, no. 3 (2011): 471–92.
- Duguid, Charles. How to Read the Money Article. London: E. Wilson, 1905.
- Ellissen, Herbert. Trust Investments. London: William Clowes and Sons, Limited, 1904.
- Favero, Carlo, Marco Pagano, and Ernst-Ludwig Von Thadden. "How Does Liquidity Affect Government Bond Yields?" *Journal of Financial and Quantitative Analysis* 45, no. 1 (2010): 107–34.
- Feinstein, Charles H., and Sidney Pollard. *Studies in Capital Formation in the United Kingdom 1750–1920*. Oxford: Oxford University Press, 1988.
- Ferguson, Niall, and Moritz Schularick. "The Empire Effect: The Determinants of Country Risk in the First Age of Globalization, 1880–1913." *Journal of Economic History* 66, no. 2 (2006): 283–312.
- Flandreau, Marc. "Audits, Accounts, and Assessments: Coping with Sovereign Risk under the International Gold Standard, 1871–1913." In *International Financial History in the Twentieth Century: System and Anarchy*, edited by Marc Flandreau, Carl-Ludwig Holtfrerich, and Harold James. Cambridge: Cambridge University Press, 2003.

- Flandreau, Marc, and Juan H. Flores. "Bonds and Brands: Foundations of Sovereign Debt Markets, 1820–1830." *Journal of Economic History* 69, no. 3 (2009): 646–84.
- Flandreau, Marc, Juan H. Flores, Norbert Gaillard, et al. "The End of Gatekeeping: Underwriters and the Quality of Sovereign Bond Markets, 1815–2007." In *NBER International Seminar on Macroeconomics 2009*, 53–92. Chicago: University of Chicago Press, 2010.
- Flandreau, Marc, Jacques Le Cacheux, and Frédéric Zumer. "Stability without a Pact? Lessons from the European Gold Standard, 1880–1914." *Economic Policy* 13, no. 26 (1998): 115–62.
- Flandreau, Marc, and Frédéric Zumer. *The Making of Global Finance 1880–1913*. Paris: OECD Publishing, 2004.
- Fleming, Michael J. "Measuring Treasury Market Liquidity." *Economic Policy Review* 9, no. 3 (2003): 83–108.
- Fontaine, Jean-Sébastien, and René Garcia. "Bond Liquidity Premia." *Review of Financial Studies* 25, no. 4 (2007): 1207–54.
- Friewald, Nils, Rainer Jankowitsch, and Marti G. Subrahmanyam. "Illiquidity or Credit Deterioration: A Study of Liquidity in the US Corporate Bond Market During Financial Crises." *Journal of Financial Economics* 105, no. 1 (2012): 18–36.
- Goodhart, Charles AE. *The business of banking*, 1891–1914. London: Weidenfeld and Nicholson, 1972.
- Hall, Alan Ross. *The London Capital Market and Australia*, 1870–1914. Canberra: Australian National University, 1963.
- Jessop, David. "The Colonial Stock Act of 1900: A Symptom of the New Imperialism?" *The Journal of Imperial and Commonwealth History* 4, no. 2 (1976): 154–63.
- Krishnamurthy, Arvind. "The Bond/Old-Bond Spread." *Journal of Financial Economics* 66, no. 2 (2002): 463–506.
- Li, Haiato, Junbo Wang, Chunchi Wu, et al. "Are Liquidity and Information Risks Priced in the Treasury Bond Market?" *Journal of Finance* 64, no. 1 (2009): 467–503.
- London Daily Stock and Share List. London: Couchman, 1872–1899.
- London Stock Exchange Daily Official List. London: Couchman, 1899–1910.
- Mauro, Paolo, Nathan Sussman, and Yishay Yafeh. "Emerging Market Spreads: Then Versus Now." *Quarterly Journal of Economics* 117, no. 2 (2002): 695–733.
- Mitchener, Kris James, and Marc D. Weidenmier. "The Baring Crisis and the Great Latin American Meltdown of the 1890s." *Journal of Economic History* 68, no. 2 (2008): 462–500.
- Obstfeld, Maurice, and Alan M. Taylor. "Sovereign Risk, Credibility and the Gold Standard: 1870–1913 versus 1925–31." *Economic Journal* 113, no. 487 (2003): 241–75.
- Pástor, Ľuboš, and Robert F. Stambaugh. "Liquidity Risk and Expected Stock Returns." *Journal of Political Economy* 111, no. 3 (2003): 642–85.
- Sayers, Richard Sidney. *The Bank of England 1891–1944*, Volume 1. Cambridge: Cambridge University Press, 1976.
- Schwarz, Krista. "Mind the Gap: Disentangling Credit and Liquidity in Risk Spreads." Mimeo. 2014.
- Serle, Geoffrey. *Australian Dictionary of Biography*, Chapter Westgarth, William (1815–1889). Victoria, Australia: Melbourne University Press, 1976.

- Stebbings, Chantal. *The Private Trustee in Victorian England*. Cambridge: Cambridge University Press, 2002.
- Stoll, Hans R. "Inferring the Components of the Bid-Ask Spread: Theory and Empirical Tests." *Journal of Finance* 44, no. 1 (1989): 115–34.
- Sunderland, David. Managing the British Empire. London: Boydell Press, 2004.
- ———. Financing the Raj. The City of London and Colonial India, 1858–1940. London: Boydell Press, 2013.
- Suzuki, Toshio. *Japanese Government Loan Issues on the London Capital Market* 1870–1913. London: Athlone Press, 1994.
- Thomas, W.A. *The Provincial Stock Exchanges*. London: Frank Cass & Co., 1973.
- Urlin, R.D. A Handy Book on the Investment of Trust-funds Under the New Law with the Material Sections of the Trustee Act. London: Effingham and Wilson, 1899.
- Veldkamp, Laura L. "Media Frenzies in Markets for Financial Information." *American Economic Review* 96, no. 3 (2006): 577–601.
- Westgarth, William. "Australasian Public Finance." *Proceedings of the Royal Colonial Institute, 1888-89 XX,* 229–71. London: Royal Colonial Institute, 1889a.
- ——. Half a Century of Australasian Progress. A Personal Retrospect. London: Sampson Low, 1889b.
- Letters from Mr. W. Westgarth Relating to a Proposal by Him for Inaugurating an Australasian 3-per-cent. Consols stock. *Appendix to the Journals of the House of Representatives*, 1889 Session I, B-11. National Library of New Zealand: New Zealand Government, 1889c.