
Associate Director - Infection Control Program

The Infectious Disease Sciences Program within the Vaccine and Infectious Disease Institute and Clinical Research Division at the Fred Hutchinson Cancer Research Center and Division of Allergy and Infectious Diseases at the University of Washington is recruiting a full-time faculty member at the Assistant Member/Assistant Professor on the Physician/Scientist pathway to serve as Associate Director of the Infection Control Program with our consortium partner, the Seattle Cancer Care Alliance. Candidates must hold a MD degree or equivalent, and be ID board certified or eligible. The Seattle Cancer Care Alliance is the clinical arena of the Comprehensive Cancer Center of the UW, FHCRC, and Seattle Children's. This includes one of the world's largest HSCT programs. This position is to develop novel methods to reduce infections in the immunocompromised patient. In addition, expertise in antimicrobial stewardship and hospital epidemiology is desirable. University of Washington faculty engage in teaching, research and service. Salary DOE + excellent benefits. Interested candidates may submit a CV, a concise statement of their research plan, and three (3) reference letters to:

Lawrence Corey, MD
Co-Director, Vaccine and Infectious Disease Institute
Fred Hutchinson Cancer Research Center
1100 Fairview Ave. N, D3-100
P.O. Box 19024
Seattle, WA 98109

Application review will continue until the position is filled.

The University of Washington and the Fred Hutchinson Cancer Research Center are affirmative action, equal opportunity employers. We are dedicated to the goal of building a culturally diverse and pluralistic faculty and staff committed to teaching and working in a multicultural environment and strongly encourage applications from women, minorities, individuals with disabilities and covered veterans. The University of Washington, a recipient of the 2006 Alfred P. Sloan award for Faculty Career Flexibility, is committed to supporting the work-life balance of its faculty.




Practical Healthcare Epidemiology 3rd edition

Newly revised & updated \$185

Order your copy online at www.press.uchicago.edu

Address infection prevention and quality of patient care with this newly updated, practical, hands-on guide to epidemiologic principles and prevention strategies.



How to:

- Implement and manage surveillance effectively
- Apply epidemiological methods appropriately
- Conduct an outbreak investigation
- Survey for and prevent specific healthcare-associated infections
- Maintain compliance with hand hygiene
- Use patient isolation effectively
- Control the use of antimicrobials
- Employ the microbiology laboratory and molecular typing systems
- Extend infection control programs to outpatients and long-term care facilities
- Perform exposure workups and manage employee health
- Negotiate with administrators about resources, policy, and pay
- Meet regulatory and accreditation agencies requirements

New chapters on:

- Clostridium difficile infection
- Urinary tract infection
- Healthcare-acquired pneumonia
- Sterilization and disinfection
- Performance and quality improvement
- Government mandates and infection control
- Preparing for biological disasters and pandemics
- Infection prevention in resource-limited settings





INFECTIOUS DISEASE

Edited by **SCIENTIFIC AMERICAN**

With sections devoted to viral infections, infectious disease, the immune system, and global management and treatment issues, *Infectious Disease* collects thirty of the most exciting, innovative, and significant articles on communicable illness published in the pages of *Scientific American* magazine since 1993.

C ontributors: Bruce R. Bacon, Jacques Banchereau, Chris L. Barrett, Patrik M. Bavoil, Martin J. Blaser, Christopher N. C. Boddy, R. John Collier, Toni Darville, Daniel M. Davis, Adrian M. Di Bisceglie, Claire Panosian Dunavan, Paul R. Epstein, Stephen G. Eubank, Carol Ezzell, Thomas G. Fanning, Zoltan Fehervari, W. Wayt Gibbs, Roger I. Glass,

William A. Haseltine, Bernard Le Guenno, Stuart B. Levy,

K. C. Nicolaou, Abner Louis Notkins, David M. Ojcius, Luke A. J. O'Neill, William E. Paul,

Stanley B. Prusiner, Ann H. Reid, Philip

E. Ross, Shimon Sakaguchi, James P. Smith, Christine Soares, Gary Stix, Jeffery K. Taubenberger, Luis P. Villarreal, Rodney E. Willoughby, Jr., John A. T. Young, Moncef Zouali

Paper \$22.50

The University of Chicago Press www.press.uchicago.edu

Clinical Infectious Diseases and The Journal of Infectious Diseases

Advertising Rates:

Full Page	7 3/4" x 10 3/8"	\$730*
Vert Half	3 1/2" x 10 3/8"	\$560*
Hori Half	7 3/4" x 5 3/16"	\$560*
Trim Size	8 1/4" x 10 7/8"	

^{*}denotes net rate, noncommissionable.

Rates apply to Recruitment Advertising only. Additional \$50 to typeset/design half page ad; \$100 for full page ad.



Advertising Deadlines:

Space & Art
November 25
December 11
December 29
January 11
January 26
February 7
February 25
March 9
March 30
April 12
April 26
May 10
May 27
June 8
June 23
July 7
July 28
August 11
August 25
September 3
September 24
October 11
October 28
November 9

For recruitment as well as commercial advertising information please email DeLisa New at dnew@press.uchicago.edu; phone 773.702.5851; fax 773.702.0172.



THE UNIVERSITY OF CHICAGO PRESS



WHO SAVE LIVES: Clean Your Hands 5 May 2010

A call to action for all health-care professionals

Are you a health-care professional concerned about infection prevention and control? Do you want to save lives?

As part of the **Clean Care is Safer Care** programme, WHO is again promoting its global annual hand hygiene initiative on 5 May 2010, building on the success of May 2009 when 5 000 health-care facilities registered their support. This year we are aiming for 10 000 by May 2010.

How can you help?


- ★ Register for SAVE LIVES: Clean Your Hands if you haven't already and ask 5 others that you know to register as well. The process is simple, go to: http://www.who.int/gpsc/5may/register/en/index.html
- → Develop your own hand hygiene activities linked to this year's WHO global annual initiative, and include the promotion of WHO 'My 5 moments for hand hygiene' and alcohol-based handrub. WHO fliers can be provided for events
- ★ Share your activities with WHO (email <u>savelives@who.int</u>) and WHO will share these, to encourage others, on a dedicated website
- + Publicize your activities locally, for example in newsletters, etc
- → Participate in the WHO 2010 free webinars on infection control, including a special week from 3-5 May focusing exclusively on hand hygiene and featuring a key lecture by Professor Didier Pittet on 5 May
- + Find out if there is a national hand hygiene campaign in your area and link to this
- + Encourage others to take action help spread the hand hygiene message consider adding a SAVE LIVES: Clean Your Hands sign off signature to your email

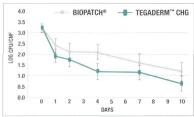
Find out all about the support available from WHO at http://www.who.int/gpsc/5may

Taking action now will ensure that you are part of a growing global movement and will help to address health care-associated infections.

Thank you for your support Professor Didier Pittet, Dr Benedetta Allegranzi, Claire Kilpatrick and all at WHO First Global Patient Safety Challenge

"On 5 May 2010, the World Health Organization (WHO) in their SAVE LIVES: Clean Your Hands annual initiative activities, will again issue a global call to action inviting health-care workers, facilities and organisations throughout the world to actively campaign for improved hand hygiene at the point of care to reduce health care-associated infections and to demonstrate their commitment to this priority global movement."





Proven more effective than BioPatch* at reducing skin flora on healthy volunteers for up to 10 days.'

The *only* transparent IV site dressing integrated with a CHG gel pad proven to reduce skin flora better than BioPatch*.

You know reducing skin flora at the catheter insertion site helps to reduce or prevent CRBSIs. The CDC recommends transparent dressings and the use of CHG to reduce skin flora at the IV site. In studies, 3M™ Tegaderm™ CHG was proven to be:

- As effective as, or better than BioPatch*, at reducing skin flora on healthy volunteers for up to 10 days
- More effective than BioPatch® at preventing re-growth of skin flora on healthy volunteers at 7 days®
- Statistically better than BioPatch[®] in overall performance, ease
 of applying correctly, and ability to the see IV site—as rated by
 12 out of 12 clinicians[®]

Tegaderm[™] CHG is the *only* transparent IV site dressing integrated with a CHG gel pad proven to reduce skin flora, a leading cause of CRBSIs.*

Visit www.3M.com/tegadermchg4 to see the evidence for yourself.

3M Tegaderm* CHG Dressing has not been studied in a randomized, controlled trial as to its effectiveness in preventing CRBSIs.

1 Maki, DG (2008) A Novel Integrated Chlorhexidine-impregnated Transparent Dressing for Prevention of Vascular Catheter-related Bloodstream Infection: A Prospective Comparative Study in Healthy Volunteers. The Society for Healthcare Epidemiology of America April 2008.

2 Eyberg C., Pyrek, J (2008). A Controlled Randomized Prospective Comparative Pilot Study to Evaluate the Ease of Use of a Transparent Chlorhexidine Gluconate Gel Dressing Versus A Chlorhexidine Gluconate Disk in Healthy Volunteers JAVA p112-117 Vol 13 No 3 I 2008.

© 2009 3M. 3M and Tegaderm are trademarks of 3M. BioPatch is a registered trademark of ETHICON, INC.

