

A high-speed tandem hydrofoil cascade

J.S. Marshall^{1,†} and E.R. Johnson¹

¹Department of Mathematics, University College London, London WC1E 6BT, UK

(Received 23 August 2023; revised 14 May 2024; accepted 15 May 2024)

This paper gives, in the limit of infinite Froude number, a closed-form, analytical solution for steady, two-dimensional, irrotational, infinite-depth, free-surface, attached flow over a submerged tandem cascade of hydrofoils for arbitrary angle of attack, depth of submergence and interfoil separation. The multiply connected flow domain is conformally mapped to a concentric annulus in an auxiliary plane. The complex flow potential and its derivative, the complex velocity, are obtained in the auxiliary plane by considering their form at known special points in the flow and the required conformal mapping is determined by explicit integration, allowing accurate evaluation of various flow quantities including the lift on each foil. The circulation around the foils causes the foil array to act as a row of point vortices, or a shear layer, and so, for positive angles of attack, the flow speed at the free surface can substantially exceed the speed at depth, with the speeds simply related through the lift coefficient. Decreasing the interfoil separation decreases the disturbance to the free surface and greatly increases the lift per hydrofoil, thus allowing for the shallower operation of a hydrofoil array than of an isolated foil for a given lift requirement. Further, the flow over a hydrofoil array approaches its infinite depth form significantly more rapidly than that over an isolated foil. In contrast to the infinite-submergence case where a through-array flow can be imposed, in the finite submergence case, periodicity and the presence of the free surface mean that there is no net flow between the foils.

Key words: waves/free-surface flows

1. Introduction

The hydrodynamic forces on hydrofoils are determined primarily by flow separation (if present), the Froude number of the flow and the submergence of the array (Acosta 1973). Most investigations (Faltinsen 2005; Molland & Turnock 2022) consider single hydrofoils or short tandem arrays. There appear to be few, if any, analytical descriptions of the flow past near-surface hydrofoil cascades. The earliest relevant theoretical work is that

†Email address for correspondence: j.marshall@ucl.ac.uk

© The Author(s), 2024. Published by Cambridge University Press. This is an Open Access article, distributed under the terms of the Creative Commons Attribution licence (http://creativecommons.org/licenses/by/4.0), which permits unrestricted re-use, distribution and reproduction, provided the original article is properly cited.

modelling turbine blades as a periodic array of flat plates (Joukovskii 1890; König 1922; Kawada 1930) at a prescribed angle of attack in an unbounded fluid. The purpose of the present paper is to extend these analyses, following Marshall & Johnson (2023, MJ23 herein), to include the effect of proximity to a free surface. Progress is made by restricting attention to flows at infinite Froude number thus obtaining the flow fields and forces in closed form, and allowing discussion of the effect of arbitrary array submergence and foil separation. It will be shown that the disturbance to the free surface decreases as the interfoil separation decreases leading to substantially higher lift per hydrofoil. Further, the flow over a hydrofoil array approaches its infinite submergence form significantly more rapidly the smaller the interfoil separation.

Section 2 formulates the problem. Section 3 obtains the solution using a method related to that of Michell (1890) and Joukovskii (1890). The multiply connected flow domain, in the complex z-plane, is conformally mapped, by a mapping to be determined, to a concentric annulus in an auxiliary complex ζ -plane. The complex flow potential w(z)and its derivative w'(z) are obtained in terms of ζ by considering their form at known points in the flow, as in Chaplygin's method of special points (Gurevitch 1965, § 5). The required conformal mapping is then determined here by explicit integration. Semenov & Wu (2020) use this method to obtain an integral equation formulation for isolated submerged obstacles. Crowdy & Green (2011), Crowdy, Llewellyn Smith & Freilich (2013) and subsequent co-workers use a related method to discuss hollow vortices. Section 4 shows that in this limit, due to the absence of surface waves and separation, the drag on the foils vanishes and obtains the lift as a function of the angle of attack, depth of submergence and foil separation. Section 5 describes surface profiles, flow patterns and force predictions. A reader who is mainly interested in the properties of the flow solutions obtained could initially omit the analytical details of §§ 2-4 and begin at § 5. Section 6 summarises the minimum numerical computation required to obtain the lift coefficient and reproduce the examples presented in $\S 5$ and then briefly discusses the results.

2. Problem formulation

We consider the steady, planar, free-surface, attached flow of a fluid of infinite depth past a periodic row of submerged hydrofoils, which we model as flat plates – i.e. straight line segments, or, slits – of finite length. We assume the fluid to be inviscid and incompressible, and the flow to be irrotational. We also assume an infinite Froude number, i.e. we ignore the effect of gravity on the free surface, and ignore surface tension, whose effect is negligible on typical hydrofoil scales. We consider the flow domain to lie in a complex z-plane, where z = x + iy. We denote this domain by D. It is a periodic domain. An example is sketched in figure 1. We denote the free surface of D by ∂D_0 . The shape of ∂D_0 is unknown a priori but will be determined as part of our solution. We denote the period of the row of hydrofoils (and hence of D) – i.e. the interfoil separation – by $\lambda \in \mathbb{R}$, > 0). We denote the angle of the hydrofoils to the positive x-direction measured at their leading endpoints (or, edges) by α , so $-\alpha$ gives their angle of attack. We consider α over the range $(-\pi/2, \pi/2)$. The case of a row of horizontal hydrofoils – i.e. $\alpha = 0$ – is trivial (the foils do not disturb the flow past them), and thus we henceforth ignore it, although we will retrieve it later as a limiting case of our results – see § D.1. We will also not consider rows of strictly vertical hydrofoils, i.e. $\alpha = \pm \pi/2$; this is because our analysis relies on the foils having trailing endpoints, where we will be imposing the Kutta condition. However, we will present limits of our results for which $\alpha \to \pm \pi/2$ – see § D.2. For the example sketched in figure 1, $-\pi/2 < \alpha < 0$, so the angle of attack is positive. Without loss of generality, we normalise the hydrofoils to be of unit length. Furthermore, we fix the leading endpoint of one of the hydrofoils to

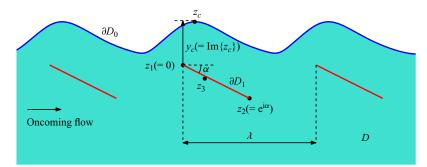


Figure 1. Sketch of a section of the flow domain D for a free-surface flow of a fluid of infinite depth past a periodic row of submerged hydrofoils in a complex z-plane (z = x + iy). ∂D_0 denotes the free surface (in blue). The hydrofoils (red) are modelled as slits of unit length. λ denotes the period of the row of hydrofoils (and hence of D). α denotes the angle of the foils to the positive x-direction measured at their leading endpoints, so $-\alpha$ gives their angle of attack. (For the case sketched, $-\pi/2 < \alpha < 0$.) ∂D_1 denotes one of the foils whose leading and trailing endpoints lie at $z_1 = 0$ and $z_2 = e^{i\alpha}$, respectively. z_3 denotes a stagnation point on the leading face of ∂D_1 . z_c denotes a local extremum of ∂D_0 (a peak when $-\pi/2 < \alpha < 0$; a trough when $0 < \alpha < \pi/2$) and y_c denotes its imaginary part which we define to be the leading-edge submergence of the foils. D extends to infinity horizontally in both directions and vertically downwards.

be at the origin. We denote this foil by ∂D_1 and its leading endpoint by z_1 . We denote the trailing endpoint of ∂D_1 by z_2 , so $z_2 = e^{i\alpha}$.

We represent the velocity field of the flow by the vector (u(x, y), v(x, y)). We assume that as $y \to -\infty$, the flow is uniform and in the positive *x*-direction, i.e. to leading order,

$$(u(x, y), v(x, y)) \sim (U_{\infty}, 0) \quad \text{as } y \to -\infty$$
(2.1)

for some real constant $U_{\infty} > 0$. We can define a complex potential, $w(z) = \phi(x, y) + i\psi(x, y)$, for the flow, where $\phi(x, y)$ and $\psi(x, y)$ are the associated velocity potential and streamfunction, respectively. Here, w(z) possesses the following properties. It is analytic in the interior of *D* and w'(z) = u(x, y) - iv(x, y) gives the complex velocity, where here and throughout this paper, we use ' with respect to a function of a single variable to denote the function's derivative. It follows from (2.1) that, to leading order,

$$w(z) \sim U_{\infty} z \quad \text{as } y \to -\infty.$$
 (2.2)

One may also deduce that for $z \in D$,

$$w(z + \lambda) = w(z) + \varphi_{\lambda} \tag{2.3}$$

for some (real) constant φ_{λ} . Next, since ∂D_0 and ∂D_1 are both streamlines of the flow, $Im\{w(z)\}$ must be constant along them, i.e.

$$\operatorname{Im}\{w(z)\} = \psi_j \quad \text{for } z \in \partial D_j, \ j = 0, 1, \tag{2.4}$$

for some constants ψ_0 and ψ_1 . For the same reason, one may deduce that

$$\operatorname{Im}\{\mathrm{e}^{\mathrm{i}\alpha}w'(z)\} = 0 \quad \text{for } z \in \partial D_1.$$
(2.5)

Furthermore, it follows from Bernoulli's equation and our assumption of an infinite Froude number and zero surface tension that

$$|w'(z)| = U_0 \quad \text{for } z \in \partial D_0, \tag{2.6}$$

for some constant U_0 . Here, U_0 will tend to U_∞ as λ tends to infinity, i.e. in the limit of flow past just a single hydrofoil (as considered by MJ23). In addition, one may deduce that

for z local to the leading endpoint, $z_1 (= 0)$, of ∂D_1 , to leading order,

$$w'(z) \sim A z^{-1/2}$$
 (2.7)

for some constant A. Thus, the velocity field is singular at z_1 . To ensure that the velocity field is bounded at the trailing endpoint, z_2 , of ∂D_1 , we impose the Kutta condition there, thus assuming a certain circulation Γ , say, around each of the hydrofoils, so

$$\oint_{\mathcal{C}} \mathrm{d}w(z) = \Gamma, \tag{2.8}$$

where C is a simple closed contour that contains ∂D_1 (but none of the other foils) in its interior and itself lies entirely in the interior of D, and we integrate around C in the anticlockwise direction. Finally, one may also deduce that there must be a single stagnation point of the flow on the leading face of each foil. We assume these to be the only stagnation points of the flow. We denote the stagnation point on ∂D_1 by z_3 . More specifically, one may deduce that for z local to z_3 , to leading order,

$$w'(z) \sim B(z - z_3)$$
 (2.9)

for some constant *B*.

3. A conformal parametrisation

We will seek *D* as the image of a domain D_{ζ} in a complex ζ -plane, under a conformal map $z(\zeta)$. More specifically, we take D_{ζ} to be the concentric annulus that is bounded by the circles C_0 and C_1 that are centred on the origin and of radius 1 and *q*, respectively, for some *q* with 0 < q < 1. An example is sketched in figure 2. We let $\zeta_{\infty} = -i\beta$ for some real β with $q < \beta < 1$. We assume that for ζ local to ζ_{∞} , to leading order,

$$z(\zeta) \sim \frac{i\lambda}{2\pi} \log(\zeta + i\beta).$$
 (3.1)

So $z(\zeta)$ maps ζ_{∞} to the point at infinity; more specifically, as $\zeta \to \zeta_{\infty}$, so $\text{Im}\{z(\zeta)\} \to -\infty$ while $\text{Re}\{z(\zeta)\}$ remains bounded. The map $z(\zeta)$ will be multivalued in D_{ζ} . In particular, $z(\zeta)$ will increase by λ as ζ completes a single circuit of C_0 in the clockwise direction. As one may deduce from the form that we are going to construct for $z(\zeta)$ (see (3.37)), a single-valued branch of it may be obtained by the introduction of a branch cut along a simple line segment that joins ζ_{∞} to a point on C_0 . Each such branch maps this 'cut' D_{ζ} onto a different period cell of D. However, we will not need to specify such a cut – or, indeed, the precise boundaries of any period cell of D – for our subsequent analysis. We assume that ∂D_0 is the image under $z(\zeta)$ of C_0 , while ∂D_1 – and all the other hydrofoils – are the images of C_1 . Finally, for j = 1, 2, 3, we denote the pre-image of z_j by ζ_j , which lies on C_1 . In general, we will need to solve for ζ_j , j = 1, 2, 3 with the real values of q, $\arg{\zeta_1}$, $\arg{\zeta_2}$, β and a constant determining z(0) becoming the unknowns in the problem, to be solved for in terms of λ , α and U_{∞} as described in § 3.5.

One may deduce (on purely geometrical grounds) that $z'(\zeta)$ has simple zeros at both $\zeta = \zeta_1$ and ζ_2 . For the example shown in figure 2, ζ_3 lies on the section of C_1 that is traversed in passing from ζ_1 to ζ_2 in the anticlockwise direction (which is the case for a row of hydrofoils with a positive angle of attack). However, our subsequent analysis makes no assumption on the ordering of ζ_1 , ζ_2 and ζ_3 around C_1 .

A high-speed tandem hydrofoil cascade

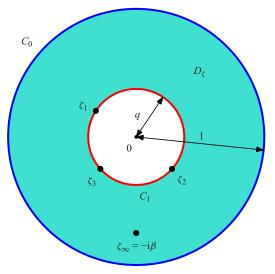


Figure 2. Sketch of the pre-image domain, D_{ζ} , for our conformal parametrisation of the flow domain *D* as in figure 1. *D* is the image of D_{ζ} under a conformal map, $z(\zeta)$.

Now, in terms of ζ , we have

$$w(z) = W(\zeta), \quad w'(z) = \Omega(\zeta), \quad (3.2a,b)$$

for some functions W, the complex potential in D_{ζ} , and Ω , the complex velocity mapped to D_{ζ} . We will construct formulae (in terms of ζ) for $W(\zeta)$ and $\Omega(\zeta)$, and then make use of the fact that (Joukovskii 1890; Michell 1890)

$$z'(\zeta) = \frac{\mathrm{d}W/\mathrm{d}\zeta}{\mathrm{d}w/\mathrm{d}z} = \frac{W'(\zeta)}{\Omega(\zeta)},\tag{3.3}$$

to construct a formula for $z(\zeta)$. A similar construction is used to obtain the hollow vortex solutions of Crowdy & Green (2011) and Crowdy *et al.* (2013) although there, the integration of the analogue of the right-hand side of (3.3) is performed numerically, in contrast to the analytical result for $z(\zeta)$ that we derive below – see (3.37) – and that obtained by MJ23. The construction that we use here and our results are natural extensions of those of MJ23. Indeed, one can retrieve the results of MJ23 by taking the limit of our results as $\lambda \to \infty$ with $\beta \to 1$, as we describe in more detail later.

3.1. Some special functions

We will perform our construction in terms of certain special functions, labelled here as P and K. We define these and state their relevant properties in this section. We refer the reader to MJ23 and Crowdy (2020) for further discussion of these functions.

To begin, we define the transformation $\theta_n(\zeta) = q^{2n}\zeta$ for all $n \in \mathbb{Z}$ (note that $\theta_0(\zeta) = \zeta$ is the identity transformation), and the set $\Theta = \{\theta_n(\zeta) \mid n \in \mathbb{Z}\}$. Next, we introduce D_{ζ}^{-1} to denote the reflection of D_{ζ} in C_0 , where by reflection in C_0 , we mean the transformation $\zeta \mapsto 1/\overline{\zeta}$. Here, D_{ζ}^{-1} is the annular domain bounded by the circles C_0 and C_{-1} , where the latter denotes the reflection of C_1 in C_0 and is centred on the origin and of radius 1/q (see figure 3). We define F to be the region that consists of the union of $\overline{D_{\zeta}}$ and D_{ζ}^{-1} where we

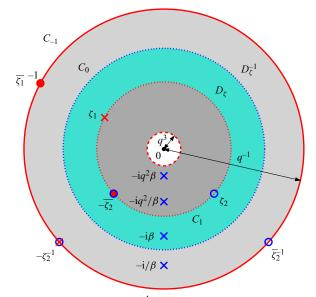


Figure 3. The annuli appearing in the analysis. D_{ζ}^{-1} (light grey) is the reflection of the pre-image domain D_{ζ} (turquoise) of figure 2 in the unit circle C_0 (dotted blue). The union of $\overline{D_{\zeta}}$ and D_{ζ}^{-1} forms the fundamental region F of (3.4) for the group Θ . The union of \overline{F} and the reflection of F (dark grey) in the circle C_1 (dotted red) forms the fundamental region \hat{F} of (3.10) for the group $\hat{\Theta}$. The complex velocity $W'(\zeta)$ has simple poles (blue crosses) at $\zeta = -i\beta$, $-i/\beta$, $-iq^2\beta$ and $-iq^2/\beta$, and simple zeros (blue circles) at $\zeta = \zeta_2$, $-\overline{\zeta_2}$, $1/\overline{\zeta_2}$ and $-1/\zeta_2$. ($-\overline{\zeta_2} = \zeta_3$ – see (3.25).) The mapped complex velocity $\Omega(\zeta)$ has simple poles (red crosses) at $\zeta = \zeta_1$ (also coinciding with a zero of $W'(\zeta)$), and simple zeros (red discs) at $\zeta = 1/\overline{\zeta_1}$ and $-\overline{\zeta_2}$ (also coinciding with a zero of $W'(\zeta)$).

use the 'overline' notation with respect to a domain to denote the domain's closure, i.e.

$$F = \{\zeta : q \le |\zeta| < q^{-1}\},\tag{3.4}$$

so *F* does not contain C_{-1} . The images of *F* under all elements of Θ are mutually disjoint and cover the whole of the ζ -plane, except for the origin and the point at infinity. Here, Θ is an example of a *Schottky group* (Ford 1972; Crowdy 2020). Additionally, *F* is referred to as a *fundamental region* of Θ . (The fundamental region of a Schottky group is not unique.)

Now, the function $P(\zeta, q)$ is defined for all complex ζ and (real) q with 0 < q < 1, by

$$P(\zeta, q) = (1 - \zeta) \prod_{n=1}^{\infty} (1 - q^{2n}\zeta)(1 - q^{2n}\zeta^{-1}).$$
(3.5)

Here, $P(\zeta, q)$ is, up to a normalisation, the *Schottky–Klein prime function* associated with Θ . One can check that $P(\zeta, q)$ is analytic everywhere in *F*, and is non-zero in *F* except for a simple zero at $\zeta = 1$. Furthermore, one can deduce directly from (3.5) that

$$P(q^{2}\zeta, q) = -\zeta^{-1}P(\zeta, q), \quad P(\zeta^{-1}, q) = -\zeta^{-1}P(\zeta, q).$$
(3.6*a*,*b*)

Relation (3.6*a*) can be used to continue $P(\zeta, q)$ to points ζ outside of *F*. In particular, one can deduce from (3.6*a*) and the properties of $P(\zeta, q)$ for $\zeta \in F$ noted above that $P(\zeta, q)$ is analytic everywhere in the ζ -plane except for essential singularities at the origin and the point at infinity, and that it has simple zeros at $\zeta = q^{2n}$ for all $n \in \mathbb{Z}$. Of course, one could also deduce these properties directly from (3.5).

Next, the function $K(\zeta, q)$ is defined by

$$K(\zeta, q) = \zeta \frac{\mathrm{d}}{\mathrm{d}\zeta} \log P(\zeta, q).$$
(3.7)

It follows from (3.5) that

$$K(\zeta, q) = \frac{1}{\zeta - 1} + 1 + \sum_{n=1}^{\infty} q^{2n} \left(\frac{1}{\zeta - q^{2n}} - \frac{1}{\zeta^{-1} - q^{2n}} \right).$$
(3.8)

One can check that $K(\zeta, q)$ is analytic everywhere in *F* except for a simple pole at $\zeta = 1$ with residue 1. Also, it follows from (3.6a,b) that

$$K(q^2\zeta, q) = K(\zeta, q) - 1, \quad K(\zeta^{-1}, q) = 1 - K(\zeta, q).$$
 (3.9*a*,*b*)

In addition to the above, we will also make use of the functions $P(\zeta, q^2)$ and $K(\zeta, q^2)$. Of course, with 0 < q < 1, we also have $0 < q^2 < 1$, and so $P(\zeta, q^2)$ is defined by (3.5) simply with *q* replaced by q^2 . $P(\zeta, q^2)$ is (up to a normalisation) the Schottky–Klein prime function associated with $\hat{\Theta} = \{\theta_{2n}(\zeta) \mid n \in \mathbb{Z}\}$, which is a subgroup of Θ and itself a Schottky group (Vasconcelos, Marshall & Crowdy 2015). A fundamental region of $\hat{\Theta}$ is

$$\hat{F} = \{\zeta : q^3 < |\zeta| \le q^{-1}\},$$
(3.10)

i.e. the region that consists of the union of \overline{F} and the reflection of F in the circle C_1 , where reflection in C_1 is given by $\zeta \mapsto q^2/\overline{\zeta}$ (see figure 3).

It follows directly from (3.5) that

$$P(\zeta, q) = P(\zeta, q^2) P(q^2 \zeta, q^2),$$
(3.11)

and hence from (3.7) that

$$K(\zeta, q) = K(\zeta, q^2) + K(q^2\zeta, q^2).$$
(3.12)

3.2. Constructing the complex potential $W(\zeta) = w(z)$

The construction of $W(\zeta)$ is straightforward as it is simply the complex potential for flow in the annulus D_{ζ} driven by a point vortex at $-i\beta$ and having circulation Γ around C_1 , with stagnation points at ζ_2 and ζ_3 , as we now demonstrate.

It follows from the properties of w(z) and $z(\zeta)$ noted above that $W(\zeta)$ must be analytic for all $\zeta \in D_{\zeta}$ except that (as follows from (2.2) and (3.1)) for ζ local to $-i\beta$, to leading order,

$$W(\zeta) \sim \frac{i\lambda U_{\infty}}{2\pi} \log(\zeta + i\beta),$$
 (3.13)

i.e. $W(\zeta)$ must have a point vortex singularity at $\zeta = -i\beta$. Also, it follows from (2.4) that

$$Im\{W(\zeta)\} = \psi_j \quad \text{for } \zeta \in C_j, j = 0, 1.$$
(3.14)

Furthermore, it follows from (2.8) that

$$\oint_{\mathcal{C}_{\zeta}} \mathrm{d}W(\zeta) = \Gamma, \qquad (3.15)$$

where C_{ζ} is a simple closed contour that contains C_1 but not $\zeta = -i\beta$ in its interior, and itself lies entirely in the interior of D_{ζ} , and we integrate around C_{ζ} in the anticlockwise

direction. Recall that Γ is still to be determined. Furthermore, it follows from (2.3) and (3.1) that

$$\oint_{\mathcal{C}^{\infty}_{\zeta}} \mathrm{d}W(\zeta) = -\varphi_{\lambda},\tag{3.16}$$

where C_{ζ}^{∞} is a simple closed contour that contains $\zeta = -i\beta$ in its interior, and itself lies entirely in the interior of D_{ζ} , and we integrate around C_{ζ}^{∞} in the anticlockwise direction.

The required point vortex solution can be expressed as a ratio of elliptic functions but for later analysis, it is convenient to use the equivalent prime function form

$$W(\zeta) = \frac{i\lambda U_{\infty}}{2\pi} \log\left(\frac{P(i\zeta/\beta, q)}{P(i\beta\zeta, q)}\right) - \frac{i\Gamma}{2\pi} \log\zeta.$$
(3.17)

One can verify that $W(\zeta)$ as given by (3.17) possesses the properties stated above as follows. First, it follows from the properties of $P(\zeta, q)$ that $W(\zeta)$, as given by (3.17), is analytic for all $\zeta \in D_{\zeta}$ except for a logarithmic singularity at $\zeta = -i\beta$ of the form required by (3.13). It is also evident that this form for $W(\zeta)$ satisfies (3.15) and (3.16) (the latter with $\varphi_{\lambda} = \lambda U_{\infty}$). Finally, to check the boundary conditions (3.14), it is helpful to first note that

$$\left|\frac{P(i\zeta/\beta,q)}{P(i\beta\zeta,q)}\right|^2 = \frac{P(i\zeta/\beta,q)P(-i/(\beta\zeta),q)}{P(i\beta\zeta,q)P(-i\beta/\zeta,q)} = \frac{1}{\beta^2} \quad \text{for } \zeta \in C_0,$$
(3.18)

where the first equality follows from the fact that for $\zeta \in C_0$, $\overline{\zeta} = 1/\zeta$, and the second follows from (3.6*b*). Similarly,

$$\frac{P(i\zeta/\beta,q)}{P(i\beta\zeta,q)}\Big|^2 = \frac{P(i\zeta/\beta,q)P(-iq^2/(\beta\zeta),q)}{P(i\beta\zeta,q)P(-iq^2\beta/\zeta,q)} = 1 \quad \text{for } \zeta \in C_1,$$
(3.19)

where now the first equality follows from the fact that for $\zeta \in C_1$, $\overline{\zeta} = q^2/\zeta$, and the second follows by using both of (3.6*a*,*b*). Then, one may deduce that (3.14) holds (with $\psi_0 = -(\lambda U_{\infty}/(2\pi)) \ln \beta$ and $\psi_1 = -(\Gamma/(2\pi)) \ln q$). This completes our verification of (3.17). Similar arguments to those used below for $\Omega(\zeta)$ show that $W(\zeta)$ is unique.

Finally, we determine Γ . Differentiating (3.17) gives

$$W'(\zeta) = \frac{i\lambda U_{\infty}}{2\pi\zeta} (K(i\zeta/\beta, q) - K(i\beta\zeta, q)) - \frac{i\Gamma}{2\pi\zeta}.$$
(3.20)

Now, to impose the Kutta condition at the trailing endpoint z_2 , we must choose Γ such that $W'(\zeta_2) = 0$, giving

$$\Gamma = \lambda U_{\infty}(K(i\zeta_2/\beta, q) - K(i\beta\zeta_2, q)).$$
(3.21)

(It follows from (3.22) that the quantity on the right-hand side of (3.21) is real.) Figure 4(*a*) shows contours of $W(\zeta)$ – i.e. flow streamlines – in D_{ζ} as given by (3.17) for a typical solution. The flow field is symmetric about the Im ζ axis, reflecting the symmetry of the boundaries and the vortex.

3.2.1. Properties of $W'(\zeta)$, the complex velocity in D_{ζ}

We now note some properties of $W'(\zeta)$ that will be useful later. First, $W'(-\overline{\zeta_2}) = 0$. This follows from (3.20) using the fact that $W'(\zeta_2) = 0$ and

$$K(-i\overline{\zeta_2}/\beta, q) - K(-i\beta\overline{\zeta_2}, q) = K(i\zeta_2/\beta, q) - K(i\beta\zeta_2, q),$$
(3.22)

where the latter follows by using the fact that $\overline{\zeta_2} = q^2 \zeta_2$ and both of (3.9a,b). We henceforth assume that $-\overline{\zeta_2} \neq \zeta_2$, or equivalently, that $\zeta_2 \neq \pm iq$ (although in § D.2, we

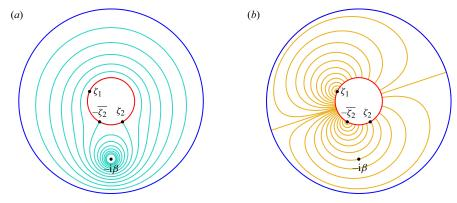


Figure 4. The solution components for a typical solution (figure 5(c) below). (a) Contours of Im{ $W(\zeta)$ } as given by (3.17), giving the flow streamlines in the pre-image domain D_{ζ} with a point vortex at $\zeta = -i\beta$ (which corresponds to the point at infinity in *D*), stagnation points symmetrically at $\zeta = \zeta_2$ (the trailing edges in *D*) and $-\overline{\zeta_2}$ (on the leading faces in *D*), and tangential flow along C_0 (the free surface of *D*) and C_1 (the foils). (b) Isotachs, contours of $|\Omega(\zeta)|$ as given by (3.29), the flow speed mapped to the pre-image domain D_{ζ} , with infinite speed at ζ_1 (the leading edges in *D*), a single stagnation point at $\zeta = -\overline{\zeta_2}$ and constant speed along C_0 , with no stagnation point at $\zeta = \zeta_2$ where the speed is finite.

will consider the limit of our results as $\zeta_2 \to \pm iq$ whilst $\zeta_1 \to \mp iq$). We now claim that the zeros of $W'(\zeta)$ at $\zeta = \zeta_2$ and $-\overline{\zeta_2}$ are the only zeros of $W'(\zeta)$ in *F*, and are simple zeros. To demonstrate this, note that it follows from (3.20) and (3.9*a*) that

$$W'(q^{2}\zeta) = \frac{1}{q^{2}}W'(\zeta).$$
 (3.23)

Thus,

$$d\log W'(q^2\zeta) = d\log W'(\zeta). \tag{3.24}$$

It then follows from (3.24) and an application of the Argument Principle (Ahlfors 1979, § 5.2) that $W'(\zeta)$ has the same number of poles as zeros in *F*, where these are both counted according to their multiplicities. (ζ_2 and $-\overline{\zeta_2}$ lie on the boundary of *F*, but by standard arguments, one can adapt the Argument Principle to take account of this.) However, it follows from (3.20) and the properties of $K(\zeta, q)$ that $W'(\zeta)$ has simple poles at $\zeta = -i\beta$ and $-i/\beta$, and no other singularities in *F*. Thus, as claimed, the zeros of $W'(\zeta)$ at $\zeta = \zeta_2$ and $-\overline{\zeta_2}$ must be the only zeros of $W'(\zeta)$ in *F*, and must be simple zeros. It also then follows that

$$\zeta_3 = -\overline{\zeta_2}.\tag{3.25}$$

(One could also deduce (3.25) from the symmetry of this flow in D_{ζ} .)

Finally, one may also deduce that $W'(\zeta)$ is analytic for all $\zeta \in \hat{F}$ except for simple poles at $\zeta = -i\beta$, $-i/\beta$, $-iq^2\beta$ and $-iq^2/\beta$, and that the only zeros of $W'(\zeta)$ in \hat{F} are simple zeros at $\zeta = \zeta_2$, $-\overline{\zeta_2}$, $1/\overline{\zeta_2}$ and $-1/\zeta_2$ – see figure 3. ($W'(\zeta)$ also has zeros at $\zeta = q^2\zeta_2$ and $-q^2\overline{\zeta_2}$, but both of these points have modulus q^3 and so are not contained in \hat{F} .)

3.3. Constructing the mapped complex velocity $\Omega(\zeta) = w'(z)$

It follows from the properties of w'(z) and $z(\zeta)$ stated above that $\Omega(\zeta)$ must be analytic for all $\zeta \in D_{\zeta}$ except for a simple pole at $\zeta = \zeta_1$ (as follows from (2.7) and the fact that

J.S. Marshall and E.R. Johnson

 $z'(\zeta)$ has a simple zero at ζ_1). Furthermore, $\Omega(\zeta)$ must be non-zero for all ζ in the closure of D_{ζ} except for a simple zero at $\zeta = -\overline{\zeta_2}$ (as follows from (2.9), recalling (3.25)). We henceforth assume that $\zeta_1 \neq -\overline{\zeta_2}$ (although in § D.1, we will consider the limit of our results as $\zeta_1 \rightarrow -\overline{\zeta_2}$). Note that $\Omega(\zeta)$ is non-zero at $\zeta = \zeta_2 - i.e. w'(z)$ is non-zero at the trailing endpoint, z_2 , of the hydrofoil – because $W'(\zeta)$ and $z'(\zeta)$ both have simple zeros at $\zeta = \zeta_2$ (and $\Omega(\zeta) = W'(\zeta)/z'(\zeta)$). In addition, it follows from (2.5) and (2.6) that

 $|\Omega(\zeta)| = U_0 \quad \text{for } \zeta \in C_0, \quad \text{Im}\{e^{i\alpha} \Omega(\zeta)\} = 0 \quad \text{for } \zeta \in C_1, \quad (3.26a,b)$ and from (2.2) that

$$\Omega(-\mathbf{i}\beta) = U_{\infty}.\tag{3.27}$$

These are also properties of the mapped complex velocity – also labelled as $\Omega(\zeta)$ – that is constructed by MJ23, with the exception that the equivalent of (3.26*a*) and (3.27) in MJ23 ((3.28*a*) and (3.29) of the latter) have the same constant (labelled *U*) on their right-hand sides, and the equivalent of (3.27) holds at $\zeta = -i$ rather than $-i\beta$. Then, by using exactly the same arguments as those used in MJ23, one may deduce that $\Omega(\zeta)$ is analytic for all $\zeta \in \hat{F}$ except for simple poles at $\zeta = \zeta_1$ and $-1/\zeta_2$. Furthermore, the only zeros of $\Omega(\zeta)$ in \hat{F} are simple zeros at $\zeta = -\overline{\zeta_2}$ and $1/\overline{\zeta_1}$. In addition, one can show that

$$\Omega(q^4\zeta) = \Omega(\zeta), \tag{3.28}$$

from which one may deduce that $\Omega(\zeta)$ is automorphic with respect to the group $\hat{\Theta}$. The property (3.28), together with the properties of $\Omega(\zeta)$ for ζ in the fundamental region \hat{F} of $\hat{\Theta}$ that are stated above, along with the normalisation (3.27), are enough to identify $\Omega(\zeta)$ uniquely. One can check this by using arguments that are stated in MJ23 (see the paragraph that follows (3.34) of the latter). We thus seek to construct a function with these properties. One can check from the properties of $P(\zeta, q)$ that this function is given by

$$\Omega(\zeta) = \mu \frac{P(-\zeta/\overline{\zeta_2}, q^2) P(\overline{\zeta_1}\zeta, q^2)}{P(\zeta/\zeta_1, q^2) P(-\zeta_2\zeta, q^2)},$$
(3.29)

where

$$\mu = U_{\infty} \frac{P(-i\beta/\zeta_1, q^2)P(i\beta\zeta_2, q^2)}{P(i\beta/\overline{\zeta_2}, q^2)P(-i\beta\overline{\zeta_1}, q^2)}$$
(3.30)

is a constant. We highlight the fact that the second argument of the *P* functions that appear in (3.29) (and (3.30)) is q^2 , not q. We also point out that it was convenient for MJ23 to construct their $\Omega(\zeta)$ as a sum (see (3.35) of the latter), rather than as a ratio of products of *P* functions similar to that in (3.29). This was due to the fact that subsequent analysis performed in MJ23 relied on differentiating this $\Omega(\zeta)$ (see appendix A of the latter). However, we will not need to perform any such differentiation here (see our Appendix B; essentially, the reason for this is that our complex potential $W(\zeta)$ has just a logarithmic singularity at ζ_{∞} , whereas the complex potential in MJ23 – also labelled as $W(\zeta)$ – has a simple pole at the corresponding point.) Therefore, it is more convenient for us to instead construct our $\Omega(\zeta)$ as in (3.29).

Finally, by substituting the form for $\Omega(\zeta)$ that is given by (3.29) into (3.26*a*) and making use of (3.6*a*), one can show that

$$U_0 = |\mu| = U_\infty \left| \frac{P(-i\beta/\zeta_1, q^2)P(i\beta\zeta_2, q^2)}{P(i\beta/\overline{\zeta_2}, q^2)P(-i\beta\overline{\zeta_1}, q^2)} \right|.$$
 (3.31)

Figure 4(*b*) shows contours of the flow speed $|\Omega(\zeta)|$ – i.e. isotachs – in D_{ζ} as given by (3.29) for a typical solution. Appendix A demonstrates that the symmetry visible about

the line $\arg \zeta = \theta_s = (\arg \zeta_1 + \arg \zeta_3)/2$ (and the corresponding symmetry in figure 4(*b*) of MJ23) is a consequence of the symmetry relation

$$\Omega(\zeta)\Omega(\exp(2i\theta_s)\bar{\zeta}) = U_0^2.$$
(3.32)

This symmetry also follows from manipulation of expression (3.29).

3.4. *Completing the solution: constructing the mapping* $z(\zeta)$

We now introduce the function

$$H(\zeta) = \zeta z'(\zeta). \tag{3.33}$$

Here, $H(\zeta)$ may be determined as follows. First, it follows from (3.3) that

$$H(\zeta) = \zeta \frac{W'(\zeta)}{\Omega(\zeta)}.$$
(3.34)

Then, it follows from (3.23) and (3.28) that

$$H(q^4\zeta) = H(\zeta). \tag{3.35}$$

Hence, $H(\zeta)$ is automorphic with respect to $\hat{\Theta}$. Furthermore, one can check from the properties of $W'(\zeta)$ and $\Omega(\zeta)$ identified in §§ 3.2 and 3.3 that $H(\zeta)$ is analytic everywhere in \hat{F} except for simple poles at $\zeta = -i\beta$, $-i/\beta$, $-iq^2\beta$, $-iq^2/\beta$ and $1/\overline{\zeta_1}$. These properties of $H(\zeta)$, along with its residues at the aforementioned poles, identify $H(\zeta)$ uniquely, up to an additive constant. This follows by arguments similar to those used by MJ23 (see the paragraph that follows (3.41) of the latter). It then follows from the properties of $K(\zeta, q)$ that we can write

$$H(\zeta) = \beta_1 K(\overline{\zeta_1}\zeta, q^2) + \beta_2 K(i\zeta/\beta, q^2) + \beta_3 K(i\beta\zeta, q^2) + \beta_4 K(iq^2\zeta/\beta, q^2) + \beta_5 K(iq^2\beta\zeta, q^2) + \beta_0$$
(3.36)

for some unique constants β_0, \ldots, β_5 . We determine these constants in Appendix B.

Evidently, it follows from (3.33) that dividing the right-hand side of (3.36) by ζ provides an expression for $z'(\zeta)$. Recalling (3.7), it is straightforward to integrate this expression to find

$$z(\zeta) = \beta_1 \log P(\overline{\zeta_1}\zeta, q^2) + \beta_2 \log P(i\zeta/\beta, q^2) + \beta_3 \log P(i\beta\zeta, q^2) + \beta_4 \log P(iq^2\zeta/\beta, q^2) + \beta_5 \log P(iq^2\beta\zeta, q^2) + c,$$
(3.37)

where c is an additional constant. One might expect to see the term $\beta_0 \log \zeta$ on the right-hand side of (3.37). However, we can omit this for the following reason. Our map $z(\zeta)$ must satisfy the single-valuedness constraint

$$\oint_{\mathcal{C}_{\zeta}} \mathrm{d}z(\zeta) = 0, \qquad (3.38)$$

where C_{ζ} is as in (3.15) and we integrate around it in the anticlockwise direction. Again, by following arguments similar to those used by MJ23 – in particular, by considering the

representation for $P(\zeta, q)$ that is stated by (3.44) of the latter – one can show that with $z(\zeta)$ as given by (3.37), (3.38) is automatically satisfied, so we must have

$$\beta_0 = 0.$$
 (3.39)

Condition (3.39) places a constraint on our mapping parameters, as we discuss further in the next section. Similarly, one can also show that provided (3.39) holds, $z(\zeta)$ as given by (3.37) with β_2 given by (B1), automatically satisfies

$$\oint_{C_0} \mathrm{d}z(\zeta) = \lambda, \tag{3.40}$$

where we integrate around C_0 in the clockwise direction, as required.

3.5. Specifying parameter values

We are free to specify the values of λ , α and U_{∞} . Here, U_0 is then given by (3.31). Then, our parametrisation depends on the following parameters: q, $\arg{\{\zeta_1\}}$, $\arg{\{\zeta_2\}}$, β and c. We fix these as follows. Trivially, for any values of q, $\arg{\{\zeta_1\}}$, $\arg{\{\zeta_2\}}$ and β , it follows from (3.37) that we can fix $z_1 = 0$ by taking

$$c = -(\beta_1 \log P(q^2, q^2) + \beta_2 \log P(i\zeta_1/\beta, q^2) + \beta_3 \log P(i\beta\zeta_1, q^2) + \beta_4 \log P(iq^2\zeta_1/\beta, q^2) + \beta_5 \log P(iq^2\beta\zeta_1, q^2)).$$
(3.41)

We then fix $|z_2| = 1$ by setting

$$|z(\zeta_2)| = 1, \tag{3.42}$$

where $z(\zeta)$ is given by (3.37) but now with *c* as in (3.41). Next, to fix $\arg\{z_2\} = \alpha$, one could use the condition that one obtains simply by setting $\zeta = \zeta_2$ on the right-hand side of (3.37) (with *c* as in (3.41)) and then requiring that the argument of this equals α . However, a simpler condition is given by

$$\frac{\overline{\zeta_2}P(i\beta/\overline{\zeta_1},q^2)P(i\beta/\overline{\zeta_2},q^2)P(-i\beta\overline{\zeta_1},q^2)P(-i\beta\overline{\zeta_2},q^2)}{\zeta_1P(-i\beta/\zeta_1,q^2)P(-i\beta/\zeta_2,q^2)P(i\beta\zeta_1,q^2)P(i\beta\zeta_2,q^2)} = -e^{2i\alpha}.$$
(3.43)

This is obtained by substituting the form for $\Omega(\zeta)$ that is given by (3.29) into (B2b) and making use of the first equality in (3.31) and (3.6a) and also recalling (3.30).

We must also satisfy the single-valuedness condition (3.39) with β_0 as given by (B7); using (3.9*b*), one can show that this is equivalent to

$$\operatorname{Re}\left\{ e^{-i\alpha} \left(K(i\zeta_1/\beta, q^2) - \left(\frac{U_{\infty}}{U_0}\right)^2 K(i\beta\zeta_1, q^2) \right) \right\} = 0.$$
(3.44)

Finally, we fix the depth of the hydrofoils below the free surface ∂D_0 in a manner similar to MJ23. We assume the existence of a single peak (i.e. a local maximum) and a single trough (i.e. a local minimum) of ∂D_0 in each period cell of D. The y-coordinate of either of these extrema provides a convenient measure of the depth of the foils (we have already fixed the y-coordinate of the leading endpoints of the foils to be 0, and their length to be 1 and angle of attack to be $-\alpha$). For no other reason than to make it easier to compare the results to be presented here with those of MJ23, we choose z_c to denote such a peak when $\alpha < 0$ and a trough when $\alpha > 0$, and in either case, fix the value of $y_c = \text{Im}\{z_c\}$ (see figure 1). (For free-surface flow over a single hydrofoil as considered by MJ23, the free surface exhibits just a single local extremum, which is a peak when $\alpha < 0$ and a trough when $\alpha > 0$, and it is the *y*-coordinate of this point that is fixed there.) This places the following additional condition on our mapping parameters. Of course, $z_c = z(\zeta_c)$ for some ζ_c on C_0 , i.e.

$$\operatorname{Im}\{z(\zeta_c)\} = y_c. \tag{3.45}$$

Additionally, one may identify ζ_c by first noting that for small $\varepsilon > 0$, $z(e^{i\varepsilon}\zeta_c) = z_c + (i\varepsilon - (\varepsilon^2/2))\zeta_c z'(\zeta_c) - ((\varepsilon\zeta_c)^2/2)z''(\zeta_c) + O(\varepsilon^3)$. Hence, recalling (3.33), one may deduce (by considering the $O(\varepsilon)$ terms in this expansion) that

$$\operatorname{Re}\{H(\zeta_c)\} = 0, \tag{3.46}$$

and (by considering the $O(\varepsilon^2)$ terms and making use of (3.46))

$$\operatorname{Im}\{\zeta_{c}H'(\zeta_{c})\}\begin{cases} > 0 & \text{if } z_{c} \text{ is a peak,} \\ < 0 & \text{if } z_{c} \text{ is a trough.} \end{cases}$$
(3.47)

In (3.46), $H(\zeta)$ is as in (3.36) but now with β_0 set to zero (as stated by (3.39)). It follows from (3.36) that

$$\zeta H'(\zeta) = \beta_1 L(\overline{\zeta_1}\zeta, q^2) + \beta_2 L(i\zeta/\beta, q^2) + \beta_3 L(i\beta\zeta, q^2) + \beta_4 L(iq^2\zeta/\beta, q^2) + \beta_5 L(iq^2\beta\zeta, q^2),$$
(3.48)

where the function $L(\zeta, q)$ is defined by

$$L(\zeta, q) = \zeta \frac{\mathrm{d}}{\mathrm{d}\zeta} K(\zeta, q). \tag{3.49}$$

It follows from (3.8) that

$$L(\zeta, q) = \frac{-1}{(\zeta - 1)^2} - \frac{1}{\zeta - 1} - \zeta \sum_{n=1}^{\infty} q^{2n} \left(\frac{1}{(\zeta - q^{2n})^2} + \frac{1}{(1 - q^{2n}\zeta)^2} \right).$$
(3.50)

Then, in summary, (3.42)–(3.47) provide conditions which determine the four real parameters q, arg{ ζ_1 }, arg{ ζ_2 } and β as well as arg{ ζ_c }.

We point out that it is evident from (B1), (B4*a*-*c*), (B6), (B7) and (3.31) that β_0, \ldots, β_5 are independent of U_{∞} . Recalling also (3.36) and (3.37), it follows that (3.42)–(3.47) and hence solutions of them for *q*, arg{ ζ_1 }, arg{ ζ_2 }, β and arg{ ζ_c } are also independent of U_{∞} . Then, one may deduce from (3.37) and (3.17) (along with (3.21)) that for a given α and λ , the shape of the free surface and the streamlines of the flow are independent of U_{∞} . However, it is evident from (4.8) that U_{∞} affects the force on each hydrofoil, albeit only as a multiplicative factor (of U_{∞}^2 ; recall again (3.31)).

In Appendix D, we describe how the above parametrisation simplifies in certain limiting cases, namely, for rows of horizontal or near-vertical hydrofoils, as well as rows of foils at an infinite depth. One retrieves the limiting case of a single hydrofoil as considered by MJ23, by taking $\lambda \to \infty$ with $\beta \to 1$, or more specifically, with $\beta = 1 - \varepsilon$ where $\varepsilon \sim O(1/\lambda)$. For example, in this limit, one can show that the two logarithmic (point vortex) singularities of $W(\zeta)$ (as given by (3.17)) at $\zeta = -i\beta$ and $-i/\beta$, which are of equal but opposite strengths, combine to give a single, simple pole with a finite, real residue (equal to $\lambda \varepsilon U_{\infty}/\pi$) at $\zeta = -i$ (i.e. a dipole of the flow there), as possessed by the complex potential that is constructed by MJ23 (see (3.16) of the latter). We omit further details here.

4. The force on each hydrofoil

We denote the (vector) force that is exerted by the fluid on each hydrofoil by \mathcal{F} , and the components of this force in the *x*- and *y*-directions by \mathcal{F}_x and \mathcal{F}_y , respectively. From Blasius's theorem, we have

$$\mathcal{F}_x - \mathbf{i}\mathcal{F}_y = \frac{\mathbf{i}\rho}{2} \oint_{\mathcal{C}} (w'(z))^2 \, \mathrm{d}z, \tag{4.1}$$

where C is as in (2.8) and we integrate around it in the anticlockwise direction, and ρ is the density of the fluid. Using (3.3), we can write (4.1) in terms of ζ as

$$\mathcal{F}_{x} - \mathrm{i}\mathcal{F}_{y} = \frac{\mathrm{i}\rho}{2} \oint_{\mathcal{C}_{\zeta}} W'(\zeta)\Omega(\zeta) \,\mathrm{d}\zeta, \qquad (4.2)$$

where C_{ζ} is as in (3.15) and we integrate around it in the anticlockwise direction. We can in fact compute the integral in (4.2) analytically, as follows.

First, let us introduce the function

$$\eta(\zeta) = \zeta W'(\zeta) \Omega(\zeta). \tag{4.3}$$

One may determine $\eta(\zeta)$ by following an approach similar to that which we used to determine the function $H(\zeta)$ in § 3.4. First, it follows from (3.23) and (3.28) that

$$\eta(q^4\zeta) = \eta(\zeta), \tag{4.4}$$

so $\eta(\zeta)$ is automorphic with respect to $\hat{\Theta}$. Next, one can check from the properties of $W'(\zeta)$ and $\Omega(\zeta)$ that $\eta(\zeta)$ is analytic everywhere in \hat{F} except for simple poles at $\zeta = \zeta_1$, $-i\beta$, $-i/\beta$, $-iq^2\beta$ and $-iq^2/\beta$. It then follows that we can write

$$\eta(\zeta) = \gamma_1 K(\zeta/\zeta_1, q^2) + \gamma_2 K(i\zeta/\beta, q^2) + \gamma_3 K(i\beta\zeta, q^2) + \gamma_4 K(iq^2\zeta/\beta, q^2) + \gamma_5 K(iq^2\beta\zeta, q^2) + \gamma_0$$
(4.5)

for some unique constants $\gamma_0, \ldots, \gamma_5$. Before attempting to determine these, note that, evidently, we can write (4.2) as

$$\mathcal{F}_{x} - \mathrm{i}\mathcal{F}_{y} = \frac{\mathrm{i}\rho}{2} \oint_{\mathcal{C}_{\zeta}} \frac{\eta(\zeta)}{\zeta} \mathrm{d}\zeta.$$
(4.6)

However then, by arguments similar to those that we used to check (3.38) (in particular, see text between (3.38) and (3.39)), one can compute the integral that appears in (4.6) – with $\eta(\zeta)$ given by (4.5) – analytically; one finds simply that

$$\oint_{\mathcal{C}_{\zeta}} \frac{\eta(\zeta)}{\zeta} d\zeta = 2\pi i(\gamma_0 + \gamma_1).$$
(4.7)

Thus, to determine \mathcal{F} , it remains only to determine the sum $\gamma_0 + \gamma_1$. We do so in Appendix C – see in particular (C3). It then follows from (4.6), (4.7) and (C3) that \mathcal{F} has only a vertical component (i.e. $\mathcal{F}_x = 0$), given by

$$\mathcal{F}_{y} = \frac{\rho \lambda}{2} (U_{0}^{2} - U_{\infty}^{2}).$$
(4.8)

The lift coefficient, C_L , for a two-dimensional lifting surface is defined as the force (per unit width in the spanwise direction) in the direction perpendicular to the oncoming flow

at infinity, scaled on $\frac{1}{2}\rho U_{\infty}^2 \ell$, where ℓ is the length of the chord of the lifting surface. Here our normalisation gives $\ell = 1$ and so

$$C_L = \frac{2\mathcal{F}_y}{\rho U_\infty^2} = \lambda \left(\left(\frac{U_0}{U_\infty} \right)^2 - 1 \right) = \lambda \left(\left| \frac{P(-i\beta/\zeta_1, q^2)P(i\beta\zeta_2, q^2)}{P(i\beta/\overline{\zeta_2}, q^2)P(-i\beta\overline{\zeta_1}, q^2)} \right|^2 - 1 \right), \quad (4.9)$$

where the second equality follows from (4.8) and the third from (3.31). Section 5 discusses the behaviour of C_L as a function of λ .

5. Flow properties

We have evaluated the solution obtained above using our parametrisation for a periodic row of hydrofoils of unit length with period λ , angle of attack $-\alpha$, leading-edge submergence y_c and the leading edge of one of the foils at the origin. It is sufficient for a valid solution to fix three of $\arg{\{\zeta_1\}}$, $\arg{\{\zeta_2\}}$, q and β , and then solve the single equation (3.44) with α defined by (3.43) for the fourth. To obtain a normalised solution, however, we fixed λ , α and y_c , set U_{∞} and ρ to unity, and then solved the five real nonlinear algebraic equations (3.42)–(3.46) (subject also to (3.47)) simultaneously for the five real numbers $\arg{\{\zeta_1\}}$, $\arg{\{\zeta_2\}}$, q, β and $\arg{\{\zeta_c\}}$ using a multi-dimensional Newton-type iterative method.

All computations were carried out in MATLAB. The functions $P(\zeta, q)$, $K(\zeta, q)$ and $L(\zeta, q)$ were evaluated as finite truncations of the infinite product in (3.5), and the infinite series in (3.8) and (3.50), respectively. For the largest values of q used (of the order of 0.95), 150 terms gave 16 decimal-place (d.p) accuracy, while for the smallest values of q, three terms were sufficient. The computations were so rapid that no optimisation was necessary and all computations were performed with 200 terms. The routine fsolve was used for the Newton-type root finding. Once the parameters for a given array of hydrofoils are determined, the value of any quantity follows simply by evaluating an explicit formula. Results can thus be obtained and plotted at machine precision.

Figure 5(*a*-*c*) shows free surface profiles and sub-surface streamlines for flows past periodic rows of hydrofoils at a positive angle of attack of $-\alpha = \pi/4$ and with leading-edge submergence $y_c = 0.3$ for various periods λ . A similar plot for flow past a single foil – i.e. the limiting case of $\lambda \to \infty$ – at the same angle of attack and with the same leading-edge submergence is shown in figure 6(*b*) of MJ23. Figure 5(*d*) shows the free-surface profile and sub-surface streamlines for flow past a periodic row of foils at a negative angle of attack of $-\alpha = -\pi/3$. A similar plot for flow past a single foil is shown in figure 6(*c*) of MJ23. As examples of the corresponding values of the mapping parameters, those that we found for the solution that is shown in figure 5(*b*) are q = 0.1834(to 4 d.p. – we report other values to the same accuracy except where indicated otherwise), $\beta = 0.2783$, $\arg{\zeta_1} = 2.8504$, $\arg{\zeta_2} = 5.0227$ and $\arg{\zeta_c} = 2.2096$. For this solution, $\lambda = 2$. It appears that as λ increases (for a fixed y_c), *q* and β increase; for the solution that is shown in figure 5(*a*) – for which $\lambda = 1$ – we found q = 0.0571 and $\beta = 0.0603$, while for that in figure 5(*c*) – for which $\lambda = 8$ – we found q = 0.2666 and $\beta = 0.8199$.

Two distinctive features appear in figure 5. First, periodicity requires the value of the streamfunction to be the same on each foil and so there is no net flow between the plates: the separating streamline on a given plate meets the succeeding plate at the stagnation point on its leading face. This is a consequence of the presence of the free surface: in infinite submergence flow, a through-array velocity can be imposed (König 1922; Kawada 1930). Second, the surface speed, U_0 , can differ substantially from the speed at depth, U_{∞} . The circulation around each foil means that the foils act as a row of negative (when

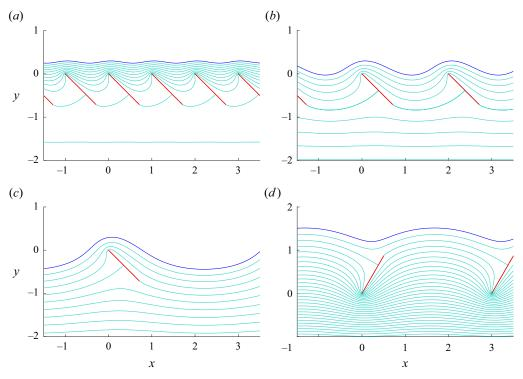


Figure 5. Free-surface profiles (blue) and sub-surface streamlines (turquoise) for flow past a periodic row of hydrofoils (red) for various periods λ , angles of attack $-\alpha$ and leading-edge submergences y_c : (a) $-\alpha = \pi/4$, $y_c = 0.3$, $\lambda = 1$; (b) $-\alpha$, y_c as per panel (a), $\lambda = 2$; (c) $-\alpha$, y_c as per panel (a), $\lambda = 4$; (d) $-\alpha = -\pi/3$, $y_c = 1.2$, $\lambda = 3$. For each of panels (a–d), the absolute value of the difference between the values of the associated streamfunction on adjacent streamlines is the same for all pairs of adjacent streamlines. Lengths here and in subsequent figures are normalised on the length of the foils.

the angle of attack is positive) point vortices, or shear layer, causing U_0 to exceed U_{∞} . Similarly, for negative angle of attack, the foil circulation means $U_0 < U_{\infty}$. The circulation is related to the lift and we have, from (4.9),

$$U_0^2 = (1 + C_L/\lambda)U_\infty^2.$$
 (5.1)

The behaviour of the ratio U_0/U_∞ as a function of submergence y_c thus follows from figure 8. For angle of attack $\pi/4$, the ratio increases monotonically and rapidly with y_c , achieving its infinite submergence value for y_c of order unity. For angle of attack $-\pi/3$, the ratio is approximately constant as a function of y_c . It appears (from these plots and others not included here) that for a fixed angle of attack $-\alpha$ (whether positive or negative) and submergence y_c , the disturbance to the free surface decreases as the interfoil separation λ decreases. This is supported by figure 6 which shows the surface disturbance amplitude, a, i.e. the vertical height between a peak and a trough (i.e. $\text{Im}(z_p - z_t)$ of Appendix A) as a function of λ . The amplitude is infinite for a single plate ($\lambda \gg 1$) but decreases rapidly and monotonically as λ decreases falling to less than 5 % of the chord length once the foils are separated by less than a chord length.

Figure 7(*a*,*b*) shows more free-surface profiles for flows past rows of hydrofoils with $-\alpha = \pi/4$ and $\lambda = 2$, and $-\alpha = -\pi/3$ and $\lambda = 3$, respectively, for different values of y_c . The shapes of these profiles are consistent with those for flows past a single foil, as shown in figure 5 of MJ23. In particular, for any $\lambda > 0$, it appears that for a positive angle of

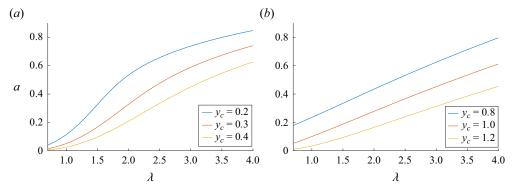


Figure 6. The surface disturbance amplitude, *a*, i.e. the vertical height between a peak and a trough, as a function of λ for various leading-edge submergences y_c and angles of attack: (*a*) $-\alpha = \pi/4$; (*b*) $-\alpha = -\pi/3$.

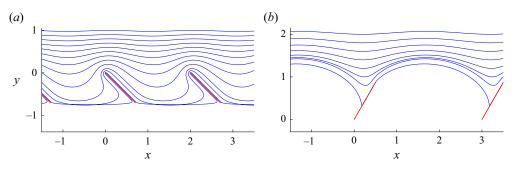


Figure 7. Free-surface profiles for flow past a periodic row of hydrofoils at various leading-edge submergences, y_c : (*a*) angle of attack $-\alpha = \pi/4$, period $\lambda = 2$, $y_c = 0.01, 0.05$ and $0.1, 0.2, 0.3, \ldots, 1$; (*b*) $-\alpha = -\pi/3$, $\lambda = 3, y_c = 0.33$ and $0.8, 1.0, 1.2, \ldots, 2$.

attack, solutions exist for all $y_c > 0$ and in the limit as $y_c \to 0$, the free surface 'shrinks' onto the foils, while for a negative angle of attack, solutions exist for all y_c greater than some lower bound at which the free surface develops cusps (at z_c and at all other troughs along it; for the solutions shown in figure 7(*b*), this lower bound is just less than 0.33). As for the mapping parameters, it is shown in Appendix D.3.1 that for any angle of attack (whether positive or negative), $y_c \to \infty$ as $q \to 0$ with $\beta \sim O(q)$. However, it appears that $q \to 1$ as y_c decreases. In particular, for the solution with $\lambda = 2$, $-\alpha = \pi/4$ and just $y_c = 2$ (not shown in figure 7*a*), we found q = 0.000567 and $\beta = 0.000837$ (to 6 d.p.), while for the solution shown in figure 7*(a)* with $y_c = 1$, we found q = 0.0135 and $\beta = 0.0201$, and for that with $y_c = 0.01$, we found q = 0.9399 and $\beta = 0.9984$.

Figure 8(*a*,*b*) shows graphs of the lift coefficient C_L as a function of the leading-edge submergence y_c for various periods λ and angles of attack $-\alpha = \pi/4$ and $-\alpha = \pi/3$, respectively. We computed these by evaluating the expression on the far right-hand side of (4.9). The shapes of these graphs are consistent with similar plots for flows past a single foil shown in figure 7 of MJ23. It appears that for a positive angle of attack, C_L is a positive, monotonic increasing function of y_c that tends to 0 as $y_c \rightarrow 0$. (The smallest value of y_c for which we have plotted values of C_L in figure 8(*a*) is $y_c = 0.01$.) For both positive and negative angles of attack, C_L tends to a limiting value as $y_c \rightarrow \infty$. A formula for this limit of C_L for flow past a row of foils at an infinite submergence (as a function of α and λ) is derived in Appendix D.3 – see (D8); values of it are indicated by the dashed lines in

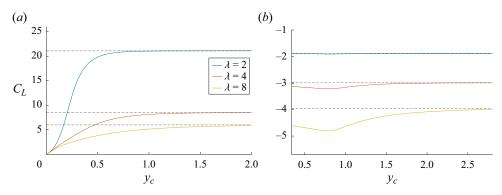


Figure 8. The lift coefficient C_L as a function of the leading-edge submergence y_c for various periods λ and angles of attack $-\alpha$: (a) $-\alpha = \pi/4$; (b) $-\alpha = -\pi/3$. The dashed lines indicate the limiting values for C_L as $y_c \to \infty$, given by (D8).

figure 8. It appears from figure 8 that C_L approaches this limiting infinite submergence value more rapidly (i.e. for smaller y_c) for smaller λ . In Appendix D.3.1, we show that as $\lambda \to 0$, this limiting value of C_L (and the limit of U_0) tends to infinity for a positive angle of attack and 0 for a negative angle of attack.

To prevent separation and reduce drag, hydrofoils are most likely to be operated at small angles of attack. The relevant physical quantity then becomes the rate of change of C_L at zero angle of attack, shown in figure 9(*a*) as a function of submergence y_c for various periods, λ (as one would expect, $C_L = 0$ at zero angle of attack – see Appendix D.1). The rapid approach with increasing depths to the infinite submergence value for shorter array periods is evident, in particular, at the period of $\lambda = 2$, where the infinite submergence value is almost achieved by a submergence of $y_c = 0.5$. Figure 9(*b*) shows graphs of the moment \mathcal{M} of each hydrofoil about its midpoint, as a function of y_c , for an angle of attack of $-\alpha = \pi/4$ and various λ . From Blasius's theorem and (3.3) (and recalling that the midpoint of the foil whose leading edge is at the origin is $e^{i\alpha}/2$), we have

$$\mathcal{M} = -\frac{\rho}{2} \operatorname{Re}\left\{\oint_{\mathcal{C}} \left(z - \frac{e^{i\alpha}}{2}\right) (w'(z))^2 \, \mathrm{d}z\right\} = -\frac{\rho}{2} \operatorname{Re}\left\{\oint_{\mathcal{C}_{\zeta}} \left(z(\zeta) - \frac{e^{i\alpha}}{2}\right) W'(\zeta) \, \Omega(\zeta) \, \mathrm{d}\zeta\right\},\tag{5.2}$$

where C and C_{ζ} are as in (2.8) and (3.15), respectively, and we integrate around both of them in the anticlockwise direction, and ρ is the density of the fluid (which we set to 1). Unlike the integral in (4.2) for the force on each foil, we have been unable to evaluate that (with respect to ζ) in (5.2) for \mathcal{M} analytically, and have instead computed it numerically (using the MATLAB routine integral). In the limit as $y_c \to \infty$, we computed \mathcal{M} using (D10). Again, the rapid approach to the infinite submergence value for shorter array periods is evident.

6. Discussion

We have presented an explicit solution for infinite-depth, irrotational, two-dimensional, free-surface, attached flow over a tandem array of inclined flat plates in the limit of infinite Froude number. The flow patterns are described by three quantities, the angle of attack, $-\alpha$, the depth of submergence, y_c , and the horizontal period, λ , of the array, with the solution parameters determined as the simultaneous roots of five real nonlinear

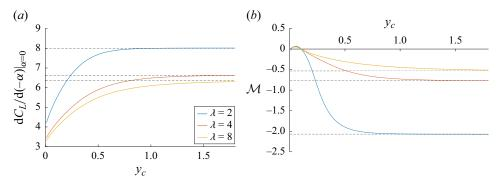


Figure 9. (a) The rate of change of the lift coefficient C_L with respect to the angle of attack $-\alpha$ at $\alpha = 0$, as a function of the leading edge submergence y_c for various periods λ . The dashed lines indicate the limiting values as $y_c \to \infty$, obtained from (D8). (b) The moment \mathcal{M} as a function of y_c for $-\alpha = \pi/4$ and various λ . The dashed lines indicate the limiting values as $y_c \to \infty$.

algebraic equations arising from the flow normalisation. This explicit form allows accurate evaluation of various flow quantities.

The minimum computation required to obtain the lift coefficient C_L and reproduce the examples presented in §5 consists of choosing α , y_c and λ , and then solving simultaneously the five equations (3.42)–(3.46) (subject also to (3.47)) for the five real numbers $\arg{\{\zeta_1\}}$, $\arg{\{\zeta_2\}}$, q, β and $\arg{\{\zeta_c\}}$, implementing the functions $P(\zeta, q)$, $K(\zeta, q)$ and $L(\zeta, q)$ using the expressions (3.5), (3.8) and (3.50). The value of C_L is then given by (4.9).

The solutions have two distinct features that do not appear to have been remarked upon elsewhere: unlike the infinite-submergence case where a through-array flow can be imposed, in the finite submergence case here, periodicity and the presence of the free surface mean that there is no net flow between the plates – the separating streamline on a given plate meets the succeeding plate at the stagnation point on its leading face; and the surface speed, U_0 , can differ substantially from the speed at depth, U_{∞} , with the circulation around each foil causing the foils to act as a row of point vortices, or a shear layer, so the speeds are related to the lift coefficient through (5.1), i.e.

$$U_0^2 = (1 + C_L/\lambda)U_\infty^2.$$
 (6.1)

The most significant approximation here is the assumption of infinite Froude number, Fr. The results of Semenov & Wu (2020) for flow past an isolated cylinder at Fr = 5 show that surface waves are absent at sufficiently large submergence and for sufficiently small submergence. This is supported by the comparison in MJ23 of the lift coefficient C_L for an isolated plate and those of Semenov & Wu (2020) for $Fr \ge 5$. The general similarity across all submergences suggests that at these Froude numbers, the presence of surface waves has little effect on lift on isolated obstacles, though, of course, introducing drag. Figure 5 shows that for a given submergence, the free surface disturbance decreases rapidly with decreasing array period λ . Figures 8 and 9 bear this out, showing that with decreasing λ , the lift coefficient and force moment approach their infinite submergence at smaller Froude numbers and over a wider range of submergences than those for isolated foils.

The Kutta condition for smoothly detaching flow introduces circulation into the flow. For an isolated obstacle at infinite Froude number, this causes the free surface to diverge logarithmically upwards or downwards, depending on the sign of the circulation, at large distances (Semenov & Wu 2020, MJ23). The finite separation of foils in the periodic tandem array here means that the vertical extent of any dip or bump in the surface is bounded and the surface cannot diverge vertically to infinity. Such a divergence would still occur in infinite depth flow for a finite tandem array. The extension of this method to finite depth is straightforward although the most direct method increases the connectivity of the pre-image domain and thus requires higher-connectivity prime functions which are less trivial numerically. This analysis will be presented elsewhere.

The solution presented here is valid for arbitrary angles of attack and submergences but is unlikely to be observed at large angles of attack when flows are likely to display separation, cavitation or ventilation and three-dimensional and viscous effects as described in review articles and texts including, for example, Acosta (1973), Faltinsen (2005) and Molland & Turnock (2022), yet the solution does reinforce observations that tandem hydrofoils offer significant lift advantages and shows that free-surface disturbance by an array decreases rapidly with decreasing foil separation.

Acknowledgements. We are grateful to Dr Y. Semenov and two anonymous referees for their helpful comments.

Declaration of interests. The authors report no conflict of interest.

Author ORCIDs.

J.S. Marshall https://orcid.org/0000-0002-5293-4484;

E.R. Johnson https://orcid.org/0000-0001-7129-8471.

Appendix A. The symmetry of figure 4(b)

Introduce (Kirchhoff 1869; Planck 1884),

$$Q(\zeta) = \log(U_0/\Omega) = \log(U_0/s) + i\gamma, \quad \Omega(\zeta) = U_0 \exp(-Q), \quad (A1a,b)$$

where $s = |\Omega|$ and $\gamma = -\arg \Omega$ are the magnitude and direction (relative to the positive *x*-axis) of the velocity in the *z*-plane. Then *Q* is holomorphic in the annulus $q < |\zeta| < 1$ with boundary conditions

$$\operatorname{Re}\{Q\} = 0 \quad \text{on } |\zeta| = 1,$$
 (A2)

since s = U there, and on $|\zeta| = q$,

$$\operatorname{Im}\{Q\} = f(\zeta),\tag{A3}$$

where, since the velocity is at angle α or $\alpha + \pi$ there for positive angle of attack ($\alpha < 0$),

$$f(\zeta) = \begin{cases} \alpha + \pi & \text{for arg } \zeta \text{ between arg } \zeta_1 \text{ and arg } \zeta_3, \\ \alpha & \text{otherwise.} \end{cases}$$
(A4)

For negative angle of attack ($\alpha > 0$),

$$f(\zeta) = \begin{cases} \alpha - \pi & \text{for arg } \zeta \text{ between arg } \zeta_1 \text{ and arg } \zeta_2, \\ \alpha & \text{otherwise.} \end{cases}$$
(A5)

For positive angle of attack, as in figure 4(*b*), (A4) shows that Im{*Q*} is even on $|\zeta| = q$ about the point where arg $\zeta = (\arg \zeta_1 + \arg \zeta_3)/2 = \theta_s$ (say). Hence, Re{*Q*} on $|\zeta| = q$ is odd about this point. Thus, regarded as a solution in the annulus of Laplace's equation subject to a boundary condition with this symmetry and to (A2), Re{*Q*} is odd about the

line \mathcal{L} given by arg $\zeta = \theta_s$ and its extension arg $\zeta = \theta_s \pm \pi$. It follows that Im{Q} is even about \mathcal{L} . Let ζ_a and ζ_b be two points in the annulus located symmetrically about \mathcal{L} , so $\zeta_b = \exp(2i\theta_s)\overline{\zeta}_a$ and $Q(\zeta_a) = -\overline{Q(\zeta_b)}$. Then

$$\Omega(\zeta_a)\overline{\Omega(\zeta_b)} = U_0^2 \exp[-Q(\zeta_a) - \overline{Q(\zeta_b)}] = U_0^2.$$
(A6)

The modulus of (A6) gives $|\Omega(\zeta_a)||\Omega(\zeta_b)| = U_0^2$. This is the symmetry visible in figure 4(*b*) and also figure 4(*b*) of MJ23 (where $U_0 = U_{\infty} = U$). In particular, along the straight line $\arg \zeta = \theta_s, \theta_s \pm \pi, |\Omega(\zeta)| = U_0$, the free-surface velocity. Also, the pole at ζ_1 and zero at ζ_3 combine so that $|\Omega(\zeta_1)||\Omega(\zeta_3)| = U_0^2$. The argument of (A6) gives $\arg \Omega(\zeta_b) = -\arg \Omega(\zeta_a)$. One consequence of this is that the preimage point, ζ_p , of the peak, the highest point on the free surface, z_p , and the preimage point, ζ_1 and ζ_2 by noting that in each wavelength, the velocity on the surface is horizontal only at at z_p and z_t , and so ζ_p and ζ_t are symmetric about \mathcal{L} , giving $\arg \zeta_p + \arg \zeta_t = \arg \zeta_1 - \arg \zeta_2 + \pi$.

The same discussion applied to (A5) shows that for negative angles of attack, the same relations hold with however the line \mathcal{L} becoming the line $\arg \zeta = (\arg \zeta_1 + \arg \zeta_2)/2$ and its extension, so $\zeta_b = \exp[i(\arg \zeta_1 + \arg \zeta_2)]\overline{\zeta_a}$.

Appendix B. Determining β_0, \ldots, β_5

First, recalling (3.20) and (3.27), as well as (3.8), one finds by comparing the residues of the right-hand sides of (3.34) and (3.36) at $\zeta = -i\beta$ that

$$\beta_2 = \frac{i\lambda}{2\pi}.\tag{B1}$$

Equation (B1) is to be expected, given our assumption of (3.1).

Next, by using both of (3.26a,b) (see MJ23 for further details – cf. (3.30) and (3.32) of the latter), one can show that

$$\Omega(\zeta) = \frac{U_0^2}{\bar{\Omega}(1/\zeta)}, \quad \Omega(q^2\zeta) = \frac{U_0^2 e^{-2i\alpha}}{\Omega(\zeta)}, \quad (B2a,b)$$

where we define $\overline{\Omega}(\zeta) = \Omega(\overline{\zeta})$. It follows from (3.27) and (B2*a*,*b*) that

$$\Omega(-i/\beta) = \frac{U_0^2}{U_\infty}, \quad \Omega(-iq^2\beta) = \frac{U_0^2 e^{-2i\alpha}}{U_\infty}, \quad \Omega(-iq^2/\beta) = U_\infty e^{-2i\alpha}. \quad (B3a-c)$$

Then, using (3.20) and (3.8) now with (B3*a*-*c*), one finds by comparing the residues of the right-hand sides of (3.34) and (3.36) at $\zeta = -i/\beta$, $-iq^2\beta$ and $-iq^2/\beta$, respectively, that

$$\beta_3 = -\frac{i\lambda}{2\pi} \left(\frac{U_\infty}{U_0}\right)^2, \quad \beta_4 = \frac{i\lambda}{2\pi} \left(\frac{U_\infty e^{i\alpha}}{U_0}\right)^2, \quad \beta_5 = -\frac{i\lambda e^{2i\alpha}}{2\pi}. \tag{B4a-c}$$

Next, for $H(\zeta)$ as given by (3.36) to satisfy (3.35), it follows from (3.9*a*) that

$$\beta_1 = -(\beta_2 + \beta_3 + \beta_4 + \beta_5), \tag{B5}$$

and hence from (B1) and (B4a-c) that

$$\beta_1 = \frac{i\lambda}{2\pi} (e^{2i\alpha} - 1) \left(1 - \left(\frac{U_\infty}{U_0}\right)^2 \right).$$
(B6)

989 A12-21

J.S. Marshall and E.R. Johnson

Finally, it follows from (3.34) and the properties of $W'(\zeta)$ and $\Omega(\zeta)$ that $H(\zeta)$ has a (simple) zero at $\zeta = \zeta_1$. Then, setting $\zeta = \zeta_1$ in (3.36) and using the fact that $K(q^2, q^2) = 0$ (which one can deduce by using both equations in (3.9*a*,*b*)) as well as (B1) and (B4*a*-*c*), it follows that

$$\beta_0 = -\frac{\mathrm{i}\lambda}{2\pi} \left(K(\mathrm{i}\zeta_1/\beta, q^2) - \left(\frac{U_\infty}{U_0}\right)^2 K(\mathrm{i}\beta\zeta_1, q^2) + \left(\frac{U_\infty}{U_0}\right)^2 K(\mathrm{i}q^2\zeta_1/\beta, q^2) - \mathrm{e}^{2\mathrm{i}\alpha} K(\mathrm{i}q^2\beta\zeta_1, q^2) \right).$$
(B7)

Appendix C. Determining the sum $\gamma_0 + \gamma_1$

First, we note that it follows from (4.3) and the properties of $W'(\zeta)$ and $\Omega(\zeta)$ that $\eta(\zeta)$ has a (simple) zero at $\zeta = 1/\overline{\zeta_1}$. Then, setting $\zeta = 1/\overline{\zeta_1}$ in (4.5), and using the fact that $K(1/q^2, q^2) = 1$ (which follows from the fact that $K(q^2, q^2) = 0$ – see just after (B6) – and (3.9*a*)) and recalling that $1/\overline{\zeta_1} = \zeta_1/q^2$ as well as (3.9*a*), it follows that

$$\gamma_{0} + \gamma_{1} + \gamma_{2} + \gamma_{3} + \gamma_{2}K(iq^{2}\zeta_{1}/\beta, q^{2}) + \gamma_{3}K(iq^{2}\beta\zeta_{1}, q^{2}) + \gamma_{4}K(i\zeta_{1}/\beta, q^{2}) + \gamma_{5}K(i\beta\zeta_{1}, q^{2}) = 0.$$
(C1)

Next, one can determine the constants $\gamma_2, \ldots \gamma_5$ in a similar manner to how we determined the constants $\beta_2, \ldots \beta_5$ in Appendix B, i.e. by comparing the residues of the right-hand sides of (4.3) and (4.5) at $\zeta = -i\beta$, $-i/\beta$, $-i\beta/q^2$ and $\zeta = -i/(q^2\beta)$; one finds that

$$\gamma_{2} = \frac{i\lambda U_{\infty}^{2}}{2\pi}, \quad \gamma_{3} = -\frac{i\lambda U_{0}^{2}}{2\pi}, \quad \gamma_{4} = \frac{i\lambda}{2\pi} (U_{0} e^{-i\alpha})^{2}, \quad \gamma_{5} = -\frac{i\lambda}{2\pi} (U_{\infty} e^{-i\alpha})^{2}.$$
(C2*a*-*d*)

Then, substituting for $\gamma_2, \ldots, \gamma_5$ in (C1) with (C2*a*–*d*), and also recalling (B7) and the requirement (3.39), one finds that

$$\gamma_0 + \gamma_1 = \frac{i\lambda}{2\pi} (U_0^2 - U_\infty^2).$$
 (C3)

Appendix D. Limiting cases

D.1. Horizontal hydrofoils

We have thus far assumed that $\zeta_1 \neq -\overline{\zeta_2}$ (see the first paragraph of § 3.3). However, let us now consider the limit of our results as $\zeta_1 \rightarrow -\overline{\zeta_2}$. In this limit, it follows from (3.29) and (3.30) that $\Omega(\zeta) = U_{\infty}$ for all ζ , and hence that $w'(z) = U_{\infty}$ for all z, and so the hydrofoils must be horizontal. Indeed, in this limit, it follows from (3.43) that $e^{2i\alpha} = 1$. Furthermore, by also using the fact that now $U_0 = U_{\infty}$, one can show that (B1), (B4*a*-*c*) and (B6) now give $\beta_1 = 0$ and $\beta_2 = -\beta_3 = \beta_4 = -\beta_5 = i\lambda/(2\pi)$, and hence (by also using (3.11)) that our expression (3.37) for $z(\zeta)$ now reduces to

$$z(\zeta) = \frac{i\lambda}{2\pi} \log\left(\frac{P(i\zeta/\beta, q)}{P(i\beta\zeta, q)}\right) + c.$$
 (D1)

By using the properties of $P(\zeta, q)$, one can show that $z(\zeta)$ as given by (D1) maps C_1 onto a periodic row of horizontal, finite-length straight slits with period λ . (In particular, one can

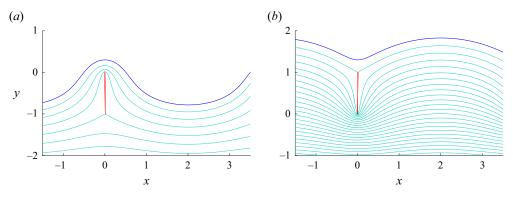


Figure 10. Free-surface profiles (blue) and sub-surface streamlines (turquoise) for flow past a periodic row of near-vertical hydrofoils (red) with period $\lambda = 4$, angles of attack $-\alpha$ and leading-edge submergences y_c : (a) $-\alpha = (\pi/2) - 0.01$, $y_c = 0.3$; (b) $-\alpha = -(\pi/2) + 0.01$, $y_c = 1.3$.

show that these slits are horizontal by considering $\overline{z(\zeta)}$ and using the fact that $\overline{\zeta} = q^2/\zeta$ for $\zeta \in C_1$.) Similarly, one can also check that it maps C_0 onto a horizontal line that extends to infinity in both directions – this is the free surface in this case. We also mention that, in this case, it follows from (B7) (by using (3.12)) that

$$\beta_0 = -\frac{i\lambda}{2\pi} (K(i\zeta_1/\beta, q) - K(i\beta\zeta_1, q)).$$
(D2)

Then, by comparing the form on the right-hand side of (D2) with that of $z'(\zeta_1)$ that follows from (D1) (recalling (3.7)), and recalling that $z'(\zeta_1) = 0$, one can show that $\beta_0 = 0$ and thus the single-valuedness condition (3.39) is now satisfied automatically. Similarly, by using the fact that $z'(\zeta_2) = 0$, one can show that the circulation, Γ , around each hydrofoil, as given by (3.21), is also zero in this case. Furthermore, it follows from (4.8) (and the fact that now $U_0 = U_{\infty}$) that, in this case, the fluid exerts no force on the hydrofoils.

D.2. Near-vertical hydrofoils

We have also thus far assumed that $-\overline{\zeta_2} \neq \zeta_2$, or equivalently, that $\zeta_2 \neq \pm iq$ (see just after (3.22)). However, let us now consider the limit of our results as $\zeta_2 \rightarrow \pm iq$ whilst $\zeta_1 \rightarrow \mp iq$. In both of these limits, it follows from (3.43) that $e^{2i\alpha} \rightarrow -1$, and so $\alpha \rightarrow \pi/2$ or $-\pi/2$, i.e. the hydrofoils are approaching vertical. As explained in §2, we will not consider rows of strictly vertical hydrofoils, so we refrain from providing further details of this limiting case here other than to mention the following. As one might expect, our solutions for rows of near-vertical foils as $\alpha \rightarrow \pi/2$ are qualitatively very different from those as $\alpha \rightarrow -\pi/2$, as illustrated by figure 10. Also, it is evident from (3.25) that in this limit, $\zeta_3 \rightarrow \zeta_2$ and hence $z_3 \rightarrow z_2$, i.e. the stagnation points of the flow approach the trailing endpoints of the hydrofoils. Finally, we mention that for the solution illustrated in figure 10(*a*), we found $\arg{\zeta_1} = 1.5851$, $\arg{\zeta_2} = -1.5642$, while for that in figure 10(*b*), $\arg{\zeta_1} = -1.5762$, $\arg{\zeta_2} = 1.5538$.

D.3. Hydrofoils at infinite submergence

We now consider the limit of our results as $q \to 0$ with $\beta \sim O(q)$ (so $q/\beta \sim O(1)$). First, it is convenient to introduce a new parametrising variable defined by $\xi = q/\zeta$. The image of D_{ζ} in the ξ -plane is also a concentric annulus D_{ξ} , say, that is bounded by circles that

J.S. Marshall and E.R. Johnson

are centred on the origin and of radius 1 and q, but now, under the map $z(q/\xi) = \hat{z}(\xi)$, say, it is the outer boundary circle of D_{ξ} that maps onto the hydrofoils in the z-plane, while the inner boundary circle maps onto the free surface. Also, the image of ζ_{∞} in the ξ -plane is the point $\xi_{\infty} = iq/\beta$, while for j = 1, 2, the image of ζ_j is the point $\xi_j = q/\zeta_j$; so, under $\hat{z}(\xi), \xi_{\infty}$ and ξ_j map onto the point at infinity and z_j in the z-plane, respectively. We point out that $q < \text{Im}\{\xi_{\infty}\} < 1$ (recall that $q < \beta < 1$).

In the limit as $q \to 0$ with $\beta \sim O(q)$, evidently D_{ξ} reduces to the unit disc while ξ_{∞} remains of order 1. Furthermore, consider the form for $\hat{z}(\xi)$ that follows from (3.37) with $\zeta = q/\xi$ and also *c* as given by (3.41); noting that for $\xi \in D_{\xi}$, we have $q < |\xi| < 1$ and hence $q^2 < |q\overline{\zeta_1}/\xi|, |q\beta/\xi| < q$ and $1 < |q/(\beta\xi)| < 1/q$, one may deduce from (3.5) that in this limit, $P(q\overline{\zeta_1}/\xi, q^2), P(iq\beta/\xi, q^2)$ and $P(iq^3/(\beta\xi), q^2)$ all tend to 1, while $P(iq/(\beta\xi), q^2) \to (1 - (iq/\beta)\xi^{-1}) = (1 - \xi_{\infty}\xi^{-1})$ and $P(iq^3\beta/\xi, q^2) \to (1 + \xi_{\infty}\xi)$, and hence that this form for $\hat{z}(\xi)$ reduces to

$$\hat{z}(\xi) = \frac{i\lambda}{2\pi} \left(\log\left(\frac{\xi_1}{\xi} \left(\frac{\xi - \xi_\infty}{\xi_1 - \xi_\infty}\right)\right) - e^{2i\alpha} \log\left(\frac{\xi - \overline{\xi_\infty}^{-1}}{\xi_1 - \overline{\xi_\infty}^{-1}}\right) \right).$$
(D3)

It is evident that $\hat{z}(\xi)$ as given by (D3) has branch points at $\xi = 0$, ξ_{∞} , $\overline{\xi_{\infty}}^{-1}$ and infinity. Furthermore, one may deduce that this limiting form for $\hat{z}(\xi)$ maps the unit ξ -circle onto a periodic row of hydrofoils (modelled by finite-length slits) with period λ , an angle of attack of either $-\alpha$ or $-\alpha + \pi$ (as follows by considering $\overline{\hat{z}}(\xi)$ and using the fact that $\overline{\xi} = 1/\xi$ when $|\xi| = 1$) and $z_1 = 0$, and maps the interior of the unit ξ -disc onto the whole of the region exterior to these hydrofoils. Thus, the hydrofoils in this limiting case are at an infinite depth. Their angle of attack will be fixed at $-\alpha$ (rather than $-\alpha + \pi$) provided one correctly identifies ξ_1 and ξ_2 . These are now functions of ξ_{∞} and are given by the two roots of a quadratic equation that arises from setting $\hat{z}'(\xi)$ (as given by the derivative of the right-hand side of (D3)) equal to 0; these roots are

$$\xi_{\pm} = \frac{1}{2} \left(\xi_{\infty} (1 + e^{-2i\alpha}) \pm \sqrt{\xi_{\infty}^2 (1 + e^{-2i\alpha})^2 + 4e^{-2i\alpha}} \right).$$
(D4)

One may distinguish which of ξ_{\pm} is ξ_1 and which is ξ_2 by noting that for small $\varepsilon > 0$, we have $\hat{z}(e^{i\varepsilon}\xi_j) = \hat{z}(\xi_j) - ((\varepsilon\xi_j)^2/2)\hat{z}''(\xi_j) + O(\varepsilon^3)$ for j = 1, 2, so we should have (modulo 2π)

$$\arg\{\xi_j^2 \hat{z}''(\xi_j)\} = \begin{cases} \alpha + \pi & \text{for } j = 1, \\ \alpha & \text{for } j = 2. \end{cases}$$
(D5)

However, first we determine ξ_{∞} . We do so as the solution of the equation

$$\frac{\lambda}{2\pi} \left| \log \left(\frac{\xi_+}{\xi_-} \left(\frac{\xi_- - \xi_\infty}{\xi_+ - \xi_\infty} \right) \right) - e^{2i\alpha} \log \left(\frac{\xi_- - \overline{\xi_\infty}^{-1}}{\xi_+ - \overline{\xi_\infty}^{-1}} \right) \right| = 1, \quad (D6)$$

with ξ_{\pm} replaced as per (D4). Evidently, (D6) is equivalent to the equation $|\hat{z}(\xi_2)| = 1$ which fixes $|z_2| = 1$, and defines the same equation for ξ_{∞} if ξ_+ and ξ_- are swapped. We solved (D6) for ξ_{∞} numerically (using fsolve in MATLAB). We then computed ξ_{\pm} using (D4), and then determined which of these was ξ_1 and which was ξ_2 by evaluating $\arg\{\xi_{\pm}^2\hat{z}''(\xi_{\pm})\}$ and using (D5). This completes the determination of our parametrisation in this limiting case. We point out that one can also show that the limiting forms of the conditions (3.43) and (3.44) are satisfied automatically in this case. Now, also in this limit, by using arguments similar to those that lead to (D3), one can show that (3.31) reduces to

$$U_0 = U_\infty \left| \frac{\xi_\infty - \xi_1}{\xi_\infty - \xi_2} \right|,\tag{D7}$$

and hence that (4.9) reduces to

$$C_L = \lambda \left(\left| \frac{\xi_{\infty} - \xi_1}{\xi_{\infty} - \xi_2} \right|^2 - 1 \right).$$
 (D8)

Similarly, one can show that the form for $\hat{\Omega}(\xi) = \Omega(q/\xi)$ that follows from (3.29) reduces to

$$\hat{\Omega}(\xi) = U_{\infty} \left(\frac{\xi_{\infty} - \xi_1}{\xi_{\infty} + \overline{\xi_2}} \right) \left(\frac{\xi + \overline{\xi_2}}{\xi - \xi_1} \right).$$
(D9)

Then, one can compute the moment \mathcal{M} in this limit from

$$\mathcal{M} = -\frac{\rho}{2} \operatorname{Re}\left\{\oint_{\mathcal{C}_{\xi}} \left(\hat{z}(\xi) - \frac{e^{i\alpha}}{2}\right) \hat{z}'(\xi) (\hat{\Omega}(\xi))^2 \,\mathrm{d}\xi\right\},\tag{D10}$$

which follows from (5.2), where we can take C_{ξ} to be a circle centred on the origin, of any radius between Im $\{\xi_{\infty}\}$ and 1 (so that it lies in D_{ξ} and contains ξ_{∞} in its interior), and we integrate around C_{ξ} in the clockwise direction.

D.3.1. Vanishing period $(\lambda \rightarrow 0)$

As a special case of the above, let us now consider a row of hydrofoils at an infinite depth with $\lambda \to 0$ and, in particular, consider C_L (as given by (D8)) in this limit. In this case, one may deduce from (D3) (or (D6)) that to satisfy the condition $|\hat{z}(\xi_2)| = 1$, ξ_{∞} and one of ξ_1 and ξ_2 must tend to i (recall that ξ_{∞} is purely imaginary with $0 < \text{Im}\{\xi_{\infty}\} < 1$ (as $q \to 0$) and ξ_1 and ξ_2 lie on the unit ξ -circle). To determine which of ξ_1 and ξ_2 it is to which ξ_{∞} tends, note first that it is evident from (D4) that if $\xi_{\infty} \to i$, then $\xi_+ \to i$, while $\xi_- \to i \exp(-2i\alpha)$; so $\xi_{\infty} \to \xi_+$. Next, by substituting $\xi_{\infty} = (1 - \delta)i$ for small $\delta > 0$ into the forms for ξ_+ and $\hat{z}''(\xi_+)$ that are given by (D4) and (D3), one finds (after performing some lengthy but elementary expansions) that

$$\xi_{+}^{2}\hat{z}''(\xi_{+}) = -\frac{\lambda}{\pi\delta^{2}}(\sin^{3}\alpha)e^{i\alpha} + O(\lambda).$$
(D11)

Then, recalling (D5), one may deduce from (D11) and the above that as $\lambda \to 0$ with $-\pi/2 < \alpha < 0$, so $\xi_{\infty} \to \xi_2$. More precisely, as follows from (D6), $|\xi_{\infty} - \xi_2|$ must tend to zero like $\exp(-1/\lambda)$ in this limit. It then follows from (D8) that (for a row of foils at an infinite depth) as $\lambda \to 0$ with $-\pi/2 < \alpha < 0$, so $C_L \to \infty$. (It follows from (D7) that $U_0 \to \infty$ as well, in this limit.) However, one may deduce that as $\lambda \to 0$ with $0 < \alpha < \pi/2$, so $\xi_{\infty} \to \xi_1$ and hence $C_L \to 0$ (and $U_0 \to 0$).

REFERENCES

ACOSTA, A.J. 1973 Hydrofoils and hydrofoil craft. Annu. Rev. Fluid Mech. 5, 161-184.

AHLFORS, L.V. 1979 Complex Analysis: An Introduction to the Theory of Analytic Functions of One Complex Variable. McGraw-Hill. CROWDY, D.G. 2020 Solving Problems in Multiply Connected Domains. SIAM.

- CROWDY, D.G. & GREEN, C.C. 2011 Analytical solutions for von Kármán streets of hollow vortices. *Phys. Fluids* 23, 126602.
- CROWDY, D.G., LLEWELLYN SMITH, S.G. & FREILICH, D.V. 2013 Translating hollow vortex pairs. *Eur. J. Mech.* B **37**, 180–186.

FALTINSEN, O.M. 2005 Hydrodynamics of High-Speed Marine Vehicles. Cambridge University Press.

FORD, L.R. 1972 Automorphic Functions. Chelsea Publishing.

GUREVITCH, M.L. 1965 Theory of Jets in Ideal Fluids. Academic Press.

- JOUKOVSKII, N.E. 1890 Modification of Kirchhof's method for determination of a fluid motion in two directions at a fixed velocity given on the unknown streamline (in Russian). *Math. Coll.* **15**, 121–278.
- KAWADA, S. 1930 Theory of mutual interference of propeller blades. J. Zosen Kyokai 46, 19-42.
- KIRCHHOFF, G. 1869 Zur Theorie freier Flüssigkeitsstrahlen. J. Reine Angew. Math. 70, 289–298.
- KÖNIG, E. 1922 Potentialstömung durch gitter. Z. Angew. Math. Mech. 2, 422-429.
- MARSHALL, J.S. & JOHNSON, E.R. 2023 The high-speed submerged hydrofoil. J. Fluid Mech. 954, A45.
- MICHELL, J.H. 1890 On the theory of free stream lines. Phil. Trans. R. Soc. Lond. A 181, 389–431.
- MOLLAND, A.F. & TURNOCK, S.R. 2022 Marine Rudders, Hydrofoils and Control Surfaces, 2nd edn. Butterworth-Heinemann.

PLANCK, M. 1884 Zur Theorie der Flüssigkeitsstrahlen. Ann. Phys. 257, 499-509.

- SEMENOV, Y.A. & WU, G.X. 2020 Free-surface gravity flow due to a submerged body in uniform current. *J. Fluid Mech.* 883, A60.
- VASCONCELOS, G.L., MARSHALL, J.S. & CROWDY, D.G. 2015 Secondary Schottky-Klein prime functions associated with multiply connected planar domains. *Proc. R. Soc.* A 470 (2173), 20140688.