A TREE-RING AND 14C CHRONOLOGY OF THE KEY SAYAN-ALTAI MONUMENTS

G. I. ZAITSEVA, S. S. VASILIEV, L. S. MARSADOLOV, J. VAN DER PLICHT, A. A. SEMENTSOV, V. A. DERGACHEV and L. M. LEBEDEVA

ABSTRACT. We present a radiocarbon chronology of key Sayan-Altai monuments from the Scythian period, based on a statistical analysis of dates produced in the 1980s and now supplemented with new dates. These new ¹⁴C dates were produced for samples from the Tuekta-1 barrows (burial mounds) and were measured both in St. Petersburg and Groningen. These treering samples were fitted to the calibration curve. Chronologies were established for the Arzhan, Tuekta-1 and Pazyryk-5 barrows. The time of the construction of the Arzhan and Pazyryk-5 barrows is the 9th and late 5th-4th centuries BC, respectively, and agrees with archaeology. According to new data obtained, the time of the Tuekta-1 barrow construction is some years older than has been accepted thus far by archaeologists.

INTRODUCTION

Since their discovery, the well-known great barrows (burial mounds) of the Sayan-Altai have been the focus of researchers from several disciplines. The finds from these barrows allow us to solve important problems relating to the origin, development and spreading of Scythian-Sarmathian cultures in Eurasia. Figure 1 shows the locations of the barrows. The Pazyryk group and the Tuekta-1 barrow are located in the Gornyi Altai region of Southern Siberia, and the Arzhan barrow is located in Tuva (Central Asia).

Investigation of the barrows started in the mid-19th century and results have been published by several researchers (Gryaznov 1950, 1992; Mandelshtam 1992; Marsadolov 1996). Chronological problems have been discussed for more than 50 years. Rudenko (1953, 1970) and Kiselev (1951) believed that the Pazyryk barrows dated between the 5th and 3rd centuries BC. However, this position has been controversial.

Some archaeologists supported Rudenko's view that the Pazyryk barrows date from the Scythian period (5th century BC). Others believed that these barrows dated from Hun-Sarmathian time (3rd century BC), following Kiselev. Later, others reconsidered and agreed with Rudenko's opinion that the Pazyryk barrows dated from the 5th—4th centuries BC (Smirnov 1964). Up to the present, others have believed that these barrows date from the 4th, 3rd or even the 2nd century BC (Moshkova 1992).

Thus, the chronological periods suggested by researchers range from the 6th to the 2nd centuries BC, a span of ca. 500 yr. According to dendrochronological data, 5 Pazyryk great barrows were erected over a 50-yr period (Marsadolov 1984, 1996). The discussion of the barrows' chronology was revived at meeting ("Transformed and Transferred Images in East and West Asia") held in the United States in 1990 (Schneider 1991). Based on the similarity of these barrows with finds from Chinese monuments (the textile decoration and the animal styles from different objects), the Pazyryk barrows were believed to be from the end of the 4th to the beginning of the 3rd century BC (Chugunov 1993).

¹The Institute of the History of Material Culture, Russian Academy of Sciences, Dvortsovaya nab. 18, St. Petersburg 191186

²A. F. Ioffe Physical-Technical Institute, Russian Academy of Sciences. Politechnicheskaya ul. 26, St. Petersburg 194021 Russia

³The State Hermitage Museum, Dvortsovaya nab. 34, St. Petersburg 191186 Russia

⁴Centre for Isotope Research, University of Groningen, Nijenborgh 4, 9747 AG Groningen, The Netherlands

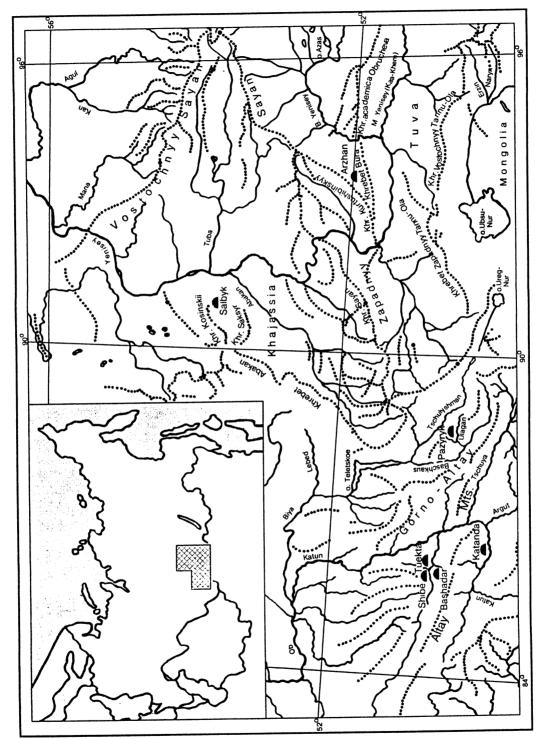


Fig. 1. Location of the investigated barrows in Southern Siberia

A similar controversy involved the chronology of the tsar barrow Arzhan, excavated in 1971–74 by M. Kh. Mannay-oola and M. P. Gryaznov (Gryaznov 1980). These archaeologists dated the Arzhan to between the 9th and 6th centuries BC. Although most researchers believe that the barrow was constructed in the 8th century BC, recent publications established a date of the 7th century BC (Chugunov 1993; Chlenova 1996), but there is no convincing proof. Dating by dendrochronology and/or radiocarbon should resolve these problems with the chronologies.

The first 14 C dates for these barrows were produced in the 1960s (Butomo 1965; Rudenko 1970; Dolukhanov 1970). A tree-ring chronology, spanning ca. 600 yr, was established between 1950 and 1980 (Zamotorin 1959; Zakharieva 1976; Marsadolov 1988, 1987). It is a floating chronology that was connected with the calendar time scale by a series of 14 C dates produced from different parts of this tree-ring scale (Markov 1987). In addition, Marsadolov attempted to correlate the tree-ring and 14 C data from the Sayan-Altai monuments with one of the first calibration curves constructed by Ralf et al. (1973). The zero position (starting point) of the floating tree-ring scale was determined to be 360 ± 40 yr BC (Marsadolov 1987, 1988). Later, the recommended calibration curves (Stuiver and Pearson 1986) resulted in a more accurate date: 400 ± 40 yr BC (Marsadolov 1994, 1996). Confidence levels based on a statistical analysis were obtained by Zaitseva et al. (1996, 1997). Here we present new and more precise results, measured in 1996, for samples from the floating tree-ring scale for the Arzhan and Tuekta-1 barrows. These data are used to construct the best chronology possible thus far.

RESULTS AND DISCUSSION

Figure 2 shows the floating tree-ring chronology of the great barrows of Sayan-Altai. The tree-ring samples for which ¹⁴C dates were obtained are indicated as black bars. The zero position of the floating tree-ring scale is placed here at 360 BC, being the youngest possibility (Marsadolov 1988, 1994, 1996; Zaitseva 1996). Table 1 presents the complete set of ¹⁴C dates measured for the barrows. In the table, the tree-ring numbers correspond with those shown in Figure 2. Also listed are calibrated results that we obtained with the Groningen calibration program (van der Plicht 1993). The ¹⁴C measurements made in the 1980s are now supplemented with measurements produced in 1996: the Tuekta-1 barrow was dated both in Groningen (conventional) and St. Petersburg (LSC). The samples dated in Groningen were single tree rings; samples dated in St. Petersburg generally contained five tree rings.

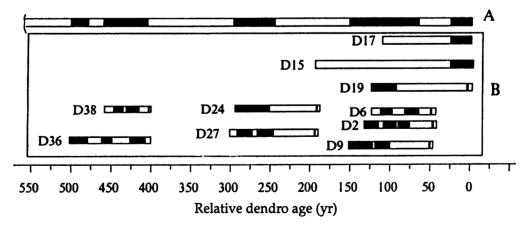


Fig. 2. Outline of the floating tree-ring scale for the great barrows of the Sayan-Altai. A = master floating chronology; B = trees ¹⁴C dated in this study; D = number of log from tree-ring scale (Table 1); = the span of ¹⁴C-dated samples.

TABLE 1. ¹⁴C Dates for the Great Barrows of Sayan-Altai Using the Mathematical Statistical Method

	¹⁴ C age	Dendro sample no.,	Ring(s) dated, counting from	Age intervals (cal BC)	
Lab no.	(BP)	total tree rings	center of log	1σ	2σ
Arzhan	()				
Le-2449	2740 ± 40	D-38, 80 tree rings	36–60	904-834	982-966 934-810
Le-2444	2790 ± 40	D-38, 80 tree rings	15–35	990-954 942-898 874-852	1008-834
Le-2452	2790 ± 40	D-36, 126 tree rings	48–60	990-954 942-898 874-852	1008-834
Le-1698	2770 ± 40	D-36, 126 tree rings	1–25	974 – 972 930–840	992-826
Le-5184*	2670 ± 25	D-36, 126 tree rings	97–126	826-806	890-888 844-798
Le-5195a*	2700 ± 20	50 tree rings	39–50	840–814	898-875 852-808
Le-5195b*	2750 ± 30	50 tree rings	21–38	906-890 888-844	928-818
Le-5195v*	2680 ± 40	50 tree rings	1–20	892–884 844–802	900-798
Tuekta-1 Le-2450	2490 ± 40	D-27, 1 19 tree rings	31-60	764–752 730–710 708–618 606–528	778-478 452-414
Le-2447	2540 ± 40	D-24, 113 tree rings	31–50	794–760 678–658 634–552	802-750 734-520
Le-5177*	2510 ± 60	D-24, 113 tree rings	1–10	782–752 728–714 704–530	796-476 456-414
Le-5178*	2490 ± 50	D-24, 113 tree rings	11–15	766–750 734–612 610–528	782–474 458–412
Le-5179*	2420 ± 50	D-24, 113 tree rings	16–20	752–726 722–702 530–402	762-628 598-570 562-394
Le-5180*	2420 ± 35	D-24, 113 tree rings	21–25	746-742 524-404	760-678 656-638 548-39
Le-5181*	2440 ± 35	D-24, 113 tree rings	26–30	752–728 718–702 530–410	762–676 666–636 594–576 558–402

TABLE 1. (Continued)

	¹⁴ C age	Dendro sample no.,	Ring(s) dated, counting from	Intervals of calibrated age, BC		
Lab no.	(BP)	total tree rings	center of log	1 σ	2σ	
Le-5182*	2460 ± 50	D-24, 113 tree rings	31–35	760–678 658–636 550–472 460–412	764–616 608–406	
GrN-22497*	2454 ± 16	D-24, 113 tree rings	15	753-699	756-687	
GrN-22504*	2463 ± 16	D-24, 113 tree rings	22	531-508	539-471	
GrN-22511*	2452 ± 15	D-24, 113 tree rings	29	496–493 443–418	459–413	
Pazyryk-1 Le-1694	2440 ± 40	D-2, 86 tree rings	1–20	752–698 532–420	762–628 598–572 562–402	
Le- 1695	2390 ± 40	D-2, 86 tree rings	21–40	516-436 424-396	758-686 540-386	
Le-2456	2340 ± 40	D-2, 86 tree rings	41–55	468–462 412–366 272–266	744-742 522-356 290-246 228-210	
Pazyryk-2						
Le-1692	2470 ± 40	D-9, 108 tree rings	1–30	762–670 668–630 594–576 558–508 442–418	764–616 606–412	
Le-1693	2450 ± 40	D-9, 108 tree rings	31–50	756–688 538–412	762–626 600–406	
Le-2446	2430 ± 40	D-6, 70 tree rings	15–30	752–728 714–704 530–406	762–670 666–628 594–576 558–398	
Le-2453	2380 ± 40	D-6, 70 tree rings	41–60	512-440 420-392	754–692 534–382	
Pazyryk-5 Le-2448	2360 ± 40	D-15, 186 tree rings	161–186	488–444 418–380	752–728 720–706 530–366 274–266	
Le-2455	2290 ± 40	D-17, 102 tree rings	81–102	398-358 286-252 222-214	402–348 316–204	
Le-1700	2410 ± 40	D-19, 120 tree rings	1–40	746–742 524–400	760–676 660–634 552–392	

^{*14}C dates were produced in 1996–1997.

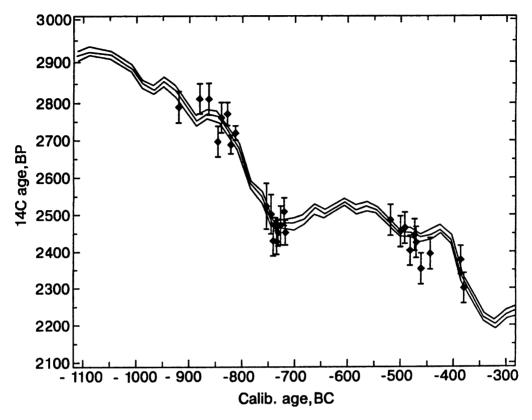


Fig. 3. The part of the Stuiver and Pearson (1986) calibration curve and location of the 14C dates according to model "C"

The results (Table 1), plotted in Figure 3 with the calibration curve (Stuiver and Pearson 1986), clearly show the three groups of dates corresponding to Arzhan (ca. 2750 BP/850 BC), Tuekta (ca. 2450 BP / 750 BC) and Pazyryk (ca. 2400 BP / 450 BC). Here the position of the 14 C dates is not connected with the floating tree-ring scale (model "C", see below). The set of data can be analyzed by minimizing the quantity χ^2 , defined as

$$\chi^{2} = \sum_{k}^{L} \sum_{i}^{N_{k}} \frac{(Y_{i} - C(\tau_{i} + \delta \tau_{k}))^{2}}{\sigma_{y, i}^{2} + \sigma_{c, i}^{2}}$$
(1)

where L = number of groups of experimental points, N_k = number of points in the group, $Y_i = {}^{14}C$ age of the sample "i" in group "k", C = calibration curve dependence, τ_i = relative calendar age "i" in group "k", $\delta \tau_k$ = variation parameter determining the position of the groups on the calendar axis of the calibration curve, σ_y = error ${}^{14}C$ age and σ_c = error of calibration dependence.

For the minimizing procedure, we varied the several free parameters using these assumptions:

"A": The relative position of the age of the barrows is fixed on the floating tree-ring scale. The variable parameter is the zero position of the tree-ring scale.

"B": The age of the Arzhan barrow is determined by minimizing χ^2 , independent of the floating treering scale. The relative ages of Tuekta-1 and Pazyryk-5 are fixed by the floating tree-ring scale. The

(variable) parameters are the ages of the Arzhan and Pazyryk-5 barrows. We selected here Pazyryk-5 from the total data set available for the Pazyryk group because it is the youngest barrow in this group, the age corresponding to the beginning of the floating tree-ring scale.

"C": The calibrated ages of all barrows are determined independently of the floating tree-ring scale by minimizing χ^2 . This model has three independent variables: the construction dates of the Arzhan, Tuekta-1, and Pazyryk-5 barrows. We assume that one cannot rule out the possibility of errors in the floating tree-ring scale, which was constructed in 1960–1970 from different logs found in different regions (Altai and Tuva). We assume that the only cause of deviation of the measurements from the calibration curve is the measurement error (null hypothesis). The probability of this hypothesis is determined by χ^2 and the number of degrees of freedom N_f (= difference the between number of measured points and the number of variable parameters).

$$P = \int_{v^2}^{\infty} F(N_f, x) dx \tag{2}$$

This probability was calculated for the three "models" A, B and C as defined above, with results shown in Table 2.

Model	Age of Arzhan	Age of Tuekta-1	Age of Pazyryk-5	N _{df}	χ²	P	P_{min}	Status
A	810	605	425	28	49.56	0.007	0.035	-
В	810	560	380	27	37.77	0.08	0.035	?
С	810	655	380	26	20.03	0.79	0.035	+

TABLE 2. Base Characteristics of Theoretical Models and Investigated Barrows

We also calculated the probability of the χ^2 deviations corresponding to 2 σ (P_{min}). From our calculations as shown in Table 2, we conclude that model "A" cannot be accepted because $P < P_{min}$. For model "B", $P > P_{min}$, although not significantly. We consider this solution possible but improbable. Model "C" appears to be acceptable, based on values of both χ^2 and P.

As for the models "B" and "C", the ages of the Arzhan and Pazyryk-5 barrows remain the same, 810 and 380 BC, respectively. These values are in agreement with earlier results (Zamotorin 1959; Rudenko 1970; Zacharieva 1976; Marsadolov 1988, 1994, 1996; Zaitseva 1996). The result obtained with model "C" is new: the age of the Tuekta-1 barrow, which is ca. 80–100 yr older than previously believed. This is made possible by the increased number of ¹⁴C determinations and their high precision (in particular the Groningen measurements) (Table 1). Earlier conclusions were based on only 2 to 3 ¹⁴C dates. The traditional chronology for this barrow, therefore, has to be revised.

The chronology of the Arzhan barrow remains the same in our investigation. This barrow was constructed in the 9th century BC. This is in agreement with recent measurements made in St. Petersburg and Moscow: 2610 ± 30 BP (GIN-8425), 2620 ± 40 BP (GIN-8618) and 2600 ± 40 BP (GIN-8619) (Chlenova 1996). After calibration, the results are 9th to 8th centuries BC.

The age of the Pazyryk-5 barrow remains at 380 BC. The acceptable values from our analysis for the age of the barrow's construction are shown in Figure 4 (Arzhan and Pazyryk-5) and Figure 5 (Tuekta-1 and Pazyryk-5).

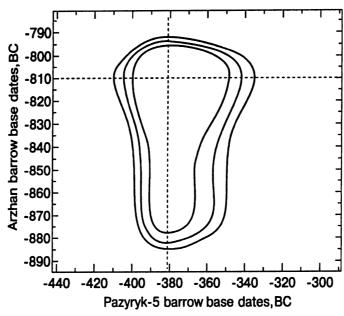


Fig. 4. The intervals of the permissible calendar time of the Arzhan and Pazyryk-5 barrow construction for probabilities 0.80, 0.90 and 0.95

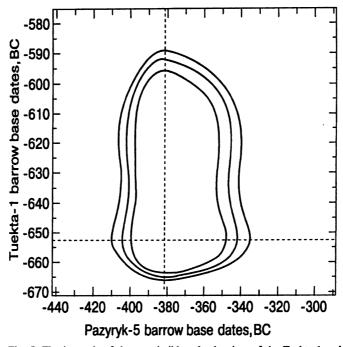


Fig. 5. The intervals of the permissible calendar time of the Tuekta-1 and Pazyryk-5 barrow construction for probabilities 0.80, 0.90 and 0.95

The three lines correspond to confidence intervals of 80, 90 and 95%. The most reliable dates of the barrow's construction are indicated by dotted lines. Based on these values, the possible chronological intervals of the barrow's construction are shown in Table 3.

TABLE 3. Chronological Intervals for Barrow Construction (95% probability)

	(BC)		
Barrow	Low	Probable	Upper	
Arzhan	885	810	790	
Tuekta-1	665	655	590	
Pazyryk-5	410	380	335	

CONCLUSION

Statistical analysis of a series of ¹⁴C dates for wood from a floating tree-ring scale yields chronologies for the construction of the famous Arzhan, Tuekta-1 and Pazyryk-5 barrows. Our results for the Arzhan and Pazyryk-5 barrows are in agreement with archaeological information. For the Pazyryk-5 barrow, the possible dates are 410–335 BC, but the most probable age is 380 BC. The Arzhan barrow dates from the end of the 9th to the beginning of the 8th century BC, as earlier established. New ¹⁴C dates obtained (Table 1) for the Tuekta-1 barrow, based on ¹⁴C measurements made in 1996–1997, are older than previously accepted. Therefore, the floating tree-ring chronology, or the placement of the wood samples from the three barrows investigated on the floating chronology, may need to be re-examined. Alternatively, additional ¹⁴C dating may be needed to confirm the results derived from model "C", in light of the disagreement with the tree-ring chronology.

ACKNOWLEDGMENT

The research on chronology of the great barrows of Sayan-Altai is supported by the Russian Foundation of Humanitarian Research, Grant No. 96-01-00088.

REFERENCES

Butomo, S. V. 1965 Radiocarbon dating in the Soviet Union. Radiocarbon 7: 223-228.

Chlenova, N. L. 1996 The dates of Arzhan Barrow in Tuva and its Place in the System of the Cultures of the Scythian World. Bulletin of Anthropology 2: 181-194 (in Russian).

Chugunov, K. V. 1993 The dating of the Great Pazyryk Barrows: The new cycle of old discussion. In The Protection and Research of the Cultural Heritage of Altai Region. Reports of Scientific-Practical Conference 1. Barnaul, Altai University: 167–169 (in Russian).

Dolukhanov, P. M., Romanova, Ye. N. and Sementsov, A. A. 1970 Radiocarbon dates of the Institute of Archaeology II. Radiocarbon 12(1): 130-155.

Gryaznov, M. P. 1950 The First Pazyryk Barrow. Leningrad, Nauka: 91 p. (in Russian).

____1980 The Arzhan is the Tsar Barrow of Early Scythian Time. Leningrad, Nauka: 63 p. (in Russian).

____1992 Altai and the Altaian Steppe. In Moskva, M. G., ed., Archaeology of the USSR: Steppe Zone of the

Asian Part of the USSR in the Scythian and Sarmathian Time. Moscow, Nauka: 161-178 (in Russian).

Kiselev, S. V. 1951 The Ancient History of Southern Siberia. Moscow, Nauka: 642 p. (in Russian).

Mandelshtam, A. M. 1992 Early Nomads of Scythian Time in Tuva. In Moshkova, M. G., ed., The Archaeology of the USSR: Steppe Zone of the Asian Part of the USSR in the Scythian and Sarmathian Time. Moscow, Nauka: 178-196 (in Russian).

Markov, Yu. N., Marsadolov, L. S. and Mezkhvarishvili, R. Ya. 1987 The Complex Method of Absolute Dating. In Bitvinskas, T., ed., The Time and Space Climatic Changes and Tree Rings 3. Kaunas, Institute of Botany of the Lithuanian Academy of Sciences: 30–53 (in Russian).

Marsadolov, L. S. 1984 About the sequence of the construction of fifth Great Pazyryk Barrows in Altai. Archaeological Journal of the State Hermitage Museum 25: 90-98 (in Russian).

- _____1987 The chronological correlation between Pazyryk and Seven Brothers Barrows. Archaeological Journal of the State Hermitage Museum 28: 30-37 (in Russian).
- _____1988 Tree-ring Chronology of the Great Barrows of Sayan-Altai (1st millennium BC). Archaeological Journal of the State Hermitage Museum 29: 65-81 (in Russian).
- ____1996 The History and the Results in the Study of the Archaeological Monuments of Altai (8th-4th centuries BC). Alekseev, A. Yu., ed. St. Petersburg, Institute of the History of Material Culture and State Hermitage Museum: 100 p. (in Russian).
- Marsadolov, L. S., Zaitseva, G. I., Lebedeva, L. M. 1994 The correlation of tree-ring chronology and radiocarbon data for the great barrows of Sayan-Altai. In Alexeev, A., Bokovenko, N. A. and Marsadolov, L. S., eds., Elite Barrows of Eurasian Steppe in Scythian and Sarmathian Epoch. St. Petersburg: 141-157 (in Russian).
- Marsadolov, L. S., Zaitseva, G. I., Sementsov, A. A. and Lebedeva, L. M. 1996 The possibilities of radiocarbon dating for the connection of floating tree-ring scale of the great barrows of Sayan-Altai. In Zaitseva, G. I., Dergachev, V. A. and Masson, V. M., eds., Radiocarbon and Archaeology 1. St. Petersburg, Institute of the History of Material Culture: 24-32 (in Russian).
- Moshkova, M. G., ed. 1992 Archaeology of the USSR: Steppe Zone of the Asian Part of the USSR in the Scythian and Sarmathian Time. Moscow, Nauka: 494 p. (in Russian).
- Ralf, E. K., Michael, H. N. and Han, M. C. 1973 Radiocarbon dates and reality. MASCA Newsletter 9(1): 1– 18.
- Rudenko, S. I. 1953 The Culture of the Population of the Central Altai Region in Scythian Time. Moscow-Leningrad, Nauka: 403 p. (in Russian).

- _____1970 Frozen Tombs of Siberia: The Pazyryk Burials of Iron Age Horsemen. Trans. M. Thompson. Berkeley, University of California Press: 340 p.
- Schneider, L., ed. 1991 Source Notes on the History of Art. Vol. 10, No. 4, Summer. New York, Ars Brevis Foundation: 36 p.
- Smirnov, K. F. 1964 Savromathy. Moscow, Nauka: 379 p. (in Russian).
- Stuiver, M. and Pearson. G. W. 1986 High-precision calibration of the radiocarbon time scale, AD 1950-500
 BC. In Stuiver, M. and Kra, R., eds., Calibration Issue. Radiocarbon 28(2B): 805-838.
- van der Plicht, J. 1993 The Groningen radiocarbon calibration program. In Stuiver, M., Long, A. and Kra, R. S., eds., Calibration 1993. Radiocarbon 35(1): 231-237.
- Zacharieva, E. I. 1976 Tree-ring chronological investigations of the Arzhan barrow. Soviet Archaeology 1: 100-107 (in Russian).
- Zaitseva, G. I., Marsadolov, L. S., Sementsov, A. A. and Lebedeva, L. M. 1997 Floating tree-ring scale, radiocarbon and calibration curve as a base of the chronology of the Sayan-Altai key sites. *In Proceedings of the* Workshop on Radioisotopic Research in Geology, Geography and Archaeology-Tallinn 1996. *PACT* 54 (in press).
- Zaitseva, G. I., Vasiliev, S. S., Marsadolov, L. S., Dergachev, V. A., Sementsov, A. A. and Lebedeva, L. M. 1996 Calibration curve and the chronology of key monuments of the Sayan-Altai. *In Jungner*, H., ed., Proceeding of the 7th Nordic Conference "Scientific Methods in Archaeology". Savonlinna, Finland (in press).
- Zamotorin, I. M. 1959 The relative chronology of the pazyryk barrows. Soviet Archaeology 1: 21-31 (in Russian).