Emergency medicine residents' beliefs about contributing to an online collaborative slideshow

Patrick M. Archambault, MD, MSc^{*†}; Jasmine Thanh[‡]; Danielle Blouin, MD, MHPE[§]; Susie Gagnon, MA[†]; Julien Poitras, MD^{†‡}; Renée-Marie Fountain, PhD[¶]; Richard Fleet, MD, PhD^{*†}; Andrea Bilodeau, MSc^I; Tom H. van de Belt, PhD^{**}; France Légaré, MD, PhD^{*††‡‡}

ABSTRACT

Objective: Collaborative writing applications (CWAs), such as the Google DocsTM platform, can improve skill acquisition, knowledge retention, and collaboration in medical education. Using CWAs to support the training of residents offers many advantages, but stimulating them to contribute remains challenging. The purpose of this study was to identify emergency medicine (EM) residents' beliefs about their intention to contribute summaries of landmark articles to a Google DocsTM slideshow while studying for their Royal College of Physicians and Surgeons of Canada (RCPSC) certification exam.

Method: Using the Theory of Planned Behavior, the authors interviewed graduating RCPSC EM residents about contributing to a slideshow. Residents were asked about behavioral beliefs (advantages/disadvantages), normative beliefs (positive/negative referents), and control beliefs (barriers/facilitators). Two reviewers independently performed qualitative content analysis of interview transcripts to identify salient beliefs in relation to the defined behaviors.

Results: Of 150 eligible EM residents, 25 participated. The main reported advantage of contributing to the online slideshow was learning consolidation (n = 15); the main reported disadvantage was information overload (n = 3). The most frequently reported favorable referents were graduating EM residents writing the certification exam (n = 16). Few participants (n = 3) perceived any negative referents. The most frequently reported facilitator was peerreviewed high-quality scientific information (n = 9); and the most frequently reported barrier was time constraints (n = 22).

Conclusion: Salient beliefs exist regarding EM residents' intention to contribute content to an online collaborative writing project using a Google DocsTM slideshow. Overall, participants perceived more advantages than disadvantages

to contributing and believed that this initiative would receive wide support. However, participants reported several barriers that need to be addressed to increase contributions. Our intention is for the beliefs identified in this study to contribute to the design of a theory-based questionnaire to explore determinants of residents' intentions to contribute to an online collaborative writing project. This will help develop implementation strategies for increasing contributions to other CWAs in medical education.

RÉSUMÉ

Objectif: Les applications d'écriture collective (AEC), telles que la plateforme Google DocsTM, peuvent améliorer l'acquisition des compétences, la conservation du savoir et la collaboration en formation médicale. Ainsi, les AEC utilisées à l'appui de la formation donnée aux résidents offrent de nombreux avantages, mais la contribution au contenu relève du défi. L'étude décrite ici avait pour but de recueillir l'opinion des résidents en médecine d'urgence (MU) sur leur intention de présenter des résumés d'article novateur dans un diaporama Google Docs pendant qu'ils se préparaient à leur examen de certification du Collège royal des médecins et chirurgiens du Canada.

Méthode: Les auteurs, s'appuyant sur la théorie du comportement planifié, ont interrogé des résidents sortants en MU, en voie d'obtenir leur certificat du Collège royal sur leur intention de contribuer à un diaporama. Les premiers ont posé des questions aux seconds sur leur opinion concernant leurs croyances comportementales (avantages/inconvénients), leurs croyances normatives (groupes de référence favorables/ défavorables) et leurs croyances de contrôle (obstacles/facteurs facilitants). Deux examinateurs ont procédé, chacun de leur côté, à une analyse qualitative du contenu à partir de la transcription des entrevues, afin d'en dégager les croyances saillantes en lien avec les comportements définis.

From the *Department of Family Medicine and Emergency Medicine, Université Laval, Québec, Canada; †Centre de santé et services sociaux Alphonse-Desjardins (CHAU de Lévis), Lévis, Canada; ‡Faculty of Medicine, Université Laval, Québec, Canada; §Department of Emergency Medicine, Queen's University, Kingston, Canada; ¶Faculté des sciences de l'éducation, Université Laval, Québec, Canada; IMinistère de la santé et des services sociaux, Québec, Canada; **Radboud Reshape and Innovation Center, Radboud University Medical Center, Nijmegen, the Netherlands; ††Canada Research Chair in Implementation of Shared Decision Making in Primary Care, Université Laval, Québec, Canada; and ‡‡Centre hospitalier universitaire de Québec, Canada

Correspondence to: Patrick M. Archambault, CSSS Alphonse-Desjardins (CHAU de Lévis), 143, rue Wolfe, Lévis, Canada, G6V 3Z1, patrick.m. archambault@gmail.com

© Canadian Association of Emergency Physicians



CAEP I Canadan Association of Emergency Physicians ACMU I Association canadement CJEM 2015;17(4):374-386

DOI 10.1017/cem.2014.49

CJEM • JCMU

Résultats: Vingt-cinq résidents en MU sur une possibilité de 150 ont participé à l'étude. Le principal avantage mentionné de la contribution au diaporama en ligne était l'affermissement de l'apprentissage (n = 15), tandis que le principal inconvénient était la surcharge d'information (n = 3). Quant aux groupes de référence favorables, c'est celui des résidents sortants en MU, en voie de passer leur examen de certification du Collège royal qui a été mentionné le plus souvent (n = 16). Peu de participants (n = 3) ont fait état de groupes de référence défavorables. Le facteur facilitant mentionné le plus souvent était l'information scientifique de qualité évaluée par les pairs (n = 9) et l'obstacle mentionné le plus souvent, les contraintes de temps (n = 22). **Conclusions:** Il se dégage de l'étude des croyances saillantes

quant à l'intention des résidents en MU de contribuer au contenu d'un projet d'écriture collective en ligne, à l'aide d'un diaporama Google Docs[™]. Les répondants ont perçu, dans l'ensemble, plus

BACKGROUND

The advent of the World Wide Web¹ in 1991 led to an enormous range of innovations in medical education.^{2,3} Now, over two decades later, the development of social media with its interactive content is expected to change the way medicine is taught.⁴⁻⁸ "Social media" is defined as a group of network technologies that share a participatory approach for creating content through open architecture that facilitates collaboration.⁹ Collaborative writing applications (CWAs) are a category of social media that allows multiple authors to contribute synchronously and asynchronously to a single document.^{10,11} New CWAs, such as Google DocsTM and wikis, are rapidly gaining popularity in medical education because they support free and open collaboration and decentralize content production.^{4,7,9,12–18} Constructivist learning principles support the use of social media in medical education. Instead of passively receiving information, students can actively create course content, and by doing so increase their comprehension and knowledge retention.¹⁹ Constructivism purports that students learn best when they construct their own meaning from experiences and develop their own solutions to problems. In the context of using CWAs in a collaborative writing project, the concept of individual constructivist learning is expanded to include communal constructivist learning, which engages students in developing their own information and creating knowledge that will benefit other students.²⁰ In this model, students leave their own imprint in the development of their course, university, and ideally, discipline.

A meta-analysis assessing the efficacy of Internet-based learning in medical education found that such approaches

d'avantages que d'inconvénients à la contribution au contenu et ils étaient d'avis que l'initiative recevrait un large appui. Toutefois, les participants ont relevé plusieurs obstacles qu'il faudrait aplanir pour accroître la contribution. Les auteurs ont l'intention, à partir des opinions exprimées dans l'étude décrite ici, de participer à l'élaboration d'un questionnaire fondé sur la théorie, qui permettrait d'examiner les déterminants de l'intention des résidents de contribuer à un projet d'écriture collective en ligne. L'exercice aidera à l'élaboration de stratégies de mise en œuvre visant à accroître la contribution des étudiants à d'autres AEC en formation médicale.

Keywords: online learning, collaborative writing applications, medical education, Theory of Planned Behaviour, free and open access medical education (#FOAMed), knowledge translation, evidence-based medicine

have a positive effect.²¹ However, the analysis did not include social media or CWA interventions.²² Three recent systematic reviews found that social media improved skill acquisition, knowledge retention, student satisfaction, and teacher supervision.^{11,23,24} A scoping review of the literature,¹¹ focused specifically on CWAs, found three randomized trials $^{25-27}$ and concluded that CWAs had positive effects on scientific writing skills, leadership skills, and problem-based learning processes. However, low contribution rates have been found to be a major obstacle to CWA use in medical education.^{11,23,28,29} This is a common problem with CWAs: for example, 44% of all contributions to Wikipedia (Wikimedia Foundation, USA) are made by 0.1% of editors.^{30,31} This contribution process has been described as a "long tail" distribution, whereby a large number of people make small contributions.^{32–34}

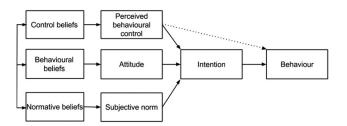
Since 2008, the authors have used Google Docs (now called Google DriveTM) to share a collaborative online presentation designed for use by emergency medicine (EM) residents graduating from the Royal College of Physicians and Surgeons of Canada (RCPSC) training programs to allow them to share summaries and brief critical appraisals of landmark articles that they have reviewed in preparation for their RCPSC certification exam. The purpose of this presentation is to foster collaboration among EM residents across Canada and maintain an up-to-date database of article summaries. However, the contribution rate for article summaries has remained under 2%.^{12,35} The purpose of this study was to identify residents' beliefs about contributing summaries of landmark articles to an online national collaborative writing project using the Google Docs

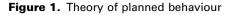
slideshow application, with the overall goal of designing strategies to improve contribution rates.

METHODS

Theoretical basis

The Theory of Planned Behaviour (TPB) (Figure 1)^{36,37} was used to identify residents' beliefs. This theory has been applied successfully to the study of health professional behaviours to help tailor implementation interventions.^{38,39} A systematic review found that Internet-based implementation interventions informed by the TPB tend to have substantial effects on health behaviour change.³ The TPB helps implementation scientists focus on key elements known to influence the adoption of clinical behaviours. Indeed, attitude, subjective norm, and perceived behavioural control are key TPB elements that must be considered when designing an effective implementation intervention. Together, these three factors explain a significant amount of behavioural change.⁴⁰ When an individual has some control over a situation for modifying his or her clinical behaviour, intention is the immediate determinant of this behaviour.⁴¹ In other words, before clinicians change behaviour, they must intend to do so. In turn, this behavioural intention is itself under the influence of a set of personal beliefs. According to Ajzen, an individual's salient beliefs are the beliefs most frequently reported with respect to the key elements: attitude, social norm, and perceived behavioural control. "Attitude" refers to a person's evaluation of the consequences (advantages and disadvantages) of adopting the behaviour. "Subjective norm" refers to a person's perceived social pressure to engage or not engage in a given behaviour, including beliefs about how people who are considered important (referents) would like us to behave. "Perceived behavioural control" refers to a person's perception of how easy or difficult it is to





perform the behaviour in question in light of perceived barriers and facilitators (control beliefs).

Study design

The protocol for this study has been published elsewhere³⁵ and was approved by the Ethics Review Board at Centre de santé et services sociaux Alphonse-Desjardins.

Drawing on the TPB, we conducted semi-structured telephone interviews with graduating RCPSC EM residents. Interview questions were based on a vignette that clearly described the behaviour of interest that we wanted residents to reflect (Appendix 1, available at http://dx.doi.org/10.1017/cem.2014.49). The behaviour of interest was defined using Fishbein's target-action-context-time ("TACT") principles:⁴² (1) target: a new Google Docs slide summarizing an important article missing from the presentation; (2) action: to contribute; (3) context: in preparation for the RCPSC certification exam in EM; and (4) timeline: within six months.

Study setting and recruitment of participants

Participants in the study had to be RCPSC EM residents in their last year of training. Thirteen of the 14 RCPSC EM programs in Canada had eligible residents at the time of the study. Potential participants were recruited via the annual National Emergency Medicine Review course at Queen's University. During the course, the principal investigator presented a 90-minute lecture reviewing the most important literature of the year. A similar lecture has been given every year since 2008 using the Google Docs slideshow application. After the lectures in 2010, 2011, and 2012, an email was sent to all attendees inviting them to freely access, edit, and update the slideshow based on their own studies and readings. The email included an invitation to participate in a telephone interview, the vignette, and the link to the study's SurveyMonkeyTM questionnaire. Email reminders were sent one week and two weeks after the initial email. In addition, invitations were sent to specific participants to obtain a representative sample of residents from each training program, and to elicit the widest possible range of beliefs. In order to identify these additional participants, we contacted local leaders from the universities where the email invitation response was low and asked them to identify potential participants. Potential participants identified through

this approach were sent a personal email invitation to participate.

Data collection procedure

Consent was obtained before all interviews. Using a SurveyMonkey questionnaire (see Appendix 2, available online at http://dx.doi.org/10.1017/cem.2014.49), information was collected on participant's age, gender, degree, university affiliation, previous consultation and edition of any Google Docs application or other CWA (e.g., Wikipedia) used. The questionnaire asked if participants had consulted or edited the online slideshow, and if so, how often and what changes they had made (e.g., adding, correcting). Participants were asked if they knew of articles that were missing, if they preferred another CWA, and if they had downloaded the slideshow for personal use. Using a 7-point Likert scale, participants were asked to rate their intention to contribute a new slide summarizing an important missing EM article within the next six months. A few days after the online questionnaire was completed, an interviewer, blinded to the online responses, conducted a telephone interview with each participant. The interviewer read the vignette to each participant and elicited their beliefs regarding the targeted behaviour. Each interview was digitally recorded and anonymously transcribed verbatim. Interviews were conducted in French or English.

Sample size

Godin and Kok³⁸ suggest that a sample size of 25 participants is sufficient to achieve data saturation when conducting a salient beliefs study. To verify that data saturation was reached with our sample, we followed principles described by Francis and colleagues⁴³ and used a cumulative frequency graph to identify the data saturation point (i.e., three consecutive interviews without any new reported beliefs after the initial 10 interviews) for each of our three constructs (behavioural, normative, and control beliefs).

Data analysis

For participants' demographic characteristics and their self-reported contributions to the online presentation, the mean, standard deviation, median, and interquartile range for continuous variables was calculated, as was the percentages for dichotomous variables. Because of limited information about the population of all eligible residents, the study was only able to assess whether the sample differed significantly from all eligible residents in gender distribution and distribution of EM training programs. All calculations, including the χ^2 test to calculate *p*-values for categorical data, were performed with Microsoft® Excel for Macintosh 2011 (Microsoft, Redmond, WA, USA).

For qualitative data, a mix of inductive and deductive thematic analysis was used. Two authors (SG, JT) independently analysed transcripts of the recorded interviews to identify control, normative, and behavioural beliefs. Through discussion, grouped beliefs were inductively placed into themes to produce a list for each construct. In order to compare the study results to those of similar studies, labels from a validated taxonomy of social media adoption determinants were used.^{11,44} Each belief was ranked from most to least frequently mentioned. The top 75th percentile of most frequently cited beliefs were considered "salient" in keeping with TPB methodology.⁴⁵ In cases of disagreement, a third author (PA) was consulted.

RESULTS

Data saturation

Data saturation was subjectively achieved during the interview with the 17th participant. However, we continued recruitment until our intended sample size of 25 participants was reached. Using the methods proposed by Francis and colleagues,⁴³ we retrospectively determined that data saturation had been attained for control, behavioural, and normative beliefs after the 14th, the 13th and the 16th interviews, respectively (Figure 2).

Participant characteristics

Demographic characteristics of the eligible and participating study population are presented in Table 1. Over the three years of this study, a total of 150 residents were eligible to participate (37 in 2010, 49 in 2011, and 64 in 2012). Of these, 77% (n = 115) did not respond to our invitation, 4% (n = 6) declined, and 3% (n = 4) of email addresses were invalid. A total of 17% (n = 25) of participants were recruited. The participation rates for each respective cohort were 11% (n = 4), 20% (n = 10), and 17% (n = 11). Demographic information was collected for all participants

 $CJEM \cdot JCMU$

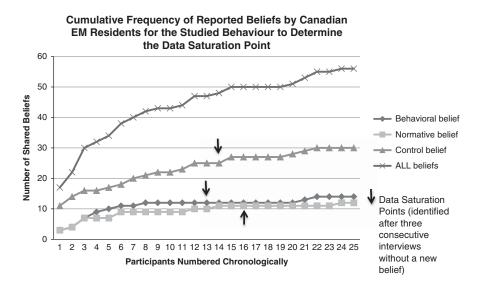


Figure 2. Cumulative frequency of reported beliefs by Canadian emergency medicine residents for the studied behavior between 2010–2012 to determine the data saturation point.

Characteristic	All eligible residents n = 150		p value
Gender. n (%)			0.61
Female	64 (43%)	9 (38%)	
Male	86 (57%)	15 (62%)	
Age			
Mean (SD)	n/a	31.7 (3.2)	
Median [25%-75% IQR]	n/a	31 (30-33)	
University: n (%)			< 0.01
U1	17 (11%)	0 (0%)	
U2	10 (7%)	1 (4%)	
U3	8 (5%)	1 (4%)	
U4	5 (3%)	1 (4%)	
U5	7 (5%)	6 (25%)	
U6	12 (8%)	2 (8%)	
U7	11 (7%)	3 (13%)	
U8	12 (8%)	3 (13%)	
U9	9 (6%)	4 (17%)	
U10	16 (11%)	2 (8%)	
U11	11 (7%)	0 (0%)	
U12	22 (15%)	1 (4%)	
U13	10 (7%)	0 (0%)	
Other University degree: n (%)		16 (67%)	
Bachelor		13 (81%)	
Master		3 (19%)	
Ph.D.	0 (0%)		
Other	0 (0%)		
Previous consultation of any other Google Docs: n	14 (58%)		
Previous edition of any other Google Docs: n (%)	9 (38%)		
Previous consultation of any other collaborative wi	19 (79%)		
Previous edition of a wiki, including Wikipedia: n (2 (8%)		

*Demographic information is missing for one participant because his/her responses were not recorded in the online survey

Abbreviations: n: number; SD: standard deviation; 25%–75% IQR: 25th to 75th percentile interquartile range; University U1–13: to preserve the confidentiality of each participating university, we named the 13 different universities U1 to U13.

378 2015;17(4)

 $CJEM \cdot JCMU$

	Online survey participants
Characteristic	$(n = 24)^*$
Participants having consulted the slideshow n (%)	18 (75%)
Number of visits per participant in the last year	
Mean (SD)	3.2 (3.7)
Median [25%-75% IQR]	2 [1-3.8]
Participants having edited the slideshow n (%)	4 (17%)
Number of edits per participant in the last year	
Mean (SD)	3.5 (4.4)
Median [25%-75% IQR]	1.5 [1-4]
Type of edits made by the participants	
Changed the order of slides n (%)	1 (4%)
Added content to an existing slide n (%)	1 (4%)
Corrected a mistake in an existing slide n (%)	1 (4%)
Added an opinion to an existing slide n (%)	1 (4%)
Added a new slide containing information related to previous slides n (%)	1 (4%)
Added a new summary to the online slideshow n (%)	2 (8%)
Downloaded an offline version of the presentation for personal use n (%)	8 (33%)
Made changes to an offline version of the document but not to the online version n (%)	1 (4%)
Read an article in the last year that should have been present in the presentation n (%)	12 (50%)
Participants preferring to use a different collaborative platform n (%)	4 (17%)
Likeliness to contribute a slide summarizing an important article in Emergency Medicine missing in the	
presentation, within the next 6 months n (%)	
Very unlikely	2 (8%)
Quite unlikely	5 (21%)
Slightly unlikely	4 (17%)
Neither unlikely, nor likely	1 (4%)
Slightly likely	5 (21%)
Quite likely	6 (25%)
Very likely	1 (4%)

except one, whose data were lost. Residents were recruited from 10 of the 13 EM programs. Among participants, 38% (n = 9) had previously edited another Google Docs document and 8% (n = 2) had previously edited a wiki.

SurveyMonkey[™] on contributions to Google Docs[™]

Among the 24 participants with SurveyMonkeyTM data, only 17% (n = 4) stated that they had edited the online presentation (Table 2). Although 50% (n = 12) of participants had read an article in the past year that they considered should be included in the slideshow, only 8% (n = 2) added a new summary to the presentation. One participant had downloaded the slideshow and made offline edits. A higher proportion of participants (75% [n = 18]) reported having consulted the slideshow in the last year. Four participants said they would prefer a different collaborative platform (e.g., DropboxTM or a blog). Finally, although the self-reported contribution rate was low, 29% (n = 7) of participants stated that they were "quite likely" or "very likely" to contribute a slide to the slideshow within the next six months.

Residents' salient beliefs

After interviewing all 25 participants, 14 behavioural, 12 normative, and 30 control beliefs were identified (Table 3). Of all these, seven behavioral, seven normative, and 16 control beliefs were considered salient.

Behavioural beliefs

Eleven advantages and three disadvantages were reported by the participants. Interestingly, 76% (n = 19) of participants saw no disadvantages to contributing to the slideshow. The three behavioural beliefs mentioned

Rank⁵	Belief	n (%) [†]	Verbatim example
nank	Bellei	// (%)	
Behaviour	al belief ($n = 14$)		
	Perceived advantage		
1	*Consolidation of learning	15 (15,3%)	"It forces me to read the article and to learn about it."
2	*Perceived usefulness [‡]	14 (14,3%)	"Something that is going to help me, now but later as wel something that's lasting"
3	*Mutual aid and collaboration	13 (13,3%)	"Allows other residents across Canada to benefit from this individual resident's working contribution"
4	*Allows knowledge to be shared	10 (10,2%)	"I can hear about and share articles with residents across the country that are limited in time and place."
5	*Completeness	9 (9,2%)	"It generates a very comprehensive list of the important studies."
6	*Access to key points and summaries	7 (7,1%)	"If they hadn't read the article, they would at least have a summary or two of the key points."
6	*Obtain feedback from colleagues	7 (7,1%)	"You can potentially get some feedback from other people.
7	Time saving	6 (6,1%)	"It saves time for all residents during their studying." [Translated]
7	Useful as a study resource	6 (6,1%)	"A summary for the exam" [Translated]
8	Point out relevant information for the exam	4 (4,1%)	"Its a way of communicating a list of studies that we thin are going to be on the exam."
10	Useful as a clinical resource and teaching resource Perceived disadvantage	2 (2,0%)	"A database that I use for my practice or for a presentation [Translated]
Э	Information overload	3 (3,0%)	"It could lead to several updated slides that are actually no necessarily all that important for the exam and clutter up the presentation."
11	Unequal contribution	1 (1,0%)	"Work is sort of disproportionate, [] sometimes some people will do all the work, and some other will just benef from it."
11	Competition preceding Royal College exam	1 (1,0%)	"There is a bit of competition because we are all running th same exam."
	Total	98/98	
Vormative	e beliefs ($n = 12$)		
	Referents perceived as favorable		
1	*Graduating emergency medicine residents writing the exam	16 (25,8%)	"The other residents that will also write the Royal College exam." [Translated]
2	*All emergency medicine residents	13 (21,0%)	"All the emergency medicine residents" [Translated]
3	*Emergency medicine teachers	8 (12,9%)	"Emergency medicine teachers"
1	*Main author	5 (8,1%)	"The main author" [Translated]
5	*Researchers	4 (6,5%)	"Emergency specialists who are interested in advancing research." [Translated]
6	Everyone	3 (4,8%)	"Everyone" [Translated]
5	Junior EM residents	3 (4,8%)	"More junior residents" [Translated]
5	EM clinicians	3 (4,8%)	"Some emergency physicians use this presentation to kee
		3 (4,8%)	themselves up to date." [Translated] "Might be beneficial for everybody who has an interest in
6	General group of people who have interest in EM		emergency medicine." [Translated]
3	Conference organizers	1 (1,6%)	"Conference organizers"
7	Referents perceived as unfavorable Competitive people	2 (3,2%)	"Pretty malicious people [] want to keep the right answer and the summaries for themselves."
8	Regulatory authorities	1 (1,6%)	"Not necessarily formally endorsed and officialised by the Royal College []"
	Total	62/62	

380 2015;17(4)

Rank [§]	Belief	n (%) [†]	Verbatim example
Control be	eliefs ($n = 30$)		· · · · · · · · · · · · · · · · · · ·
Control De	Perceived facilitating factor		
4	* Peer-reviewed scientific quality of information ¹	10 (5,8%)	"Assurance that the content will be revised by an expert or expert committee." [Translated]
6	*Need for a template	8 (4,6%)	"Use of a standard template."
6	*Familiarity with ICT^{*} , ^{Δ}	8 (4,6%)	"I feel reasonably comfortable with the Google Docs platform and the technology involved."
7	*Usability/ease of use [‡]	7 (4,0%)	"It is very user-friendly."
7	*Structural design and interface	7 (4,0%)	"Being able to look for a specific slide using many different ways." [Translated]
8	*Incentive to contribute to Google Docs	6 (3,5%)	"Prize for the school that contributes the most."
9	*Access to summaries earlier during residency	5 (2,9%)	"Excellent tool that should definitely be used earlier during our emergency medicine residency." [Translated]
9	*Sense of collaboration for a more complete presentation	5 (2,9%)	"If everyone would participate and be involved in the presentation, or at least a majority, then I believe it would be worth it to get myself involved and summarize an article or two." [Translated]
11	Habit	3 (1,7%)	"If we got used to this presentation earlier, it would become part of our routine." [Translated]
12	Reminder	2 (1,2%)	"A quick reminder" [Translated]
12	Web-based	2 (1,2%)	" The fact it is web-based"
13	Recognition	1 (0,6%)	"Recognition"
13	Guided contribution	1 (0,6%)	"Main thing is to point out which article would be important and the most relevant."
13	Interface linking content to conversations	1 (0,6%)	"Having a website or blog would contribute to the paper already."
	Perceived barrier		
1	*Time consuming [‡]	22 (12,6%)	"Lack of time"
2 3	*Other priorities in the last year *Accessibility	15 (8,6%) 14 (8,0%)	"Just one more job in our extremely busy year." "Even to have access online, it was sometimes
			problematic." [Translated]
4	*Fear of making a mistake or contributing erroneous or superfluous information	10 (5,8%)	"If I have any part of my summary wrong, I might mislead other people."
5	*Lack of motivation	9 (5,2%)	"If other people would not be contributing." [Translated]
7	*Task complexity	7 (4,0%)	"It was quite laborious to add another slide."
8	*Computer literacy	6 (3,5%)	"I'm not very computer literate, so I sometimes have a hard time with technology."
9	*Not a useful tool	5 (2,9%)	"I didn't find it useful for me." [Translated]
10	Language barrier	4 (2,3%)	"Knowing that the majority of residents who have access to the presentation are English-speaking, if I add a slide in French, they won't be able to access the information that I will have written." [Translated]
10	Lack of self-confidence in accomplishing the task	4 (2,3%)	"Not being convinced that I've done a good job summarizing it."
11	Lack of familiarity with ICT $^{+,\Delta}$	3 (1,7%)	"I haven't actually done that before, contributing a slide or adding a document to Google Docs."
11	Better information-sharing platform suggested	3 (1,7%)	"You can't tell on Google Docs [slideshow application], who made the alterations, dropping comments, so you can't resolve offline, and just come to a consensus."
12	Undetermined boundaries	2 (1,2%)	"Things that will block me is not knowing what kind of articles I should add to the presentation." [Translated]

Table 3. (Continued)			
Rank⁵	Belief	n (%) [†]	Verbatim example
12	Critics from others	2 (1,1%)	"The fear of being criticised regarding what I would have written." [Translated]
13	Individual organisational style	1 (0,6%)	"The way people summarize a study is different, everyone does it a little bit different, everyone has their own style."
13	Presentation is not up to date Total	1 (0,6%) <i>174/174</i>	"If it wasn't kept up to date."

*Beliefs identified with asterisk were considered salient because they represent the top 75 percentile most frequently cited beliefs.

[§]The rank number corresponds to the position held in the ranking of all beliefs. The most frequently mentioned belief is ranked first. The ranking numbers do not necessarily follow each other in this table, since we grouped them as advantages, disadvantages, favorable referents, unfavorable referents, barriers, and facilitators. Two beliefs can hold the same rank when they were

mentioned at the same frequency by our participants.

[†]n = the number of participants who reported the belief during their interview, and % = the number of times the belief was reported in all interviews divided by the number of times all beliefs in that category (behavioral, normative, and control beliefs) were reported in all interviews.

*The label for this belief was taken from the Gagnon and colleagues <44> framework.

[¶]The label for this belief was taken from the Archambault and colleagues <56 > framework.)

^ΔICT: Information and communication technologies

most frequently were that contributing a slide would "consolidate learning" (15% [n = 15]), would be "useful" (14% [n = 14]), and would allow "mutual aid and collaboration" (13% [n = 13]), where the denominator is the total number of beliefs. All salient behavioural beliefs were about advantages. Some non-salient beliefs about disadvantages were reported, such as the belief that contributing to the slideshow added to "information overload" (n = 3).

Normative beliefs

The three most frequently mentioned positive referents were "graduating EM residents writing the exam" (26% [n = 16]), "all EM residents" (21% [n = 13]), and "EM teachers" (13% [n = 8]). All salient normative beliefs concerned positive referents; 88% of participants (n = 22) did not identify any negative referent. Only two disapproving referents were identified: "competitive people" reluctant to share information with others (3% [n = 2]), and regulatory authorities who might disapprove of sharing information (2% [n = 1]).

Control beliefs

Sixteen control beliefs were considered salient: eight facilitators and eight barriers. The top three were barriers: "time consuming" (13% [n = 22]), "other priorities in the last year" (9% [n = 15]), and "online presentation not easy to access" (8% [n = 14]). The top three facilitators were "peer-reviewed high quality scientific information" (6% [n = 10]) provided by the slideshow, "the use of a template" (5% [n = 8]), and

"familiarity with information and communication technologies" (5% [n = 8]).

DISCUSSION

Summary of findings

This study identifies EM residents' beliefs about contributing to an online collaborative slideshow via Google Docs applications designed to help them share summaries and critical appraisals of landmark articles in preparation for the RCPSC EM certification exam. The study used TPB methodology to identify the salient beliefs necessary for designing a theory-based intervention to increase contributions to collaborative writing projects in medical education. Overall, participants perceived more advantages than disadvantages to contributing and believed that this initiative would receive wide support. However, participants reported several barriers that need to be addressed to increase contributions.

Among the major themes explaining the low contribution rate were organizational factors (e.g., lack of time, other priorities in the last year of residency), technical factors related to the CWA (e.g., low accessibility, task complexity, lack of usefulness), and individual factors (e.g., fear of making a mistake, lack of motivation, poor computer literacy).

Clinical relevance

These findings are important because CWAs are increasingly used in medical schools and residency programs worldwide.^{18,25,26,29,46–54} Beyond helping

learners pass an exam, CWAs have the potential to keep students updated on relevant evidence, train them to quickly summarize it, and teach them to collaborate and share information in time-sensitive clinical contexts (e.g., EM, critical care). These study results are consistent with previous findings indicating that while the intention to contribute is high, contribution rates to collaborative projects remain low.^{11,23,28} As highlighted in recent systematic reviews, if these applications are expected to produce convincing and positive results in teaching medical skills and knowledge, their implementation must be optimized.^{11,23,24}

The use of CWAs in medical education has been explored using a variety of theory-based approaches. However, few authors have used this approach to understand how learners' or clinicians' beliefs influence their likelihood to contribute to collaborative online projects. While McGowan and colleagues used a quantitative approach to study the determinants of the "use of social media applications to share medical knowledge with other physicians,"⁵⁵ this study used TPB-based qualitative methods to generate an exhaustive list of all the salient beliefs that influence contributions to a collaborative writing project. This list could be useful in creating questionnaires to investigate other collaborative writing projects and designing interventions aimed at increasing contributions.⁵⁶

Time constraints were found to be a major barrier. This is common to all collaborative writing projects, especially among health care professionals and students.27,57-61 Although there is no simple solution, some authors have proposed incentives such as offering continuing medical education or residency training credits for contributions.^{62,63} A new set of scholarly impact metrics that could measure the impact of open-source contributions might also provide further motivation.⁶² Study participants suggested offering prizes for contributions and making the slideshow available earlier in their residency. Finally, convincing participants of the usefulness of contributing to the CWA is another potentially important solution.⁵⁵ The negative beliefs identified (barriers, negative referents, and perceived disadvantages) are similar to those reported in a recent systematic review: information overload, perceived unequal distribution of work, competitiveness, regulatory authorities preventing access, time constraints, lack of motivation, and lack of computer literacy.¹¹ Difficulty accessing the online presentation was a common barrier; 33% of study participants had downloaded the slideshow to their personal files. The only unique barrier identified,

although not salient, was the lack of a track changes feature in the Google Docs slideshow platform. Four participants (17%) suggested using other collaborative tools (e.g., Dropbox or a blog) to share summaries, although it should be noted that these do not allow for better tracking of changes and have other disadvantages.⁶⁴ It may be helpful to assess other relevant platforms, such as Google SitesTM, to address these issues.

As reported previously, the top three facilitators identified were the quality of information, the provision of a template for contributions, and training for CWA use.¹¹ While the number of perceived advantages and positive referents was notably higher than the disadvantages and negative referents, the top three control beliefs were barriers, and overall, more barriers were identified than facilitators. Future studies measuring the importance of each of these barriers would be necessary to identify which contribute the most to low contribution rates. Interventions to increase contribution rates could then better target these barriers.

Strengths

To the authors' knowledge, this study is the first to use a qualitative theory-based approach to identify residents' salient beliefs concerning their intention to contribute to an online collaborative writing project. These study results provide baseline data for comparison with future studies. Furthermore, the detailed and rigorous description of qualitative content analysis provided in this study will enable other researchers to reproduce this study's approach. The planned sample size (n = 25) was based on Godin and Kok's work,³⁸ even though the subjective data saturation was reached at the 17th interview. This allowed verification of the principles of data saturation proposed by Francis and colleagues.43 This method could help future qualitative researchers operationalize data saturation determination and avoid unnecessary patient recruitment and resulting resource usage. Finally, this study explored three distinct cohorts of participating residents over the course of three years, thus allowing the presentation of data on a broader and more generalizable description of salient beliefs.

Limitations

This study had limitations that should be considered. First, we did not perform member checking. However, two independent research professionals experienced in TPB methodology carefully analysed the transcripts and resolved disagreements through a rigorous approach. The inclusion of verbatim quotes for each salient belief was intended to enable readers to judge the interpretation of the results. Second, our sample size of 25 participants represents only 17% of all eligible EM residents and failed to include all universities, potentially limiting the generalizability of the results. Moreover, the results may be affected by a positive response bias (with one university, representing 5% of the sample, providing 25% of the responses) and a negative non-response bias (with 25% of the sample providing 0% of the responses). The participating residents could have been more likely to have used and/or felt favorably about the product than those that did not. Since we did reach data saturation, we feel it is unlikely we would have identified new beliefs even if more residents and all universities had been represented. Among the elicited salient control beliefs, the top three were barriers indicating that the current participants shared many negative views about this project. Third, the measurement of future intention to contribute a slide to the collaborative writing project is only a proxy of the actual behaviour and may also be influenced by a "social desirability" bias, with participants responding with what they believe the authors wanted to hear. Alternatively, the survey participants may represent a small group of active contributors that represent the "long-tail" distribution described in other collaborative writing projects.^{32,33} Since the Google Docs slideshow application did not allow precise measurement of how many new slides were added, the study could not verify whether the measured intention to contribute resulted in the completion of the actual behaviour. Future studies could utilize web analytics to investigate this relationship. Finally, the studied behavior was complex and some participants may not have understood the difference between "contributing to" and "using" the slideshow, although efforts were made to minimize this problem (e.g., presenting a clinical vignette, conducting interviews after participants had the opportunity to contribute).

CONCLUSION

EM residents share different salient beliefs regarding their intention to contribute content to an online collaborative writing project using a Google Docs slideshow. Overall, participants perceived more advantages than disadvantages to contributing and believed that this initiative would receive wide support. However, participants reported several barriers that need to be addressed to increase contributions. The researchers' intention in the next phase of this initiative will be to construct a questionnaire to measure the quantitative importance of the salient beliefs identified in this study and to conduct another survey with a larger and more representative sample. This will allow the researchers to prioritize the most important beliefs that should be targeted by a theory-based intervention aiming to increase contributions to the collaborative writing project and will help develop implementation strategies for increasing contributions to other CWAs in medical education.

Acknowledgements: The authors extend their gratitude to all the participating emergency medicine residents, to Mary Lee for her logistical support, and to Simon Rioux and Catherine Nadeau for their participation as interviewers. We also thank Cynthia Fournier, Simon Rioux, and Claudie-Anne Giasson for transcribing the interviews, and Tina Marie Lalonde for reading and analysing some of the verbatim transcripts. Finally, we thank Louisa Blair for editing the manuscript.

Competing Interests: The principal author (PA) has received honoraria for presentations at the National Emergency Medicine Review course at Queen's University. All other authors declare that they have no competing interests. None of the authors have a financial interest in the free online collaborative tool discussed, and no patents are pending for this tool. This study was supported by a grant from the Gilles Cormier Fund (Fonds Gilles Cormier reference number: FO099395). This fund provided by the Faculty of Medicine at Université Laval supports research projects in medical education. The funding organization did not influence the design of the study or content of the manuscript. Patrick Archambault holds a career scientist award from the Fonds de Recherche du Québec – Santé (reference number: FQ102051). France Légaré holds a Canada Research Chair in Implementation of Shared Decision Making in Primary Care.

SUPPLEMENTARY MATERIAL

To view supplementary material for this article, please visit http://dx.doi.org/10.1017/cem.2014.49

REFERENCES

- 1. MacKenzie JD, Greenes RA. The World Wide Web: redefining medical education. *JAMA* 1997;278(21): 1785-6.
- 2. Friedman RB. Top ten reasons the World Wide Web may fail to change medical education. *Acad Med* 1996;71(9): 979-81.
- 3. Webb TL, Joseph J, Yardley L, et al. Using the internet to promote health behavior change: a systematic review and

meta-analysis of the impact of theoretical basis, use of behavior change techniques, and mode of delivery on efficacy. \mathcal{J} Med Internet Res 2010;12(1):e4.

- 4. Boulos MN, Maramba I, Wheeler S. Wikis, blogs and podcasts: a new generation of Web-based tools for virtual collaborative clinical practice and education. *BMC Med Educ* 2006;6:41.
- 5. Sandars J. Twelve tips for using blogs and wikis in medical education. *Med Teach* 2006;28(8):680-2.
- Sandars J, Schroter S. Web 2.0 technologies for undergraduate and postgraduate medical education: an online survey. *Postgrad Med J* 2007;83(986):759-62.
- Varga-Atkins T, Dangerfield P, Brigden D. Developing professionalism through the use of wikis: A study with firstyear undergraduate medical students. *Med Teach* 2010; 32(10):824-9.
- 8. Sandars J. The potential of blogs and wikis in healthcare education. *EducPrim Care* 2007;18(1):16-21.
- 9. McGee JB, Begg M. What medical educators need to know about "Web 2.0". *Med Teach* 2008;30(2):164-9.
- Kaplan AM, Haenlein M. Users of the world, unite! The challenges and opportunities of Social Media. *Business Horizons* 2010;53(1):59-68.
- 11. Archambault P, Van De Belt TH, Grajales III FJ, et al. Wikis and collaborative writing applications in health care: a scoping review. *7MIR* 2013;15(10):e210.
- 12. Archambault P, Blouin D, Poitras J, et al. Resident participation in an internet-based collaborative teaching tool (Google Docs). *Open Med* 2010;4(3):214 [Abstract].
- 13. Chu LF, Young C, Zamora A, et al. Anesthesia 2.0: internetbased information resources and Web 2.0 applications in anesthesia education. *Curr Opin Anaesthesiol* 23(2):218-27.
- Kim JY, Gudewicz TM, Dighe AS, et al. The pathology informatics curriculum wiki: Harnessing the power of user-generated content. *J Pathol Inform* 2010;1:10.
- Kohli MD, Bradshaw JK. What is a wiki, and how can it be used in resident education? *J Digit Imaging* 2011;24(1):170-5.
- Mohammed S, Orabi A, Fiaidhi J, et al. Developing a Web 2.0 telemedical education system: the AJAX-Cocoon portal. *Int J Electron Healthc* 2008;4(1):24-42.
- 17. Hamm MP, Chisholm A, Shulhan J, et al. Social media use by health care professionals and trainees: a scoping review. *Acad Med* 2013;88(9):1376-83.
- Free Open Access Meducation. Life in the Fast Lane. Available at http://lifeinthefastlane.com/foam (accessed November 27, 2013).
- 19. Morley DA. Enhancing networking and proactive learning skills in the first year university experience through the use of wikis. *Nurse Educ Today* 2012;32(3):261-6.
- 20. Holmes B, Tangney B, Fitzgibbon A, et al. Communal constructivism: Students constructing learning for as well as with others. 2004. Available at http://www.cs.tcd.ie/pub-lications/techreports/reports.01/TCD-CS-2001-04.pdf (accessed May 05, 2007).
- 21. Cook DA, Levinson AJ, Garside S, et al. Internet-based learning in the health professions: a meta-analysis. *JAMA* 2008;300(10):1181-96.
- 22. Cook DA, Levinson AJ, Garside S, et al. Instructional design variations in internet-based learning for health professions

education: a systematic review and meta-analysis. *Acad Med* 2010;85(5):909-22.

- Cheston CC, Flickinger TE, Chisolm MS. Social media use in medical education: a systematic review. *Acad Med* 2013; 88(6):893-901.
- Hollinderbaumer A, Hartz T, Uckert F. Education 2.0 how has social media and Web 2.0 been integrated into medical education? A systematical literature review. GMS Z Med Ausbild 2013;30(1):Doc14.
- 25. Moeller S, Spitzer K, Spreckelsen C. How to configure blended problem based learning-results of a randomized trial. *Med Teach* 2010;32(8):e328-46.
- 26. Phadtare A, Bahmani A, Shah A, et al. Scientific writing: a randomized controlled trial comparing standard and on-line instruction. *BMC Med Educ* 2009;9:27.
- Stutsky BJ. "Empowerment and leadership development in an online story-based learning community." PhD diss., Nova Southeastern University; 2009. Available at: http://pqdtopen. proquest.com/pqdtopen/doc/305149816.html?FMT=ABS (accessed February 17, 2015).
- 28. Johnson MO, Subak LL, Brown JS, et al. An innovative program to train health sciences researchers to be effective clinical and translational research mentors. *Acad Med* 2010;85(3):484-9.
- 29. Thompson CL, Schulz WL, Terrence A. A student authored online medical education textbook: editing patterns and content evaluation of a medical student wiki. *AMIA Annu Symp Proc* 2011;2011:1392-401.
- Heilman JM, Kemmann E, Bonert M, et al. Wikipedia: a key tool for global public health promotion. *J Med Internet Res* 2011;13(1):e14.
- Priedhorsky R, Chen J, Lam STK, et al. Creating, destroying, and restoring value in Wikipedia. Paper presented at: Proceedings of the 2007 International ACM Conference on Supporting Group Work, Sanibel Island, Fl; 2007.
- 32. Anderson C. Long tail, the, revised and updated edition: Why the future of business is selling less of more. New York: Hyperion; 2008.
- Benkler Y. Common wisdom: Peer production of educational materials. Logan, UT: COSL Press, Utah State University; 2005.
- 34. Yan KK, Gerstein M. The spread of scientific information: insights from the web usage statistics in PLoS article-level metrics. *PLoS One* 2011;6(5):e19917.
- 35. Archambault PM, Blouin D, Poitras J, et al. Emergency medicine residents' beliefs about contributing to a Google Docs presentation: a survey protocol. *Inform Prim Care* 2011;19(4):207-16.
- 36. Ajzen I. Attitudes, Personality and Behavior 2e. Berkshire, England: McGraw-Hill International; 2005.
- 37. Conner M, Norman P. *Predicting health behaviour*. Berkshire, England: Open University Press; 2005.
- Godin G, Kok G. The theory of planned behavior: a review of its applications to health-related behaviors. *Am J Health Promot* 1996;11(2):87-98.
- 39. Millstein SG. Utility of the theories of reasoned action and planned behavior for predicting physician behavior: a prospective analysis. *Health Psychol* 1996;15(5):398-402.

- Rutter D, Quine L. Social cognition models and changing health behaviours. In: Rutter D, Quine L, eds. *Changing Health Behaviour. Intervention and Research with Social Cognition Models.* Buckingham: Open University Press; 2002. p. 1-27.
- Ajzen I. The theory of planned behavior. Organ Behav Hum Decis Process 1991;50:179-211.
- Fishbein M, Yzer MC. Using Theory to Design Effective Health Behavior Interventions. *Communication Theory* 2003;13(2):164-83.
- Francis JJ, Johnston M, Robertson C, et al. What is an adequate sample size? Operationalising data saturation for theory-based interview studies. *Psychol Health* 2010;25(10):1229-45.
- 44. Gagnon MP, Desmatis M, Labrecque M, et al. Systematic review of factors Influencing the adoption of information and communication technologies by healthcare professionals. *J Med Syst* 2012;36(1):241-77.
- 45. Francis JJ, Eccles MP, Johnston M, et al. Constructing questionnaires based on the theory of planned behaviour: A manual for health services researchers. Newcastle upon Tyne, UK: Centre for Health Services Research, University of Newcastle upon Tyne; 2004.
- Cheston CC, Flickinger TE, Chisolm MS. Social Media Use in Medical Education: A Systematic Review. *Acad Med* 2013;88(6):893-901.
- Hollinderbäumer A, Hartz T, Ückert F. Education 2.0-How has social media and Web 2.0 been integrated into medical education? A systematical literature review. *GMS Z Med Ausbild* 2013;30(1):Doc14.
- Jalali A, Mioduszewski M, Gauthier M, et al. Wiki use and challenges in undergraduate medical education. *Med Edu* 2009;43(11):1117.
- Varga-Atkins T, Dangerfield P, Brigden D. Developing professionalism through the use of wikis: A study with first-year undergraduate medical students. *Med Teach* 2010;32(10):824-9.
- 50. Wood A, Struthers K. Pathology education, Wikipedia and the Net generation. *Med Teach* 2010;32(7):618.
- Carvas M, Imamura M, Hsing W, et al. An innovative method of global clinical research training using collaborative learning with Web 2.0 tools. *Med Teach* 2010;32(3):270.
- 52. Park S, Parwani A, Macpherson T, et al. Use of a wiki as an interactive teaching tool in pathology residency education: Experience with a genomics, research, and informatics in pathology course. *J Pathol Inform* 2012;3:32.

- 53. Triola MM, Holloway WJ. Enhanced virtual microscopy for collaborative education. *BMC Med Educ* 2011;11:4.
- 54. WikiLaval. Available at: http://wikilaval.com/index.php/ Accueil (accessed on September 27, 2013).
- 55. McGowan BS, Wasko M, Vartabedian BS, et al. Understanding the factors that influence the adoption and meaningful use of social media by physicians to share medical information. *J Med Internet Res* 2012;14(5): e117.
- 56. Archambault PM, Bilodeau A, Gagnon MP, et al. Health care professionals' beliefs about using wiki-based reminders to promote best practices in trauma care. *J Med Internet Res* 2012;14(2):e49.
- 57. Hulbert-Williams Nicholas J. Facilitating collaborative learning using online wikis: Evaluation of their application within postgraduate psychology teaching. *Psychol Learning and Teaching* 2010;9(1):45-51.
- Kardong-Edgren Suzan EE, Oermann Marilyn HH, et al. Using a wiki in nursing education and research. *Int J Nurs Educ Scholarsh* 2009;6(1): Article 6.
- 59. Mirk SM, Burkiewicz JS, Komperda KE. Student perception of a wiki in a pharmacy elective course. *Currents in Pharmacy Teaching and Learning* 2010;2(2):72-8.
- 60. Montano BS, Garcia C, Varela E, et al. Integrating the hospital library with patient care, teaching and research: model and Web 2.0 tools to create a social and collaborative community of clinical research in a hospital setting. *Health Info Libr J* 2010;27(3):217-26.
- 61. Sandars J, Morrison C. What is the Net Generation? The challenge for future medical education. *Med Teach* 2007; 29(2-3):85-8.
- 62. Bender JL, O'Grady LA, Deshpande A, et al. Collaborative authoring: a case study of the use of a wiki as a tool to keep systematic reviews up to date. *Open Med* 2011;5(4): e201-8.
- 63. Cohen N. "Editing Wikipedia pages for med school credit," *The New York Times*, September 30, 2013:B5. Available at:www.nytimes.com/2013/09/30/business/media/editing-wikipedia-pages-for-med-school-credit.html?_r=0 (accessed February 20, 2015).
- 64. Luoma TJ. Finding Dropbox 'conflicted copy' files automatically. Available at: http://www.tuaw.com/2013/02/20/ finding-dropbox-conflicted-copy-files-automatically/ (accessed November 27, 2013).