The Canadian Le Journal Journal of Canadien des Neurological Sciences Sciences Neurologiques

Eric Ambrose Linell — In Memoriam T.P. Morley 159

ORIGINAL ARTICLES

Acute Spinal Cord Injury in the Rat: Comparison of Three	
Experimental Techniques Moe Khan and Robert Griebel	161
C.T. Aided Stereotaxy for Depth Electrode Implantation	
and Biopsy	166
Mitochondrial Myopathy of Cerebro-Hepato-Renal	
(Zellweger) Syndrome Harvey B. Sarnat, Geoffrey Machin,	
Huzam Z. Darwish and Steven Z. Rubin	170
Evaluation of Radiculopathies by Segmental Stimulation	
and Somatosensory Evoked Potentials Andrew Eisen,	
Maureen Hoirch and Alex Moll	178
Delayed Auditory Tone Perception in Multiple	
Sclerosis Douglas B. Quine, David Regan and Thomas J. Murray	183
Hemifacial Spasm: Results of Microvascular	
Relocation David Fairholm, Jiunn-Ming Wu and Kan-Nan Liu	187
Intradural Rupture of Lumbar Intervertebral Disc Shih-Tseng Lee	
and David Fairholm	192
Kinetics of CSF Phenytoin in Children	
E. Schachar, N. Brand, S. Danee, H. Halkin and S.M. MacLeod	195
EEG Abnormalities and Convulsions in Juvenile Diabetes	
Mellitus D.L. Keene, K. Metrakos, M. Belmonte,	
G.V. Watters and S. Singer	198
Infantile Huntington's Disease R.H.A. Haslam, B. Curry	
and R. Johns	200
Paraneoplastic Subacute Necrotic Myelopathy Adrian Handforth,	
Sukriti Nag, Daniel Sharp and David M. Robertson	204
- · · · · · · · · · · · · · · · · · · ·	
HISTORICAL PERSPECTIVE	
The Discovery, Proof and Reproof of	
Neurosecretion Harvey B. Sarnat	208

he Discovery, H	root and Reproot of		
Neurosecretion		Harvey E	3. S

BOOK REVIEWS	213
NOTES AND ANNOUNCEMENTS	215


The Official Iournal of

The Canadian Neurological Society

- The Canadian Neurosurgical Society
- The Canadian Society of Clinical Neurophysiologists
- The Canadian Association for Child Neurology



you wouldn't guess Jane's an epileptic



Epileptic therapy doesn't have to interfere with her life. Depakene can effectively control seizures, with little risk of disturbed behaviour or poor performance.

Depakene provides broad-spectrum seizure control Depakene is considered a drug of first choice for simple and complex absence seizures^{1,2} and has been successfully used in tonic-clonic or myoclonic seizures with absence components.^{3,4}

No impairment of learning Depakene has made patients more alert, more lively and better able to perform daily tasks.⁵

Positive effect on behaviour Depakene, unlike phenobarbital, rarely affects behaviour, and may actually improve it.⁵

Low incidence of disturbing side effects Depakene does not cause hirsutism, gum hyperplasia or acne, nor has it been associated with aplastic anemia or agranulocytopenia.

Minimizes problems of

polypharmacy Depakene is often effective as single therapy. When other anticonvulsants are necessary, their dosage may be reduced.

New dosage convenience A 500-mg enteric-coated capsule is now available.

*TM PMAC PAAB



PHARMACEUTICAL PRODUCTS DIVISION ABBOTT LABORATORIES, LIMITED MONTREAL, CANADA H4P 1A5

See page x

THE CANADIAN JOURNAL OF NEUROLOGICAL SCIENCES LE JOURNAL CANADIEN DES SCIENCES NEUROLOGIQUES

Editor

Robert G. Lee Calgary

Editorial Board

Albert J. Aguayo Montreal

Henry J.M. Barnett London

Paul Bédard Quebec

Henry B. Dinsdale Kingston

Guy Geoffroy Montreal

Alan Hudson Toronto

Yves Lamarre Montreal

Book Review Editor

T. Peter Seland *Calgary*

THE EDITORIAL BOARD wishes to publish original work in the basic and clinical neurosciences on the understanding that it has not been and will not be published elsewhere. Review articles on timely subjects will be accepted. Manuscripts must be in triplicate including illustrations. One of the copies must be the original, ribbon copy. Manuscripts should be typed double spaced, on white paper.

Papers will be accepted in French or English. All papers should be accompanied by a short résumé in both languages. The résumé translation will be done by the editorial board if requested.

Papers should be identified only by the full name of the author, or authors, and the name of the place in which the work was done.

ILLUSTRATIONS: Photographs should be unmounted on glossy paper and show magnification scale. They should be marked on the back with figure number, title of paper and name of author.

Diagrams should be in India ink and large enough to be informative after reduction.

All illustrations should be referred to as figures, numbered consecutively, not included in the body of the text and all captions

Associate Editor

André Barbeau Montreal

Bernard Lemieux Sherbrooke

William J. Logan Toronto

Morton Low Vancouver

Thomas P. Morley Toronto

Thomas J. Murray Halifax

Donald Paty Vancouver

Sidney J. Peerless London

should be typed on a separate piece of paper.

Colored illustrations cannot usually be accepted unless the author is prepared to assist with the cost of reproduction.

REFERENCES to authors outside the context of the sentence should read (Name, Year). i.e. "However, a recent study (Bird and Iverson, 1975) showed a decreased, etc." Authors mentioned within the context of the sentence should read Name (Year), "i.e. . . . twenty years since Ecker and Reimenshender(1951)demonstrated, etc." References should be typed in alphabetical order on a separate sheet and include author's name, initials, year, title, publication, volume first and last page, i.e. Isacson, P. (1967). Myx-oviruses and autoimmunity. Progress in Allergy, 10, 256-292. Abbreviations should be the same as those used in Cumulated Index Medicus.

Textbook references should include name of text, author's name, page number, publisher and city.

REPRINTS: Fifty reprints will be supplied free if ordered when the galley proofs are returned. More may be ordered at a nominal charge. Corrections and changes in the galley proofs, apart from printer's errors may be charged to the author.

(i)

Founding Editor

Robert T. Ross Winnipeg

Terry Picton Ottawa

Jean Reiher Sherbrooke

Leo P. Renaud Montreal

Barry Rewcastle Calgary

Matthew W. Spence Halifax

William G. Tatton Toronto

Bryce Weir Edmonton

Editorial Assistant

Sally Gregg Calgary

This journal is indexed by Index Medicus, Excerpta Medica and Current Contents — Clinical Practice and Life Science.

SUBSCRIPTIONS: This journal is issued four times a year. The annual rate is \$40.00 for Canada and the U.S.A. \$44.00 elsewhere. Internes, Residents, Pre- and Post-Doctoral Students, \$20.00 per annum. Single copies \$12.00 each.

ADVERTISING: Enquiries regarding advertising space and rates should be directed to LEX LTD. VANCO PUBLICATIONS, 431 Alden Road, Markham, Ontario L3R 3L4. Telephone — (416) 477-2030.

All communications, manuscripts, subscriptions, etc., should be sent to the Editor, Canadian Journal of Neurological Sciences, Faculty of Medicine, 2500 University Drive, Calgary, Alberta, Canada T2N 1N4.

COPYRIGHT © 1983 by THE CANADIAN JOURNAL OF NEUROLOGICAL SCIENCES INC. No part of this journal may be reproduced in any form without the prior permission of The Canadian Journal of Neurological Sciences. ISSN 0317-1671. Published in conjunction with the University

of Calgary Press.

Printed by McAra Printing Limited,

105, 2507 - 12th Street N.E., Calgary, Alberta T2E 7L5

Mailed under second class registration

number 3307. Postage paid at Calgary, Alberta.

PUBLICATIONS COMMITTEE

Donald Baxter Montreal Andrew Eisen Vancouver

Terry Myles Calgary

CANADIAN NEUROLOGICAL SOCIETY

President Past-President Vice-President Secretary-Treasurer Thomas J. Murray Henry B. Dinsdale Robert F. Nelson Garth M. Bray 1650 Cedar Avenue Montreal, P.Q. H3G 1A4 Council: Monique Lefebvre-d'Amour Jean Pierre Bouchard William McCormick Donald Calne Ali Rajput Peter Seland

CANADIAN NEUROSURGICAL SOCIETY

President Past-President President-Elect Secretary-Treasurer Stuart Huestis Jules Hardy Leslie Ivan Gary Ferguson University Hospital London, Ontario N6A 5A5 Council: Jacques Boucher Derek Fewer Robin Humphreys Fala Maroun Andre Olivier Barry Purves

CANADIAN SOCIETY OF CLINICAL NEUROPHYSIOLOGISTS

President Past-President Secretary-Treasurer Warren Blume Andrew Eisen Terry Picton Ottawa General Hospital 501 Chemin Smythe Road Ottawa K1H 8L6 Council: Roger Broughton Reda El-Sawy Normand Giard Leroy Heffernan Sherrill Purves

CANADIAN ASSOCIATION FOR CHILD NEUROLOGY

President Past President Vice-President Secretary-Treasurer Rosalind Curtis Warren Blume Fred Andermann Jean Gibson I.W. Killam Hospital P.O. Box 3070 Halifax, Nova Scotia B3J 3G9 Council: Peter Camfield Shashikant Seshia Simon Verrett





Traitez la spasticité dès le début pour accélérer son rétablissement.

Une prompte intervention avec le Lioresal, avant qu'une incapacité majeure ne s'installe, peut grandement contribuer à la réadaptation.¹

- Lioresal aide à soulager la spasticité due aux lésions de la moelle épinière, à la sclérose en plaques et autres affections médullaires.
- Lioresal agit principalement au niveau de la moelle épinière éliminant le risque de sédation excessive gênante.²
- Lioresal améliore la perspective d'un traitement prolongé!

avant qu'il ne soit **trop tard**.



Brief Prescribing Information

Tearetol[®] No substitution.

200 mg carbamazepine

Indications and clinical use

- a) Trigeminal Neuralgia: Tegretol is indicated for the symptomatic relief of pain of trigeminal neuralgia only during periods of exacerbation of true or primary trigeminal neuralgia (tic douloureux). It should not be used preventively during periods of remission. In some patients, Tegretol has relieved glossopharyngeal neuralgia. For patients who fail to respond to Tegretol, or who are sensitive to the drug, recourse to other accepted measures must be considered. Tegretol is not a simple analgesic and should not be used to relieve trivial facial pains or headaches.
- b) Tegretol has been found useful:
- 1. in the management of psychomotor (temporal lobe) epilepsy and,
- as an adjunct, in some patients with secon 2. dary or partial epilepsy with complex symp-tomatology or secondarily generalized seizures, when administered in combina-
- tion with other antiepileptic medication. 3. as an alternative medication in patients with generalized tonic-clonic seizures who are experiencing marked side effects or fail to respond to other anticonvulsant drugs.

Tegretol is essentially ineffective in controlling petit mal, minor motor, myoclonic and pre-dominantly unilateral seizures, and does not prevent the generalization of epileptic discharge.

Contraindications Tegretol should not be administered to patients with a history of hepatic disease or serious

blood disorder Tegretol should not be administered immediately before, in conjunction with, or immediately after a monoamine oxidase inhibitor. When it seems desirable to administer Tegretol to a patient who has been receiving an MAO inhibitor, there should be as long a drug-free interval as the clincal condition allows, but in no case should this be less than 14 days. Then the dosage of Tegretol should be low initially, and increased

very gradually. Tegretol should not be administered to patients presenting atrioventricular heart block Sate use in pregnancy has not been established. Therefore, Tegretol should not be administered during the first three months of pregnancy. Tegretol should not be given to women of child-bearing potential unless, in the opinion of the physician, the expected benefits to the patient outweigh the possible risk to the foetus (See Reproductive Studies). Because of demonstrated toxicity in nursing animals, Tegretol should not be administered to nursing mothers. Because of the similarity of chemical structure,

Tegretol should not be administered to patients with known hypersenitivity to any of the tricyclic compounds, such as amitriptyline, trimipramine, impramine, or their analogues or metabolites. Warnings

Although reported infrequently, serious adverse effects have been observed during the use of Tegretol. Agranulocytosis and aplastic anemia have occurred in a few instances with a fatal outcome. Leucopenia, thrombocytopenia and hepatocellular and cholestatic jaundice have also been reported. It is, therefore, important that Tegretol should be used carefully and close clinical and fre-quent laboratory supervision should be maina tained throughout treatment in order to detect as early as possible signs and symptoms of a possible blood dyscrasia.

Long-term toxicity studies in rats indicated a potential carcinogenic risk. Therefore, the possible risk of drug use must be weighed against the potential benefits before prescribing carbamazepine to individual patients. Precautions

Monitoring of Haematological and Other Adverse

Reactions: Complete blood studies, including platelet counts, and evaluation of hepatic and renal function and urinalysis should be carried out before treatment is instituted. Careful clinical and laboratory supervision should be maintained throughout treatment, including frequent perfor mance of complete blood counts, in order to detect any early signs or symptoms or blood dyscrasia. Should any signs or symptoms or abnormal laboratory findings suggestive of blood dyscrasia or liver disorder occur, Tegretol should be immediately discontinued until the case is carefully reassessed. Urinary Retention and Increased Intraocular

Pressure: Because of its anticholinergic action, Tegretol should be given cautiously, if at all, to patients with increased intraocular pressure or urinary retention. Such patients should be followed closely while taking the drug. Occurrence of Behavioural Disorders: Because it is closely related to the other tricyclic drugs, there is some possibility that Tegretol might activate a latent psychosis, or, in elderly patients, produce agitation or confusion, especially when combined with other drugs. Caution should also be exercised in alcoholics.

Use in Patients with Cardiovascular Disorders. Tegretol should be used cautiously in patients with a history of coronary artery disease, organic heart disease, or congestive failure. If a defective conductive system is suspected, an E.K.G. should be performed before administering Tegretol, in order to exclude patients with atrioventricular block. Use in Patients taking Oral Contraceptives:

women under treatment with Tegretol, the reliability of oral contraceptives may be adversely affected; such patients should accordingly be advised to use some alternative, non-hormonal method of contraception.

Driving and Operating Hazardous Machinery: Because dizziness and drowsiness are possible side effects of Tegretol, patients should be warned about the possible hazards of operating machinery or driving automobiles.

Adverse Reactions

The reactions which have been most frequently reported with Tegretol are drowsiness, unsteadiness on the feet, vertigo, dizziness, gastrointestinal disturbances, and nausea. These reactions usually occur only during the initial phase of therapy. They have rarely necessitated discontinuing Tegretol therapy, and can be minimized by initiating treatment at a low dosage

The more serious adverse reactions observed are the haematologic, hepatic, cardiovascular and dermatologic reactions, which require discontinuation of therapy. The following adverse reactions have been

reported:

Haematological reactions: Transitory leucopenia. eosinophilia, leucocytosis, thrombocytopenic purpura, agranulocytosis, macrocytic anemia and aplastic anemia. In a few instances, deaths have occurred.

Hepatic disturbances: During the long-term administration of Tegretol abnormalities in liver function tests and cholestatic or hepatocellular jaundice have been observed. Dermatological reactions: The following reactions

occurred during treatment with Tegretol: skin sensitivity reactions and rashes, erythematous rashes, pruritic eruptions, urticaria, photosensitivity, pigmentary changes, neurodermatitis and in rare cases Stevens-Johnson syndrome, exfoliative dermatitis, alopecia, diaphoresis, erythema multiforme, erythema nodosm, and aggravation of disseminated lupus erythematosus. Neurological reactions: The reactions reported as occurring during treatment with Tegretol include vertigo, somnolence, disturbances of coordination, confusion, headache, fatigue, blurred vision, transient diplopia and oculomotor disturbances, speech disturbances, abnormal involuntary movements and increase in motor seizures. In addition, peripheral neuritis and paresthesia, depression with agitation, talkativeness,

nystagmus, and tinnitus have been reported but only very rarely. There have been some reports of paralysis and other symptoms of cerebral arterial insufficiency but no conclusive relationship to the administration of Tegretol could be established.

Cardiovascular systems: Recurrence of throm-bophlebitis in patients with a prior history of thrombophlebitis, congestive heart failure, aggravation of hypertension, Stokes-Adams in patients with AV block, hypotension, syncope and collapse, edema, aggravation of coronary artery disease. Some of these complications (including myocardial infarction and arrhythmia) have been associated with other tricyclic compounds. Genitourinary reactions: Urinary frequency, acute urinary retention, oliguria with elevated blood pressure, and impotence, Elevation of BUN, albuminuria and glycosuria also have been observed.

Digestive tract: Disturbances associated withn Tegretol therapy have included nausea, vomiting, gastric or abdominal discomfort, diarrhoea, anorexia and dryness of the mouth and throat, glossitis and stomatitis

Eyes: There is no conclusive evidence that Tegretol produces pathological changes in the cornea, lens or retina. However, it should be recognized that many phenothiazines and related drugs have been shown to cause eye changes. By analogy, periodic eye examinations, including slitlamp fundoscopy and tonometry, are recommended.

Other reactions reported during treatment with Tegretol include fever and chills, lymphadenopathy, aching joints and muscles, leg cramps and conjunctivitis

Dosage and Administration

Use in Epilepsy (see Indications): A low initial daily dosage with a gradual increase in dosage is advised. Dosage should be adjusted to the needs of the individual patient. Adults and Children over 12 years of age: Initially,

100 to 200 mg once or twice a day depending on the severity of the case and previous thera-peutic history. The initial dosage is progressively up to 600 mg daily. The usual optimal dosage is 600 mg daily, but occasionally dosage up to 800 to 1000 mg have been used for short periods. As soon as disappearance of seizures has been obtained and maintained, dosage should be reduced very gradually until a minimum effective dose is reached.

Use in-trigeminal neuralgia: The initial daily dosage should be small; 200 mg, taken in two doses of 100 mg each is recommended. The total daily dosage can be increased by 200 mg per day until relief of pain is obtained. This is usually achieved at a dosage between 200 and 800 mg daily, but occasionally up to 1200 mg per day may be necessary. As soon as relief of pain has been obtained and maintained, progressive reduction in dosage should be attempted until a minimum effective dosage is reached. Because trigeminal neuralgia is characterized by periods of remission, attempts should be made to reduce or discontinue the use of Tegretol at intervals of not more than 3 months, depending upon the individual clinical course. Prophylactic use of the drug in trigeminal

Tegretol should be taken in two or three divided doses daily, with meals whenever possible.

Dosage Forms

Tegretol is available as a 200 mg white, round, flat bevelled edge single-scored tablet, engraved with Geigy signet.

Availability Bottles of 50 and 500 tables. Protect from heat and humidity.

Full information available on request.

Geigy Mississauga, Ontario

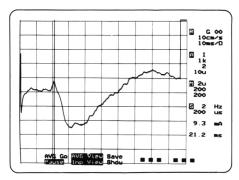
L5N 2W5



See page xiv


Neuromatic® 2000

Highly Advanced 2-Channel Neuro-Myograph for Clinical EMG and Evoked Response

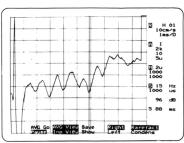


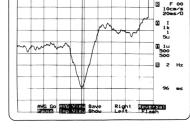
DISA – world leaders in electromyographical equipments – has created the highly advanced Neuromatic[®] 2000 for handling all electromyography measurements occurring in practice, together with evoked response examinations.

- ★ Microprocessor control of all parameters and functions
- ★ 10 investigation programs with preselectable settings
- ★ Patient isolated preamplifiers with high sensitivity
- ★ Impedance test of electrodes
- ★ 2-channel normalized averager
- ★ Alpha-numeric display of settings, measuring values and calculations on built-in video monitor or slave monitor
- ★ Markers for measurement of amplitude, latency and duration
- ★ Incorporates stimulators for evoked response — visual, auditory and somatosensory











DISA ELECTRONICS LTD. 140 Shorting Road, Scarborough, Ontario, M1S 3S6, Canada Phone: (416) 298-2091 — Telex: 065-25137



For the management of Vertigo

Proven efficacy

"(Serc) is now a proven, useful therapeutic agent in the treatment of Ménière's disease, especially in the control of vertigo."¹

Restores vestibular responses

"In a preliminary trial (Wilmot 1971) using objective testing of both auditory and vestibular function... the results showed statistical significance in favour of Serc."²

Reduced severity of episodic vertigo

"... a significant improvement in favour of the drug (Serc) with regard to vertigo, tinnitus and deafness. Vertigo was the most responsive symptom."¹

Well tolerated

"No adverse reactions were observed."1

REFERENCES:

1 Frew, I.J.C. et al: Postgrad. Med. J.; 52:501-503, 1976. 2 Wilmot, T.J. et al: J. Laryng. Otol; 9:833-840, 1976.

PRESCRIBING INFORMATION:

INDICATIONS: SERC may be of value in reducing the episodes of vertigo in Meniere's disease. No claim is made for the effectiveness of SERC in the symptomatic treatment of any form of vertigo other than that associated with Meniere's disease.

DOSAGE AND ADMINISTRATION: The usual adult dosage has been one to two tablets (4 mg. each) administered orally three times a day.

Recommended starting dose is two tablets three times daily. Therapy is then adjusted as needed to maintain patient response. The dosage has ranged from two tablets per day to eight tablets per day. No more than eight tablets are recommended to be taken in any one day.

SERC (betahistine hydrochloride) is not recommended for use in children. As with all drugs, SERC should be kept out of reach of children.

CONTRAINDICATIONS: Several patients with a history of peptic ulcer have experienced an exacerbation of symptoms while using SERC. Although no causual relation has been established SERC is contraindicated in the presence of peptic ulcer and in patients with a history of this condition. SERC is also contraindicated in patients with pheochromocytoma.

PRECAUTIONS: Although clinical intolerance to SERC by patients with bronchial asthma has not been demonstrated, caution should be exercised if the drug is used in these patients. USE IN PREGNANCY: The safety of SERC in pregnancy has not been established. Therefore, its use in pregnancy or lactation, or in women of childbearing age requires that its potential benefits be weighed against the possible risks.

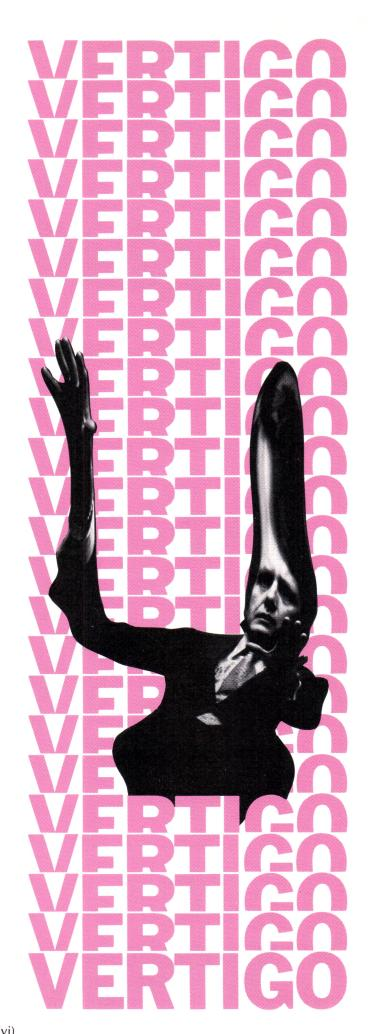
ADVERSE REACTIONS: Occasional patients have experienced gastric upset, nausea and headache.

PAAB

HOW SUPPLIED: Scored tablets of 4 mg each in bottles of 100 tablets. Full prescribing information available on request.







BSandomigran® DS 1 mg pizotyline (Double Strength)

Brief Prescribing Information

Since vascular headache is a paroxysmal but basically chronic disorder, treatment must extend over an adequate period of time in order to obtain maximal benefit. While some patients have responded rather quickly, most investigators agree that a four-week trial period should be instituted to determine the true efficacy of pizotyline in specific cases. The periodic nature of the disorder will have to be considered in determining when and for how long therapy should be maintained. Since some investigators have observed a change in headache pattern after several months of therapy, a drug-free interval is advisable to reassess the necessity of continuing treatment. The dosage should be reduced gradually during the last two weeks of each treatment course to avoid a "headache rebound

Contraindications: Anticholinergic, agents, pizotyline, are contraindicated in patients taking monoamine oxidase inhibitors, and in patients with pytoroduodenal ob-struction and stenosing pytoric ulcer. Pizotyline is also contraindicated for patients who have a known sensitivity to the drug. Until further studies are completed, the drug is not

recommended for children under the age of twelve. Warnings and precautions: Since drowsiness may occur with pizotyline, sensitive patients should be cautioned against activities requiring rapid and precise response (i.e. driving an automobile or operating dangerous machinery) until their response to the drug has been determined. Since the effects of antihistamines can potentiate those of other drugs affecting the central nervous system, patients should be cau-tioned against drinking alcoholic beverages or taking hypnotics, sedatives, psychotherapeutic agents or other drugs with CNS depressant effects during pizotyline therapy. Administer pizotyline with caution to patients with narrow angle glau-coma or with urinary retention (e.g. prostatic hypertrophy).

Since it is desirable to keep drug administration to a minimum during pregnancy, pizotyline should be given only when the benefits derived from treatment exceed the possible risks to mother and fetus.

Some patients developed tolerance to pizotyline with prolonged use of the drug. An increase in dosage may overcome this tolerance.

After prolonged use, hepatotoxic effects might occur and patients should be advised to report for adequate laboratory evaluation. Patients with diabetes, cardiovascular disease and known or

suspected impaired renal or hepatic function should be given pizotyline with caution, and appropriate laboratory tests should be done at regular intervals.

Lens opacities occurred in two cases, but did not appear to be drug-related. However, it is recommended that any impairment in vision be reported to the attending physician for further investigation.

Dosage: Days 1-4: ½ DS tablet increasing to 1 DS tablet at bedtime. Days 5-28: increasing to between 1 and 2 DS tablets per day and, if necessary, gradually up to 6 DS tablets a day in divided doses

Side effects: Increased appetite, weight gain, and drowsi-ness are the most frequent side effects. An appropriate diet should be recommended by the physician for patients benefiting from the drug but gaining excessive weight. A gradual in-crease in the dosage of pizotyline is recommended to minimize or reduce the incidence of drowsiness. The following adverse effects have been observed less frequently in relation to the aforementioned reactions: fatigue, nausea, dizziness, head-ache, confusion, edema, hypotension, depression, weakness, epigastric distress, dry mouth, nervousness, impotence and muscle pain.

Composition: Each single-scored white DS tablet contains 1 mg of pizotyline as the hydrogen malate. Supplied 1 mg scored DS (Double Strength) tablets in bottles

of 100.

Complete prescribing information available to physicians and pharmacists on request.

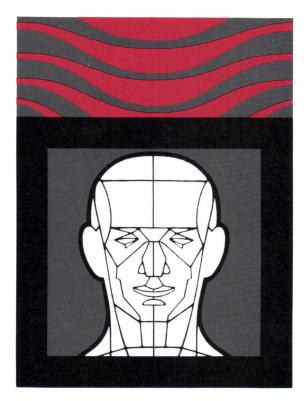
REFERENCES:

- HEFEHENCES:
 Sicuteri, F., et al., An antaminic drug, BC-105, in the prophylaxis of migraine. Int. Arch. Allergy., 1967; 31:78-93.
 Schaer, J., BC-105, A new serotonin antagonist in the treatment of migraine. Headache, 1970; 10:67-73.
 Schaer, J., Experience with BC-105 in the treatment of mi-graine., In: Proceedings of the Int. Headache Symposium, Elsi-nore, Denmark, Dalessio, D. et al. (eds)., Basel, Switzerland, Sandoz Inc. The American Association for the Study of Headache and The Danish Migraine Society, 1971; 185-187.
 Behan, P.O., Pizotifen in the treatment of severe recurrent headache, Single and divided dose therapy compared, Brit. J. Clin. P. Pract., 1982; 36:13-17.
- Clin. P. Pract., 1982; 36:13-17.

SANDOMIGRAN DS **MAINTENANCE THERAPY HELPS PREVENT RECURRING HEADACHES**

Taken daily for at least four weeks, Sandomigran DS can prevent, not relieve recurring headaches.

Sandomigran can reduce the frequency, severity and duration of vascular or mixed headaches^{1, 2}. For many patients, Sandomigran has stopped throbbing headaches altogether^{2, 3}.



DOUBLE STRENGTH DS TABLETS IMPROVE COMPLIANCE.

With fewer tablets to take, patients find it easier to comply with maintenance therapy. With a half-life of 23 hours⁴, treatment can be initiated H.S. And dosage may be increased, up to six D.S. tablets in divided doses per day. (See prescribing information).





Sandoz Canada Inc. Dorval, Québec H9R 4P5





PAAB CCPP

Some drugs are just too important to allow substitution



The original carbamazepine for the treatment of epilepsy. Because there is no substitute for experience.

Yours or Ours.





https://doi.org/10.1017/S0317167100044814 Published online by Cambridge University Press