

### Capillary Tubes and Laboratory Supplies for X-Ray Diffraction Use

**Kodak** Direct Exposure Film especially developed for X-ray diffraction analysis. Available in 35mm x 20m rolls and in 50 sheet boxes.

**Polaroid XR-7** High Speed X-Ray Diffraction Cassettes for Laue and Precession Photography, and Polaroid 3000 Speed Film, Type 57, in singleexposure packets.

Polaroid Lect Frim Holder Pol Alleptable Land Model Model® 57-4

CAPILLARY TUBES Special Glass and Quartz in 15 sizes from 0.1mm to 3.5mm O.D. Uniform 89mm length and funnel shaped at the top. 0.01mm wall thickness.

Manufacturers of Fine X-Ray Diffraction Equipment For Over 45 Years 15 TECH CIRCLE, NATICK, MA 01760, U.S.A. TELEPHONE: (508) 655-4610 PD21 1-800-323-9645

### Attend an ICDD Short Course & Workshop



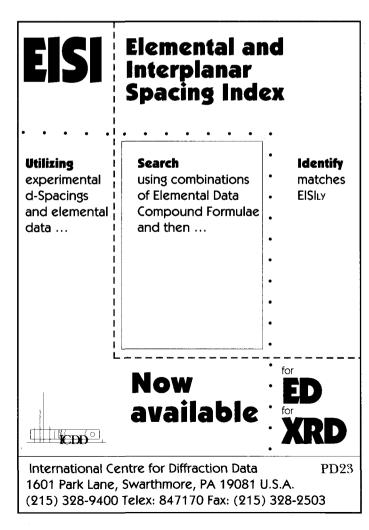
- Learn to identify/characterize crystalline substances using powder diffraction data.
- Build proficiency in interpretation of experimental powder data especially using the *Powder Diffraction File.*
- Hands on work sessions ... manual & computer search methods ... comprehensive work book provided.





**PD22** 

For further information contact: Ms. Josephine Felizzi JCPDS-ICDD 1601 Park Lane, Swarthmore, PA 19081 USA (215) 328-9400 Telex: 847170




### **Supplier Source Directory**

Tell the powder diffraction community about . . . your services, catalogs, new products, excess equipment in the Supplier Source Directory.

Low Cost.

Easy to use.

Business card format.



Powder Diffraction announces the Supplier Source Directory – designed for use by those who wish to make known their special services to the X-ray diffraction community. Rates are modest (no discounts for agencies), beginning at \$125.00 for one insertion (business card size).

For details please write or call Mary M. Rossi, Advertising Manager, JCPDS-ICDD at Swarthmore. (215-328-9403).

#### Advertisers in Powder Diffraction December 1990 Volume 5 Number 4

Company	Page Number	PD Number
Charles Supper Company	VII	PD7
Charles Supper Company	XVII	PD21
Dapple Systems	XIV	PD16
Enraf Nonius	IX	PD10
Fein-Marquart Associates	XIII	PD15
Gem Dugout	XVII	PD20
inel Instrumentation Electronique	IV IV	PD4
Ital Structures	VIII	PD9
ICDD - EISI	XVIII	PD23
ICDD - For 1990/91	XIV	PD17
ICDD - PC-PDF CD-ROM	XV	PD18
ICDD - Schools	XVIII	PD22
ICDD - Set 35-36	Х	PD12
Materials Data, Inc.	X	PD11
Philips	Back Cover	PD25
PICXAM	XII	PD14
Radix Instruments	VI	PD6
Rigaku, U.S.A.	Inside Back Cover	PD24
Scintag, Inc.	V	PD5
Seifert X-Ray Corporation	XVI	PD19
Siemens	Inside Front Cover	PD1
Siemens	Ι	PD2
Sietronics Pty. Ltd.	XI	PD13
SPEX	II	PD3
Steuerungstechnik	VII	PD8

Powder Diffraction, Vol. 5, No. 4, December 1990

Powde	er Diffra	action R	e <mark>ader R</mark> e	ply Caro	d — Vo	lume 5, I	Number	• 4, Dec.	1 <b>990</b>
Adverti	iser's Info	rmation:	Circle Nun	nber					
2D1	PD2	PD3	PD4	PD5	PD6	PD7	PD8	PD9	PD10
PD11	PD12	PD13	PD14	PD15	PD16	PD17	PD18	PD19	PD20
PD21	PD22	PD23	PD24	PD25	PD26	PD27	PD28		
Jame/ nstitut address City Countr	APD Type Common — Elect Microfiche Title ion Comp s y enter my s	Data Base Phases Sea ron Diffrac e Package any	n for	l h/Match 	Book Forn Education NIST Crys	m X-ray Da 1al Package Microcco stal Data	es omputer Se  Phone p	Short	SI Index ch Course:
the : <b>Other a</b> <b>○ \$65.</b> <b>Cype o</b> : <b>○</b> Acae Name/	Philippine <b>mnual sub</b> 00 (U.S. d <b>f subscrip</b> e demic [] Title	s, Indones scriptions ollars) tion: Governm	□L: lent □M	ea. ibrary Rate lanufactur	e □\$85.0	00 (U.S. do ersonal	ollars) □ Other		
	-								
Addres	s					Phoi			
City					State		Z		
	у								
Charge	y • □Visa		sterCard						
		ubscriptio	-				Credit C	ards now a	accepted
Pow	vder ]	Diffra	ction						
							,		
□ U.S. □ Libr □ Far 1 Nihe	& Canada ary Rate East Rate onbashi, C	\$85.00 Write huo-ku, To	990 (U.S. dolla: (U.S. dolla: Sanyo Info okyo 103, Ja ia and Kore	rs) rmation S pan for su					
Other a	annual sub	scriptions	: 1990				11an-\		
	00 (U.S. d f subscript			ibrary Rate	e ∐\$85.0	00 (U.S. do	ollars)		
Acae	demic [	⊔on: ∃Governm	ent 🗆 M	lanufactur	ing 🗆 Pe	ersonal	□Other		
	-	, ,							
Addres									
			sterCard						
			sterCaru						
, annoc	· •						LAP.	~an	

## TRUE MICRO DIFFRACTION IN 3 - D

### Down to 11 $\mu$ m Dia. or 5 $\mu$ g Quantity

X-ray diffraction analysis of extremely small areas or extremely small samples can now be done with ease with the Rigaku PSPC/MDG. Three axis ( $\omega$ ,  $\chi$  and  $\phi$ ) sample oscillation solves the problem of spotty patterns from only a few crystal grains of micro samples. The curved position sensitive detector allows simultaneous measurement of a 2 $\theta$  range of 0 to 150 degrees. This minimizes the time required for data collection and produces high detection sensitivities for micro samples. A few highlights:

- **3** axis ( $\omega$ ,  $\chi$  and  $\phi$ ) oscillation
- Simultaneous 0 to 150 degrees data collection
- Easy sample alignment

21

- Selection of x-ray sources
- Selection of computer processing

- Motorized X-Y-Z sliding stage (optional)
- 35 mm camera kit (optional)
- TV camera for remote viewing (optional)
- Can be added to an existing x-ray diffraction unit


Rigaku's expertise in the design and manufacture of x-ray sources and accessories is unsurpassed. For more information — give us a call !

### X-ray... our only business

### Rigaku

Rigaku/USA, Inc., Northwoods Business Park, 200 Rosewood Dr., Danvers, MA 01923 Phone (508) 777-2446 ■ FAX (508) 777-3594

# From now on all other powder diffractometers will be measured against this one.



It's the new Philips PW1800.

It's the most advanced system of its type available anywhere. It's also the most versatile and the easiest to operate.

It's designed for easy, automatic measurement of a wide range of sample types in a variety of forms and quantities including powders, clays, pastes and filters. Built-in electronics control and supervise all diffractometry functions to assure reliability. What's more, the PW1800 actually monitors itself to see that it is functioning properly. And alerts the operator if it senses trouble ahead. In fact, everything about this new system has been engineered to simplify operation.

Even its appearance underscores its uniqueness. It's totally enclosed, totally integrated to assure complete radiation and contamination protection. Which means it can be installed safely and quickly in the laboratory or on the production line. And among the things you don't see in this unique system is the newly developed, permanently-aligned goniometer that combines ease of operation with high precision and outstanding analytical performance. Built-in robotics for sample handling. And a new, highly-efficient generator that not only requires less space, but actually reduces power consumption as well.

It's the new Philips PW1800. It's the new standard of the industry. And it's backed by the worldwide support resources of the Philips organization.

For complete details, contact:

Philips Electronic Instruments, Analytical X-Ray Group, 85 McKee Drive, Mahwah, NJ 07430, Tel. (201) 529-3800.

(Outside U.S.A.) Philips Scientific & Analytical Equipment, Industrial & Electro-acoustic Systems, Lelyweg 1, 7602 EA Almelo, The Netherlands. Tel (31) 5490-39911.

