CAMBRIDGE

JOURNALS

animal

Published for The Animal Consortium www.animal-journal.eu



Jean Noblet, INRA, Rennes-St Gilles, France


animal publishes original cutting-edge research, 'hot' topics and horizon-scanning reviews on animal-related aspects of the life sciences at the molecular, cellular, organ, whole animal and production system levels.

The main subject areas include: breeding and genetics; nutrition; physiology and functional biology of systems; behaviour, health and welfare; farming systems, environmental impact and climate change; product quality, human health and well-being.

For free online content visit: http://journals.cambridge.org/anmsample

Free email alerts

Keep up-to-date with new content http://journals.cambridge.org/anm-alerts



animal

is available online at: http://journals.cambridge.org/anm

To subscribe contact Customer Services

Americas:

Phone +1 (845) 353 7500 Fax +1 (845) 353 4141 Email subscriptions_newyork@cambridge.org

Rest of world:

Phone +44 (0)1223 326070 Fax +44 (0)1223 325150 Email journals@cambridge.org

Price Information

is available at: http://journals.cambridge.org/anm




JOURNALS

British Journal of Nutrition

Published on behalf of The Nutrition Society

Editor-in-Chief

P.C. Calder, University of Southampton, UK



journals.cambridge.org/bjn

Submit your article online **bjn.msubmit.net**

Register for free content alerts journals.cambridge.org/bjn-alerts



Impact Factor 3.013

Ranked **19/72**Nutrition and Dietics

2011 Journal Citation Reports®

To subscribe contact Customer Services

Cambridge:

Phone +44 (0)1223 326070 Fax +44 (0)1223 325150 journals@cambridge.org

New York:

Phone +1 (845) 353 7500 Fax +1 (845) 353 4141 subscriptions_newyork@cambridge.org



CAMBRIDGE

JOURNALS

Epidemiology and Infection

Editor-in-Chief

Norman Noah, London School of Hygiene and Tropical Medicine, UK


Epidemiology and Infection publishes original reports and reviews on all aspects of infection in humans and animals. Particular emphasis is given to the epidemiology, prevention and control of infectious diseases. The field covered is broad and includes the zoonoses, tropical infections, food hygiene, vaccine studies, statistics and the clinical, social and public health aspects of infectious disease. Papers covering microbiology and immunology, which have an epidemiological relevance, are part of this broad field. Papers come from medical and veterinary scientists worldwide. It has become the key periodical in which to find the latest reports on recently discovered infections and new technology. For those concerned with policy and planning for the control of infections, the papers on mathematical modelling of epidemics caused by historical, current and emergent infections, will be of particular value.

Price information

is available at: http://journals.cambridge.org/hyg

Free email alerts

Keep up-to-date with new material – sign up at http://journals.cambridge.org/alerts



Epidemiology and Infection

is available online at: http://journals.cambridge.org/hyg

To subscribe contact Customer Services

in Cambridge:

Phone +44 (0)1223 326070 Fax +44 (0)1223 325150 Email journals@cambridge.org

in New York:

Phone +1 (845) 353 7500 Fax +1 (845) 353 4141 Email subscriptions_newyork@cambridge.org

For free online content visit: http://journals.cambridge.org/hyg



JOURNALS

Journal of Helminthology

Editor

John Lewis, Royal Holloway, University of London, UK

Journal of Helminthology publishes original papers and review articles on all aspects of pure and applied helminthology, particularly those helminth parasites of environmental health, medical or veterinary importance. Research papers on helminths in wildlife hosts, including plant and insect parasites, are also published along with taxonomic papers contributing to the systematics of a group. The journal will be of interest to academics and researchers involved in the fields of human and veterinary parasitology, public health, microbiology, ecology, epidemiology and biochemistry.

Price information

is available at: http://journals.cambridge.org/jhl

Free email alerts

Keep up-to-date with new material – sign up at http://journals.cambridge.org/jhl-alerts



Journal of Helminthology is available online at: http://journals.cambridge.org/jhl

To subscribe contact Customer Services

in Cambridge:

Phone +44 (0)1223 326070 Fax +44 (0)1223 325150 Email journals@cambridge.org

in New York:

Phone +1 (845) 353 7500 Fax +1 (845) 353 4141 Email subscriptions_newyork@cambridge.org

For free online content visit: http://journals.cambridge.org/jhl



JOURNALS

Parasitology

Editor-in-Chief

R. S. Phillips, University of Glasgow, UK

Parasitology is an important specialist journal covering the latest advances in the subject. It publishes original research and review papers on all aspects of parasitology and host-parasite relationships, including the latest discoveries in parasite biochemistry, molecular biology and genetics, ecology and epidemiology in the context of the biological, medical and veterinary sciences. Included in the subscription price are two special issues which contain reviews of current hot topics in parasitology, one of which is the proceedings of the annual Symposium of the British Society for Parasitology, while the second, covering areas of significant topical interest, is commissioned by the editors and the editorial board.

Price information

is available at: http://journals.cambridge.org/par

Free email alerts

Keep up-to-date with new material — sign up at http://journals.cambridge.org/par-alerts



is available online at: http://journals.cambridge.org/par

To subscribe contact Customer Services

in Cambridge:

Phone +44 (0)1223 326070 Fax +44 (0)1223 325150 Email journals@cambridge.org

in New York:

Phone +1 (845) 353 7500 Fax +1 (845) 353 4141 Email subscriptions_newyork@cambridge.org

For free online content visit: http://journals.cambridge.org/par



CAMBRIDGE

JOURNALS

World's Poultry Science Journal

Published on behalf of The World's Poultry Science Association

Editor

Lucy Waldron, LWT Animal Nutrition Ltd, New Zealand

World's Poultry Science Journal provides authoritative reviews in poultry science and an international forum for the exchange and dissemination of information including research, education and industry organisation. Each issue includes poultry industry-related news, regional reports on global developments in poultry, reports from specialist scientific working groups, book reviews, association news and a calendar of forthcoming events.

Coverage includes breeding, nutrition, welfare, husbandry, production systems, processing, product development, physiology, egg and meat quality, industry structure, economics and education.

The journal is of interest to academics, researchers, students, extension workers and commercial poultry producers.

Submit your research online http://mc.manuscriptcentral.com/wpsj

For free online content visit: http://journals.cambridge.org/wpssample



World's Poultry Science Journal is available online at: http://journals.cambridge.org/wps

To subscribe contact Customer Services

Americas:

Phone +1 (845) 353 7500 Fax +1 (845) 353 4141 Email subscriptions_newyork@cambridge.org

Rest of world:

Phone +44 (0)1223 326070 Fax +44 (0)1223 325150 Email journals@cambridge.org

Free email alerts

Keep up-to-date with new content http://journals.cambridge.org/wps-alerts



Notes for Authors

Animal Health Research Reviews provides an international vehicle for the publication of reviews and commentaries on all aspects of animal health. The Journal covers both infectious and non-infectious diseases in domestic and wild animals. Articles may be in-depth reviews of a specific aspect of a disease or pathogen, or may cover all aspects of a disease, but must include new findings or advance new concepts and hypotheses. The Journal publishes both solicited and unsolicited articles. Reviews will normally be 5000–6000 words in length. The Journal is also produced electronically and is available on the Internet. As a contributor you should note and follow the guidelines set out below.

Refereeing. All contributions are read by two are more referees to ensure both accuracy and relevance, and revision may thus be required before final acceptance. Authors are asked to submit the names and contact details (including E-mail address if available) of up to four potential referees for their paper. On acceptance, contributions are subject to editorial amendment to suit house style.

Copyright. Papers are accepted on the understanding that the work has been submitted exclusively to the journal and has not been previously published elsewhere unless otherwise stated. Authors will be supplied with a copyright form that must be completed and returned to the Publisher. It is the author's responsibility to ensure that permission has been obtained from the copyright owner to reuse any figures or illustrations from previously published work.

Preparation of manuscripts. You should write in clear and concise English. Spelling should follow Webster's American Dictionary. Authors whose native tongue is not English are assured that in-house editorial attention to their contribution will improve clarity to readers.

Manuscripts should be submitted in Word double line spacing with ample margins (at least 2.5 cm) on each side. Do not underline anything. Number every page. Italic should be used for Latin names of organisms and bold for headings. Standard abbreviations (e.g. Fig. and Figs) and SI units must be used. Upon acceptance, authors are requested to submit an electronic file of the final version of their paper.

Arrangement of papers

- Title page including the article title, author(s), affiliation(s), keywords and one author identified for correspondence (please include the full postal address, telephone and fax numbers, and an E-mail address where available).
- An indicative abstract that should not exceed 200 words. A short title of up to 45 characters should be provided as a running head.
- 3. Keywords (between three and eight).
- The text divided under appropriate headings.
- 5. Acknowledgements (if any).
- 6. References
- 7. Tables (at the end of the manuscript).
- 8. Legends to figures (group at the end of the manuscript).
- 9. Figures to be supplied as separate files.

Tables. Tables should be reduced to the simplest form, and should not be used where text or figures give the same information. They should be submitted at the end of the article. Each table must be accompanied by a clear and concise caption and must be cited in the text.

Figures. All figures must be cited in the text with appropriate captions supplied at the end of the manuscript after the References.

To ensure that your figures are reproduced to the highest possible standards, Cambridge Journals recommends the

following formats and resolutions for supplying electronic figures. Please ensure that your figures are saved at final publication size and are in our recommended file formats. Each file must be clearly labelled, Fig 1 etc. Following these guidelines will result in high quality images being reproduced in both the print and the online versions of the journal.

Line artwork.
Format: tif or eps

Colour mode: black and white (also known as 1-bit)

Resolution: 1200 dpi

Combination artwork (line/tone).

Format: tif or eps

Colour mode: grayscale (also known as 8-bit)

Resolution: 800 dpi

Black and white halftone artwork.

Format: tif

Colour mode: grayscale (also known as 8-bit)

Resolution: 300 dpi Colour halftone artwork.

Format: tif

Colour mode: CMYK

References. References should follow the Harvard system. Give the surnames and initials of all authors. Give journal titles in full.

Journal article. Shibata I, Mori M and Uruno K (1997) Experimental infection of maternally immune pigs with porcine reproductive and respiratory syndrome (PRRS) virus. Journal of Veterinary and Medical Science 60: 1–13.

Book chapter. Sanderson CJ (1999) Cytokines active on eosinophils. In: Makino S and Fukuda T (eds) Eosinophils: Biological and Clinical Aspects. Boca Raton: CRC Press, pp. 274–283.

Book. Dalton JP (1999) Fasciolosis. Wallingford: CABI Publishing.

Please ensure that references are complete and correct, i.e. that they include, where relevant, author name(s), article or book title, volume number, edition number, publisher, and page range.

Proofs. Correspondence and proofs for correction will be sent to the first named author unless otherwise indicated. The author will receive pdf proofs for checking, but only mostly errors of a typographical nature will be accepted. It is important that proofs be returned promptly. Authors may be charged for any alterations in excessive corrections.

Offprints. The main author will receive a complimentary PDF of the paper. Offprints may be ordered prior to publication in print.

Submissions of manuscripts

All manuscripts should be submitted using the Journal's upload page: http://journals.cambridge.org/AHR_Manuscript_Submission

This journal issue has been printed on FSC-certified paper and cover board. FSC is an independent, non-governmental, not-for-profit organization established to promote the responsible management of the world's forests. Please see www.fsc.org for information.

Animal Health Research Reviews - published by Cambridge University Press in collaboration with the Conference of Research Workers in Animal Diseases.

Animal Health Research Reviews

Volume 13 December 2 2012

Animal Health Research Reviews – the past 10 years
Carlton L. Gyles
Birds and bornaviruses
$\textit{Susan L. Payne, Pauline Delnatte, Jianhua Guo, J. \textit{Jill Heatley, Ian Tizard and Dale A. Smith} \;\; . \;\; 145$
Methicillin-resistant staphylococci: implications for our food supply?
M. Ellin Doyle, Faye A. Hartmann and Amy C. Lee Wong
Vaccine development for protecting swine against influenza virus
Qi Chen, Darin Madson, Cathy L. Miller and D. L. Hank Harris
Relevance of improved epidemiological knowledge to sustainable control of <i>Haemonchus contortus</i> in Nigeria
M. B. Bolajoko and E. R. Morgan
Climate change and animal diseases: making the case for adaptation
Sigfrido Burgos Cáceres



