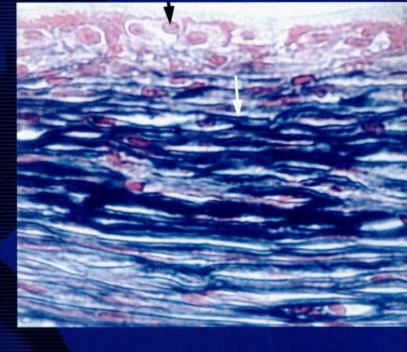
August 1997 The Journal of

Laryngology & Otology

Morrell Machemie & Norris Wolflandse



features:

Primary tumours of the vestibule and inner ear

Intra-operative facial nerve monitoring

Nasopharyngeal carcinoma: clinical trends

Evaluation of velopharyngeal function

Role of surgery in tuberculous mastoiditis

Edited by Neil Weir and Guy Kenyon

Assistant Editors Carol Wengraf, Richard Ramsden, David Proops, Valerie Lund, Henry Grant, Andrew Jones, Michael Rothera, Martin Bailey, Liam Flood, Patrick Bradley, Nick Jones & Iain Swan

Emeritus Advisor in Pathology Imrich Friedmann

Advisors in Pathology Brian Manners, Christopher Milroy & Lesley Smallman

Advisor in Audiology Linda Luxon

Advisors in Radiology Glyn Lloyd & Peter Phelps

Advisors in Statistics Anthony Hughes, Peter Kelly & Janine Gray

> Production Editors Gillian Goldfarb & Jennifer Almond





THE UNIVERSITY of LIVERPOOL

The Fifth British Head & Neck Surgery Course

Incorporating the XXXIIII Head and Neck Course

To be held at The University of Liverpool Liverpool, UK TUESDAY 20th – FRIDAY 23rd JANUARY 1998

This annual head and neck oncology course is aimed primarily at trainees requiring a knowledge of head and neck oncology. The course will also be of great use in both revision and updating the knowledge of more senior head and neck oncologists. It is suitable for otolaryngologists, oral and maxillofacial surgeons and plastic surgeons. It not only aims to give adequate knowledge for preparing for the Fellowship and Intercollegiate examinations but also to provide an up-to-date account of how to deal with the patient with head and neck cancer. It also aims to give a spectrum of current opinion but at the end of each session, there will be a summing up so that the general consensus of opinion can be given.

Unlike previous years, the course will include a guest speaker, Eugene Myers from Pittsburg,h who will give the Stell and Maran Head and Neck Foundation Lecture. It is envisaged that the speaker will take some part in the course generally, and will thus, add a new dimension to the course.

The emphasis of the course will be on short succinct, up-to-date lectures and brisk panel discussions followed by a summing up. Audience participation will be encouraged.

THE MAIN FACULTY: Mr P J Bradley, Mr D Howard, Professor A S Jones The faculty will also include various invited speakers from around the British Isles.

The course fee is £500

Further details from Mrs Linda Jones Department of Otolaryngology/Head & Neck Surgery The University of Liverpool, Duncan Building, Daulby Street LIVERPOOL L69 3GA Telephone: 0151 706 4051. Fax: 0151 706 4057



The Journal of Laryngology and Otology

(Founded in 1887 by MORELL MACKENZIE and NORRIS WOLFENDEN)

Edited by NEIL WEIR and GUY KENYON

Assistant Editors CAROL WENGRAF, RICHARD RAMSDEN, DAVID PROOPS, VALERIE LUND, HENRY GRANT, ANDREW JONES, MICHAEL ROTHERA, MARTIN BAILEY, LIAM FLOOD, PATRICK BRADLEY, NICK JONES & IAIN SWAN

Production Editors GILLIAN GOLDFARB & JENNIFER ALMOND

INSTRUCTIONS FOR AUTHORS

1. Original articles which have not been published elsewhere are invited and should be sent to the Editor. They are considered for publication on the understanding that they are contributed to this Journal solely. Reproduction elsewhere in whole or in part, is not permitted without the previous written consent of the Author and Editor and the customary acknowledgement must be made. Normally an original main article should not exceed 7500 words.

Longer articles or theses will be considered for publication as Supplements, at the expense of the authors or their employing authorities. 2. Manuscripts should be **typewritten** in **duplicate** on one side of the paper only (A4 297 3 210 mm) and double spaced, with wide margins.

Begin each component on a new page in the following sequence: title page, abstract, text, acknowledgements, references, tables and legends.

Title page-Titles should be short with names of the authors, higher degrees only. Details of the departments in which the authors work should be put lower down. An address for correspondence should be supplied together with the author who should receive this; this will ultimately appear beneath the list of references. Any change of address should be notified. If the paper was presented at a meeting, the details of this must be given and will be inserted at the bottom of the first page of printed script

(b) Abstract—This should contain not more than 150 words and include a statement of the problem, the method of study, results and conclusions; a 'summary' section should not be included in the main manuscript. No paper will be accepted without an abstract.

(c) Key Words-Only those appearing as Medical Subject Headings (MeSH) in the supplement to the Index Medicus may be used; where no appropriate word(s) are listed those dictated by common sense/usage should be supplied.

(d) Text-Suggested outline-(1) introduction, (2) materials and methods, (3) results, (4) discussion, (5) conclusion.

(e) Tables are adjuncts to the text and should not repeat material already presented.

Illustrations-Two sets of illustrations, one with each copy of the manuscript, must be submitted and all authors should remember that the single column width is (f) 80mm. One set of illustrations should, therefore, not exceed this width and they should ensure that the sential features are illustrated within this dimension. Coloured illustrations will be charged to authors, unless a special grant is authorized by the Editor.

Written permission from the publisher must be provided to the Journal in order to republish material with copyright elsewhere and also from the senior author where necessary. Consent to be obtained from a patient if a photograph of their face is to be reproduced.

(g) Measurements must be in metric units, with Système Internationale (SI) equivalents given in parentheses.

(h) References—For Journal articles, The Harvard system of recording references should be used, e.g. Green, C. and Brown, D. (1951) The tonsil problem. Journal of Laryngology and Otology 65: 33–38. A paper written by more than two authors should be abbreviated in the text, e.g. Green et al. (1951), but all the authors should be given in the list of references. The titles of all Journals should be given without abbreviation. References should be listed in alphabetical order; use of the Vancouver system will not be accepted.

For single-author books, the following style should be used: Green, C. (1951) The tonsil problem, 2nd Edition. vol. 1, Headley Brothers Ltd., Ashford, Kent, pp 33–38. For papers in multi-books with one or more editors, the reference should include the title of the chapter and the names of the editors, together with the number of the edition as e.g. Brown, D. (1951) Examination of the ear. In Diseases of the Ear, Nose and Throat. 2nd Edition. (White, A., Black, B., eds.), Headley Brothers Ltd., Ashford, Kent, pp 33-38.

It is most important that authors should verify personally the accuracy of every reference before submitting a paper for publication. The names of authors cited in the References should be given in alphabetical order.

(i) Drugs-The proper names of drugs must be used. One reference can be made to the brand name if it is felt to be important to the study.

() Financial disclosures -- In the submission letter to the Editor, the authors must list all affiliations with or financial involvement in, organizations or entities with a direct financial interest in the subject matter or material of the research discussed in the manuscript.

(k) Declaration. Each manuscript must be accompanied by a letter of declaration to be signed by each author to confirm that they have seen, read and approve the contribution bearing their name.

(1) Rejections—All manuscripts which are rejected will no longer be returned to the authors. Those submitting papers should, therefore, ensure that they retain at least one copy and the reference numbers, if any, of the illustrations. The only exception to this will be those manuscripts with colour illustrations which will be returned automatically by Surface Mail.

(m) Facsimile (FAX)-All authors should send a Facsimile number whenever possible to speed communication; this particularly applies to those outside the United Kingdom. Manuscripts with no visual illustrations (X-rays/pathology) may be sent by facsimile

3. Page proofs are sent to authors for corrections, which should be kept to a minimum; they must be clearly marked, and no extra matter added. Proofs should be returned within 5 days.

4. Orders for reprints must be sent when returning page proofs, and for this purpose special forms are supplied.

5. Editorial communications may be addressed to The Editor, Journal of Laryngology and Otology, c/o Headley Brothers Ltd., The Invicta Press, Ashford, Kent TN24 8HH, or sent by FAX (01483 451874).

6. The annual subscription is £110.00 Institutions & Libraries US\$250.00; £85.00 Individuals US\$195,50; £45.00 Registrars, Residents and Interns. (Those in training should submit a certificate from The Head of the Department giving details of their appointment; those who qualify must supply their home address for mailing direct). Claims to be made for missing issues within 6 months of each publication date.

7. Single copies of current or back numbers (when available) will be on sale at £12.00 each (including postage).

8. SUPPLEMENTS published at 'irregular' intervals with subscription, available separately on request

All subscriptions, advertising and business communications should be sent to the publishers, or subscription agents. 9.

Instructions for Occasional Articles

Review Articles. Articles of this type, preferably not exceeding 3,000 words will be considered but the author(s) are expected to be a recognized authority on the

Alternative arried out work of their own in the relevant field. Historical Articles. Articles of this type are generally encouraged, but it is obvious that they have to provide some new information or interpretation, whether it be about a well-known person or for example an instrument associated with him, but those from within a Hospital's own department who have made a hitherto less well-known contribution would be welcome.

Audit Articles. Articles should be of general audit interest-not specifically departmental. It should always be demonstrated that the 'audit cycle' has been completed

'Silence in Court'. Articles on medicolegal topics are welcome but a preliminary letter written beforehand is requested to ensure that the contribution would be appropriate.

Short Communications. This feature will be used on an occasional basis. Examples of material suitable for inclusion under this title would be, for example, a piece of work which was of clinical interest but had failed to produce findings which were of statistical significance; where an investigative technique has been applied to an allied field, not warranting a further in-depth description of its earlier application and methodology. Radiology in Focus. Short reports on cases in which the radiology has been crucial in the making of the diagnosis or the management of a particular case now appear on a monthly or bimonthly basis. This spot is to encourage clinicians and radiologists to produce material of particular interest in the specialty and to encourage cooperation in this field. Only presentations with first-class illustrations can be accepted and these must emphasize a problem of unusual clinical interest. Pathology in Focus. Articles which are of pathological interest with particular emphasis on the way the diagnosis was achieved now appear on a monthly basis. It is hoped that clinicians will involve their pathological interest with particular emphasis on the way the diagnosis was achieved now appear on a monthly or bimonthly basis. It is hoped that clinicians will involve their pathological interest with particular emphasis on the way the diagnosis was achieved now appear on a monthly or bimonthly basis. It is hoped that clinicians will involve their pathological interest with particular emphasis on the way the diagnosis was achieved now appear on a monthly or suprement the illustrations submitted. Only contributions of particular pathological interest will be accepted. Oncology in Focus. This new feature is for papers concerned with oncological treatment and investigation. Letters to the Editor. This feature has been re-introduced to give those who wish to comment about a paper previously published within the Journal, an opportunity to express their views. Wherever possible, the original author is ass

HEADLEY BROTHERS LTD, THE INVICTA PRESS, ASHFORD, KENT

© Journal of Laryngology and Otology Ltd., 1997 ISSN 0022-2151

Periodicals Postage Paid at Rahway N.J.

Portunates - Usage - au a Herrery N.J. Postmaster: Send address corrections to The Journal of Laryngology and Otology, c/o Mercury Airfreight International Ltd. Inc., 2323 Randolph Avenue, Avenel, N.J. 07001. Frequency of Publication: Monthly.

OTOLARYNGOLOGY, HEAD AND NECK SURGERY

BERLIN · GERMANY

12 - 15 NOVEMBER 1997

COURSE DIRECTORS:

Prof. Hans Scherer, M.D. Chairman of Otolaryngology Assoc. Prof. Sergije Jovanovic, M.D. Vice Chairman of the Department

UNIVERSITY MEDICAL CENTER BENJAMIN FRANKLIN FREIE UNIVERSITÄT BERLI

GUEST FACULTY

 Prof. H. P. Berlien, MD Department of Laser Medicine, Neukölln Hospital, Berlin, Germany Prof. M. Gross, MD Department of Phoniatrics, Freie Universität Berlin, Germany
Assoc. Prof. P. Gundlach, MD ENT Department, Ernst von Bergmannn Clinic, Potsdam, Germany Prof. Y. Krespi, MD ENT Department, Columbia University, New York, USA Prof. G. Motta Jr, MD Università degli Studi Napoli, Italy
C. Philipp, MD Department of Laser Medicine, Neukölln Hospital, Berlin, Germany
Prof. M. Remacle, MD ENT Department, Cliniques Universitaires U.C.L. de Mont-Godinne, Belgium

To register or for further information, please contact: Frau Arndt, Sekretariat, HNO Klinik. Universitätsklinikum Benjamin Franklin, FU-Berlin, Hindenburgdamm 30, 12200, B Telephone: +49 30 8445 2440 ··· Facsimile: +49 30 8445 4460

UNDER THE AUSPICES OF THE EUROPEAN LASER ASSOCIATION, THE DEUTSCHE GESELLSCHAFT FÜR LASERMEDIZIN AND THE OTOLARYNGOLOGISCHE GESELLSCHAFT ZU BERLIN

The Colorado MicroDissection Needle for Precision Electrosurgery

Tiny Tip...Huge Difference

Cut, dissect and cauterize with the ultrasharp tungsten tip for maximum precision and minimal tissue trauma...*with* dramatic reduction in bleeding, faster healing and reduced scarring.

The Colorado Needle

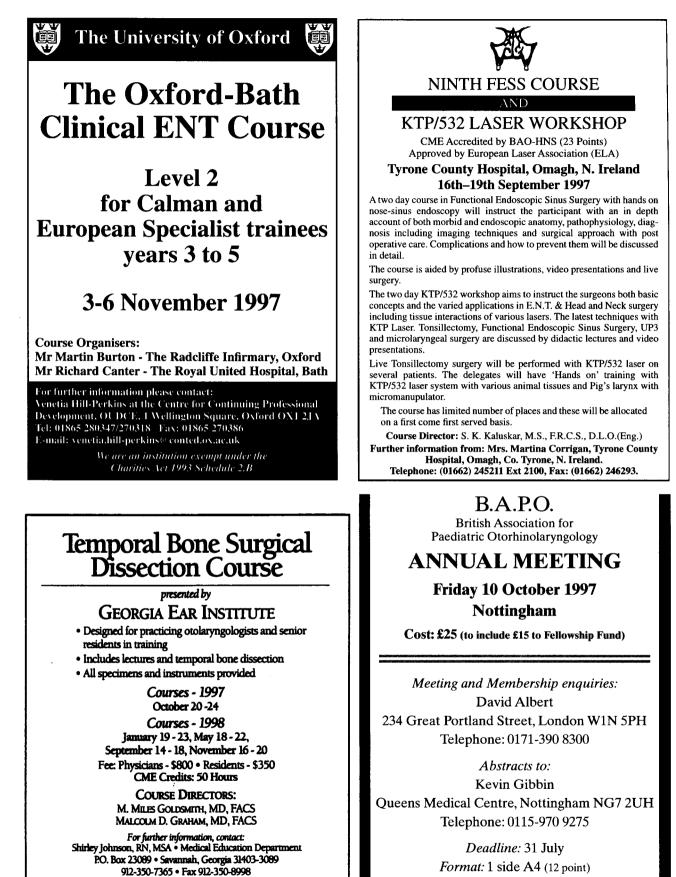


Ordinary Electro-Needle

Product information and surgical videotape available on request.




6851 Highway 73 · Evergreen, Colorado 80439 · Phone (303) 674-5447 · Fax (303) 674-1296 · E-mail: info@coloradobio.com Contact Colorado Biomedical for United Kingdom distributor information.





 $\frac{MEDICALCENTER}{SAVANNAH, GEORGIA USA}$

EVERY MONTH... THE BEST IN ENT



The Journal of Laryngology and Otology was the first British journal in the ENT field. Since 1887, it has remained the definitive information resource for surgeons, consultants and students. The Journal is run as a charity to promote education and knowledge in all spheres of Laryngology, Rhinology, Otology and related fields.

The JLO is very much an international journal with contributors from around the world and readers from over 80 countries.

The JLO contains main Articles, case reports and short communications from all over the world. Other contents include the quarterly book review, selected abstract service, and every ten years there is a comphrehensive index issue published. By subscribing to the JLO, you not only gain everyday access to this valuable source of information, but also assist in the promotion of excellence in the ENT domain.

To subscribe today fax +44 (0)1233 612345 with your credit card details.

The Journal of Laryngology and Otology

Journal of Laryngology and Otolo Headley Brothers Ltd, The Invicta Pres Tel: 01233 623131 Fax: 01233 612345	ss, Ashford, Kent TN24 8HH, UK
Please enter my subscription for Individual 1997 - £85 (U.S.\$195.50) 1998 - £90 (U.S.\$207) Institutional 1997 - £110 (U.S.\$250) 1998 - £120 (U.S.\$275) Registrars / Residents / Interns (Please send letter from tutor or head of department to confirm training status) 1997 - £45 (U.S.\$100) 1998 - £45 (U.S.\$100)	□ Bill me □ I enclose my cheque for £ made payable to The Journal of Laryngology & Otology □ Please charge £
Name: Address: Postcode: Payment to Journal of Laryngology and Otology by cheques in Sterling drawn on a London bank or U.S. dollars drawn on a U.S. bank.	Please allow up to 30 days for your order to be processed. MONEY BACK GUARANTEE The Journal of Laryngology and Otology will send you a full refund on the unexpired part of your subscription should you decide you do not wish to to continue your subscription. AUG 97

"... unique in its approach and absolutely essential. Those who have well worn copies of the first edition will find a treat awaiting them"

Charles H Krause, President, AAO, 1996–7

Professional Voice 2nd edition

The science and art of clinical care

Robert Thayer Sataloff, MD, DMA

Professor of Otolaryngology, Thomas Jefferson University, Philadelphia

- · world leading contributors
- double the size of the first edition
- packed with colour illustrations, figures and tables
- exhaustive and encyclopaedic coverage
- features much unpublished material
- includes over 150 pages of surgery

Completely updated, hugely expanded to over twice the size of the first edition. Professional Voice now extends to over 1300 pages – 68 chapters – giving a thorough understanding of every aspect of vocal performance and health in a single resource. Including much information never before published and now with over 150 pages of surgery, the book also includes invited contributions from some of the world's leading specialists to provide a fully rounded – indeed, encyclopaedic, treatment, all of which is supplemented and illuminated by over 150 superb colour illustrations, plus over 450 figures and tables.

June 1997 • 1380 pages • ISBN 1-56593-728-7 £215.00

Order your copy now from your normal supplier or order direct from Singular at the address below.

Act now! Call, write, fax or e-mail for more information. All products are sold with 30-day return guarantee for risk free ordering. Details of these, plus hundreds of other books, journals, videos, and other materials are detailed on our website: http://www.singpub.com Or just contact us for a free catalogue of publications.



Singular Publishing

19 Compton Terrace, London N1 2UN, England. Tel: +44 (0)171 359 9030 Fax: +44 (0)171 359 7150 E-mail: noclm@easynet.co.uk

Tel: 0191 565 6256 Fax: 0191 569 9202



ENT Department Woodford Williams Wing Sunderland Royal Hospital Kayll Road Sunderland SR4 7TP

ADVANCED SYMPOSIUM AND WORKSHOP ON SURGICAL VOICE RESTORATION FOLLOWING LARYNGECTOMY

Professor E. Blom • Mr P. Samuel • Mr F. Stafford

Venue: Van Mildert College, Durham

19th and 20th September 1997

The Department of Head and Neck Surgery, City Hospital, Sunderland presents an intensive and comprehensive two day workshop on surgical voice restoration led by Professor Eric Blom, the world's leading exponent of valve voice restoration. Lectures, seminars and demonstrations on all aspects of surgical voice restoration and valve care will be presented. There will be an option to attend either or both of the days which comprise one day theory and one day 'hands-on'. This course is suitable for Otolaryngologists / Head and Neck Surgeons, Speech Therapists and Nurses involved in the management and care of laryngectomy patients with or without an established voice restoration service.

Detailed programmes are available on request.

Course fee (including course dinner):	2 Day	1 Day	
Surgeon / Speech Therapist team	£275.00	£200.00	
Surgeon	£250.00	£150.00	
Speech Therapist	£95.00	£60.00	



Nerve Monitoring With The Magstim Company

The Neurosign 100 is widely used in many countries to monitor the facial nerve during skull-base and head and neck surgery. It has helped many surgeons in their efforts to improve the outcome for patients, and as such has been a contributing factor to the statistical improvement in facial nerve preservation.

Help to Preserve that Voice using Laryngeal Nerve Monitoring

Thyroid surgery carries a small risk to injury to the recurrent laryngeal nerves, although such injury can be devastating to someone who uses their voice professionally - teachers, singers, actors, doctors! In the event of revision surgery, not uncommon in these cases after a fewyears, the risk is greater. Use the Neurosign 100 to help protect these nerves. Use the Neurosign 100 to monitor the facial nerve during acoustic neuroma resection, middle ear surgery, mastoidectomy, parotidectomy and submandibular gland removal. For further information or to arrange a demonstration, please contact your local distributor or the Company.

Neurosign[®] 100

THE MAGSTIM CO. LTD Spring Gardens, Whitland, Carmarthenshire SA34 OHR, U.K. Phone: +44 (0) 1994 240798 Fax: +44 (0) 1994 240061

.

TEKNO SURGICAL LTD Fisherman's Wharf Ringsend, Dublin 4 Tel: ++353 1 6672871 Fax: ++353 1 6672873



