# Entrainment, diffusion and effective compressibility in a self-similar turbulent jet

# Thomas Basset<sup>1</sup>,<sup>†</sup>, Bianca Viggiano<sup>2</sup>, Thomas Barois<sup>3</sup>, Mathieu Gibert<sup>4</sup>, Nicolas Mordant<sup>5</sup>, Raúl Bayoán Cal<sup>2</sup>, Romain Volk<sup>1</sup> and Mickaël Bourgoin<sup>1</sup>

<sup>1</sup>Ens de Lyon, CNRS, Laboratoire de physique, F-69342 Lyon, France

<sup>2</sup>Department of Mechanical and Materials Engineering, Portland State University, Portland, OR 97201, USA

<sup>3</sup>Univ. Bordeaux, CNRS, LOMA, UMR 5798, F-33400 Talence, France

<sup>4</sup>Univ. Grenoble Alpes, CNRS, Grenoble INP, Institut Néel, 38000 Grenoble, France

<sup>5</sup>Univ. Grenoble Alpes, CNRS, Grenoble INP, LEGI, 38000 Grenoble, France

(Received 17 December 2021; revised 17 June 2022; accepted 14 July 2022)

An experimental Lagrangian study based on particle tracking velocimetry has been completed in an incompressible turbulent round water jet freely spreading into water. The jet is seeded with tracers only through the nozzle: inhomogeneous seeding called nozzle seeding. The Lagrangian flow tagged by these tracers therefore does not contain any contribution from particles entrained into the jet from the quiescent surrounding fluid. The mean velocity field of the nozzle seeded flow,  $\langle U_{\varphi} \rangle$ , is found to be essentially indistinguishable from the global mean velocity field of the jet,  $\langle U \rangle$ , for the axial velocity while significant deviations are found for the radial velocity. This results in an effective compressibility of the nozzle seeded flow for which  $\nabla \cdot \langle U_{\varphi} \rangle \neq 0$  even though the global background flow is fully incompressible. By using mass conservation and self-similarity, we quantitatively explain the modified radial velocity profile and analytically express the missing contribution associated with entrained fluid particles. By considering a classical advection-diffusion description, we explicitly connect turbulent diffusion of mass (through the turbulent diffusivity  $K_T$ ) and momentum (through the turbulent viscosity  $v_T$ ) to entrainment. This results in new practical relations to experimentally determine the non-uniform spatial profiles of  $K_T$  and  $\nu_T$  (and hence of the turbulent Prandtl number  $\sigma_T = v_T/K_T$  from simple measurements of the mean tracer concentration and axial velocity profiles. Overall, the proposed approach based on nozzle seeded flow gives new experimental and theoretical elements for a better comprehension of turbulent diffusion and entrainment in turbulent jets.

Key words: jets, turbulent mixing

© The Author(s), 2022. Published by Cambridge University Press. This is an Open Access article, distributed under the terms of the Creative Commons Attribution licence (https://creativecommons.org/licenses/by/4.0/), which permits unrestricted re-use, distribution, and reproduction in any medium, provided the original work is properly cited.

<sup>†</sup> Email address for correspondence: thomas.basset@ens-lyon.fr

# 1. Introduction

Free shear flows, such as jets, wakes or mixing layers, are common flows in nature, industry and the laboratory, with turbulence arising from mean velocity differences, i.e. from shearing (Pope 2000). The incompressible free round jet, which is the flow studied in this article, is a simple configuration generated by a high-speed fluid issuing from a small source (nozzle) into a large reservoir with quiescent fluid. The jet eventually grows into a flow which is statistically stationary, although inhomogeneous in space, with a turbulent core surrounded by a slow (almost at rest) non-turbulent flow. Parcels of fluid from the quiescent region are constantly crossing the turbulent/non-turbulent interface (TNTI) feeding the jet (Cafiero & Vassilicos 2020; Zhou & Vassilicos 2020), a process called entrainment (Corrsin & Kistler 1955; Philip & Marusic 2012). The overall dynamics within the core of the jet therefore results from both contributions: fluid parcels which have been injected through the nozzle together with fluid parcels which have been entrained from the ambient. It can be observed in figure 1(a) where fluid coming from the nozzle and fluid from the ambient are highly mixed. Figure 1(b) presents a schematic of the jet and entrainment process with the notations used in the following.

The major relevance for many natural and industrial systems (volcanic eruptions, sprays, rocket exhaust, chemical injectors, etc.) together with remarkable properties of free round jets have motivated numerous theoretical and experimental studies of this flow over almost a century (Corrsin 1943; Hinze & Van Der Hegge Zijnen 1949; Corrsin & Uberoi 1950; Wygnanski & Fiedler 1969; Panchapakesan & Lumley 1993a; Hussein, Capp & George 1994; Pope 2000; Schlichting & Gersten 2017). One of the most remarkable properties revealed by these studies is that, sufficiently far downstream from the nozzle (typically a few tens of nozzle diameters D), free round jets become self-similar with increasing downstream distance z from the nozzle: the spatial dependence of velocity statistics (including the mean and fluctuating axial and radial velocity profiles) can be simply rescaled and expressed in terms of a single spatial variable  $\eta = r/z$ , where r is the radial coordinate (note that due to axisymmetry, the statistics of free round jets are trivially independent of the circumferential coordinate  $\theta$ ). Interestingly, self-similarity does not only hold for the kinematic properties of the jet, but also for its mixing properties. For instance, if a passive scalar (temperature, dye, aerosol, etc.) is injected through the nozzle, the streamwise evolution of the concentration field also exhibits self-similarity with spatial profiles only dependent on the self-similar variable  $\eta = r/z$  (Dowling & Dimotakis 1990).

Self-similarity has profound consequences, both on physical properties and on the development of reduced models for the jet. From the physical point of view, one of the most celebrated consequences of self-similarity in a free round jet (associated with the specific decay laws of that geometry) is for example that the turbulent Reynolds number *Re* in the self-similar region is independent of the distance to the nozzle (Pope 2000). On the modelling side, self-similarity combined with other relevant approximations (such as the turbulent boundary-layer equations) allows derivation of analytical solutions for the jet velocity and concentration profiles, in terms of effective turbulent transport coefficients such as the turbulent viscosity  $v_T$  and the turbulent diffusivity  $K_T$  (related by the turbulent Prandtl number  $\sigma_T = v_T/K_T$ ). These coefficients are crucial to model the turbulent mixing of passive scalars injected through the nozzle (Batchelor 1957; Chua & Antonia 1990; Tong & Warhaft 1995; Pope 2000; Chang & Cowen 2002). However, in spite of the relatively deep knowledge achieved today on free round jets, important questions still remain, even regarding such simple large-scale momentum and mass transport properties.

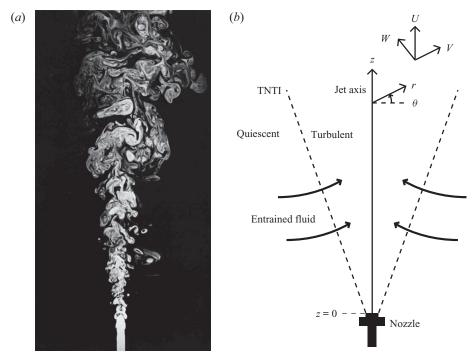


Figure 1. (a) Laser-induced fluorescence of a turbulent round water jet spreading into water (adapted from Van Dyke (1982), based on Dimotakis, Miake-Lye & Papantoniou 1983). Fluorescent dye is injected through the nozzle, thus white fluid comes from the nozzle and black fluid from the ambient. We can observe that initially quiescent fluid is entrained up to the turbulent core of the jet. (b) Schematic of the jet with cylindrical coordinates (z, r,  $\theta$ ) and velocity components U, V and W (two-dimensional projection of a three-dimensional jet). The turbulent core of the jet is fed with entrained fluid.

In particular, the precise role of entrainment in the self-similar velocity and concentration profiles, in the momentum and mass transport coefficients and in their eventual spatial inhomogeneity is not yet elucidated.

From the seminal study of entrainment by Morton, Taylor & Turner (1956), numerous studies have been realised to characterise it, from simulations (Mathew & Basu 2002; Watanabe et al. 2016) to particle image velocimetry (Westerweel et al. 2005, 2009; Mistry et al. 2016; Mistry, Philip & Dawson 2019) and particle tracking velocimetry (Wolf et al. 2012). Nevertheless, they have mainly focused on the dynamics of the TNTI and the mechanisms in its vicinity by which ambient parcels of fluid get trapped into the core of the jet, generally distinguishing the role of large-scale structures (engulfment) and small-scale eddy motions (nibbling) (Philip & Marusic 2012). At this point, we can also notice the works of Dopazo (1977) and Dopazo & O'Brien (1979) which 'separate' the flow into turbulent and non-turbulent regions, leading to an analogous approach that our Lagrangian-based study presented in the following, but from an Eulerian point of view. We do not address here such, rather local, entrainment mechanisms, but rather question, from a Lagrangian perspective (entrainment is innately Lagrangian), the impact of entrainment on the global Eulerian properties of the turbulent core of the jet. In other words, when describing the large-scale characteristics of the jet, such as the self-similar mean axial and radial velocity profiles and the turbulent viscosity and diffusivity, can we distinguish (and eventually separate) the contribution from fluid parcels which have been injected through the nozzle (which we shall call in the following nozzle seeded particles) and that from

fluid parcels which have been entrained into the jet (which we shall call in the sequel entrained particles)? The question is far from rhetorical as in many practical situations nozzle seeded and entrained particles are physically distinct, although coupled. It is the case for instance of sprays, eruptions, chimneys, etc. where actual particles or parcels of fluid carrying a passive scalar (concentration field, temperature, etc.) of interest are injected solely through the nozzle although their subsequent spread is affected by their coupling with the parcels of fluid entrained from the ambient medium. How deep into the core of the jet do entrained particles influence the dynamics of nozzle seeded particles? How substantial is their influence on the effective transport coefficients? In particular, can we quantitatively measure and/or predict the influence of entrained particles on the dispersion of nozzle seeded particles? Is this influence homogeneous in space or does it impact differently the borders and the centre of the jet? Such are the questions we aim to address in the present article.

In reference Eulerian measurements (such as hot-wire anemometry) carried out to characterise turbulence in jets, both contributions are naturally entangled as the sensor does not distinguish the origin (nozzle or ambient) of the fluid parcels it is probing. The distinction between nozzle seeded and entrained particles is intrinsically Lagrangian as it concerns specifically tagged particles according to the initial position of their trajectories. In this respect, this distinction can also be investigated with Eulerian measurement techniques based on particles, such as particle image velocimetry or laser Doppler velocimetry, if they are used with the Lagrangian conditioning presented at the end of the introduction, which is an inhomogeneous seeding situation. This inhomogeneous seeding differs from the usual homogeneous seeding required to access truly Eulerian fields. Effects of such an inhomogeneous seeding are known and generally classified, in studies aiming at exploring global jet properties (Hussein et al. 1994; Martins et al. 2021) as sources of experimental bias. However, to the authors' knowledge, no quantitative physical understanding has been proposed to describe this bias. This metrological aspect is an additional motivation to study the distinction between nozzle seeded and entrained particles.

Beyond the fundamental or metrological aspect of disentangling the role of nozzle seeded and entrained particles on the overall jet dynamics, this distinction is also of relevance for applications such as particle-laden jets and the mixing of a passive scalar injected within the jet. In such situations, particles (or substances) come from the nozzle and get dispersed as they mix with entrained particles. Note that in particle-laden jets, the dynamics of the particles may be further complicated by their finite inertia (related to their finite size and/or density mismatch relative to the carrier flow). We do not address in the present work the role of inertia, and will only consider the case of Lagrangian (without inertia) tracers whose dynamics reflects that of fluid parcels. However, we will show in the conclusion that some general ideas of our study are still relevant for jets laden with inertial particles.

To achieve such a Lagrangian distinction, the present study focuses on the dynamics of tracer particles solely injected through the nozzle of the jet (nozzle seeding), which we compare with the known behaviour of the global Eulerian properties of the jet, which naturally includes both (nozzle seeded and entrained) contributions. Our study combines experimental measurements together with new theoretical formulations derived specifically for the sole contribution of the flow tagged by nozzle seeded particles, and accounting for mass conservation and self-similarity. By doing so, several remarkable findings are obtained:

- (i) We experimentally show that the mean axial velocity profile associated with nozzle seeded particles marginally differs from the global Eulerian profile. Whereas the measured radial velocity profile of the flow tagged by nozzle seeded particles is found to be compressible (i.e. non-divergence free): the continuity equation, ensuring the zero divergence of the global Eulerian velocity field, is only fulfilled if both nozzle seeded and entrained particles are considered together and not separately.
- (ii) This observation leads to the consideration of the tracer concentration field for the continuity equation. A simple relation between the axial and the radial mean velocity profiles of the nozzle seeded flow is found and, by comparison with its well-known counterpart for the global Eulerian description of the jet, allows clear identification of the contribution due to entrainment, up to the core of the jet.
- (iii) By describing the dispersion of nozzle seeded particles as a classical advection-diffusion process, we relate the turbulent diffusivity  $K_T(\eta)$  (which is assumed space dependent and self-similar) to the effective compressibility of the nozzle seeded flow previously mentioned, hence to the entrainment process. Based on this relation, we propose a novel approach to measure the spatial profile of  $K_T(\eta)$ , which is found to depend on the mean axial velocity and tracer concentration profiles. This approach can be extended to the estimate of the turbulent viscosity  $\nu_T(\eta)$ , which follows a similar relation and thus is also related to entrainment. Finally, combining these two quantities, we derive a simple expression of the turbulent Prandtl number  $\sigma_T(\eta)$  which is experimentally measured.

In §2, we present the experimental set-up and particle tracking methods used to characterise the dynamics of nozzle seeded particles. Sections 3 and 4 provide experimental and theoretical results for the mean axial and radial velocities of the flow associated with nozzle seeded particles. In §5, results about turbulent transport coefficients based on the advection–diffusion model are reported. Finally, main conclusions are summarised in §6.

### 2. Experimental methods

# 2.1. Experimental set-up

A water jet seeded with particles was studied in the Lagrangian Exploration Module (LEM) at the École Normale Supérieure de Lyon. The vertical water jet is injected with a pump connected to a reservoir into the LEM, a convex regular icosahedral (20-faced polyhedron) tank full of water. A schematic of the set-up is shown in figure 2. The jet is ejected upwards from a round nozzle with a diameter D = 4 mm. At the nozzle exit, the flow rate is  $Q \simeq 10^{-4}$ m<sup>3</sup> s<sup>-1</sup>, generating an exit velocity  $U_J \simeq 7$  m s<sup>-1</sup>, and, in turn, a Reynolds number based on the nozzle diameter  $Re_D = U_J D/\nu \simeq 2.8 \times 10^4$ , with  $\nu$  as the water kinematic viscosity. An overflow valve releases the excess water from the top of the tank at the same rate as injection from the nozzle. Experiments are performed at ambient temperature.

The vertical position of the nozzle is chosen to observe a jet sufficiently far from the walls to discount momentum effects from the LEM on the jet (Hussein *et al.* 1994), and thus a free jet is observed. The interrogation volume spans 100 mm  $\leq z \leq$  180 mm (25  $\leq z/D \leq$  45) with the *z* axis along the jet axis and z = 0 the nozzle exit position. In this region, the jet is self-similar (self-similarity holds for  $z \gtrsim$  15*D*) and the centreline velocity is between 1 and 2 m s<sup>-1</sup>.

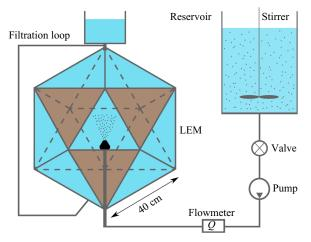


Figure 2. Schematic of the experimental set-up. The three high-speed cameras are oriented orthogonal to the brown faces.

The particles, seeding the jet during injection, are neutrally buoyant spherical polystyrene tracers with a density  $\rho_p = 1060$  kg m<sup>-3</sup> and a diameter  $d_p = 250$  µm. The reservoir is seeded with a mass loading of 0.05 % (reasonable seeding to observe a few hundreds of particles per frame) and an external stirrer maintains homogeneity of the particles. The quiescent water inside the LEM is not seeded, therefore tracked particles are, in principle, only those injected into the measurement volume through the nozzle. In practice, it is unavoidable that a few particles eventually end up being resuspended in the surrounding fluid and reentrained within the jet. This could be caused by several phenomena: the flow rate within the jet is growing with the axial distance due to entrainment and thus part of the core of the jet cannot flow out and remains in the LEM with some tracers; rarely, some particles can be detrained and reentrained later or, in the same way, drift out due to their slight inertia or finite size effect. The main effect is probably that, because between each movie we switch the jet on and off, while nearly all the injected particles are eliminated in the overflow, some particles stay in the LEM when the jet is switched off. The probed flow is therefore almost exclusively tagged by nozzle seeded particles with a minor residual contribution of entrained particles (residual homogeneous seeding). In the following, we will refer to this specific seeding as nozzle seeding. Additional measurements with a homogeneous seeding in the whole volume of the LEM (mass loading of 0.1%) without nozzle seeding are also realised and will be discussed too. The inlet valve is open some seconds before the recording, in such a way that the jet is stationary but minimal particle recirculation occurs, ensuring a limited pollution of the surrounding fluid with particles or any spurious background flow.

Three high-speed cameras (Phantom V12, Vision Research) mounted with 100 mm macro lenses (Zeiss Milvus) are used to track the particles. The interrogation volume is illuminated in a back-light configuration with three 30 cm square light-emitting diode panels oriented one opposite to each camera. The spatial resolution of each camera is  $1280 \times 800$  pixels, creating a measurement volume of around 80 mm × 100 mm × 130 mm. Hence, one pixel corresponds to approximately 0.1 mm. The three cameras are synchronised via transistor–transistor logic (TTL) triggering at a frequency of 6 kHz for 8000 snapshots, resulting in a total record of nearly 1.3 s per run. A total of 50 runs are performed to ensure statistical convergence.

# Effective compressibility in a self-similar turbulent jet

# 2.2. Particle tracking and post-processing

Lagrangian particle tracking requires three main steps to compute the tracks: particle detection, stereoscopic reconstruction and tracking. A brief description of the method is presented herein (the particle tracking source codes used for the present study are available on request).

- (i) Particle detection enables the measurement of positions of the centres of the particles in the camera images by using an *ad hoc* process based on classical methods of image analysis such as non-uniform illumination correction and centroid detection.
- (ii) Stereoscopic reconstruction aims at finding the particle coordinates in threedimensional space by combining the two-dimensional views from the three cameras. To achieve this, an accurate calibration is required, allowing the connection of pixel coordinates to real world coordinates. A recent polynomial calibration developed in Machicoane *et al.* (2019) and the matching algorithm by Bourgoin & Huisman (2020) are used. The maximum tolerance of ray crossing for stereoscopic matching errors (due to experimental noise such as pixel locking and thermal noise of the camera CMOS sensor) is set to 50  $\mu$ m, i.e. one fifth of the particle diameter.
- (iii) Tracking of the particles through time transforms the cloud of points into trajectories. This is obtained with a classical nearest neighbour approach to initialise tracks and coupled with a predictive tracking based on a linear fit over the five previous positions (Ouellette, Xu & Bodenschatz 2006; Viggiano *et al.* 2021).

Finally, the trajectories are smoothed by convolution with a Gaussian kernel and the velocities are computed by convolving tracks with a first-order derivative Gaussian kernel (Mordant, Crawford & Bodenschatz 2004). We stress that smoothing does not degrade the temporal resolution for the velocity estimates presented here as the sampling frequency of the cameras (6 kHz) oversamples the dissipation time scale  $\tau_{\eta}$  between 0.3 and 0.8 ms (Viggiano *et al.* 2021). Smoothing improves the signal-to-noise ratio of velocity estimates, whose absolute accuracy is estimated (from small-scale Lagrangian increments statistics (Viggiano *et al.* 2021)) to be of the order of  $10^{-3}$  m s<sup>-1</sup>. Considering that the typical axial velocity of the jet on the axis is 1 m s<sup>-1</sup>, this accuracy corresponds to a dynamical range of velocity resolution of approximately three orders of magnitude. The corresponding error bars in the mean velocity profiles discussed in this article are therefore of the order of the size of the points in the plots and will be omitted.

The coordinate basis is adapted by coinciding the z axis with the jet axis and centring it in the x and y directions. Positions and velocities are computed in adapted cylindrical coordinates. A visualisation of tracks is shown in figure 3. It can be noted that most trajectories come from the nozzle (where they are injected) and very few come from the outside and correspond to particles entrained into the jet (visible in figure 3 as radial trajectories towards the jet). The full data set is comprised of  $3.5 \times 10^6$  trajectories longer than or equal to four frames with a mean length of 29 frames, which corresponds to  $1.0 \times 10^8$  particle positions and velocities obtained from 50 independent runs. This amount of statistics ensures sufficient convergence, in spite of the strong axial and radial spatial conditioning we will use (axisymmetry of the configuration allows us to average statistics over the circumferential component). As a consequence, all points of the velocity profiles for the nozzle seeding experiments we will present result from averages taken over several  $10^3$  or  $10^4$  points.

A more complete description of the hydraulic and optical set-ups as well as Lagrangian particle tracking and post-processing methods is given in Viggiano *et al.* (2021) which focuses on Lagrangian statistics in the same flow.

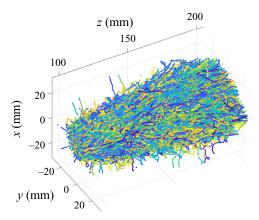


Figure 3. A sample of tracks: 14 182 tracks longer than or equal to 50 frames (one colour per trajectory, one film considered). The majority of the particles come from the nozzle, a few of them come from the tank.

#### 3. Mean velocity field

We define the axial velocity  $U(z, r, \theta, t)$  with z the axial coordinate, r the radial one,  $\theta$  the circumferential one and t the time. We also define the radial velocity  $V(z, r, \theta, t)$  and the circumferential velocity  $W(z, r, \theta, t)$ . The z axis is the jet axis and z = 0 is the nozzle exit position (see figure 1b). The Eulerian statistics (i.e. time averaged statistics) of these quantities (mean fields, Reynolds stresses, etc.) are well known through classical Eulerian metrology, such as hot-wire or laser Doppler anemometry (Wygnanski & Fiedler 1969; Panchapakesan & Lumley 1993a; Hussein *et al.* 1994; Pope 2000; Lipari & Stansby 2011). Time average is denoted  $\langle \cdot \rangle$  and time averaged quantities are referred as mean quantities (the studied jet is in a stationary state).

In the present study, we focus on the mean axial velocity field  $\langle U \rangle(z, r)$  (independent of  $\theta$  because of axisymmetry) and the mean radial velocity field  $\langle V \rangle(z, r)$  which is smaller than  $\langle U \rangle$  by one order of magnitude. The mean circumferential velocity  $\langle W \rangle$  is zero (experimentally it was found to be four orders of magnitude smaller than  $\langle U \rangle$ ) because we are considering a non-swirling jet. We will also investigate in the next section the mean concentration field  $\langle \varphi \rangle(z, r)$  of nozzle seeded particles as they spread.

We shall distinguish in the sequel the Eulerian fields of the global jet,  $\langle U \rangle$  and  $\langle V \rangle$ (which would be measured with a homogeneous seeding), and the fields of the flow solely tagged by nozzle seeded particles, which we denote  $\langle U_{\varphi} \rangle$  and  $\langle V_{\varphi} \rangle$  (other related quantities would also be differentiated from those of the global jet with the subscript  $\varphi$ ).

In practice, these fields are retrieved from the aforementioned Lagrangian experiments, based on nozzle seeded particle trajectories. We consider all particles for all films and all time steps, and bin the measurement volume to compute the mean axial or radial velocity of all particles inside each bin. The resulting fields can be compared with the mean fields from Eulerian measurements. Since the flow is only tagged with nozzle seeded particles, we eventually expect to observe differences between the retrieved velocity field and the Eulerian velocity field of the global jet:  $\langle U \rangle \neq \langle U_{\varphi} \rangle$  and  $\langle V \rangle \neq \langle V_{\varphi} \rangle$ .

In the two following subsections, dedicated respectively to the mean axial and radial velocity, we first recall the classical known properties of the mean Eulerian velocity field (compiled in Pope 2000; Lipari & Stansby 2011), then we compare them with those Lagrangian-based measurements.

#### 3.1. Mean axial velocity

We first recall known properties of the mean axial velocity in the self-similar region far from the nozzle (approximately for  $z \gtrsim 15D$  with D the nozzle diameter). We consider the mean centreline velocity  $U_0(z) = \langle U \rangle(z, r = 0)$ , and its half-width  $r_{1/2}(z)$  such that  $\langle U \rangle(z, r = r_{1/2}(z)) = U_0(z)/2$ . Self-similarity enables characterisation of the mean axial velocity by these three relations

$$U_0(z) = \frac{BU_J D}{z - z_0},$$
(3.1)

with  $U_J$  the jet axial velocity at the nozzle,  $z_0$  a virtual origin and B a dimensionless constant (typical values are  $z_0 \simeq 4D$  and  $B \simeq 5.8$  according to Pope 2000; Lipari & Stansby 2011)

$$r_{1/2}(z) = S(z - z_0), \tag{3.2}$$

with *S* a dimensionless constant (typical value is  $S \simeq 0.094$  according to Pope 2000; Lipari & Stansby 2011)

$$f(\eta) = \frac{\langle U \rangle(z, r)}{U_0(z)},\tag{3.3}$$

which is the radial profile in its self-similar form with the dimensionless self-similar coordinate  $\eta = r/(z - z_0)$ .

The self-similar mean axial velocity profile f must satisfy some constraints: by definition f(0) = 1, while f'(0) = 0 because f is even and smooth (the prime notation represents the derivative with respect to the self-similar variable  $\eta$ ). It is also expected to decrease towards 0 as  $\eta$  increases (i.e. downstream and/or outwards the jet). However, no exact analytical expression is known for f. Because the jet and other free shear flows are slender flows, i.e. they do not extend far in the lateral direction and mainly extends in the axial direction, the averaged turbulent boundary-layer equations are the usual theoretical framework for the jet (Schlichting & Gersten 2017). Using these equations as an approximation for the jet dynamics and assuming a constant (uniform) turbulent viscosity (Pope 2000; Schlichting & Gersten 2017) (which will be further discussed in § 5 and Appendix B), an approximate analytical expression can be calculated for f leading to a squared Lorentzian function

$$f(\eta) \simeq (1 + A\eta^2)^{-2},$$
 (3.4)

with  $A = (\sqrt{2} - 1)/S^2$ . Experimentally, the squared Lorentzian profile is found to reasonably hold near the jet centreline ( $\eta \leq 0.15$ ), but to deviate from the measured profile at larger  $\eta$ . This indicates that an accurate description of the self-similar mean profile must account for the non-uniformity of the turbulent viscosity, which requires to be experimentally determined. It is empirically found that an improved global fit of f is obtained using a Gaussian function (So & Hwang 1986)

$$f(\eta) \simeq \mathrm{e}^{-A\eta^2},\tag{3.5}$$

with  $A = \log(2)/S^2$ .

The estimate of the mean field  $\langle U_{\varphi} \rangle$  (based on experimental trajectories with a nozzle seeding) is performed in cylindrical coordinates  $(z, r, \theta)$  and then averaged over  $\theta$  (due to axisymmetry) leading to statistics in the two-dimensional space (r, z). In practice, we bin space in r and z every 0.5 mm and compute the mean axial velocity of the particles inside each bin. For the self-similar profiles, we bin in  $\eta$  by steps of 0.01. Figure 4 shows

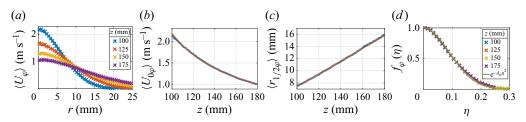


Figure 4. Characterisation of the mean axial velocity field  $\langle U_{\varphi} \rangle$  based on trajectories with a nozzle seeding. (*a*) Radial profiles of the mean axial velocity  $\langle U_{\varphi} \rangle$  (crosses: experimental points, solid lines: Gaussian fit). (*b*) Mean centreline velocity  $U_{0\varphi}(z)$  (crosses: experimental points, solid line: fit (3.1)). (*c*) Half-width  $r_{1/2\varphi}(z)$  (crosses: experimental points, solid line: fit (3.2)). (*d*) Self-similar profiles  $f_{\varphi}(\eta)$  (3.3) (crosses: experimental points, solid line: fit (3.5)).

the radial profiles of the mean axial velocity  $\langle U_{\varphi} \rangle(z, r)$  at different downstream positions z, the axial evolution of the mean centreline velocity  $U_{0\varphi}(z)$  and of the half-width  $r_{1/2\varphi}(z)$  and the self-similar profile  $f_{\varphi}(\eta)$  measured in our experiment when probing solely nozzle seeded particles.

When comparing the nozzle seeded particle measurements with the classical Eulerian relations given by (3.1), (3.2) and (3.3), we observe an excellent agreement. In particular, self-similarity is very well satisfied, with a Gaussian self-similar profile  $f_{\varphi}$  and fitting parameters  $B_{\varphi} = 5.3$  and  $S_{\varphi} = 0.105$  ( $A_{\varphi} = 63$ ), which are consistent with those classically determined for the global Eulerian jet dynamics (Pope 2000; Lipari & Stansby 2011). The value of  $S_{\varphi}$  is found to be slightly larger than the values reported in Eulerian measurements which usually span between 0.09 and 0.10 (Lipari & Stansby 2011), suggesting that the nozzle seeded particle profile is slightly wider than the actual Eulerian profile. Despite this small difference, we will consider in the sequel that  $f \simeq f_{\varphi}$ .

This first observation suggests that the axial dynamics of nozzle seeded particles accurately represents the global axial Eulerian dynamics, even if entrained particles are not probed. This will be further qualitatively discussed in the next subsection and quantitatively justified in § 5. We will see in the next subsection that, on the contrary, entrained particles play a crucial role in the mean radial velocity profile.

#### 3.2. Mean radial velocity – an incompressibility paradox

We now perform the same study for the mean radial velocity. As previously done with the mean axial velocity  $\langle U \rangle$ , we can define a self-similar profile for the mean radial velocity  $\langle V \rangle$ 

$$g(\eta) = \frac{\langle V \rangle(z, r)}{U_0(z)}.$$
(3.6)

Interestingly, in an incompressible jet,  $\langle U \rangle$  and  $\langle V \rangle$  are linked through the continuity equation

$$\nabla \cdot \langle U \rangle = 0, \tag{3.7}$$

where  $\langle U \rangle = \langle U \rangle e_z + \langle V \rangle e_r$ . Combining (3.1) and definitions (3.3) and (3.6), the continuity equation (3.7) can be rewritten as (Pope 2000)

$$\eta(\eta f(\eta))' = (\eta g(\eta))', \tag{3.8}$$

which can be integrated to obtain the following general relation between the self-similar mean radial and axial profiles for the global Eulerian dynamics of an incompressible free

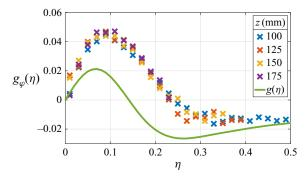


Figure 5. Self-similar profiles  $g_{\varphi}(\eta)$  (3.6) for a nozzle seeding (crosses: experimental points, solid line: fit (3.10) with  $A_{\varphi} = 63$  previously found for  $f_{\varphi}(\eta)$ ).

round jet:

$$g(\eta) = \eta f(\eta) - \frac{1}{\eta} \int_0^{\eta} x f(x) \, \mathrm{d}x.$$
 (3.9)

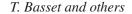
Knowing that f(0) = 1 and f'(0) = 0, we deduce that g(0) = 0, g'(0) = 1/2 and g''(0) = 0. Using the empirical Gaussian approximation (3.5) for f, (3.9) gives the following approximated expression for g:

$$g(\eta) \simeq \eta e^{-A\eta^2} - \frac{1 - e^{-A\eta^2}}{2A\eta}.$$
 (3.10)

Figure 5 presents the experimental mean radial velocity profile  $g_{\varphi}(\eta)$  for the nozzle seeding case (obtained as for the axial velocity, binning z in steps of 0.5 mm and  $\eta$  in steps of 0.02), which is compared with the self-similar profile  $g(\eta)$  (3.10) expected for  $\langle V \rangle$ from the previous incompressibility considerations for the global Eulerian profile. It can be observed that, although the measured profiles of  $g_{\varphi}$  do hold self-similarity, they strongly deviate from the expected self-similar incompressible profile for the global jet g. More specifically, three points can be highlighted: (i) the amplitude of the measured maximums of  $g_{\varphi}$  is twice that of the expected incompressible profile g, (ii) the measured profiles cross zero at a much higher value of  $\eta$  and (iii) the slope at the origin ( $\eta = 0$ ) of the measured self-similar profile is 1 instead of 1/2.

Overall, contrary to the mean axial velocity profile which is essentially indistinguishable between the nozzle seeding case and the global Eulerian field  $(f_{\varphi} \simeq f)$ , the mean radial velocity profile is strongly affected by the nozzle seeding up to the core of the jet  $(g_{\varphi} \neq g)$ . Since the radial and axial velocity profiles are classically linked by simple incompressibility considerations (as just discussed), and considering that the jet under investigation does operate in incompressible conditions, this discrepancy may appear at first sight as a paradox.

In order to rule out any possible experimental error as the origin of the major difference observed between the measured profile with a nozzle seeding  $g_{\varphi}$  and the expected global incompressible profile g, we performed experiments with an actual homogeneous seeding in the whole volume of the tank. The measured radial profile  $g(\eta)$ , shown in figure 6, accurately matches the expected incompressible profile (3.10). Some discrepancy can be observed for  $\eta \gtrsim 0.2$ , which can be attributed to the fact that f is less well fitted by a Gaussian function as it decreases towards zero. Moreover, with this homogeneous seeding, we find S = 0.094 which is a usual value for S (Lipari & Stansby 2011).



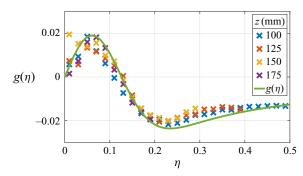


Figure 6. Self-similar profiles  $g(\eta)$  for a homogeneous seeding in the whole volume of the LEM without nozzle seeding (crosses: experimental points, solid line: fit (3.10) with A = 79).

This therefore confirms that, when homogeneous seeding is used, global mean radial and axial velocity profiles f and g are correctly retrieved by the particle tracking measurements and found to be consistently related by the incompressibility constraint leading to (3.9), while for nozzle seeding,  $f_{\varphi} \simeq f$  but  $g_{\varphi}$  truly deviates from g and appears to not comply with the incompressibility constrain. As a matter of fact, such an impact on the seeding properties on the retrieved velocity profiles is well known by experimentalists using a particle-based metrology (as stated in the introduction such as particle image velocimetry or laser Doppler velocimetry). Martins et al. (2021) for instance report similar observations for particle image velocimetry in an annular jet: axial velocity profiles are almost indistinguishable between the two seedings while radial velocity profiles strongly deviate. Such deviation is usually addressed simply in terms of an experimental bias to be mitigated, but no quantitative physical explanation has been proposed. Section 4 presents a simple theoretical explanation (based on mass conservation and self-similarity properties of the jet) of this apparent paradox. The proposed theory quantitatively describes the experimental observations through an effective compressibility of the velocity field associated with nozzle seeded particles. The physical origin of this effective compressibility relies on the role played by entrained particles, not accounted for when only nozzle seeded particles are tracked.

Before presenting these theoretical developments, we briefly discuss the qualitative reasons of why nozzle seeding (compared with homogeneous seeding) may strongly impact the radial profile g and not the axial profile f. The source of momentum in the jet is the nozzle injection, which provides primarily axial momentum. Entrained particles, which are captured in the jet by the inward transverse pressure gradient, are on the contrary the main source of radial momentum. As they penetrate into the jet, entrained fluid parcels eventually acquire an axial momentum, transferred from the nozzle seeded fluid parcels, which in turn lose axial momentum, which results in the streamwise decay of the jet. In the final steady state both the nozzle and entrained fluid parcels eventually equilibrate to the same axial velocity, with almost indistinguishable profiles. On the contrary, the radial velocity is expected to behave radically differently for nozzle and entrained particles. Indeed, particles entrained from outside to inside the jet acquire a negative radial velocity to reach the core of the jet and therefore contribute negatively to the global radial velocity profile g. As they do so, mass and momentum conservation require fluid parcels from the core of the jet to move outwards, with a positive radial contribution to g. Therefore, when a homogeneous seeding is considered, the combination of these two contributions (outward spreading and inward entrainment) eventually leads to the global radial profile g (see figure 6), where spreading dominates in the centre ( $g(\eta) > 0$  for  $\eta < 0.13$ ) and entrainment dominates on the sides ( $g(\eta) < 0$  for  $\eta > 0.13$ ). When only nozzle seeded particles are tagged, the inward contribution of entrained particles is not accounted in  $g_{\varphi}$ . As a consequence, an overall hindering of the negative radial contribution associated with those particles is expected, leading to a higher and mostly positive profile for  $g_{\varphi}$ , which therefore considerably deviates from the global radial profile *g* as experimentally measured (see figure 5).

We present in the next section a simple theoretical and quantitative justification for the deviation between g and  $g_{\varphi}$ , based on mass conservation and self-similarity, explaining the apparent compressibility of  $g_{\varphi}$  and explicitly giving the associated contribution of entrainment to the global incompressible radial velocity profile g.

#### 4. Effective compressibility of nozzle seeded profiles and entrainment

We qualitatively explained the differences between g and  $g_{\varphi}$  by the absence of the contribution due to entrained particles in  $g_{\varphi}$ . We also pointed that, considering that  $f \simeq f_{\varphi}$  and that g as expressed in (3.10) comes directly from incompressibility considerations, the discrepancy between  $g_{\varphi}$  and g implies that the measured mean velocity field  $\langle U_{\varphi} \rangle$  associated with nozzle seeded particles behaves as compressible, i.e.  $\nabla \cdot \langle U_{\varphi} \rangle \neq 0$ . This is at first sight in contradiction to the experimental conditions as the free jet under investigation is actually incompressible. The apparent compressibility of the flow tagged solely by nozzle seeded particles is actually a simple consequence of the inhomogeneous seeding (as presented in figure 6, with a homogeneous seeding in the whole experimental volume, the retrieved velocity profiles do comply with incompressibility). In this section, we rationalise this effective compressibility, giving an explicit relation between g and  $g_{\varphi}$  which emphasises the contribution of entrained particles.

#### 4.1. Nozzle seeding model

To account for effective compressibility and compute  $g_{\varphi}$ , we propose to generalise the classical approach relating mean radial and axial velocity profiles through incompressibility, in order to account for the inhomogeneity of the concentration field (itself due to the inhomogeneous seeding).

We denote by  $\varphi(z, r, \theta, t)$  the instantaneous concentration field of nozzle seeded tracers. As we did for the mean axial and radial velocities, we consider the mean concentration field  $\langle \varphi \rangle(z, r)$ . The continuity equation for the mean concentration field  $\langle \varphi \rangle$  and the mean velocity field  $\langle U_{\varphi} \rangle$  imposes that

$$\nabla \cdot (\langle \varphi \rangle \langle U_{\varphi} \rangle) = 0. \tag{4.1}$$

Note that, because by definition  $U_{\varphi}$  is exactly the advection velocity of the nozzle seeded tracers (not including any eventually unknown random velocity perturbation,  $U_{\varphi}$  is not an Eulerian field), the continuity equation as written above for the mean (concentration and velocity) fields is exact, as there is no additional diffusion term associated with the transport of the tracers by the unperturbed advection velocity  $U_{\varphi}$ . Note also that, for a homogeneous seeding (i.e.  $\langle \varphi \rangle$  independent of all spatial coordinates), (4.1) naturally reduces to the classical incompressible relation  $\nabla \cdot \langle U_{\varphi} \rangle = 0$ , which, however, does not hold when  $\langle \varphi \rangle$  is inhomogeneous, as for the case of nozzle seeded tracers investigated here.

To solve (4.1), we first characterise the mean concentration field  $\langle \varphi \rangle(z, r)$ . Figure 7 shows the main properties of  $\langle \varphi \rangle$ : the mean centreline concentration  $\varphi_0(z)$  evolves as

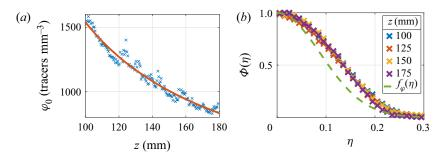


Figure 7. Characterisation of the mean concentration field  $\langle \varphi \rangle$ . (a) Centreline concentration  $\varphi_0(z)$  (crosses: experimental points, solid line: fit in  $1/(z-z_0)$ ). Here,  $\varphi_0$  is the sum of the concentrations from all films at all time steps, which explains the high values of  $\varphi_0$ , but only the relative evolution along z is relevant. (b) Self-similar profiles  $\Phi(\eta)$  (4.2) (crosses: experimental points, dashed line:  $f_{\varphi}(\eta)$  previously measured). The profiles of  $\Phi(\eta)$  are wider than those of  $f_{\varphi}(\eta)$ .

 $1/(z-z_0)$  and we can define a self-similar profile

$$\Phi(\eta) = \frac{\langle \varphi \rangle(z, r)}{\varphi_0(z)},\tag{4.2}$$

with  $\varphi_0(z) \propto 1/(z - z_0)$ . The fact that  $\langle \varphi \rangle$  evolves as  $\langle U \rangle$  can be justified by the behaviour of a conserved passive scalar in a jet. Actually, it is known that, because the boundary-layer equations for the mean axial velocity  $\langle U \rangle$  and a scalar field  $\langle \varphi \rangle$  are similar, a conserved passive scalar scales with z in the same way as the mean axial velocity does, and the self-similar profile is similar, usually wider (see Pope 2000). For the present concentration field, the profiles of  $\Phi$  are wider than those of f, this difference of width and also the shape of  $\Phi$  will be discussed in the next section.

From (4.1) and definition (4.2), we infer that self-similar profiles of mean concentration, radial and axial velocity of nozzle seeded particles must satisfy the following relation:

$$\Phi(\eta)[(\eta g_{\varphi}(\eta))' - \eta(\eta f_{\varphi}(\eta))'] + \eta[g_{\varphi}(\eta)\Phi'(\eta) - f_{\varphi}(\eta)(\eta\Phi(\eta))'] = 0,$$
(4.3)

which simplifies to

$$g_{\varphi}(\eta) = \eta f_{\varphi}(\eta). \tag{4.4}$$

The details of this calculation are given in Appendix A. It can be noticed that this result does not depend on the exact shape of  $\Phi$ : only the dependence of  $\varphi_0(z)$  in  $1/(z - z_0)$  and the self-similarity of  $\Phi(\eta)$  are required.

Interestingly, the solution for the effectively compressible fields in the case of the nozzle seeding turns out to be somehow simpler than the global incompressible case, as it does not carry the additional term

$$\zeta(\eta) = -\frac{1}{\eta} \int_0^\eta x f(x) \,\mathrm{d}x. \tag{4.5}$$

Going back to (3.9) and considering  $f = f_{\varphi}$ , we can see that the global mean radial velocity profile (accounting for both nozzle seeded and entrained particles) can be written as the sum of the profile of the nozzle seeded particles alone and this  $\zeta$  term

$$g = g_{\varphi} + \zeta. \tag{4.6}$$

The  $\zeta$  contribution can therefore be interpreted as the effect of entrained particles on the global mean radial velocity profile of the jet. Its negative sign naturally reflects the inward flux of particles due to entrainment. Therefore, we will refer to  $\zeta$  as the entrainment term.

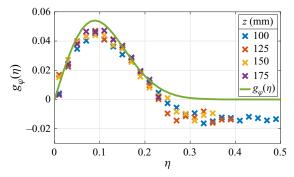


Figure 8. Self-similar profiles  $g_{\varphi}(\eta)$  for a nozzle seeding (crosses: experimental points, solid line: fit (4.7) with  $A_{\varphi} = 63$  previously found for  $f_{\varphi}(\eta)$ ). This is the same figure as figure 5 but with the new fit (4.7).

#### 4.2. Experimental validation

A first interesting property of (4.4) is that, as  $f_{\varphi}(0) = 1$  by definition, then  $g'_{\varphi}(0) = 1$ . This is agreement with the experimental slope of 1 observed in figure 5 for  $g_{\varphi}(\eta)$  at  $\eta = 0$ . Considering a Gaussian function for  $f_{\varphi}$ , which was found in a previous section to reasonably matches the experimental measurements, we have the expression

$$g_{\varphi}(\eta) \simeq \eta \mathrm{e}^{-A\eta^2}.\tag{4.7}$$

Figure 8 compares this expression with the experimental profiles for  $g_{\varphi}$ , showing a much better agreement than the usual expression tested in figure 5 for the global profile g, with not only the expected slope at the origin, but also a reasonable overall shape, at least up to  $\eta \leq 0.2$ . The main noticeable difference concerns the negative part of the experimental  $g_{\varphi}$  for the largest values of  $\eta$ , while the prediction given by (4.7) remains positive. This negative part reflects the presence of an inward radial velocity in the outer regions of the jet. This is very likely to be attributed to the presence of a few remaining particles in the ambient fluid (not injected at the nozzle) being entrained into the core of the jet. As a consequence, if some entrained particles are indeed tagged, it is expected that the radial profile measured is not exactly  $g_{\varphi}$  but also carries some contribution due to the negative entrainment term  $\zeta$ . These few entrained particles with negative radial velocity may also explain the slight overestimation of the maximum of the radial velocity profile prediction compared with the experimental data. Despite this bias, experimental data globally support the validity of relation (4.7) and hence of (4.4).

The validity of these relations is also tested on a separate data set from an independent experiment, using similar methods at the Université Grenoble Alpes with a self-similar round free air jet seeded with neutrally buoyant millimetric soap bubbles inflated with helium (D = 2.25 cm,  $U_J \simeq 25$  m s<sup>-1</sup>,  $Re_D \simeq 3.7 \times 10^4$ ,  $d_p = 2.5$  mm). The advantage of this set-up is that the jet blows in a very large room, and that helium filled soap bubbles have a finite life time, so that experiments can be run with the warranty that no spurious particles remain in the ambient fluid surrounding the jet. Mean axial and radial velocity profiles for this experiment are represented in figure 9. The statistical convergence of this new data set is not as accurate as for the water experiment and the accessible measurement volume does not allow us to explore values of  $\eta$  above 0.3. However, it can still be seen that no negative values of  $g_{\varphi}$  are measured and that the maximum of the experimental profile matches very well the prediction in that case where entrained particles have been totally avoided. The slight difference in the profiles between the air and water experiments (for instance the maximum of  $g_{\varphi}$  in air is a bit larger than in water) are related to a slightly

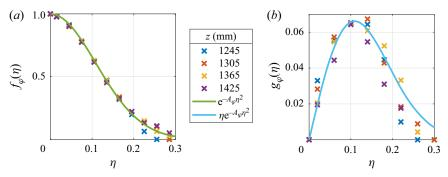


Figure 9. Characterisation of the mean velocity field for an air jet seeded through the nozzle with neutrally buoyant soap bubbles. Self-similar profiles for mean (*a*) axial and (*b*) radial velocities (crosses: experimental points, solid lines: fits (3.5) and (4.7) with  $A_{\varphi} = 42$ ).

different value of the fitting parameter  $A_{\varphi}$  of the Gaussian fit for the mean axial velocity profile  $f_{\varphi}$ , which could be linked to different geometries of the set-up or to the total absence of entrained particles in the air jet.

# 5. Link with turbulent diffusion

Classical mean field approaches to describe the spreading of substances or particles in turbulent flows usually rely on advection-diffusion modelling for the mean concentration profile. In such approaches, the mean transport of the spreading particles is considered to result from two contributions: the advection by the mean velocity  $\langle U \rangle$  of the surrounding turbulence and a diffusive velocity  $\langle U_d \rangle$  modelling the mean field effect of unresolved small-scale fluctuations. In such a framework, the mean velocity field of the transported substance  $\langle U_{\varphi} \rangle$  can therefore be written as  $\langle U_{\varphi} \rangle = \langle U \rangle + \langle U_d \rangle$ . This is schematically represented in figure 10. In the previous section, we showed that the difference between the global mean velocity field  $\langle U \rangle$  and the actual mean velocity field  $\langle U_{\omega} \rangle$  of nozzle seeded particles is related to the entrainment mechanism through the entrainment term  $\zeta$ via mass conservation:  $\zeta$  ensures the incompressibility of the global field (including both the entrained and nozzle seeded particles), while the nozzle seeded particle velocity  $\langle U_{\varphi} \rangle$ is effectively compressible. The equivalence of these two approaches (advection/diffusion and global flow/entrainment) to describing the spreading of nozzle seeded particles suggests that the diffusive contribution in the former is therefore itself related to the entrainment contribution in the latter.

The aim here is to link these two fields,  $\langle U \rangle$  and  $\langle U_{\varphi} \rangle$ , through the mean concentration field of particles  $\langle \varphi \rangle$ , as previously presented in figure 7, with an advection-diffusion model, in order to explicitly connect turbulent diffusion and entrainment.

#### 5.1. Advection–diffusion equation with turbulent diffusivity $K_T$

We consider that the tracers are, on the one hand, advected by the mean flow, and on the other hand, spread by turbulence. Modelling this turbulent process as diffusive, we write

$$\nabla \cdot \left( \langle \varphi \rangle \langle U \rangle - K_T \nabla \langle \varphi \rangle \right) = 0, \tag{5.1}$$

# Effective compressibility in a self-similar turbulent jet

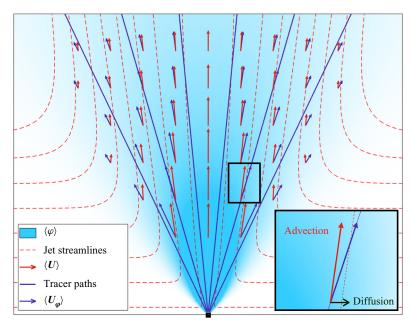


Figure 10. Schematic of the nozzle seeding case with  $\langle U_{\varphi} \rangle = \langle U \rangle + \langle U_d \rangle$ . The colour scale represents the tracer concentration  $\langle \varphi \rangle$ . A first set of streamlines (dashed lines) is used to represent the mean trajectories of the fluid parcels with the associated velocity field  $\langle U \rangle$ . A second set of streamlines (solid lines) represents the mean trajectories of the tracers coming from the nozzle with the associated velocity field  $\langle U_{\varphi} \rangle$ . Except on the axis of the jet, the streamlines of the tracers differ from the jet streamlines due to the inhomogeneous nozzle seeding. Thus  $\langle U \rangle$  and  $\langle U_{\varphi} \rangle$  have the same axial component but different radial components. This difference can be related to a transverse diffusive flow  $\langle U_d \rangle$ , as represented in the inset.

with  $K_T$  the turbulent diffusivity. Equation (5.1) is the same as (4.1) with the relation between  $\langle U \rangle$  and  $\langle U_{\varphi} \rangle$ 

$$\langle U_{\varphi} \rangle = \langle U \rangle - K_T \frac{\nabla \langle \varphi \rangle}{\langle \varphi \rangle},$$
(5.2)

where  $\langle U_d \rangle = -K_T (\nabla \langle \varphi \rangle / \langle \varphi \rangle)$  represents the aforementioned diffusive contribution.

With previous definitions for the self-similar mean axial and radial velocity fields and mean concentration profile, and considering the decay law for the centreline velocity from (3.1)  $(U_0(z) = BU_JD/(z - z_0))$ , (5.2) leads to two expressions for the self-similar mean axial and radial velocity profiles of the spreading particles

$$f_{\varphi}(\eta) = f(\eta) + \frac{K_T(\eta)}{BU_J D} \left[ 1 + \eta \frac{\Phi'(\eta)}{\Phi(\eta)} \right],$$
(5.3)

$$g_{\varphi}(\eta) = g(\eta) - \frac{K_T(\eta)}{BU_J D} \frac{\Phi'(\eta)}{\Phi(\eta)},$$
(5.4)

where the first term in the right-hand side of both expressions accounts for advection and the second for diffusion. At this stage, (5.3) and (5.4) are nothing but mathematical expressions reflecting the *a priori* advection/diffusion decomposition of the particle velocity in (5.2). To be physically relevant, they have to be consistent with the experimental observations and the results of the mass conservation presented in previous sections for f,  $g, f_{\varphi}$  and  $g_{\varphi}$ .

First, our experiments show that  $f \simeq f_{\varphi}$ . To be consistent with (5.3), this requires the second term of this relation to be negligible compared with f. Experimental measurements of the turbulent diffusivity  $K_T$  and of the self-similar mean concentration field  $\Phi$  (presented in the following) confirm the validity of this approximation (this term has the same order of magnitude as g, thus it is more than one order of magnitude smaller than f).

Second, to be consistent with (4.6), (5.4) implies that

$$K_T(\eta) = -BU_J D \frac{\Phi(\eta)}{\Phi'(\eta)} \frac{1}{\eta} \int_0^\eta x f(x) \,\mathrm{d}x.$$
(5.5)

Thus, the turbulent diffusivity  $K_T(\eta)$  is a self-similar quantity dependent on space and expression (5.5) gives a practical relation to estimate it from the knowledge of simple mean field quantities (namely mean concentration and mean axial velocity profiles) which are easily measurable. This contrasts both with classical simplistic approaches assuming a constant turbulent diffusivity and with the usual fundamental definition of turbulent diffusivity, based on the cross-correlation between velocity and concentration fluctuations (Pope 2000).

The parameter  $K_T(\eta)$  as given by relation (5.5) is a dimensional quantity (with units m<sup>2</sup> s<sup>-1</sup>). Similarly to all other self-similar quantities characterising the jet, and as it is done for turbulent viscosity, a dimensionless turbulent diffusivity  $\hat{K}_T$  can be defined

$$\hat{K}_T(\eta) = K_T(\eta) / (U_0(z)r_{1/2}(z)) = -\frac{1}{S} \frac{\Phi(\eta)}{\Phi'(\eta)} \frac{1}{\eta} \int_0^\eta x f(x) \, \mathrm{d}x,$$
(5.6)

which can ultimately be rewritten as

$$\hat{K}_T(\eta) = \frac{\zeta(\eta)}{S\chi(\eta)},\tag{5.7}$$

where  $\zeta(\eta) = -(1/\eta) \int_0^{\eta} xf(x) dx$  has already been defined in (4.5) and shown to be associated with entrainment,  $\chi(\eta) = \Phi'(\eta)/\Phi(\eta)$  characterises the persistent inhomogeneity of the seeding and can be interpreted as a compressibility factor associated with the flow of nozzle seeded particles and  $S = \tan(\delta) \simeq \delta$  with  $\delta$  the semi-opening angle of the jet cone based on  $r_{1/2}$ .

Overall, relation (5.7) synthesises the connection between the *a priori* advection/ diffusion mathematical decomposition of particle velocity and the physical considerations of mass conservation developed in previous sections by connecting the turbulent diffusivity  $K_T$  to (i) entrainment (via  $\zeta$ ), (ii) apparent compressibility of the dispersing phase (via  $\chi$ ) and (iii) global spreading of the jet (via *S*). Note that a conceptually similar connection between effective diffusivity and effective compressibility has been proposed in the context of mixing in linear flows (Raynal *et al.* 2018).

#### 5.2. Turbulent diffusivity and turbulent viscosity

The turbulent diffusivity  $K_T$  and the turbulent viscosity  $v_T$  are both effective transport coefficients defined in the framework of a mean field description (transport of mass for the first and of momentum for the second). They model the average contribution of small-scale turbulence via cross-correlation terms of fluctuating quantities ( $\langle u\varphi' \rangle$ for  $K_T$  and  $\langle uv \rangle$  for  $v_T$ , with fluctuating quantities  $u = U - \langle U \rangle$ ,  $v = V - \langle V \rangle$  and  $\varphi' = \varphi - \langle \varphi \rangle$  Pope 2000). This formal analogy between  $K_T$  and  $v_T$ , together with the importance of  $v_T$  for practical numerical modelling strategies (such as Reynolds-averaged Navier–Stokes (RANS) approaches) and the simplicity of the relations established in the previous subsection allowing the estimation of  $K_T$  from simple measurements of mean field quantities, motivate us to further extend previous considerations (connecting turbulent diffusivity to entrainment and mass conservation) in order to revisit formal links between turbulent diffusivity and turbulent viscosity.

The relation between  $K_T$  and  $\nu_T$  is commonly written in terms of the turbulent Prandtl number,  $\sigma_T = \nu_T/K_T$ , which compares the efficiency of momentum and mass transport. Several studies have investigated the turbulent Prandtl number by studying for instance the turbulent transport of conserved passive scalars such as temperature (Corrsin & Uberoi 1950; Chevray & Tutu 1978; Chua & Antonia 1990; Ezzamel, Salizzoni & Hunt 2015) or concentration of chemical species (Papanicolaou & List 1988; Dowling & Dimotakis 1990; Panchapakesan & Lumley 1993*b*; Lemoine, Wolff & Lebouche 1996; Chang & Cowen 2002), leading to values of  $\sigma_T$  of the order of unity (experimental values around 0.7 are usually reported). However, there is no consensus about how  $\sigma_T$  exactly depends on space and none of these studies explicitly address the question of a possible formal connection with simple mean field quantities.

#### 5.2.1. Uniform $\sigma_T$

In the case where  $\sigma_T$  is assumed to be uniform (independent of space), it can be shown from the turbulent boundary-layer equations (see Schlichting & Gersten 2017) that

$$\Phi(\eta) = f(\eta)^{\sigma_T} \quad \text{or equivalently} \quad \sigma_T = \frac{\log \Phi}{\log f}.$$
(5.8)

This relation combined with the expression of  $K_T$  (5.6) leads to the following expression for the turbulent viscosity:

$$\hat{\nu}_T(\eta) = -\frac{1}{S} \frac{f(\eta)}{f'(\eta)} \frac{1}{\eta} \int_0^{\eta} x f(x) \, \mathrm{d}x.$$
(5.9)

As for  $K_T$ ,  $v_T$  can be inferred by simply measuring the profile f of mean axial velocity and is analytically connected to the entrainment term  $\zeta$ .

If we consider for instance a squared Lorentzian approximation (3.4) for f, expression (5.9) simplifies to a constant value

$$\hat{\nu}_T^{Lorentz} = \frac{S}{8(\sqrt{2}-1)}.$$
(5.10)

This is expected, as the squared Lorentzian profile for f is known to be the exact solution of the turbulent boundary-layer equations for a constant turbulent viscosity (Pope 2000) (which is experimentally reasonable for  $\eta \leq 0.15$ ). In addition, the relation found in (5.10) between  $\hat{v}_T$  and S coincides with the classical result when solving the boundary-layer equations for a constant turbulent viscosity.

Expression (5.9) is, however, more general and remains valid beyond the constant turbulent viscosity approximation (it still requires the turbulent Prandtl number to be constant, however). In particular, if the Gaussian approximation (3.5) is considered for  $f(\eta)$  (which is empirically known to better match the experimental self-similar profiles), the following space-dependent profile is retrieved for the turbulent viscosity:

$$\hat{\nu}_T^{Gauss}(\eta) = \frac{S}{4\log(2)} \frac{1 - e^{-A\eta^2}}{A\eta^2}.$$
(5.11)

This result is not new, and has been previously derived by So & Hwang (1986), who propose a generalisation of the solution of the turbulent boundary-layer equations for a

non-uniform turbulent viscosity. By considering different experimental functions used to fit f, they argue that the Gaussian function is the best one to fit experimental profiles of f and they analytically determine the expression for  $\hat{v}_T$  for a Gaussian function, which is exactly the same as (5.11).

At this point, we have therefore shown that formula (5.8) (valid in the case of a uniform turbulent Prandtl number  $\sigma_T$ ) allows us to extend the connection established in the previous subsection between turbulent diffusivity and entrainment, to turbulent viscosity with relation (5.9). Besides, this quite general relation is found in agreement with previous derivations, based on boundary-layer equations, for squared Lorentzian and Gaussian mean axial velocity profiles. The next subsection generalises formula (5.8) to the case of non-uniform  $\sigma_T$ .

# 5.2.2. Generalisation to non-uniform $\sigma_T$

In Appendix B, we show that the general equations (5.6) and (5.9) for  $\hat{K}_T(\eta)$  and  $\hat{\nu}_T(\eta)$ , respectively, relating the self-similar profiles of turbulent diffusivity and turbulent viscosity to the self-similar profiles of mean concentration  $\Phi$ , mean axial velocity f and entrainment term  $\zeta$ , are actually the general solutions of the boundary-layer equations.

Furthermore, we also conclude that these two relations remain valid even if the turbulent Prandtl number  $\sigma_T(\eta)$  is not constant, and we show that

$$\sigma_T(\eta) = \frac{\Phi'(\eta)}{\Phi(\eta)} \frac{f(\eta)}{f'(\eta)},\tag{5.12}$$

is a generalisation of formula (5.8).

Altogether, beyond the conceptual interest of relating effective transport coefficients in the jet to the entrainment process, relations (5.6), (5.9) and (5.12) are of great practical interest as they allow determination of the spatial profiles of turbulent diffusivity, turbulent viscosity and turbulent Prandtl number from the simple measurements of the mean axial velocity profile and the mean concentration profile without requiring the measurement of second-order correlations.

In the next subsection, we apply these relations to experimental measurements.

# 5.3. Experimental determination of $K_T$ , $v_T$ and $\sigma_T$

According to (5.6), (5.9) and (5.12),  $\hat{K}_T$ ,  $\hat{\nu}_T$  and  $\sigma_T$  can be experimentally determined from the sole knowledge of the profiles of f and  $\Phi$  (besides, only f is required to determine  $\hat{\nu}_T$ ). As these relations include the derivatives of f and  $\Phi$ , instead of using the raw experimental profiles, it is useful to consider functional fits of these, which can be more easily manipulated.

(i) As already discussed, and as can be observed in figure 4(*d*), *f* is reasonably fitted by a Gaussian function. However, for a better accuracy, we use the fitting function  $f(\eta) = e^{-a\eta^2}(1 + c_2\eta^2 + c_4\eta^4)$  introduced by Hussein *et al.* (1994) to fit their experimental measurement of  $f(\eta)$  (they also use similar functions to fit the Reynolds stresses). This Gaussian function corrected by a polynomial, although less practical, is closer to the experimental points and leads to a more accurate estimate, in particular, of the derivative  $f'(\eta)$  which appears in the formula (5.9) for the turbulent viscosity. The polynomial correction has a minor impact on the estimate of the integral entrainment term  $\zeta$ .

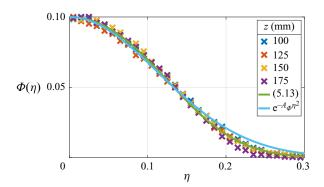


Figure 11. Self-similar profiles  $\Phi(\eta)$  (crosses: experimental points, solid lines: fit (5.13) and Gaussian fit with  $A_{\Phi} = 39$ ). This is the same figure as figure 7(*b*) but with the new fit (5.13).

(ii) As can be observed in figure 11, the concentration profile  $\Phi(\eta)$  is broader than a Gaussian function for small values of  $\eta$  (typically  $\eta < 0.1$ ) and steeper than a Gaussian function for large values of  $\eta$ . We empirically find that a better function to fit  $\Phi(\eta)$  is

$$\Phi(\eta) = \frac{\text{erf}((\eta + a)/b) - \text{erf}((\eta - a)/b)}{2 \operatorname{erf}(a/b)},$$
(5.13)

(green line in figure 11, to be compared with the Gaussian fit in light blue) where  $\operatorname{erf}(x) = 2/\sqrt{\pi} \int_0^x e^{-t^2} dt$  is the error function and *a* and *b* the parameters of the fit (here a = 0.126 and b = 0.102).

## 5.3.1. Determination of $K_T$

Based on these fits for f and  $\Phi$ , we compute the experimental profiles of  $\hat{K}_T(\eta)$ from (5.6), which are shown in figure 12. Profiles are obtained for measurements at different streamwise distances from the nozzle between z = 100 mm and z = 180 mm. The solid line is the median value for all z positions along the axis, and the coloured zone between the two dashed lines comprises 70% of the measured values. The profile of  $K_T$  based on a Gaussian fit of  $\Phi$  is also represented for comparison, showing that small differences between the two fitting functions for  $\Phi$  lead to large differences fin the estimate of  $\hat{K}_T$ . A good determination of the profile of  $\hat{K}_T(\eta)$  therefore requires an accurate measurement of  $\Phi(\eta)$ . Figure 12 indicates that the sensitivity to the fit is particularly crucial near the centreline. This can be rationalised from (5.6), from which it can be shown that  $\hat{K}_T(0) = -1/(2S\Phi''(0))$ : the centreline value of  $\hat{K}_T(\eta)$  is related to the curvature at the origin of  $\Phi(\eta)$ . This explains the underestimate of  $\hat{K}_T(0)$  from the Gaussian fit, which is narrower than the error function fit (5.13). It also explains the higher variability of the estimate of  $\ddot{K}_T$  from the error function fit near the centreline when data from all axial distances z are considered. Indeed, figure 11 shows that, although very good, self-similarity is not perfect within the accessible range of distance from nozzle  $(z/D \leq 45)$ . In particular, a mild variation of the curvature at the origin of  $\Phi(\eta)$  measured at different downstream distances z can be seen. This sensitivity to small deviations from self-similarity becomes, however, marginal away from the centreline. Overall, and in spite imperfect self-similarity effects near the centreline (which can be expected to be improved

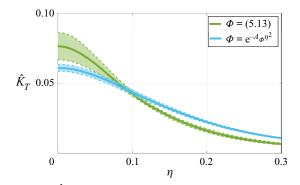


Figure 12. Self-similar profile  $\hat{K}_T(\eta)$  based on two fits of  $\Phi$  (solid lines: median values, coloured zones limited by dashed lines: 70 % of the measured values).

in future studies exploring distances beyond z/D > 45), figure 12 shows that a reasonable profile of  $\hat{K}_T$  can indeed be retrieved from (5.6) only requiring the determination of mean concentration and axial velocity profiles. Few of such measurements of radial inhomogeneity of turbulent diffusivity are available in the literature, mainly due to the complexity of requiring simultaneous measurements of velocity and scalar fluctuations, as classical estimates are based on velocity–scalar cross-correlations. The profile of  $\hat{K}_T$  in figure 12 is in good agreement with such previous measurements in round free jets (Chua & Antonia 1990; Lemoine *et al.* 1996; Chang & Cowen 2002).

#### 5.3.2. Determination of $v_T$

Similarly to  $\hat{K}_T$ , the turbulent viscosity  $\hat{\nu}_T$  can be estimated from (5.9) knowing the mean axial velocity profile f. Figure 13(a) shows the retrieved profile of the turbulent viscosity. As for the turbulent diffusivity, estimates of  $\hat{\nu}_T$  are obtained at various downstream locations z. The solid line represents the median value for all z locations, and the coloured zone within the dashed lines comprises 70% of all measurements. The observed trend, with a relatively constant value near the centreline and an outward decay as  $\eta$  increases, is in good qualitative agreement with previous measurements based on the cross-correlation of mean axial and radial velocity fluctuations as presented in Pope (2000). The centreline value retrieved for  $\hat{\nu}_T$  here, of the order of 0.3, is also in good agreement with the values reported in these previous studies.

Interestingly, going back to the original definition of the turbulent diffusivity based on the cross-correlation of mean axial and radial velocity fluctuations

$$\hat{\nu}_T(\eta) = -\frac{(\langle uv \rangle / U_0^2)(\eta)}{Sf'(\eta)},\tag{5.14}$$

the previous estimate of  $\hat{v}_T(\eta)$  can in turn be used to estimate the self-similar profile of  $(\langle uv \rangle/U_0^2)(\eta)$ . This is shown in figure 13(*b*), together with the direct measurements of this quantity from the experimental measurements. It can be seen in this figure that, although self-similarity is not perfectly reached yet within the range of accessible streamwise distances, the profile of  $\langle uv \rangle/U_0^2$  for the farthest axial distance (corresponding to  $z/D \simeq 45$ ) approaches the profile predicted by (5.9). Concerning the fact that self-similarity of  $\langle uv \rangle/U_0^2$  is imperfect, it is actually known that when normalised by  $U_0^2$  (as classically done) the Reynolds stress reaches self-similarity further downstream (typically beyond  $z/D \ge 70$  Ball, Fellouah & Pollard 2012) compared with mean velocity fields (Weisgraber

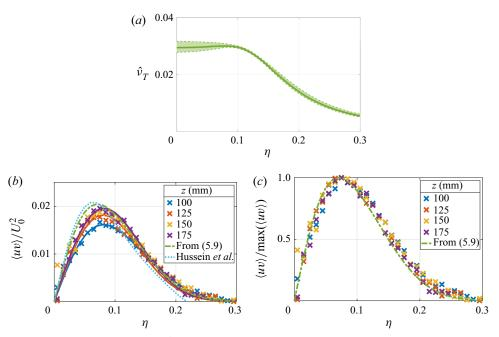


Figure 13. (a) Self-similar profile  $\hat{v}_T(\eta)$  based on relation (5.9) (solid line: median value, coloured zone limited by dashed lines: 70% of the measured values). Self-similar profile of (b)  $(\langle uv \rangle/U_0^2)(\eta)$  and (c)  $(\langle uv \rangle/max(\langle uv \rangle))(\eta)$  (crosses and solid lines: experimental points, dashed line: fit based on the relation (5.9) for  $\hat{v}_T$ , dotted line: fit from Hussein *et al.* 1994).

& Liepmann 1998; Lipari & Stansby 2011; Khashehchi et al. 2013). Figure 13(b) shows the profile of  $\langle uv \rangle / U_0^2$  fitted by Hussein *et al.* (1994) for their measurements at a streamwise distance of the order of  $z/D \simeq 70$ , which is found to be in good agreement with the trend towards self-similarity of our measurements and with our prediction for the self-similar Reynolds stress (note that their measurements stop at  $\eta \simeq 0.2$ , hence their proposed fit is not relevant beyond this radial position). Following the seminal works of Townsend (1976), George (1989), Dairay, Obligado & Vassilicos (2015), Breda & Buxton (2018) and Cafiero & Vassilicos (2019) have shown that, for jets and wakes, self-similarity for the Reynolds stresses may be retrieved better and at earlier streamwise distances when normalised by the local maximum of  $\langle uv \rangle$ , instead of  $U_0^2$ . For the presently studied jet, such a normalisation gives indeed a better self-similar collapse within the limited range of streamwise distances z/D (see figure 13c). Using this more accurate alternative normalisation in the context of the formalism developed in the present work is left for future studies. We note that for practical application of the theory developed in this article to experimentally determine the turbulent viscosity from relation (5.9), the classical normalisation (based on  $U_0^2$ ) remains, however, of real pragmatic interest as it only involves measuring low-order statistics (mean centreline velocity  $U_0$  and mean axial velocity profile f) not requiring us to resolve fluctuating velocities u and v.

### 5.3.3. Determination of $\sigma_T$

To finish, we propose here an estimate of the radial profile of the turbulent Prandtl number  $\sigma_T$ . In a situation where  $\sigma_T = v_T/K_T$  would be uniform (independent of  $\eta$ ), according to relation (5.8) if f is assumed Gaussian (neglecting the aforementioned

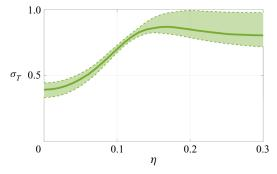


Figure 14. Self-similar profile  $\sigma_T(\eta)$  (solid line: median value, coloured zone limited by dashed lines: 70 % of the measured values).

polynomial correction), then  $\Phi$  should also be Gaussian, and the ratio of the half-widths  $A_{\Phi}$  and A for  $\Phi$  and f, respectively, directly gives an estimate of  $\sigma_T$  (Corrsin & Uberoi 1950; Panchapakesan & Lumley 1993*b*; Ezzamel *et al.* 2015). Using such a Gaussian approximation (light blue fit in figure 11), we obtain  $\sigma_T = A_{\Phi}/A = 0.62$ , which is in good agreement with the usual experimental values around 0.7 (Pope 2000).

However, the deviation of the concentration profile  $\Phi(\eta)$ , while  $f(\eta)$  is quasi-Gaussian, suggests that  $\sigma_T$  may not be considered as uniform. In this case, the profile of  $\sigma_T(\eta)$  can be estimated with the generalised relation (5.12), from the simple knowledge of  $\Phi$  and f. The corresponding profile of  $\sigma_T$  is presented in figure 14. It is actually found to be dependent on  $\eta$ , increasing between 0.4 near the centreline to an asymptotic value close to 0.8 as larger radial distances, with an average value of the order of 0.6.

The trend of  $\sigma_T$  with  $\eta$  in previous works is not fully conclusive: Chevray & Tutu (1978) and Chua & Antonia (1990) observe a slight increase of  $\sigma_T$  with  $\eta$ , while Chang & Cowen (2002) report a nearly flat then decreasing profile. Direct numerical simulations by Lubbers, Brethouwer & Boersma (2001) show a mild increase of  $\sigma_T$  with  $\eta$  while those by van Reeuwijk *et al.* (2016) show a slight increase then decrease. The lack of consensus regarding the radial dependency of  $\sigma_T$  may be related to the sensitivity of the  $\sigma_T$  determination to experimental and numerical details. The broader-than-Gaussian concentration profile  $\Phi$  can for instance be interpreted as a possible effect of the finite size of the particle injection point (at the jet nozzle in the present study), while studies investigating the turbulent diffusion of a passive scalar such as temperature (Chevray & Tutu 1978; Chua & Antonia 1990; Tong & Warhaft 1995) may consider injection points closer to a point source, that seem to lead to Gaussian scalar profiles, and are hence consistent with a relatively uniform profile of  $\sigma_T$ .

In this respect, while all studies are consistent regarding the order of magnitude of  $\sigma_T$  and in particular regarding the fact that  $\sigma_T < 1$  (i.e. scalar spreads at a slower rate than momentum), the details of any eventual non-uniformity of  $\sigma_T$  and whether this is an intrinsic property of the jet or a consequence of experimental/numerical protocols remain to be further clarified. From this perspective, the relations established in the present study, allowing the estimation of turbulent diffusivity, viscosity and Prandtl number from simple measurement of mean concentration and velocity profiles, are particularly interesting for future systematic investigations.

# 6. Conclusion

Measurements of velocity fields were realised in a free round jet based on Lagrangian tracer trajectories. By using a specific nozzle seeding (where only fluid particles emanating from the nozzle are tagged and not those entrained into the jet from the surrounding fluid at rest), the self-similar mean velocity profiles were found to differ from those of the global jet (accounting for both, nozzle seeded and entrained fluid particles), in particular for the radial velocity. More precisely, (i) the nozzle seeded profiles still preserve the self-similar property of the jet, (ii) the self-similar mean axial velocity profile is not significantly altered by the nozzle seeding compared with the global profile, (iii) the self-similar mean radial velocity profile strongly deviates from the usual profile of the global jet.

By revisiting the classical considerations – connecting global mean axial and radial velocity profiles through the incompressibility of the self-similar jet – in the more general terms of mass conservation, we were able to quantitatively explain the modified self-similar profile. The difference between the global profile and the nozzle seeded profile allows us to specifically identify the contribution associated with the flux of entrained particles to the global mean radial velocity, via a simple entrainment term  $\zeta$  (4.5) solely dependent on the self-similar mean axial velocity profile. This entrained contribution can in turn be interpreted as an effective compressibility for the flow tagged by the nozzle seeded particles. Interestingly, the influence of entrained particles on the mean radial velocity profile is found to be significant up to the core of the jet.

We have then connected this global contribution of entrainment to the classical turbulent advection-diffusion description of the jet. Under the hypothesis of self-similarity, this allowed us to analytically relate turbulent diffusion (of mass and momentum) to the previously identified entrainment term  $\zeta$ . This results in simple analytical relations (5.6), (5.9) and (5.12) for the turbulent diffusivity  $K_T$ , the turbulent viscosity  $\nu_T$  and the turbulent Prandtl number  $\sigma_T$  allowing experimental determination of the non-uniform spatial profiles of these quantities from the simple measurement of the mean scalar (concentration) profile and the mean axial velocity profile. Interestingly, these relations can be used even if the mean concentration and velocity profiles are measured independently as, contrary to classical determinations of turbulent diffusivity based on cross-correlations of velocity and scalar fluctuations, the present relations only require the knowledge of each mean field separately, without requiring us to simultaneously measure both fluctuating quantities. Therefore, beyond the fundamental interest of explicitly connecting the entrainment process to turbulent diffusion properties of self-similar jets, these relations can be of real practical interest to experimentally determine the associated diffusion coefficients, including their eventual spatial non-uniformity. In particular, they could help a simple systematic investigation of the non-uniformity of the turbulent Prandtl number for which, while most studies (including the present work) converge to the fact that it is lower than unity (meaning that passive scalar spreads slower than momentum), its eventual spatial dependency remains to be clarified.

We would like to stress that the approach of the present study, based on a specific inhomogeneous seeding of the flow, intimately connects Lagrangian and Eulerian descriptions of the jet. It shows indeed how tagging particles with a prescribed initial position from which all the Lagrangian trajectories originate affects the corresponding Eulerian fields, which in particular may exhibit an apparent compressibility, even if the global background flow is incompressible. The combination of such a Lagrangian tagging with first principles such as mass conservation, and in the present case with prescribed properties such as self-similarity, allowed us to gain new insight into the role of entrainment in the mean spreading of the jet, eventually connecting turbulent diffusion properties to the aforementioned effective compressibility. From an experimental perspective, our study develops and completes works on experimental bias due to inhomogeneous seeding, such as the work by Martins *et al.* (2021) for particle image velocimetry, by presenting a quantitative explanation of this bias for a turbulent round jet.

It can also be noted that our study can be extended to the case of inertial particles. In spite of their inertial nature, such particles, if inhomogeneously seeded (as in particle-laden jet flows), will inevitably lead to similar apparent compressibility effects of the velocity field of the particles. Indeed the continuity equation  $\nabla \cdot (\langle \varphi \rangle \langle U_{\varphi} \rangle) = 0$  also applies to inertial particles (although with different  $\langle \varphi \rangle$  and  $\langle U_{\varphi} \rangle$  than those of tracers). Such an inhomogeneous seeding compressibility effect will interplay with inertially driven effective compressibility effects, such as the well-known preferential concentration phenomenon (Monchaux, Bourgoin & Cartellier 2012). In this respect, although only the case of tracers has been considered here, the present study is still relevant to the case of inertial particles as it reveals a generic process at play in all sorts of particle-laden flows. However, the diffusive model becomes questionable for inertial particles and should be adapted.

In future studies, the present inhomogeneous seeding approach could be extended to address higher-order turbulent statistics in self-similar jets. For instance, investigating the Eulerian structure functions of the nozzle seeded flow compared with those of the global jet could help in disentangling the roles of internal and external intermittency in self-similar jets (Gauding *et al.* 2021). From a more Lagrangian perspective, having access to longer trajectories (especially through numerical simulations) would enable one to study separately the temporal dynamics of the nozzle seeded particles (from the nozzle to the core of the jet) and of the entrained particles (from outside to inside the jet). This would give access to a Lagrangian understanding of entrainment through the whole space, and not only close to the TNTI. Finally, the approach could also be easily extended to other free shear and/or self-similar flows, such as plane jets, wakes, mixing layers, homogeneous shear flows, grid turbulence, etc. It may for instance help testing the hypothesis recently proposed regarding the uniformity of the eddy viscosity for non-equilibrium scalings in such flows (Cafiero, Obligado & Vassilicos 2020).

Acknowledgements. We are grateful to D. Le Tourneau who designed and manufactured the LEM and for his technical assistance to adapt it to the jet configuration.

**Funding.** B.V., R.V. and M.B. benefit from the financial support of the Project IDEXLYON of the University of Lyon in the framework of the French Programme Investissements d'Avenir (ANR-16-IDEX-0005). T.B., M.G., N.M. and M.B. are supported by French research program ANR-13-BS09-0009 'LTIF'. B.V. and R.B.C. are supported by a US National Science Foundation grant (NSF-GEO-1756259). R.B.C. is also grateful for the support provided through the Fulbright Scholar Program.

Declaration of interests. The authors report no conflict of interest.

#### Author ORCIDs.

- Thomas Basset https://orcid.org/0000-0002-1780-9717;
- Bianca Viggiano https://orcid.org/0000-0002-1599-7478;
- Thomas Barois https://orcid.org/0000-0002-4523-5650;
- Romain Volk https://orcid.org/0000-0002-2555-5905;
- Mickaël Bourgoin https://orcid.org/0000-0001-9442-7694.

# Appendix A. Resolution of the nozzle seeding model

We need to solve the continuity equation

$$\nabla \cdot (\langle \varphi \rangle \langle U_{\varphi} \rangle) = \langle \varphi \rangle \nabla \cdot \langle U_{\varphi} \rangle + \langle U_{\varphi} \rangle \cdot \nabla \langle \varphi \rangle = 0.$$
 (A1)

With the definitions of  $U_0(z)$ ,  $\varphi_0(z)$ ,  $f_{\varphi}(\eta)$ ,  $g_{\varphi}(\eta)$  and  $\Phi(\eta)$  given in the main article, we can show that

$$\langle \varphi \rangle \nabla \cdot \langle U_{\varphi} \rangle = \frac{U_0(z)\varphi_0(z)}{r} \Phi(\eta) [(\eta g_{\varphi}(\eta))' - \eta(\eta f_{\varphi}(\eta))'], \tag{A2}$$

which leads to the usual incompressible solution, and

$$\langle U_{\varphi} \rangle \cdot \nabla \langle \varphi \rangle = \frac{U_0(z)\varphi_0(z)}{r} \eta [g_{\varphi}(\eta)\Phi'(\eta) - f_{\varphi}(\eta)(\eta\Phi(\eta))'].$$
(A3)

Thus, we get (4.3) given in the main article

$$\Phi(\eta)[(\eta g_{\varphi}(\eta))' - \eta(\eta f_{\varphi}(\eta))'] + \eta[g_{\varphi}(\eta)\Phi'(\eta) - f_{\varphi}(\eta)(\eta\Phi(\eta))'] = 0.$$
(A4)

Equation (A4) can be rewritten as

$$\Phi(\eta)g_{\varphi}(\eta) + \eta(\Phi(\eta)g_{\varphi}(\eta))' - \eta^2(\Phi(\eta)f_{\varphi}(\eta))' - 2\eta\Phi(\eta)f_{\varphi}(\eta) = 0,$$
(A5)

then

$$(\eta \Phi(\eta)g_{\varphi}(\eta))' - (\eta^2 \Phi(\eta)f_{\varphi}(\eta))' = 0.$$
(A6)

We integrate (A6) and simplify by  $\eta \Phi(\eta)$  (by considering  $\eta = 0$ , the constant of integration is zero)

$$g_{\varphi}(\eta) = \eta f_{\varphi}(\eta). \tag{A7}$$

# Appendix B. Turbulent quantities from boundary-layer equations

In a turbulent free round jet, the mean axial and radial velocity fields, respectively  $\langle U \rangle$  and  $\langle V \rangle$ , are determined with the turbulent boundary-layer equations

(i) the continuity equation:

$$\frac{\partial \langle U \rangle}{\partial z} + \frac{1}{r} \frac{\partial (r \langle V \rangle)}{\partial r} = 0, \tag{B1}$$

(ii) and the Navier–Stokes equation

$$\langle U \rangle \frac{\partial \langle U \rangle}{\partial z} + \langle V \rangle \frac{\partial \langle U \rangle}{\partial r} = \frac{1}{r} \frac{\partial}{\partial r} \left( r v_T \frac{\partial \langle U \rangle}{\partial r} \right). \tag{B2}$$

We use the Reynolds decomposition:  $U = \langle U \rangle + u$  and  $V = \langle V \rangle + v$ , and also the gradient closure model  $\langle uv \rangle = -v_T(\partial U/\partial r)$  (see Pope (2000) or Schlichting & Gersten (2017) for the determination of these equations). Equation (B2) is the most simplified writing of the Navier–Stokes equation, and neglects in particular terms in  $\langle u^2 \rangle$ ,  $\langle v^2 \rangle$  and  $\langle w^2 \rangle$ . Hussein *et al.* (1994) experimentally discuss these approximations, and show that it leads to a slight underestimation of  $\langle uv \rangle$  and  $v_T$ .

Three quantities are unknown:  $\langle U \rangle$ ,  $\langle V \rangle$  and  $\nu_T$ , with only two equations. Thus, we cannot solve the system but we can write one quantity as a function of one other, especially, we can determine  $\nu_T$  as a function of  $\langle U \rangle$ , or, with the relations introduced in the main

article,  $\hat{\nu}_T$  as a function of f. We show in the main article than the continuity equation (B1) leads to a relation between f and g

$$g(\eta) = \eta f(\eta) - \frac{1}{\eta} \int_0^{\eta} x f(x) \,\mathrm{d}x. \tag{B3}$$

Equation (B2) can be rewritten with f and g

$$-\eta [f(\eta)(\eta f(\eta))' - g(\eta)f'(\eta)] = S(\eta \hat{\nu}_T(\eta)f'(\eta))'.$$
(B4)

We remove g with (B3), and the left-hand side term is

$$-\left[\eta f^2(\eta) + f'(\eta) \int_0^\eta x f(x) \,\mathrm{d}x\right],\tag{B5}$$

which can be rewritten as

$$-\left[f(\eta)\int_{0}^{\eta} xf(x)\,\mathrm{d}x\right]'.\tag{B6}$$

Thus integration of (B4) gives

$$\hat{\nu}_T(\eta) = -\frac{1}{S} \frac{f(\eta)}{f'(\eta)} \frac{1}{\eta} \int_0^{\eta} x f(x) \, \mathrm{d}x.$$
(B7)

In the same way, the momentum equation for a conserved passive scalar is

$$\langle U \rangle \frac{\partial \langle \varphi \rangle}{\partial z} + \langle V \rangle \frac{\partial \langle \varphi \rangle}{\partial r} = \frac{1}{r} \frac{\partial}{\partial r} \left( r K_T \frac{\partial \langle \varphi \rangle}{\partial r} \right).$$
(B8)

A similar solution leads to

$$\hat{K}_T(\eta) = -\frac{1}{S} \frac{\Phi(\eta)}{\Phi'(\eta)} \frac{1}{\eta} \int_0^\eta x f(x) \,\mathrm{d}x.$$
(B9)

Thus,  $v_T$  and  $K_T$  are determined with independent calculations, and the general formula of  $\sigma_T$  is

$$\sigma_T(\eta) = \frac{\nu_T(\eta)}{K_T(\eta)} = \frac{\Phi'(\eta)}{\Phi(\eta)} \frac{f(\eta)}{f'(\eta)}.$$
(B10)

#### REFERENCES

BALL, C.G., FELLOUAH, H. & POLLARD, A. 2012 The flow field in turbulent round free jets. *Prog. Aerosp. Sci.* **50**, 1–26.

BATCHELOR, G.K. 1957 Diffusion in free turbulent shear flows. J. Fluid Mech. 3 (1), 67-80.

- BOURGOIN, M. & HUISMAN, S.G. 2020 Using ray-traversal for 3D particle matching in the context of particle tracking velocimetry in fluid mechanics. *Rev. Sci. Instrum.* 91 (8), 085105.
- BREDA, M. & BUXTON, O.R.H. 2018 Influence of coherent structures on the evolution of an axisymmetric turbulent jet. *Phys. Fluids* **30** (3), 035109.
- CAFIERO, G., OBLIGADO, M. & VASSILICOS, J.C. 2020 Length scales in turbulent free shear flows. *J. Turbul.* **21** (4), 243–257.

CAFIERO, G. & VASSILICOS, J.C. 2019 Non-equilibrium turbulence scalings and self-similarity in turbulent planar jets. Proc. R. Soc. Lond. A 475 (2225), 20190038.

- CAFIERO, G. & VASSILICOS, J.C. 2020 Nonequilibrium scaling of the turbulent-nonturbulent interface speed in planar jets. *Phys. Rev. Lett.* **125** (17), 174501.
- CHANG, K. & COWEN, E.A. 2002 Turbulent Prandtl number in neutrally buoyant turbulent round jet. J. Engng Mech. ASCE 128 (10), 1082–1087.

- CHEVRAY, R. & TUTU, N.K. 1978 Intermittency and preferential transport of heat in a round jet. J. Fluid Mech. 88 (1), 133–160.
- CHUA, L.P. & ANTONIA, R.A. 1990 Turbulent Prandtl number in a circular jet. *Intl J. Heat Mass Transfer* **33** (2), 331–339.
- CORRSIN, S. 1943 Investigation of flow in an axially symmetrical heated jet of air. NACA Wartime Rep. W-94 (ACR 3L23).
- CORRSIN, S. & KISTLER, A.L. 1955 Free-stream boundaries of turbulent flows. NACA Rep. 1244.
- CORRSIN, S. & UBEROI, M.S. 1950 Further experiments on the flow and heat transfer in a heated turbulent air jet. NACA Rep. 998.
- DAIRAY, T., OBLIGADO, M. & VASSILICOS, J.C. 2015 Non-equilibrium scaling laws in axisymmetric turbulent wakes. J. Fluid Mech. 781, 166–195.
- DIMOTAKIS, P.E., MIAKE-LYE, R.C. & PAPANTONIOU, D.A. 1983 Structure and dynamics of round turbulent jets. *Phys. Fluids* **26** (11), 3185–3192.
- DOPAZO, C. 1977 On conditioned averages for intermittent turbulent flows. J. Fluid Mech. 81 (3), 433-438.
- DOPAZO, C. & O'BRIEN, E.E. 1979 Intermittency in free turbulent shear flows. In *Turbulent Shear Flows I* (ed. F. Durst, B.E. Launder, F.W. Schmidt & J.H. Whitelaw), pp. 6–23. Springer.
- DOWLING, D.R. & DIMOTAKIS, P.E. 1990 Similarity of the concentration field of gas-phase turbulent jets. *J. Fluid Mech.* **218**, 109–141.
- EZZAMEL, A., SALIZZONI, P. & HUNT, G.R. 2015 Dynamical variability of axisymmetric buoyant plumes. J. Fluid Mech. 765, 576–611.
- GAUDING, M., BODE, M., BRAHAMI, Y., VAREA, É. & DANAILA, L. 2021 Self-similarity of turbulent jet flows with internal and external intermittency. J. Fluid Mech. 919, A41.
- GEORGE, W.K. 1989 Advances in turbulence. In The Self-Preservation of Turbulent Flows and its Relation to Initial Conditions and Coherent Structures (ed. W.K. George & R. Arndt). Springer.
- HINZE, J.O. & VAN DER HEGGE ZIJNEN, B.G. 1949 Transfer of heat and matter in the turbulent mixing zone of an axially symmetrical jet. *Flow Turbul. Combust.* 1, 435–461.
- HUSSEIN, H.J., CAPP, S.P. & GEORGE, W.K. 1994 Velocity measurements in a high-Reynolds-number, momentum-conserving, axisymmetric, turbulent jet. J. Fluid Mech. 258, 31–75.
- KHASHEHCHI, M., OOI, A., SORIA, J. & MARUSIC, I. 2013 Evolution of the turbulent/non-turbulent interface of an axisymmetric turbulent jet. *Exp. Fluids* **51** (1), 1449.
- LEMOINE, F., WOLFF, M. & LEBOUCHE, M. 1996 Simultaneous concentration and velocity measurements using combined laser-induced fluorescence and laser Doppler velocimetry: application to turbulent transport. *Exp. Fluids* 20 (5), 319–327.
- LIPARI, G. & STANSBY, P.K. 2011 Review of experimental data on incompressible turbulent round jets. Flow Turbul. Combust. 87, 79–114.
- LUBBERS, C.L., BRETHOUWER, G. & BOERSMA, B.J. 2001 Simulation of the mixing of a passive scalar in a round turbulent jet. *Fluid Dyn. Res.* 28 (3), 189–208.
- MACHICOANE, N., ALISEDA, A., VOLK, R. & BOURGOIN, M. 2019 A simplified and versatile calibration method for multi-camera optical systems in 3D particle imaging. *Rev. Sci. Instrum.* 90 (3), 035112.
- MARTINS, F.J.W.A., KIRCHMANN, J., KRONENBURG, A. & BEYRAU, F. 2021 Quantification and mitigation of PIV bias errors caused by intermittent particle seeding and particle lag by means of large eddy simulations. *Meas. Sci. Technol.* 32 (10), 104006.
- MATHEW, J. & BASU, A.J. 2002 Some characteristics of entrainment at a cylindrical turbulence boundary. *Phys. Fluids* **14** (7), 2065–2072.
- MISTRY, D., PHILIP, J. & DAWSON, J.R. 2019 Kinematics of local entrainment and detrainment in a turbulent jet. J. Fluid Mech. 871, 896–924.
- MISTRY, D., PHILIP, J., DAWSON, J.R. & MARUSIC, I. 2016 Entrainment at multi-scales across the turbulent/non-turbulent interface in an axisymmetric jet. J. Fluid Mech. 802, 690–725.
- MONCHAUX, R., BOURGOIN, M. & CARTELLIER, A. 2012 Analyzing preferential concentration and clustering of inertial particles in turbulence. *Intl J. Multiphase Flow* **40**, 1–18.
- MORDANT, N., CRAWFORD, A.M. & BODENSCHATZ, E. 2004 Experimental Lagrangian acceleration probability density function measurement. *Physica* D 193 (1–4), 245–251.
- MORTON, B.R., TAYLOR, G.I. & TURNER, J.S. 1956 Turbulent gravitational convection from maintained and instantaneous sources. Proc. R. Soc. Lond. A 234 (1196), 1–23.
- OUELLETTE, N.T., XU, H. & BODENSCHATZ, E. 2006 A quantitative study of three-dimensional Lagrangian particle tracking algorithms. *Exp. Fluids* 40 (2), 301–313.
- PANCHAPAKESAN, N.R. & LUMLEY, J.L. 1993a Turbulence measurements in axisymmetric jets of air and helium. Part 1. Air jet. J. Fluid Mech. 246, 197–223.

- PANCHAPAKESAN, N.R. & LUMLEY, J.L. 1993b Turbulence measurements in axisymmetric jets of air and helium. Part 2. Helium jet. J. Fluid Mech. 246, 225–247.
- PAPANICOLAOU, P.N. & LIST, E.J. 1988 Investigations of round vertical turbulent buoyant jets. J. Fluid Mech. 195, 341–391.
- PHILIP, J. & MARUSIC, I. 2012 Large-scale eddies and their role in entrainment in turbulent jets and wakes. *Phys. Fluids* 24 (5), 055108.

POPE, S.B. 2000 Turbulent flows. In Free Shear Flows. Cambridge University Press.

RAYNAL, F., BOURGOIN, M., COTTIN-BIZONNE, C., YBERT, C. & VOLK, R. 2018 Advection and diffusion in a chemically induced compressible flow. J. Fluid Mech. 847, 228–243.

- VAN REEUWIJK, M., SALIZZONI, P., HUNT, G.R. & CRASKE, J. 2016 Turbulent transport and entrainment in jets and plumes: a DNS study. *Phys. Rev. Fluids* **1** (7), 074301.
- SCHLICHTING, H. & GERSTEN, K. 2017 Boundary-layer theory. In Turbulent Free Shear Flows. Springer.
- SO, R.M.C. & HWANG, B.C. 1986 On similarity solutions for turbulent and heated round jets. Z. Angew. Math. Phys. 37, 624–631.
- TONG, C. & WARHAFT, Z. 1995 Passive scalar dispersion and mixing in a turbulent jet. J. Fluid Mech. 292, 1–38.
- TOWNSEND, A.A. 1976 The structure of turbulent shear flow. In *Free Turbulent Shear Flows*. Cambridge University Press.

VAN DYKE, M. 1982 An album of fluid motion. In Turbulence. Parabolic.

- VIGGIANO, B., BASSET, T., SOLOVITZ, S., BAROIS, T., GIBERT, M., MORDANT, N., CHEVILLARD, L., VOLK, R., BOURGOIN, M. & CAL, R.B. 2021 Lagrangian diffusion properties of a free shear turbulent jet. J. Fluid Mech. 918, A25.
- WATANABE, T., DA SILVA, C.B., SAKAI, Y., NAGATA, K. & HAYASE, T. 2016 Lagrangian properties of the entrainment across turbulent/non-turbulent interface layers. *Phys. Fluids* 28 (3), 031701.
- WEISGRABER, T.H. & LIEPMANN, D. 1998 Turbulent structure during transition to self-similarity in a round jet. *Exp. Fluids* **24** (3), 210–224.
- WESTERWEEL, J., FUKUSHIMA, C., PEDERSEN, J.M. & HUNT, J.C.R. 2005 Mechanics of the turbulent-nonturbulent interface of a jet. *Phys. Rev. Lett.* **95** (17), 174501.
- WESTERWEEL, J., FUKUSHIMA, C., PEDERSEN, J.M. & HUNT, J.C.R. 2009 Momentum and scalar transport at the turbulent/non-turbulent interface of a jet. *J. Fluid Mech.* **631**, 199–230.
- WOLF, M., LÜTHI, B., HOLZNER, M., KRUG, D., KINZELBACH, W. & TSINOBER, A. 2012 Investigations on the local entrainment velocity in a turbulent jet. *Phys. Fluids* 24 (10), 105110.
- WYGNANSKI, I. & FIEDLER, H. 1969 Some measurements in the self-preserving jet. J. Fluid Mech. 38 (3), 577–612.
- ZHOU, Y. & VASSILICOS, J.C. 2020 Energy cascade at the turbulent/nonturbulent interface. *Phys. Rev. Fluids* **5** (6), 064604.