Epidemiology and Psychiatric Sciences

cambridge.org/eps

Original Article

Cite this article: Zhang SX et al (2022). Mental disorder symptoms during the COVID-19 pandemic in Latin America – a systematic review and meta-analysis. *Epidemiology and Psychiatric Sciences* **31**, e23, 1–13. https://doi.org/10.1017/S2045796021000767

Received: 7 July 2021 Revised: 10 October 2021 Accepted: 4 December 2021

Kev words:

COVID-19; healthcare workers; Latin America; mental health; meta-analysis; prevalence

Author for correspondence:

Jiyao Chen,

E-mail: jiyao.chen@oregonstate.edu

© The Author(s), 2022. Published by Cambridge University Press. This is an Open Access article, distributed under the terms of the Creative Commons Attribution licence (http://creativecommons.org/licenses/by/4.0/), which permits unrestricted re-use, distribution and reproduction, provided the original article is properly cited.



Mental disorder symptoms during the COVID-19 pandemic in Latin America – a systematic review and meta-analysis

Stephen X. Zhang¹, Kavita Batra², Wen Xu³, Tao Liu⁴, Rebecca Kechen Dong⁵, Allen Yin⁶, Andrew Yilong Delios⁷, Bryan Z. Chen⁸, Richard Z. Chen⁹, Saylor Miller¹⁰, Xue Wan¹¹, Wenping Ye¹² and Jiyao Chen¹³

¹Faculty of Professions, University of Adelaide, Adelaide, SA 5005, Australia; ²Office of Research, School of Medicine, University of Nevada, Las Vegas, NV 89102, USA; ³Nottingham University Business School China, University of Nottingham Ningbo China, Ningbo 315100, China; ⁴College of Economics and Management, Southwest University, Chongqing 400716, China; ⁵Business School, University of South Australia, Adelaide, SA 5001, Australia; ⁶School of Humanities, Southeast University, Nanjing 211189, China; ⁷Department of Psychology, University of Adelaide, Adelaide, SA 5001, Australia; ⁸Crescent Valley High School, Corvallis, OR 97330, USA; ⁹Crescent Valley High School, Corvallis, OR 97330, USA; ¹⁰College of Business, Oregon State University, Oregon, OR 97331, USA; ¹¹School of Economics and Management, Tongji University, Shanghai 200092, China; ¹²School of Management, Jinan University, Guangzhou 510632, China and ¹³College of Business, Oregon State University, Corvallis, OR 97331, USA

Abstract

Aims. There is a lack of evidence related to the prevalence of mental health symptoms as well as their heterogeneities during the coronavirus disease 2019 (COVID-19) pandemic in Latin America, a large area spanning the equator. The current study aims to provide meta-analytical evidence on mental health symptoms during COVID-19 among frontline healthcare workers, general healthcare workers, the general population and university students in Latin America. Methods. Bibliographical databases, such as *PubMed, Embase, Web of Science, PsycINFO* and *medRxiv*, were systematically searched to identify pertinent studies up to August 13, 2021. Two coders performed the screening using predefined eligibility criteria. Studies were assigned quality scores using the Mixed Methods Appraisal Tool. The double data extraction method was used to minimise data entry errors.

Results. A total of 62 studies with 196 950 participants in Latin America were identified. The pooled prevalence of anxiety, depression, distress and insomnia was 35%, 35%, 32% and 35%, respectively. There was a higher prevalence of mental health symptoms in South America compared to Central America (36% ν . 28%, p < 0.001), in countries speaking Portuguese (40%) ν . Spanish (30%). The pooled prevalence of mental health symptoms in the general population, general healthcare workers, frontline healthcare workers and students in Latin America was 37%, 34%, 33% and 45%, respectively.

Conclusions. The high yet heterogenous level of prevalence of mental health symptoms emphasises the need for appropriate identification of psychological interventions in Latin America.

Introduction

Latin America, consisting of 33 countries or territories, has had the second-highest amount of coronavirus disease 2019 (COVID-19) cases and deaths per capita (Burki, 2020; World Health Organization, 2020; Ríos, 2021). Latin America is vulnerable to the destructive outbreak for several reasons including long-standing structural and socioeconomic inequities (Carvalho et al., 2015; Dávila-Cervantes and Agudelo-Botero, 2019; Burki, 2020) over 20% of the population in poverty, lack of healthcare access, underfunded healthcare systems, poor governance or political dynamics, a high burden of chronic and metabolic health conditions and lack of preparedness to fight the pandemic (Malta et al., 2020). Reportedly, there is a considerable increase in psychological morbidities among several demographic groups, including healthcare workers, the general population and students (Campos et al., 2021b). Latin America is a vast area where tropical regions span across almost all countries and regional disparities on mental health have been reported (Malta et al., 2020), but we still lack evidence on the prevalence of mental health symptoms as well as their heterogeneities during the COVID-19 pandemic.

Recently, meta-analyses have provided early global evidence on the prevalence of mental health symptoms across groups, including healthcare workers, the general population and students (Batra *et al.*, 2020; Luo *et al.*, 2020; Pappa *et al.*, 2020). These reports included very few studies based on Latin American samples. With emerging studies on mental health in Latin America, it is critical to synthesise meta-analytical evidence to provide integrated data on mental

health among key demographic groups in Latin America during the COVID-19 pandemic. Therefore, this meta-analysis aims to investigate the pooled prevalence of mental health symptoms during the COVID-19 pandemic among frontline healthcare workers, general healthcare workers, the general population and university students in Latin America. We first perform subgroup analysis for Latin America based on South America (a majority but not all countries are in tropical regions) and Central America (all countries are entirely tropical).

Methods

Protocol registration

We followed the Preferred Reporting Items for Systematic Reviews and Meta-Analyses (PRISMA) statement 2020 (Liberati *et al.*, 2009) to guide our meta-analysis and registered it with the International Prospective Register of Systematic Reviews (PROSPERO: CRD42020224458).

Eligibility criteria

The search targeted observational studies that assessed the prevalence of psycho-morbid symptoms of anxiety, depression, distress and insomnia among frontline healthcare workers, general healthcare workers, the general population aged 18 years or above and university students in Latin America. A priori inclusion criteria were established to identify eligible studies that used established psychometric survey tools, used the English language, and were available as full-texts. Studies that targeted other populations, including children, adolescents and certain subgroups (e.g., pregnant women), were excluded. Other study designs, such as reviews and meta-analyses, qualitative, mixed methods, case reports, studies published only as abstracts, biochemical and experimental studies, or articles lacking the use of robust psychometric instruments or with an ambiguous methodology to identify prevalence were also excluded. Studies based on non-Latin American countries were excluded. Studies with unclear methodology and results were reviewed carefully, and a researcher (WX) attempted to contact authors to seek the information in several instances: (1) if the study reported estimates for both targeted and excluded populations, posing challenges for us to delineate the prevalence rate for the population of interest to our study; (2) if the study did not report the prevalence as proportions; (3) if the study did not specify cut-off scores for levels of severity; or (4) if the study was missing crucial information such as response rate, duration of data collection and gender distribution.

Data sources and search strategy

This meta-analysis is part of a large project on meta-analysis of mental health symptoms during COVID-19. Bibliographic databases, such as *PubMed*, *Embase*, *PsycINFO* and *Web of Science*, were searched on 13 August 2021. *medRxiv* was also searched for preprints. Search algorithms specific to each database were used to yield a comprehensive pool of literature. A detailed search strategy appears in online Supplementary Table S1.

Phases of screening

A researcher (JC) exported the search results from various databases into Endnote to remove duplicates and then imported them into Rayyan for subsequent screening. Two reviewers (AD & BZC) independently screened the titles and abstracts of all papers in accordance with the prespecified eligibility criteria. The eligible abstracts proceeded to full-text screening for possible inclusion. Any conflicts between reviewers were resolved by a third reviewer (RKD).

Data extraction

A codebook was developed for standardisation and consistency. The final studies included from the screening process were sent to three groups (two reviewers in each group, WX & AY, BZC & AD, RZC & SM) for thorough investigation and extraction of relevant data elements into a coding book. Standardised codes were used to record pertinent variables, including author, title, country, duration of data collection, study design, population, sample size, response rate, female proportion, mean age, psychological outcome, severity level of outcome, type of survey instruments with cut-off scores and prevalence of psychomorbid events. The severity of psychological outcomes of interest was coded as above mild, moderate above and severe levels (if available). The studies that reported only mild, moderate, and severe prevalence data were recoded into mild above, moderate above and severe prevalence for consistency purposes. The severity levels in studies that only reported the overall prevalence were determined based on cut-off scores (if available). After finishing independent coding, all the extracted data elements were subject to a second round of review by the coders to identify any discrepancies. In case of disagreements, a third reviewer (WX or TL) helped to achieve consensus through re-verification and discussion.

Risk of bias (RoB) assessment

The Mixed Methods Appraisal Tool (MMAT) with seven questions was used as a quality assessment tool (Hong *et al.*, 2018; Pablo *et al.*, 2020; Usher *et al.*, 2020). Two reviewers independently assessed and assigned scores to the studies using the tool dictionary and guidelines. Disagreements were resolved through discussion with the lead reviewer (RKD). The quality scores ranged from 0 to 7 (highest quality). Studies were categorised as high, medium, or low quality if they attained the score of 6, 5 to 6, or <5, respectively.

Effect measure and data analysis

Using Version 16.1 of Stata (metaprop package), a random-effects model was used to compute the pooled estimates of outcome prevalence between populations by assuming that these studies are randomly selected from their targeted populations in Latin America to generalise our results to comparable studies in the region (Borenstein *et al.*, 2021). We computed prediction intervals to show the range of the effect sizes across studies (Borenstein *et al.*, 2017). The I^2 statistic was used to calculate variance difference from effect sizes in order to quantify heterogeneity rather than sampling error (Higgins *et al.*, 2019). Visual inspection of the Doi plot and the Luis Furuya–Kanamori (Furuya-Kanamori *et al.*, 2018) index were used to assess publication bias (Kounou *et al.*, 2020; Yitayih *et al.*, 2020). The event ratio was used as the primary effect measure for the pooled estimates.

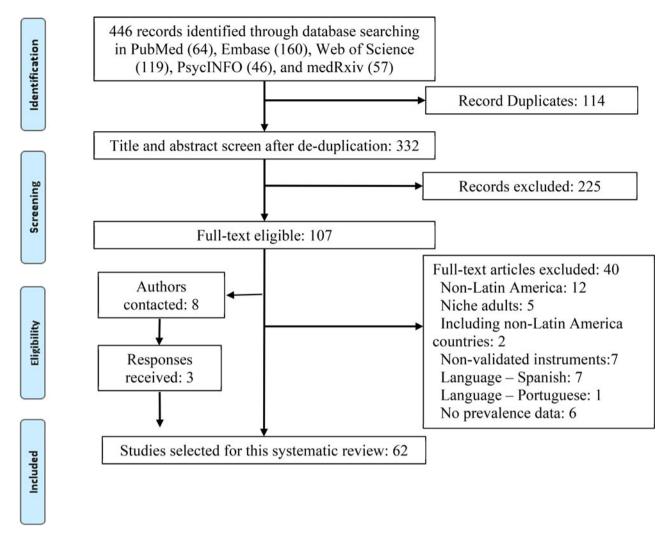


Fig. 1. PRISMA flow diagram.

Results

Screening of studies

A total of 446 records were identified through searching bibliographical databases and other sources (Fig. 1). After removing 114 duplicates, a total of 332 records advanced to the screening phase. After excluding 225 records that did not pass the title and abstract screening, 107 records were identified as eligible for full-text screening. Among them, 40 papers were excluded for different reasons. For example, we excluded seven papers in Spanish and one paper in Portuguese. We sent emails to the authors of eight studies, to request missing critical information; three studies provided new prevalence data and were included in the final pool. Therefore, 62 studies, focused on populations in Latin America, were used in the final data extraction and analysis (online Supplementary Table S2).

Study characteristics

A total of 65 unique samples from 62 studies involving 196 950 participants from Latin America were included in this meta-analysis (Badellino *et al.*, 2020, 2022; Campos *et al.*, 2020, 2021*a*, 2021*b*; Chen *et al.*, 2021*a*, 2021*b*; Civantos *et al.*, 2020; Cortés-Álvarez *et al.*, 2020; Dal'Bosco *et al.*, 2020; De Boni *et al.*,

2020; Fernández et al., 2020; Giardino et al., 2020; Guiroy et al., 2020; Malgor et al., 2020; Martinez et al., 2020; Medeiros et al., 2020; Mier-Bolio et al., 2020; Monterrosa-Castro et al., 2020; Mora-Magaña et al., 2020; Passos et al., 2020; Paz et al., 2020; Samaniego et al., 2020; Schuch et al., 2020; Yáñez et al., 2020; Antiporta et al., 2021; Boluarte-Carbajal et al., 2021; Brito-Marques et al., 2021; Cayo-Rojas et al., 2021; Cénat et al., 2021; Dantas et al., 2021; de Oliveira Andrade et al., 2021; Espinosa-Guerra et al., 2021; Esteves et al., 2021; Fernandez et al., 2021; Ferreira et al., 2021; Feter et al., 2021; Flores-Torres et al., 2021; García-Espinosa et al., 2021; Goularte et al., 2021; Landaeta-Díaz et al., 2021; Loret de Mola et al., 2021; Mautong et al., 2021; Mendonca et al., 2021; Mota et al., 2021; Nayak et al., 2021; Puccinelli et al., 2021; Ribeiro et al., 2021; Schmitt Jr et al., 2021; Scotta et al., 2021; Serafim et al., 2021; Souza et al., 2021; Torrente et al., 2021a, 2021b; Villela et al., 2021; Vitorino et al., 2021; Werneck et al., 2021; Zhang et al., 2021a, 2021c; da Silva Júnior et al., 2021; Robles et al., 2021) (Table 1 and online Supplementary Table S2). Some studies include multiple independent samples. For example, one study examined the prevalence of both general healthcare workers and frontline healthcare workers. Among them, 35 samples (53.85%) were of general populations (Passos et al., 2020; Antiporta et al., 2021; Boluarte-Carbajal et al., 2021; de Oliveira Andrade et al., 2021; Espinosa-Guerra

Table 1. Characteristics of the studies on mental health in Latin America during the COVID-19 pandemic

Overall 62/55 100 Prevalence Outcome* - Prevalence Anvidety 93 43,79	Characteristics	Total number of studies/samples ^a	Percent	Level of analysis
Anxiety 95 42,79 Depression 87 33.19 Distress 21 3.46 Insomnia 19 8.56 Severity ¹ Prevalence Above mild 77 3.668 Above moderate 87 39.19 Above severe 52 23.42 Overall 6 2.71 Population 5 3.08 Frontline HCWs 19 3.22 General Population 35 33.85 Students 9 13.85 Students 9 13.85 Sampling country Sample Argentina 8 12.23 Bolivia 1 1.54 Grazil 32 49.22 Chile 1 1.54 Chile 1 1.54 Colombia 1 1.54 Ecuador 3 4.62 Panama 1 1.54 Peru 6 </td <td>Overall</td> <td>62/65</td> <td>100</td> <td></td>	Overall	62/65	100	
Depression	Outcome ^b		-	Prevalence
Distress 21 9.46	Anxiety	95	42.79	
Insomina 19 8.56 Seventy ^b Prevalence Above mild 77 34.68 Above severe 52 23.42 Overall 6 2.71 Population Sample Frontline HCWS 2 3.08 General HCWS 19 29.22 General population 35 53.85 Students 9 13.85 Sampling country Sample Sample Argentina 8 12.31 Bolivia 1 1.54 Brazil 32 49.22 Chile 1 1.54 Golombia 1 1.54 Ectuador 3 4.62 Haiti 1 1.54 Peragusy 1 1.54 Peragusy 1 1.54 Peru 6 9.23 Trinidad and Tobago 1 1.54 Peru 6 9.23 Trinidad and Tobago <td>Depression</td> <td>87</td> <td>39.19</td> <td></td>	Depression	87	39.19	
Severity ^b Prevalence Above mild 77 34.68 Above moderate 87 39.19 Above sever 52 23.42 Overall 6 2.71 Population 5 3.08 Frontline HCWs 19 29.22 General HOWs 19 29.22 General population 35 53.85 Students 9 13.85 Sampling country Sample Agentina 8 12.31 Brazil 32 49.22 Chile 1 1.54 Chile 1 1.54 Ecuador 3 4.62 Haiti 1 1.54 Mexico 8 12.30 Paramam 1 1.54 Mexico 8 12.30 Paraguay 1 1.54 Peru 6 9.23 Trinidad and Tobago 1 1.54 Mised 1	Distress	21	9.46	
Above mild 77 34.68 Above moderate 87 39.19 Above severe 52 23.42 Overall 6 2.71 Population Image: Control of the control	Insomnia	19	8.56	
Above moderate 87 39.19 Above severe 52 23.42 Overall 6 2.71 Population Sample Footline HCWs 2 3.08 General HCWs 19 29.22 General population 35 53.85 Students 9 13.85 Sampling country Sample Argentina 8 12.31 Bolivia 1 1.54 Brazil 32 49.22 Chile 1 1.54 Colombia 1 1.54 Ecuador 3 4.62 Haiti 1 1.54 Mexico 8 12.30 Panama 1 1.54 Peraguay 1 1.54 Peraguay 1 1.54 Prinda and Tobago 1 1.54 Mixed 1 1.54 William 3 4.83 Medium 32	Severity ^b			Prevalence
Above severe 52 23.42 Overall 6 2.71 Population Sample Frontine HCWs 2 3.08 General HCWS 19 29.22 General population 35 53.85 Students 9 13.85 Sampling country Sample Argentina 8 12.31 Bolivia 1 1.54 Brazil 32 49.22 Chile 1 1.54 Colombia 1 1.54 Ecuador 3 4.62 Haiti 1 1.54 Mexico 8 12.30 Panama 1 1.54 Paraguay 1 1.54 Peru 6 9.23 Trinida and Tobago 1 1.54 Mixed 1 1.54 William 3 4.84 Ouality 5 5tudy Cohort 3 4.84	Above mild	77	34.68	
Overall 6 2.71 Population Sample Frontline HCWs 2 3.08 General HCWs 19 29.22 General population 35 53.85 Students 9 13.85 Sampling country Sample Argentina 8 12.31 Bolivia 1 1.54 Brazil 32 49.22 Chile 1 1.54 Ecuador 3 4.62 Ecuador 3 4.62 Haiti 1 1.54 Mexico 8 12.30 Panaguay 1 1.54 Peru 6 9.23 Trinidad and Tobago 1 1.54 Mixed 1 1.54 Quality 5 5tudy Design 5tudy Cohort 3 4.83 Medium 3 4.84 Design 5tudy Cross-s	Above moderate	87	39.19	
Population Sample Frontline HCWs 2 3.08	Above severe	52	23.42	
Frontline HCWs 2 3.08 General HCWs 19 29.22 General population 35 53.85 Students 9 13.85 Sampling country Sample Argentina 8 12.31 Bolivia 1 1.54 Brazil 32 49.22 Chile 1 1.54 Colombia 1 1.54 Ecuador 3 4.62 Halti 1 1.54 Mexico 8 12.30 Panama 1 1.54 Peru 6 9.23 Trinidad and Tobago 1 1.54 Mixed 1 1.54 Mixed 1 1.54 Mixed 3 48.39 Medium 3 48.39 Medium 3 48.39 Medium 3 4.84 Cohort 3 4.84 Cohort 59 9	Overall	6	2.71	
General HCWs 19 29.22 General population 35 53.85 Students 9 13.85 Sampling country Sample Argentina 8 12.31 Bolivia 1 1.54 Brazil 32 49.22 Chile 1 1.54 Cidombia 1 1.54 Ecuador 3 4.62 Halit 1 1.54 Mexico 8 12.30 Panama 1 1.54 Peru 6 9.23 Trinidad and Tobago 1 1.54 Mixed 1 1.54 Mixed 1 1.54 Mixed 1 1.54 Quality Study High 30 48.39 Medium 32 51.61 Design To Study Cohort 3 4.84 Cross-sectional 59 95.16	Population			Sample
General population 35 53.85 Students 9 13.85 Sampling country Sample Argentina 8 12.31 Bolivia 1 1.54 Brazil 32 49.22 Chile 1 1.54 Colombia 1 1.54 Ecuador 3 4.62 Halit 1 1.54 Mexico 8 12.30 Panama 1 1.54 Peru 6 9.23 Trinidad and Tobago 1 1.54 Mixed 1 3.54 Medium 3 48.39 Medium 3 48.39 Medium 3 4.84 Cobort 3 4.84	Frontline HCWs	2	3.08	
Students 9 13.85 Sampling country Sample Argentina 8 12.31 Bolivia 1 1.54 Brazil 32 49.22 Chile 1 1.54 Colombia 1 1.54 Ecuador 3 4.62 Haiti 1 1.54 Mexico 8 12.30 Panama 1 1.54 Peru 6 9.23 Trinidad and Tobago 1 1.54 Mixed 1 1.54 Mixed 1 1.54 Quality 1 1.54 High 30 48.39 Medium 32 51.61 Design 5 51.61 Cohort 3 4.84 Cross-sectional 59 95.16 Preprint 4 6.45	General HCWs	19	29.22	
Sampling country Sample Argentina 8 12.31 Bolivia 1 1.54 Brazil 32 49.22 Chile 1 1.54 Colombia 1 1.54 Ecuador 3 462 Haiti 1 1.54 Mexico 8 12.30 Panama 1 1.54 Peru 6 9.23 Trinidad and Tobago 1 1.54 Mixed 1 1.54 Quality 1 1.54 Mixed 1 1.54 High 30 48.39 Medium 32 51.61 Design 50 51.61 Cohort 3 4.84 Const-sectional 59 95.16 Preprint 4 6.45	General population	35	53.85	
Argentina 8 12.31 Bolivia 1 1.54 Brazil 32 49.22 Chile 1 1.54 Colombia 1 1.54 Ecuador 3 4.62 Haiti 1 1.54 Mexico 8 12.30 Panama 1 1.54 Peru 6 9.23 Trinidad and Tobago 1 1.54 Mixed 1 1.54 Quality 1 1.54 Wedium 30 48.39 Medium 32 51.61 Design Study Cohort 3 4.84 Cross-sectional 59 95.16 Publication 4 6.45	Students	9	13.85	
Bolivia 1 1.54 Brazil 32 49.22 Chile 1 1.54 Colombia 1 1.54 Ecuador 3 4.62 Haiti 1 1.54 Mexico 8 12.30 Panama 1 1.54 Paraguay 1 1.54 Peru 6 9.23 Trinidad and Tobago 1 1.54 Mixed 1 1.54 Quality 1 1.54 High 30 48.39 Medium 32 51.61 Design 5 Study Cohort 3 4.84 Cross-sectional 59 95.16 Publication 4 6.45	Sampling country			Sample
Brazil 32 49.22 Chile 1 1.54 Colombia 1 1.54 Ecuador 3 4.62 Haiti 1 1.54 Mexico 8 12.30 Panama 1 1.54 Paraguay 1 1.54 Peru 6 9.23 Trinidad and Tobago 1 1.54 Mixed 1 1.54 Quality Study High 30 48.39 Medium 32 51.61 Design Study Cohort 3 4.84 Cross-sectional 59 95.16 Publication 4 6.45	Argentina	8	12.31	
Chile 1 1.54 Colombia 1 1.54 Ecuador 3 4.62 Haiti 1 1.54 Mexico 8 12.30 Panama 1 1.54 Paraguay 1 1.54 Peru 6 9.23 Trinidad and Tobago 1 1.54 Mixed 1 1.54 Quality Study High 30 48.39 Medium 32 51.61 Design Study Cohort 3 4.84 Cross-sectional 59 95.16 Publication 4 6.45	Bolivia	1	1.54	
Colombia 1 1.54 Ecuador 3 4.62 Haiti 1 1.54 Mexico 8 12.30 Panama 1 1.54 Paraguay 1 1.54 Peru 6 9.23 Trinidad and Tobago 1 1.54 Mixed 1 1.54 Quality 5tudy High 30 48.39 Medium 32 51.61 Design Study Cohort 3 4.84 Cross-sectional 59 95.16 Publication 4 6.45	Brazil	32	49.22	
Ecuador 3 4.62 Haiti 1 1.54 Mexico 8 12.30 Panama 1 1.54 Paraguay 1 1.54 Peru 6 9.23 Trinidad and Tobago 1 1.54 Mixed 1 1.54 Quality Study High 30 48.39 Medium 32 51.61 Design Study Cohort 3 4.84 Cross-sectional 59 95.16 Publication 4 6.45	Chile	1	1.54	
Haiti 1 1.54 Mexico 8 12.30 Panama 1 1.54 Paraguay 1 1.54 Peru 6 9.23 Trinidad and Tobago 1 1.54 Mixed 1 1.54 Quality Study High 30 48.39 Medium 32 51.61 Design Study Cohort 3 4.84 Cross-sectional 59 95.16 Publication 5 Study Preprint 4 6.45	Colombia	1	1.54	
Mexico 8 12.30 Panama 1 1.54 Paraguay 1 1.54 Peru 6 9.23 Trinidad and Tobago 1 1.54 Mixed 1 1.54 Quality Study High 30 48.39 Medium 32 51.61 Design Study Cohort 3 4.84 Cross-sectional 59 95.16 Publication 4 6.45	Ecuador	3	4.62	
Panama 1 1.54 Paraguay 1 1.54 Peru 6 9.23 Trinidad and Tobago 1 1.54 Mixed 1 1.54 Quality Study High 30 48.39 Medium 32 51.61 Design Study Cohort 3 4.84 Cross-sectional 59 95.16 Publication 5 Study Preprint 4 6.45	Haiti	1	1.54	
Paraguay 1 1.54 Peru 6 9.23 Trinidad and Tobago 1 1.54 Mixed 1 1.54 Quality Study High 30 48.39 Medium 32 51.61 Design Study Cohort 3 4.84 Cross-sectional 59 95.16 Publication Study Preprint 4 6.45	Mexico	8	12.30	
Peru 6 9.23 Trinidad and Tobago 1 1.54 Mixed 1 1.54 Quality Study High 30 48.39 Medium 32 51.61 Design Study Cohort 3 4.84 Cross-sectional 59 95.16 Publication Study Preprint 4 6.45	Panama	1	1.54	
Trinidad and Tobago 1 1.54 Mixed 1 1.54 Quality Study High 30 48.39 Medium 32 51.61 Design Study Cohort 3 4.84 Cross-sectional 59 95.16 Publication Study Preprint 4 6.45	Paraguay	1	1.54	
Mixed 1 1.54 Quality Study High 30 48.39 Medium 32 51.61 Design Study Cohort 3 4.84 Cross-sectional 59 95.16 Publication Study Preprint 4 6.45	Peru	6	9.23	
Quality Study High 30 48.39 Medium 32 51.61 Design Study Cohort 3 4.84 Cross-sectional 59 95.16 Publication Study Preprint 4 6.45	Trinidad and Tobago	1	1.54	
High 30 48.39 Medium 32 51.61 Design Study Cohort 3 4.84 Cross-sectional 59 95.16 Publication Study Preprint 4 6.45	Mixed	1	1.54	
Medium 32 51.61 Design Study Cohort 3 4.84 Cross-sectional 59 95.16 Publication Study Preprint 4 6.45	Quality			Study
Design Study Cohort 3 4.84 Cross-sectional 59 95.16 Publication Study Preprint 4 6.45	High	30	48.39	
Cohort 3 4.84 Cross-sectional 59 95.16 Publication Study Preprint 4 6.45	Medium	32	51.61	
Cross-sectional5995.16PublicationStudyPreprint46.45	Design			Study
Publication Study Preprint 4 6.45	Cohort	3	4.84	
Preprint 4 6.45	Cross-sectional	59	95.16	
	Publication			Study
Published 58 93.55	Preprint	4	6.45	
	Published	58	93.55	

(Continued)

Table 1. (Continued.)

Characteristics	Total number of studies/samples ^a	Percent	Level of analysis
Overall	Mean (median)	Range	
Number of participants	3030 (671)	31-57 446	Sample
Female proportion	67.9% (72.25%)	3.4-89.8%	Sample
Response rate	66.0% (73.7%)	11.4-100%	Sample

^aSome studies include multiple independent samples. For example, one study ⁴⁷examined the prevalence of both general healthcare workers and frontline healthcare workers. ^bOne independent sample in a study may report anxiety, depression and insomnia at the levels of mild above, moderate above and severe. Therefore, the total number of prevalence is larger than the total number of independent samples.

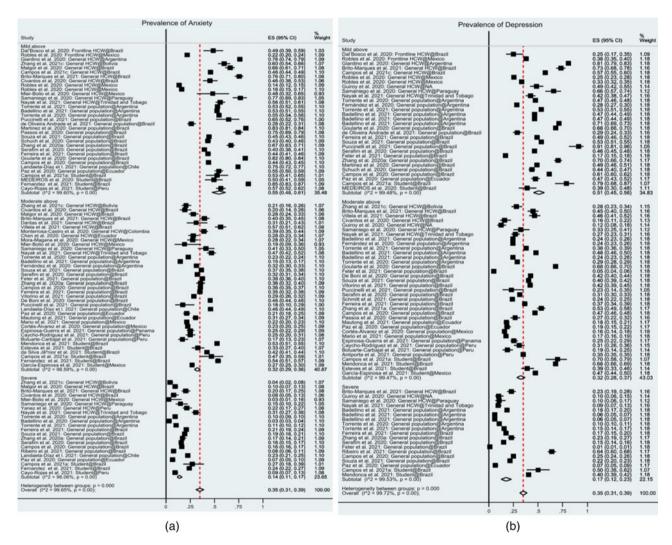


Fig. 2. The square markers indicate the prevalence of insomnia symptoms among population groups of interest. The diamonds represent the pooled estimates. (a) Forest plot indicating the pooled prevalence of anxiety among included studies. (b) Forest plot indicating the pooled prevalence of depression among included studies. (c) Forest plot indicating the pooled prevalence of insomnia among included studies.

et al., 2021; Ferreira et al., 2021; Landaeta-Díaz et al., 2021; Mautong et al., 2021; Ribeiro et al., 2021; Schmitt Jr et al., 2021; Souza et al., 2021; Torrente et al., 2021b; Vitorino et al., 2021; Badellino et al., 2022), two samples (3.08%) were of frontline healthcare workers (Dal'Bosco et al., 2020; Robles et al., 2021), 19 samples (29.22%) were from general healthcare workers (Chen et al., 2020; Civantos et al., 2020; Giardino et al., 2020; Guiroy et al., 2020; Malgor

et al., 2020; Monterrosa-Castro et al., 2020; Mora-Magaña et al., 2020; Samaniego et al., 2020; Yáñez et al., 2020; Zhang et al., 2021a; Villela et al., 2021; Nayak et al., 2021; Dantas et al., 2021; Mota et al., 2021; Brito-Marques et al., 2021; Campos et al., 2021b; Mier-Bolio et al., 2020; Robles et al., 2021) and nine samples (13.85%) were based on university students (Medeiros et al., 2020; Campos et al., 2021a; Cayo-Rojas et al., 2021; Esteves et al., 2021;

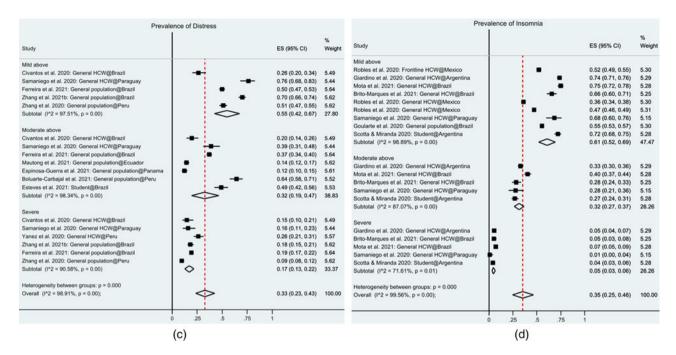


Fig. 2. (Continued.)

Fernandez *et al.*, 2021; García-Espinosa *et al.*, 2021; Mendonca *et al.*, 2021; Scotta *et al.*, 2021; da Silva Júnior *et al.*, 2021). Of the 62 studies, 32 were from Brazil (49.22%) (Table 1). Except for three (4.84%) longitudinal cohort studies (Feter *et al.*, 2021; Flores-Torres *et al.*, 2021; Loret de Mola *et al.*, 2021), the majority of the studies were cross-sectional (95.16%). The sample size varied from 62 to 196 950 participants. The participation rates varied from 11.4% to 100.0% with a median value of 72.25%. The female proportions among the 65 samples varied from 3.4% to 89.8% with a median of 72.25%.

Estimates of pooled prevalence of psychological morbidity symptoms

In Latin America, 56 samples from 54 studies reported the prevalence of anxiety symptoms among 128 060 participants (Badellino et al., 2020; Campos et al., 2020, 2021a, 2021b; Chen et al., 2020; Civantos et al., 2020; Cortés-Álvarez et al., 2020; Dal'Bosco et al., 2020; De Boni et al., 2020; Fernández et al., 2020; Malgor et al., 2020; Martinez et al., 2020; Medeiros et al., 2020; Mier-Bolio et al., 2020; Monterrosa-Castro et al., 2020; Mora-Magaña et al., 2020; Passos et al., 2020; Paz et al., 2020; Samaniego et al., 2020; Schuch et al., 2020; Yáñez et al., 2020; Boluarte-Carbajal et al., 2021; Cayo-Rojas et al., 2021; Cénat et al., 2021; Dantas et al., 2021; de Oliveira Andrade et al., 2021; Espinosa-Guerra et al., 2021; Fernandez et al., 2021; Ferreira et al., 2021; Feter et al., 2021; Flores-Torres et al., 2021; García-Espinosa et al., 2021; Giardino et al., 2020; Goularte et al., 2021; Landaeta-Díaz et al., 2021; Loret de Mola et al., 2021; Mautong et al., 2021; Mendonca et al., 2021; Nayak et al., 2021; Puccinelli et al., 2021; Ribeiro et al., 2021; Serafim et al., 2021; Souza et al., 2021; Torrente *et al.*, 2021*a*, 2021*b*; Vitorino *et al.*, 2021; Werneck *et al.*, 2021; Zhang et al., 2021a, 2021b; Caycho-Rodriguez et al., 2022; da Silva Júnior et al., 2021; Robles et al., 2021). Among all the anxiety survey tools used, the Generalised Anxiety Symptoms 7-items scale (GAD-7) was the most common (51.85%), followed by the

Depression, Anxiety and Stress Scale – 21 Items (DASS-21) (18.52%), the Hospital Anxiety and Depression Scale (HADS) (9.26%), Beck Anxiety Inventory (BAI) (3.70%) and nine others (each 1.85%). The cut-off values to determine the overall prevalence as well as severe anxiety varied across studies. In the random-effects model, the pooled prevalence of anxiety was 35% (95% CI: 31–38%) in the 54 studies (Fig. 2a). This finding suggests that, on average, 35% of the adults in Latin America had anxiety symptoms during COVID-19. Based on a normal distribution, its prediction internal is 5–75%, and the prevalence of anxiety symptoms in any comparable study will fall in this range.

A total of 49 samples from 46 studies reported the prevalence of depression among 139 559 respondents (Badellino et al., 2020, 2022; Campos et al., 2020; Civantos et al., 2020; Cortés-Álvarez et al., 2020; Dal'Bosco et al., 2020; De Boni et al., 2020; Fernández et al., 2020; Giardino et al., 2020; Guiroy et al., 2020; Martinez et al., 2020; Medeiros et al., 2020; Mora-Magaña et al., 2020; Passos et al., 2020; Paz et al., 2020; Samaniego et al., 2020; Schuch et al., 2020; Antiporta et al., 2021; Boluarte-Carbajal et al., 2021; de Oliveira Andrade et al., 2021; Espinosa-Guerra et al., 2021; Ferreira et al., 2021; Feter et al., 2021; García-Espinosa et al., 2021; Goularte et al., 2021; Loret de Mola et al., 2021; Mautong et al., 2021; Mendonca et al., 2021; Nayak et al., 2021; Puccinelli et al., 2021; Ribeiro et al., 2021; Schmitt Jr et al., 2021; Serafim et al., 2021; Souza et al., 2021; Torrente et al., 2021a, 2021b; Villela et al., 2021; Zhang et al., 2021a, 2021b; Caycho-Rodriguez et al., 2022; Robles et al., 2021). Among all the depression survey tools, the Patient Health Questionnaire (PHQ)-9 was the most frequently used (50%), followed by DASS-21 (21.74), HADS (10.87%), the Centre for Epidemiologic Studies Depression Scale (CESD) (4.35%) and six others (each 2.17%). Analysing the random-effects model, the pooled prevalence of depression was 35% (95% CI: 31–39%) among the 46 studies (Fig. 2b). This finding suggests that, on average, 35% of the adults in Latin America had depression symptoms during COVID-19. Its prediction internal is 7-71%.

Table 2. Pooled prevalence estimates of mental health symptoms by outcome, population, severity and region subgroups during the COVID-19 pandemic

First-level subgroup	Second-level subgroup	Prevalence (%)	95% CI (%)	p Value
Aggregated		35	32-37	<0.001
Outcome	Anxiety	35	31-38	<0.001
	Depression	35	31–39	<0.001
	Distress	32	25–40	<0.001
	Insomnia	35	25–46	<0.001
Population	Frontline HCWs	37	24-51	<0.001
	General HCWs	34	29-39	<0.001
	General population	33	30-37	<0.001
	Students	45	37-53	<0.001
Severity	Above mild	54	50-58	<0.001
	Above moderate	32	30-35	<0.001
	Above severe	14	12-17	<0.001
	Overall	32	22-44	<0.001
Region	South America	36	33-38	<0.001
	Central America	28	24-33	<0.001
	Countries speaking Spanish	30	27-33	<0.001
	Countries speaking Portuguese	40	36-43	<0.001
Quality	Studies with high quality	42	38-45	<0.001
	Studies with medium quality	31	28-34	<0.001

CI, confidence interval.

Thirteen studies studied mental distress among 10 335 participants (Chen et al., 2020; Civantos et al., 2020; Cortés-Álvarez et al., 2020; Fernández et al., 2020; Reidy, 2020; Samaniego et al., 2020; Yáñez et al., 2020; Boluarte-Carbajal et al., 2021; Espinosa-Guerra et al., 2021; Ferreira et al., 2021; Zhang et al., 2021c). Among all the distress survey tools, DASS-21 was the most frequently used (30.77%), followed by COVID-19 Peritraumatic Distress Index (CPDI), Impact of Event Scale – Revised (IES) and K6 (15.38% each) and three others (7.69% each). In the random-effects model, the pooled prevalence of distress was 32% (95% CI: 25–40%) (Fig. 2c). This finding suggests that, on average, 32% of the adults in Latin America had distress symptoms during COVID-19. Its prediction interval is 1–79%.

Nine samples from seven studies (Giardino *et al.*, 2020; Samaniego *et al.*, 2020; Brito-Marques *et al.*, 2021; Goularte *et al.*, 2021; Mota *et al.*, 2021; Scotta *et al.*, 2021; Robles *et al.*, 2021) studied insomnia among 12 134 respondents. The Insomnia Severity Index (ISI) (71.43%) was used most often, followed by Diagnostic and Statistical Manual (DSM) (28.57). In the random-effects model, the pooled prevalence of insomnia was 35% (95% CI: 25–46%) (Fig. 2d). Its prediction interval is 1–86%. The finding suggests that, on average, 35% of the adults in Latin America had insomnia symptoms during COVID-19 and the prevalence of insomnia symptoms in any comparable study will fall in this range.

The overall prevalence of mental health symptoms in frontline healthcare workers, general healthcare workers, the general population and students in Latin America was 37%, 34%, 33% and 45%, respectively. The overall prevalence rates of mental health symptoms that exceeded the cut-off values of mild, moderate

and severe symptoms were 54%, 32% and 14%, respectively (Table 2). The pooled prevalence rates of mental health symptoms in South America, Central America, countries speaking Spanish and countries speaking Portuguese were 36%, 28%, 30% and 40%, respectively (Table 2). Subgroup analyses results on the anxiety, depression, distress and insomnia by population, severity, region and instrument are reported in Table 3.

Quality of the studies

Of all studies, 30 studies (48.39%) were of high quality, and 32 studies (51.61%) were of medium quality (Table 1). The subgroup analysis suggests the high-quality studies reported a higher prevalence of mental health symptoms in Latin America (42%) than those of medium quality (31%) (Table 2).

Detection of publication bias

The Doi plot and Luis Furuya–Kanamori index were used to quantify publication bias rather than the funnel plot and Egger's statistics (Furuya-Kanamori *et al.*, 2018; Kounou *et al.*, 2020). The symmetrical, hill-shaped Doi plot and a Luis Furuya–Kanamori (LFK) index of –0.81 indicated 'no asymmetry' and a lower likelihood of publication bias (Fig. 3).

Discussion

The analysis of 62 studies with 196 950 participants from Latin America generated pooled prevalence of anxiety, depression, distress and insomnia of 35%, 35%, 32% and 35%, respectively.

Stephen X. Zhang et al.

 Table 3. Subgroup analyses of the prevalence of anxiety, depression and insomnia symptoms

Groups	Subgroups	Anxiety	Depression	Distress	Insomnia
Number of stu	dies	54	46	13	7
Number of san	nples	56	49	13	9
Number of pre	valence	95	87	21	19
Number of par	ticipants	128 060	139 559	10 335	12 134
Aggregated		35%, 95% CI: 31-39%	35%, 95% CI: 31–39%	32%, 95% CI: 25-40%	35%, 95% CI: 25-46%
Population	Frontline HCWs	23%, 95% CI: 21-26%	37%, 95% CI: 34–39%	NA	NA
	General HCWs	34%, 95% CI: 26-42%	34%, 95% CI: 25-44%	30%, 95% CI: 19-43%	34%, 95% CI: 21-47%
	General population	34%, 95% CI: 29-40%	33%, 95% CI: 28-37%	32%, 95% CI: 23-43%	NA
	Students	43%, 95% CI: 33-53%	54%, 95% CI: 42-65%	NA	31%, 95% CI: 2-75%
Severity	Above mild	55%, 95% CI: 48-61%	51%, 95% CI: 45-56%	55%, 95% CI: 42-67%	61%, 95% CI: 52-69%
	Above moderate	32%, 95% CI: 29-36%	32%, 95% CI: 28-37%	32%, 95% CI: 19-47%	32%, 95% CI: 27-37%
	Severe	14%, 95% CI: 11-17%	17%, 95% CI: 12-23%	17%, 95% CI: 13-22%	5%, 95% CI: 3-6%
Region	South America	37%, 95% CI: 32-41%	36%, 95% CI: 32-40%	33%, 95% CI: 25-41%	33%, 95% CI: 20-49%
	Central America	27%, 95% CI: 21-32%	27%, 95% CI: 20-34%	NA	45%, 95% CI: 37-53%
	Countries speaking Spanish	29%, 95% CI: 23-35%	29%, 95% CI: 25–34%	32%, 95% CI: 22-42%	34%, 95% CI: 21-48%
	Countries speaking Portuguese	40%, 95% CI: 35-45%	41%, 95% CI: 35–47%	33%, 95% CI: 21-46%	37%, 95% CI: 18-59%
Instrument		GAD: 32%, 95% CI: 26-38%	PHQ: 37%, 95% CI: 30-45%	CPDI: 35%, 95% CI: 10-65%	ISI: 32%, 95% CI: 17-49%
		DASS-21: 35%, 95% CI: 29-40%	DASS-21: 34%, 95% CI: 21–47%, I ² : 99.9%	IES: 18%, 95% CI: 12-24%	DSM: 48%, 95% CI: 40-55%

CI, confidence interval.

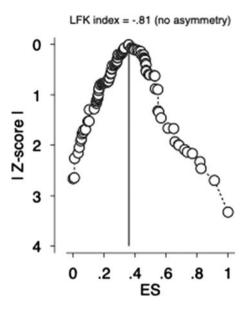


Fig. 3. The Doi plot and the Luis Furuya–Kanamori (LFK) index for publication bias. ES. effect size.

Notably, this meta-analysis is the first to investigate the prevalence of mental health symptoms during the COVID-19 crisis in Latin America. The anxiety levels in Latin America were significantly higher than other regions, such as China (25%; p < 0.001(We compared the prevalence between two regions using t-test https://www.medcalc.org/calc/comparison_of_proportions.php)) (Ren et al., 2020) and Spain (20%; p < 0.001) (Chen et al., 2021b). Latin America has a long-standing history of scarce resources to deal with mental health symptoms (Alarcón, 2003), which could explain the higher prevalence of mental health symptoms among Latin Americans as revealed by this meta-analysis. Notably, the pooled prevalence of mental health symptoms was lower in Latin America than in Africa and South Asia, as reported by other meta-analyses (Hossain et al., 2020; Chen et al., 2021a). These cross-region differences may be due to multiple reasons, including heterogeneity in COVID-19 infection rate and mortality rate, variations in and timing of containment strategies adopted by countries across regions (Middelburg and Rosendaal, 2020), and the varying degrees of resources available, including personal protective equipment (PPE), to address mental health symptoms (Batra et al., 2020).

The prevalence of mental health symptoms was higher in South America than Central America (36% ν . 28%; p < 0.001). This difference might be attributed to variations across these countries in the evolution of the pandemic (e.g. some countries such as Peru and Brazil started out well but deteriorated rapidly) (We appreciate a reviewer raising this point of discussion.), the provision and availability of PPE, healthcare facilities and capacities, the stringency of the COVID-19 responses and the political climate (Garcia et al., 2020). Previous research noted that South America generally has a high degree of political polarisation, which resulted in conflicting information being conveyed to the public that could increase the burden of COVID-19 and its associated psychological corollaries (Garcia et al., 2020). In addition, public health actions or decisions were made mostly at municipal and state levels rather than at central government levels, and the lack of central coordination posed several challenges in the control of the pandemic, contributing to an increased psychological burden (Garcia et al., 2020).

Based on the evidence of individual studies, our study found a higher prevalence of mental health symptoms among frontline HCWs (37%, p < 0.001) and university students (45%, p < 0.001) than the general population and general HCWs (Batra et al., 2020; Luo et al., 2020; Pappa et al., 2020). The vulnerabilities of frontline healthcare workers are often attributed to a higher risk of infection, burnout, the more direct exposure to suffering or dying patients, fear of COVID-19 transmission to their family members and job loss (Xiang et al., 2020; Bhandari et al., 2021). The greater prevalence of mental health symptoms among university students can be explained by the uncertainties surrounding the course of the pandemic and the sudden transition to online education (Adedoyin and Soykan, 2020; Batra et al., 2021). Moreover, many businesses scaled down their recruitment efforts, leading to limited employment opportunities for students and more competition in the graduate labour market (Reidy, 2020). These challenges added to the mental health burden among university students.

Study limitations

There are a few limitations that merit discussion. First our analysis reveals substantial heterogeneities across studies in the type of survey instruments used and the cut-off scores, both of which may affect the interpretation of the findings. Second, not all Latin American countries have been well-studied, therefore our results may have limited generalisability for the less studied nations. Third, a majority of the included studies were crosssectional, which provides no information on the prevalence over time during the pandemic. In addition, studies included in this meta-analysis relied on self-reported data of psychological symptoms by the participants and hence do not constitute mental health diagnosis from clinicians. Fourth, other outcomes, such as post traumatic stress disorder (PTSD), suicidal ideation and burnout, were not studied in this meta-analysis, leaving opportunities for prospective studies. Last, a language bias is expected because of the language restriction (only English) applied in this study. The systematic search uncovered eight papers (7.5%) that were not included for language reasons out of 107 eligible papers.

Practical implications

First, our systematic review and meta-analysis support evidencebased medicine by revealing a high proportion of mental health symptoms among the general population and healthcare workers during the COVID-19 pandemic in Latin America. However, our systematic review also reveals there is a lack of evidence in many Latin American countries to guide the relevant practice of evidence-based medicine on this topic. Only 12 of the 33 Latin American countries have been studied, leaving 21 countries without any studies to assist the practice of evidence-based healthcare. For instance, no relevant research has been done in Venezuela, the fifth-biggest South American country with a population of 28 million, in Chile, the sixth biggest South American country with a population of 18 million, nor in Guatemala (18 million population), Cuba (11 million population) and the Dominican Republic (11 million population), respectively the second, fourth and fifth most populous countries in Central America. In practice, healthcare organisations in those unstudied countries may use our results in the same region as approximate evidence before direct evidence in those countries emerges.

Our findings that the prevalence of mental health symptoms was higher in South America than Central America (36% ν . 28%; p < 0.001) provide evidence for international healthcare organisations, such as the World Psychiatric Association, on their assistance and resource allocation efforts. Our findings of a higher prevalence of mental health symptoms among frontline healthcare workers (37%, p < 0.001) and university students (45%, p < 0.001) than the general population (33%) and general healthcare workers (34%) suggest psychiatric and healthcare organisations should prioritise frontline healthcare workers and university students in Latin America.

Conclusions

This meta-analysis, to our knowledge, provides the first pooled estimates of mental health symptoms among key demographic groups during the COVID-19 crisis in Latin America. The meta-analytical findings of this study underscore the high prevalence of mental health symptoms in Latin Americans during the COVID-19 crisis. Hence, we call for more research to identify people vulnerable to mental health symptoms to enable evidence-based medicine during the pandemic.

Supplementary material. The supplementary material for this article can be found at https://doi.org/10.1017/S2045796021000767

Data. The meta-analysis does not use primary data. All the secondary data that support the findings of this study are available from the corresponding author, J. C., upon request.

Author contributions. S. X. Z.: Conceptualisation, Methodology, Validation, Formal analysis, Investigation, Data curation, Visualisation, Writing – original draft, Writing – review & editing, Supervision. K. B.: Writing – original draft, Writing – review & editing, W. X.: Investigation (Data). T. L.: Investigation (Data). R. K. D.: Investigation (Data). AY: Investigation (Data). A. D.: Investigation (Data), Writing – review & editing. B. Z. C.: Investigation (Data). R. Z. C.: Investigation (Data). S. M.: Investigation (Data). X. W.: Investigation (Data). W. Y.: Investigation. Resources J. C.: Methodology, Validation, Formal analysis, Investigation, Data curation, Visualisation, Writing – original draft, Writing – review & editing, Supervision. All authors reviewed and approved the manuscript. The corresponding author attests that all listed authors meet authorship criteria and that no others meeting the criteria have been omitted.

Financial support. Jiyao Chen has received research support from the College of Business, Oregon State University.

Conflict of interest. There are no conflicts of interest.

Ethical standards. Not applicable.

Transparency declaration. The corresponding author affirms this manuscript is an honest, accurate, and transparent account of the study being reported. No important aspects of the study have been omitted and any discrepancies from the study as planned (and, if relevant, registered) have been explained.

Patient and public involvement. No patient or public was involved in this systematic review and meta-analysis.

References

- **Adedoyin OB and Soykan E** (2020) COVID-19 pandemic and online learning: the challenges and opportunities. *Interactive Learning Environments* **2020**, 1–13.
- Alarcón RD (2003) Mental health and mental health care in Latin America. World Psychiatry 2, 54–56.

Antiporta DA, Cutipe YL, Mendoza M, Celentano DD, Stuart EA and Bruni A (2021) Depressive symptoms among Peruvian adult residents amidst a National Lockdown during the COVID-19 pandemic. BMC Psychiatry 21, 111–122.

- Badellino H, Gobbo ME, Torres E and Aschieri ME (2020) Early indicators and risk factors associated with mental health problems during COVID-19 quarantine: is there a relationship with the number of confirmed cases and deaths? *The International Journal of Social Psychiatry* **67**, 547–575.
- Badellino H, Gobbo ME, Torres E, Aschieri ME, Biotti M, Alvarez V, Gigante C and Cachiarelli M (2022) 'It's the economy, stupid': lessons of a longitudinal study of depression in Argentina. *The International Journal of Social Psychiatry* 68, 1–8.
- Batra K, Singh TP, Sharma M, Batra R and Schvaneveldt N (2020) Investigating the psychological impact of COVID-19 among healthcare workers: a meta-analysis. *International Journal of Environmental Research* and Public Health 17, 9096.
- Batra K, Sharma M, Batra R, Singh TP and Schvaneveldt N (2021) Assessing the psychological impact of COVID-19 among college students: an evidence of 15 countries. *Healthcare (Basel)* **9**, 222.
- Bhandari N, Batra K, Upadhyay S and Cochran C (2021) Impact of COVID-19 on healthcare labor market in the United States: lower paid workers experienced higher vulnerability and slower recovery. International Journal of Environmental Research and Public Health 18, 3894.
- Boluarte-Carbajal A, Navarro-Flores A and Villarreal-Zegarra D (2021) Explanatory model of perceived stress in the general population: a cross-sectional study in Peru during the COVID-19 context. Frontiers in Psychology 12, 673945.
- Borenstein M, Higgins JPT, Hedges LV and Rothstein HR (2017) Basics of meta-analysis: *I*² is not an absolute measure of heterogeneity. *Research Synthesis Methods* 8, 5–18.
- Borenstein LVH, Hedges LV, Higgins JPT and Rothstein HR (2021) Introduction to Meta-Analysis. Hoboken, NJ: John Wiley & Sons.
- Brito-Marques J, Franco CMR, de Brito-Marques PR, Martinez SCG and do Prado GF (2021) Impact of COVID-19 pandemic on the sleep quality of medical professionals in Brazil. *Arquivos De Neuro-Psiquiatria* 79, 149–155.
- Burki T (2020) COVID-19 in Latin America. The Lancet Infectious Diseases 5, 547–548.
- Campos JADB, Martins BG, Campos LA, Marôco J, Saadiq RA and Ruano R (2020) Early psychological impact of the COVID-19 pandemic in Brazil: a national survey. *Journal of Clinical Medicine* **9**, 2976.
- Campos J, Campos LA, Bueno JL and Martins BG (2021a) Emotions and mood swings of pharmacy students in the context of the coronavirus disease of 2019 pandemic. Currents in Pharmacy Teaching and Learning 13, 635–642.
- Campos J, Martins BG, Campos LA, de Fátima Valadão-Dias F and Marôco J (2021b) Symptoms related to mental disorder in healthcare workers during the COVID-19 pandemic in Brazil. *International Archives of Occupational and Environmental Health* **94**, 1023–1032.
- Carvalho RA, Santos VS, Melo CM, Gurgel RQ and Oliveira CC (2015) Inequalities in health: living conditions and infant mortality in Northeastern Brazil. *Revista de Saude Publica* **49**, 1–9.
- Caycho-Rodriguez T, Tomas JM, Vilca LW, Garcia CH, Rojas-Jara C, White M and Pena-Calero BN (2022) Predictors of mental health during the COVID-19 pandemic in older adults: the role of socio-demographic variables and COVID-19 anxiety. Psychology Health & Medicine 27, 453–465.
- Cayo-Rojas CF, Castro-Mena MJ, Agramonte-Rosell RC, Aliaga-Mariñas AS, Ladera-Castañeda MI, Cervantes-Ganoza LA and Cervantes-Liñán LC (2021) Impact of COVID-19 mandatory social isolation on the development of anxiety in Peruvian dentistry students: a logistic regression analysis. *Journal of International Society of Preventive & Community* 11, 222–229.
- Cénat JM, Dalexis RD, Guerrier M, Noorishad P-G, Derivois D, Bukaka J, Birangui J-P, Adansikou K, Clorméus LA and Kokou-Kpolou CK (2021) Frequency and correlates of anxiety symptoms during the COVID-19 pandemic in low-and middle-income countries: a multinational study. *Journal* of Psychiatric Research 132, 13–17.
- Chen X, Zhang SX, Jahanshahi AA, Alvarez-Risco A, Dai H, Li J and Ibarra VG (2020) Belief in a COVID-19 conspiracy theory as a predictor

- of mental health and well-being of health care workers in Ecuador: cross-sectional survey study. *IMIR Public Health Surveillance* **6**, e20737.
- Chen J, Farah N, Dong RK, Chen RZ, Xu W, Yin A, Chen BZ, Delios A, Miller S, Wan X and Zhang SX (2021a) The mental health under the COVID-19 crisis in Africa: a systematic review and meta-analysis. International Journal of Environmental Research and Public Health 18, 10604.
- Chen RZ, Zhang SX, Xu W, Yin A, Dong RK, Chen BZ, Delios A, McIntyre RS, Miller S and Wan X (2021b) A systematic review and meta-analysis of symptoms of anxiety, depression, and insomnia in Spain in the COVID-19 crisis. *International Journal of Environmental Research and Public Health* 19, 1018.
- Civantos AM, Bertelli A, Gonçalves A, Getzen E, Chang C, Long Q and Rajasekaran K (2020) Mental health among head and neck surgeons in Brazil during the COVID-19 pandemic: a national study. *American Journal of Otolaryngology* 41, 102694.
- Cortés-Álvarez NY, Pineiro-Lamas R and Vuelvas-Olmos CR (2020)
 Psychological effects and associated factors of COVID-19 in a Mexican sample. Journal Disaster Medicine Public Health Preparedness 14, 413–424.
- Dal'Bosco EB, Floriano LSM, Skupien SV, Arcaro G, Martins AR and Anselmo ACC (2020) Mental health of nursing in coping with COVID-19 at a regional university hospital. *Journal Revista Brasileira de Enfermagem* 73, e20200434.
- Dantas ESO, Araújo Filho JD, Silva G, Silveira MYM, Dantas MNP and Meira KC (2021) Factors associated with anxiety in multiprofessional health care residents during the COVID-19 pandemic. Revista Brasileira de Enfermagem 74S, e20200961.
- da Silva Júnior AE, de Lima Macena M, de Oliveira ADS, Praxedes DRS, de Oliveira Maranhão Pureza IR and Bueno NB (2021) Racial differences in generalized anxiety disorder during the COVID-19 pandemic among Brazilian University Students: a national survey. *Journal of Racial and Ethnic Health Disparities*. doi: 10.1007/s40615-021-01107-3
- Dávila-Cervantes CA and Agudelo-Botero M (2019) Health inequalities in Latin America: persistent gaps in life expectancy. The Lancet Planetary Health 3, 492–493.
- De Boni RB, Balanzá-Martínez V, Mota JC, Cardoso TDA, Ballester P, Atienza-Carbonell B, Bastos FI and Kapczinski F (2020) Depression, anxiety, and lifestyle among essential workers: a web survey from Brazil and Spain during the COVID-19 pandemic. *Journal of Medical Internet Research* 22, e22835.
- de Oliveira Andrade N, Correia Silva Azambuja H, Carvalho Reis Martins T, Manoel Seixas RA and Moretti Luchesi B (2021) Factors associated with depressive and anxiety symptoms in older adults during the COVID-19 pandemic: a Brazilian study. Aging & Mental Health 2021, 1–8.
- Espinosa-Guerra EA, Rodríguez-Barría ER, Donnelly CA and Carrera J-P (2021) Prevalence and associated factors with mental health outcomes among interns and residents physicians during COVID-19 epidemic in Panama: a cross-sectional study. *medRxiv*, 21254435.
- Esteves CS, de Oliveira CR and Argimon IID (2021) Social distancing: prevalence of depressive, anxiety, and stress symptoms among Brazilian students during the COVID-19 pandemic. Frontiers in Public Health 8, 5.
- Fernández RS, Crivelli L, Guimet NM, Allegri RF and Pedreira ME (2020) Psychological distress associated with COVID-19 quarantine: latent profile analysis, outcome prediction and mediation analysis. *Journal of Affective Disorders* 277, 75–84.
- Fernandez MDS, Vieira IS, Silva N, Cardoso TA, Bielavski CH, Rakovski C and Silva AER (2021) Anxiety symptoms and alcohol abuse during the COVID-19 pandemic: a cross-sectional study with Brazilian dental undergraduate students. *Journal of Dental Education* **2021**, 1–10.
- Ferreira FD, Lopes-Silva JB, Siquara GM, Manfroi EC and de Freitas PM (2021) Coping in the COVID-19 pandemia: how different resources and strategies can be risk or protective factors to mental health in the Brazilian population. *Health Psychology and Behavioral Medicine* **9**, 182–205.
- Feter N, Caputo E, Doring I, Leite J, Cassuriaga J, Reichert F, da Silva M, Coombes J and Rombaldi A (2021) Sharp increase in depression and anxiety among Brazilian adults during the COVID-19 pandemic: findings from the PAMPA cohort. *Public Health* **190**, 101–107.

- Flores-Torres MH, Murchland AR, Espinosa-Tamez P, Jaen J, Brochier M, Bautista-Arredondo S, Lamadrid-Figueroa H, Lajous M and Koenen K (2021) Prevalence and correlates of mental health outcomes during the SARS-Cov-2 epidemic in Mexico City and their association with non-adherence to stay-at-home directives, June 2020. *International Journal of Public Health* 66, 1–10.
- Furuya-Kanamori L, Barendregt JJ and Doi SAR (2018) A new improved graphical and quantitative method for detecting bias in meta-analysis. *International Journal of Evidence-Based Healthcare* 16, 195–203.
- García-Espinosa P, Ortiz-Jiménez X, Botello-Hernández E, Aguayo-Samaniego R, Leija-Herrera J and Góngora-Rivera F (2021)
 Psychosocial impact on health-related and non-health related university students during the COVID-19 pandemic. Results of an electronic survey.

 Revista Colombiana de Psiquiatria 50, 214–224.
- Garcia PJ, Alarcón A, Bayer A, Buss P, Guerra G, Ribeiro H, Rojas K, Saenz R, Snyder NSd, Solimano G, Torres R, Tobar S, Tuesca R, Vargas G and Atun R (2020) COVID-19 response in Latin America. The American Journal of Tropical Medicine and Hygiene 103, 1765–1772.
- Giardino DL, Huck-Iriart C, Riddick M and Garay A (2020) The endless quarantine: the impact of the COVID-19 outbreak on healthcare workers after three months of mandatory social isolation in Argentina. *Sleep Medicine* 76, 16–25.
- Goularte JF, Serafim SD, Colombo R, Hogg B, Caldieraro MA and Rosa AR (2021) COVID-19 and mental health in Brazil: psychiatric symptoms in the general population. *Journal of Psychiatric Research* 132, 32–37.
- Guiroy A, Gagliardi M, Coombes N, Landriel F, Zanardi C, Camino Willhuber G, Guyot JP and Valacco M (2020) COVID-19 impact among spine surgeons in Latin America. Global Spine Journal 11, 859–865.
- Higgins JPT, Thomas J, Chandler J, Cumpston M, Tianjing Li MJ and Page VAW (2019) Cochrane Handbook for Systematic Reviews of Interventions. Hoboken, NJ: John Wiley & Sons.
- Hong QN, Fàbregues S, Bartlett G, Boardman F, Cargo M, Dagenais P, Gagnon M-P, Griffiths F, Nicolau B, O'Cathain A, Rousseau M-C, Vedel I and Pluye P (2018) The mixed methods appraisal tool (MMAT) version 2018 for information professionals and researchers. Education for Information 34, 285–291.
- Hossain M, Purohit N, Sultan A, Ma P, Lisako E, McKyer J and Ahmed HU (2020) Prevalence of mental disorders in South Asia: an umbrella review of systematic reviews and meta-analyses. Asian Journal of Psychiatry 51, 102041
- Kounou KB, Guédénon KM, Foli AAD and Gnassounou-Akpa E (2020) Mental health of medical professionals during the COVID-19 pandemic in Togo. Psychiatry and Clinical Neurosciences 74, 559–560.
- Landaeta-Díaz L, González-Medina G and Agüero SD (2021) Anxiety, anhedonia and food consumption during the COVID-19 quarantine in Chile. Appetite 164, 105259.
- Liberati A, Altman DG, Tetzlaff J, Mulrow C, Gøtzsche PC, Ioannidis JPA, Clarke M, Devereaux PJ, Kleijnen J and Moher D (2009) The PRISMA statement for reporting systematic reviews and meta-analyses of studies that evaluate healthcare interventions: explanation and elaboration. *BMJ* **62**, e1–e34.
- Loret de Mola C, Blumenberg C, Martins RC, Martins-Silva T, Carpena MX, Del-Ponte B, Pearson R, Soares AL and Cesar JA (2021) Increased depression and anxiety during the COVID-19 pandemic in Brazilian mothers: a longitudinal study. *Brazilian Journal of Psychiatry* 43, 337–344.
- Luo M, Guo L, Yu M, Jiang W and Wang H (2020) The psychological and mental impact of coronavirus disease 2019 (COVID19) on medical staff and general public - a systematic review and meta-analysis. *Psychiatry Research* 291, 1–9.
- Malgor RD, Sobreira ML, Mouawad NJ, Johnson AP, Wohlauer MV, Coogan SM, Cuff RF, Coleman DM, Sheahan III MG and Woo K (2020) Brazilian vascular surgeons experience during the coronavirus (COVID-19) pandemic. Vascular 29, 451–460.
- Malta M, Murray L, Da Silva CM and Strathdee SA (2020) Coronavirus in Brazil: the heavy weight of inequality and unsound leadership. *EClinicalMedicine* 25, 1–2.
- Martinez EZ, Silva FM, Morigi TZ, Zucoloto ML, Silva TL, Joaquim AG, Dall'Agnol G, Galdino G, Martinez MOZ and Silva WRd (2020)

Physical activity in periods of social distancing due to COVID-19: a cross-sectional survey. *Ciência Saúde Coletiva* **25**, 4157–4168.

- Mautong H, Gallardo-Rumbea JA, Alvarado-Villa GE, Fernández-Cadena JC, Andrade-Molina D, Orellana-Román CE and Cherrez-Ojeda I (2021) Assessment of depression, anxiety and stress levels in the Ecuadorian general population during social isolation due to the COVID-19 outbreak: a cross-sectional study. BMC Psychiatry 21, 1–15.
- Medeiros RAD, Vieira DL, Silva EVFD, Rezende LVMDL, Santos RWD and Tabata LF (2020) Prevalence of symptoms of temporomandibular disorders, oral behaviors, anxiety, and depression in dentistry students during the period of social isolation due to COVID-19. Journal of Applied Oral Science 28, 1–8.
- Mendonca VS, Steil A and Gois AFT (2021) Mental health and the COVID-19 pandemic: a study of medical residency training over the years. Clinics 76, 1–6.
- Middelburg RA and Rosendaal FR (2020) COVID-19: how to make betweencountry comparisons. *International Journal of Infectious Diseases* 96, 477–481.
- Mier-Bolio JR, Arroyo-González JM, Baques-Guillén E, Valdez-Lopez JF, Torre-García ÁJ, Rodríguez-Rodríguez OE and Rivera-Arroyo G (2020) COVID-19 y ansiedad en oftalmólogos. Revista Mexicana de Oftalmologia 94, 223–227.
- Monterrosa-Castro A, Redondo-Mendoza V and Mercado-Lara M (2020) Psychosocial factors associated with symptoms of generalized anxiety disorder in general practitioners during the COVID-19 pandemic. *Journal of Investigative Medicine* 68, 1228–1234.
- Mora-Magaña I, Lee SA, Maldonado-Castellanos I, Jiménez-Gutierrez C, Mendez-Venegas J, Maya-Del-Moral A, Rosas-Munive MD, Mathis AA and Jobe MC (2020) Coronaphobia among healthcare professionals in Mexico: a psychometric analysis. *Death Studies* 1808762, 1–10.
- Mota IA, Oliveira Sobrinho GD, Morais IPS and Dantas TF (2021) Impact of COVID-19 on eating habits, physical activity and sleep in Brazilian healthcare professionals. *Arquivos de Neuro-psiquiatria* **79**, 429–436.
- Nayak BS, Sahu PK, Ramsaroop K, Maharaj S, Mootoo W, Khan S and Extravour RM (2021) Prevalence and factors associated with depression, anxiety and stress among healthcare workers of Trinidad and Tobago during COVID-19 pandemic: a cross-sectional study. BMJ Open 11, e044397.
- Pablo GSd, Vaquerizo-Serrano J, Catalan A, Arango C, Moreno C, Ferre F, Shin JI, Sullivan S, Brondino N, Solmi M and Fusar-Poli P (2020) Impact of coronavirus syndromes on physical and mental health of health care workers: systematic review and meta-analysis. *Journal of Affective Disorders* 275, 48–57.
- Pappa S, Ntella V, Giannakas T, Giannakoulis VG, Papoutsi E and Katsaounou P (2020) Prevalence of depression, anxiety, and insomnia among healthcare workers during the COVID-19 pandemic: a systematic review and meta-analysis. *Brain, Behavior, and Immunity* 88, 901–907.
- Passos L, Prazeres F, Teixeira A and Martins C (2020) Impact on mental health due to COVID-19 pandemic: cross-sectional study in Portugal and Brazil. *International Journal of Environmental Research and Public Health* 17, 1–13.
- Paz C, Mascialino G, Adana-Díaz L, Rodríguez-Lorenzana A, Simbaña-Rivera K, Gómez-Barreno L, Troya M, Páez MI, Cardenas J and Gerstner RM (2020) Anxiety and depression in patients with confirmed and suspected COVID-19 in Ecuador. Psychiatr Clinical Neurosciences 74, 554–555.
- Puccinelli PJ, Costa TS, Seffrin A, de Lira CA, Vancini RL, Knechtle B, Nikolaidis PT and Andrade MS (2021) Physical activity levels and mental health during the COVID-19 pandemic: preliminary results of a comparative study between convenience samples from Brazil and Switzerland. Medicina 57, 48.
- **Reidy T** (2020) Recruitment is on hold: the students graduating into the COVID-19 recession. *The Guardian*.
- Ren X, Huang W, Pan H, Huang T, Wang X and Ma Y (2020) Mental health during the COVID-19 outbreak in China: a meta-analysis. *Psychiatric Quarterly* 91, 1033–1045.
- Ribeiro FS, Lessa JPA, Delmolin G and Santos FH (2021) Music listening in times of COVID-19 outbreak: a Brazilian study. Frontiers in Psychology 12, 10.

- Ríos AM (2021) Latin America: COVID-19 cases by country. Available at https://www.statista.com/statistics/1101643/latin-america-caribbean-coronavirus-cases/.
- Robles R, Rodríguez E, Vega-Ramírez H, Álvarez-Icaza D, Madrigal E, Durand S, Morales-Chainé S, Astudillo C, Real-Ramírez J and Medina-Mora M-E (2021) Mental health problems among healthcare workers involved with the COVID-19 outbreak. Brazilian Journal of Psychiatry 43, 494–503.
- Samaniego A, Urzúa A, Buenahora M and Vera-Villarroel P (2020) Sintomatología asociada a trastornos de salud mental en trabajadores sanitarios en Paraguay: efecto COVID-19. Revista Interamericana de Psicología/Interamerican Journal of Psycholog 54, e1298-e1298.
- Schmitt Jr AA, Brenner AM, Primo de Carvalho Alves L, Claudino FCdA, Fleck MPdA and Rocha NS (2021) Potential predictors of depressive symptoms during the initial stage of the COVID-19 outbreak among Brazilian adults. *Journal of Affective Disorders* 282, 1090–1095.
- Schuch FB, Bulzing RA, Meyer J, Vancampfort D, Firth J, Stubbs B, Grabovac I, Willeit P, Tavares VDO and Calegaro VC (2020) Associations of moderate to vigorous physical activity and sedentary behavior with depressive and anxiety symptoms in self-isolating people during the COVID-19 pandemic: a cross-sectional survey in Brazil. Psychiatry Research 292, 113339.
- Scotta AV, Cortez MV and Miranda AR (2021) Insomnia is associated with worry, cognitive avoidance and low academic engagement in Argentinian university students during the COVID-19 social isolation. *Psychology Health Medicine* 2021, 1–16.
- Serafim AP, Durães RS, Rocca CC, Gonçalves PD, Saffi F, Cappellozza A, Paulino M, Dumas-Diniz R, Brissos S and Brites R (2021) Exploratory study on the psychological impact of COVID-19 on the general Brazilian population. *Plos One* 16, e0245868.
- Souza ASR, Souza GFA, Souza GA, Cordeiro ALN, Praciano GAF, Alves ACS, Santos ACD, Silva Junior JR and Souza MBR (2021) Factors associated with stress, anxiety, and depression during social distancing in Brazil. Revista de Saude Publica 55, 5.
- Torrente F, Yoris A, Low D, Lopez P, Bekinschtein P, Manes F and Cetkovich M (2021a) Sooner than you think: a very early affective reaction to the COVID-19 pandemic and quarantine in Argentina. *Journal of Affective Disorders* 282, 495–503.
- Torrente F, Yoris A, Low D, Lopez P, Bekinschtein P, Vázquez G, Manes F and Cetkovich M (2021b) Emotional symptoms, mental fatigue and behavioral adherence after 72 continuous days of strict lockdown during the COVID-19 pandemic in Argentina. *medRxiv*, 21255866.
- Usher K, Jackson D, Durkin J, Gyamfi N and Bhullar N (2020) Pandemic-related behaviours and psychological outcomes; a rapid literature review to explain COVID-19 behaviours. *Journal of Mental Health Nursing* 29, 1018–1034.
- Villela EFD, da Cunha IR, Fodjo JNS, Obimpeh M, Colebunders R and Van Hees S (2021) Impact of COVID-19 on healthcare workers in Brazil between August and November 2020: a cross-sectional survey. *International Journal of Environmental Research and Public Health* 18, 6511–6522.
- Vitorino LM, Yoshinari GH, Gonzaga G, Dias IF, Pereira JPL, Ribeiro IMG, Franca AB, Al-Zaben F, Koenig HG and Trzesniak C (2021) Factors associated with mental health and quality of life during the COVID-19 pandemic in Brazil. *BJPsych Open* 7, 1–8.
- Werneck AO, Silva DR, Malta DC, Souza-Júnior PR, Azevedo LO, Barros MB and Szwarcwald CL (2021) Physical inactivity and elevated TV-viewing reported changes during the COVID-19 pandemic are associated with mental health: a survey with 43,995 Brazilian adults. *Journal of Psychosomatic Research* 140, 110292.
- World Health Organization (2020) Global health estimates: Leading causes of death. Available at https://www.who.int/data/gho/data/themes/mortality-and-global-health-estimates/ghe-leading-causes-of-death.
- Xiang Y-T, Yang Y, Li W, Zhang L, Zhang Q, Cheung T and Ng CH (2020)
 Timely mental health care for the 2019 novel coronavirus outbreak is urgently needed. *The Lancet. Psychiatry* 7, 228–229.
- Yáñez JA, Jahanshahi AA, Alvarez-Risco A, Li J and Zhang SX (2020) Anxiety, distress, and turnover intention of healthcare workers in Peru by their distance to the epicenter during the COVID-19 crisis. The American Journal of Tropical Medicine and Hygiene 103, 1614–1620.

- Yitayih Y, Mekonen S, Zeynudin A, Mengistie E and Ambelu A (2020) Mental health of healthcare professionals during the early stage of the COVID-19 pandemic in Ethiopia. *The British Journal of Psychiatry* 7, 1–6.
- Zhang SX, Chen J, Jahanshahi AA, Alvarez-Risco A, Dai H, Li J and Patty-Tito RM (2021a) Succumbing to the COVID-19 pandemic health-care workers not satisfied and intend to leave their jobs. *International Journal of Environmental Research and Public Health* 2021, 1–10.
- Zhang SX, Huang H, Li J, Antonelli-Ponti M, Paiva SFd and Silva JAd (2021b) Predictors of depression and anxiety symptoms in Brazil during COVID-19. International Journal of Environmental Research and Public Health 18, 7026.
- Zhang SX, Wang Y, Jahanshahi AA, Li J and Schmitt VGH (2021c) Early evidence and predictors of mental distress of adults one month in the COVID-19 epidemic in Brazil. *Journal of Psychosomatic Research* 142, 110366.