CORNERSTONE OF THERAPY...



...IN THE TREATMENT OF PARKINSON'S SYNDROME.





A level of support you have learned to expect from Nicolet.

For more than fifteen years, Nicolet has dedicated significant resources to assure that you receive the value you expect from the innovative technology our products provide. Professional installation, in-service and formal training programs have always been available at Nicolet. When repairs are necessary, a highly skilled field service team is only a phone call away. At Nicolet, "Service after the Sale" is not just a slogan, but a commitment you can count on. Now, Nicolet is moving forward with yet another program to provide even more support — and more value with your purchase.

Announcing . . . the Professional Applications Support Program

A new Applications Department has been established. Ten professionals with more than 100 years of combined clinical and research experience are now available to assist with your applications needs. Applications managers have been assigned to support Evoked Potential, Electromyography, Topographic Mapping, Sleep Analysis and Auditory products. Another group of professionals will focus on applications research, identifying new and improved applications opportunities to insure that our products will continue to define the state of the art in applications technology.

Our applications team will also be providing more programs to improve your ability to get even more value from your Nicolet investment. Applications seminars, demonstrations, and training assistance will be provided. They will assist our technical writing staff to assure your user manuals are clear, concise and easy to understand. You will receive periodic Applications Notes presenting new procedures and

other helpful hints in the operation of your Nicolet system. And, by maintaining an ongoing dialog with you and your staff, they will assure that your opinions and ideas are reflected in new and improved products.

Our applications professionals are available by telephone to answer questions or to hear your ideas and suggestions concerning the use of your Nicolet instrument. For assistance, call the Nicolet Technical Information Center (TIC) by dialing 1-608-271-3333. Applications questions will be referred to the appropriate applications manager identified below.

Bob Lasky

Director of Applications Support & Applications Research

Mike Vivion

Intraoperative Monitoring Applications Manager Pathfinder, C-Series, Viking

Steve Kellner

Electromyography Applications Manager Viking Series

Anne Gergen

Auditory Products Applications Manager
Aurora®, Nystar®, Audit ™V, Compact Auditory

Fred Mount


Evoked Potentials & Mapping Applications Manager Compact Series, Pathfinder, BEAM,® Brainlab®

Pat Zander

Sleep Analysis Applications Manager Sleep/Wake™ Analyzer



1 - 1200 Aerowood Drive, Mississauga, Ontario L4W 2S7 Telephone (416) 625-8302 Fax (416) 625-3670



CONSENSUS: USE LEVODOPA AT THE LOWEST DOSE POSSIBLE ::3

Slow, incremental increases of levodopa can provide optimal relief of Parkinson's symptoms with minimal adverse effects, and offers greater latitude for dosage adjustment over a longer treatment period.4-6

Only Prolopa is available in a 'low-dose' 50 mg strength...

ESPECIALLY NOW...

Adjunctive therapy with the unique MAO-B inhibitor, selegiline hydrochloride, can reduce levodopa requirements by as much as 50%⁶⁻¹¹ Therefore, the need for a low-dose levodopa becomes even more important.

Prolopa offers the flexibility to meet the many demands of Parkinson's Disease



SUBSTANCE OVER STYLE

Neurophysiologists from around the world have decided to make that important purchasing decision with NeuroScan. Systems that offer more features, flexibility and power at half the price.



SCAN MAIN SCREEN



PAPERLESS EEG



DIGITAL FILTERING



BESA MULTIPLE DIPOLE FITTING



SPHERICAL SPLINE & LAPLACIAN MAPPING

SCAN[™]—AN EEG/EP WORKSTATION

ACQUISITION. Continuous or epoch based acquisition of 1-64 channels • Short to long latency EP acquisition • Variable pre- and poststimulus sampling intervals • Simultaneous display of average and raw EEG of all channels • Bipolar montages • Sweeps triggered internally, externally or by voltage criteria on any channel for backwards averaging • Storage of continuous data, single sweeps and averages · Automatic single sweep identification for later sorting on task variables • Circular input buffer enables pre-stimulus sampling on externally initiated sweeps • Output to control external devices • Baseline correction • Variable artifact rejection from any combination of channels • Patient information and acquisition parameters included in disk files • Negative displayed up or down • Configuration files for rapid setup of frequently used parameters

EDITING AND SIGNAL PROCESSING.

Digital signal processor provides rapid (10msec FFT) processing • Digital filtering • Segment continuous data into epochs • Review of individual sweeps with manual accept/reject • Post-acquisition averaging in the time or frequency domain • Complete spectrum or user defined bands • Variance computation for statistical analysis • Off-line common reference averaging, baseline correction, linear detrending and artifact rejection • User selectable sweep inclusion/exclusion criteria for sorting on task conditions • External sequencing file override for advanced single trial sorting on external task conditions • Relative EEG • Mean frequency analysis • Search on artifact-free single sweep editing • Vertical and horizontal ocular artifact removal.

STATISTICS. Construction of individual/ group averages • Waveform addition and subtraction • Pearson correlation • Intra-class correlation • Group and paired t-scores • Coherence analysis • Z-scores • MANOVA • Amplitude normalization • Data import and export to BESA and most statistical packages All possible bipolar electrode comparisons with waveform and statistical operations.

MAPPING. Cartooning of waveforms and spectra • Zoom in to create large individual maps • Display of standard EEG bands • Laplacian transform • Spike mapping • Map report generator • Map color printout • Continuous 'movie' map display • Left/right sagittal map views • User-designed maps with map template editor for customized maps with different montages • Grey scale maps • Variable number of interpolated points • Map electrode addition, removal, repositioning and renaming • Graphics based editor to create customized map displays.

BRAIN ELECTRIC SOURCE ANALYSIS.

Single moving dipole fitting and singular value decomposition for initial data exploration • Spatio-temporal multiple source analysis • Manual localization of dipoles and testing of hypotheses • Multiple dipole fitting (up to 7 sources or 35 source parameters simultaneously) • Automatic estimation of dipole source current waveforms, i.e. dynamical imaging of macroscopic source activities • Rotation of regional source dipoles to match cortical folding • Physiological constraints for increased stability and convergence of fit • Scalp maps: spherical splines, dipole, Laplacian • Interactive simulation and analysis of data: source activities, noise sources, DC-drift • Data processing: digital filtering, data decimation, spline interpolation, baseline correction, common and average reference transformations, bias-free dipole reference • Modeling up to 64 channels and 18 source waveforms • Source solutions to ASCII file and interface to SCAN.

NEW SCANTM **FEATURES**

Paperless EEG • Sorting on trial blocks, event and response types, reaction time and accuracy from behavorial tasks • Complex averaging with overlapping EEG segments • Rereference to any montage • Automatic peak detection • Increased number of points per waveform • Time and frequency domain filtering • FSP averaging • Spline interpolation • Area under the curve • SNR computations Waveform rectification
 Calibration routines • Clipboard to retain waveforms from previous recordings • Continuous files can be epoched into variable sized EEG segments • Import/export of ASCII map coordinates • Expanded batch commands.

AVAILABLE AS A COMPLETE SYSTEM OR AS SOFTWARE ONLY. AMPLIFIERS UP TO 64 CHANNELS (ANY INCREMENTS OF 4 CHANNELS) OR CONNECT TO YOUR EXISTING EEG AND EP EQUIPMENT.



A Neurosoft, Inc. Company

1035 Sterling Road / Suite 103 / Herndon, Virginia 22070 (703) 787-7575 / Fax: (703) 787-0297

The Art of Medicine,
Discipline of Science
and
...Technology of PS Medical.

Introducing



Valves and Shunt Assemblies for the treatment of Hydrocephalus.

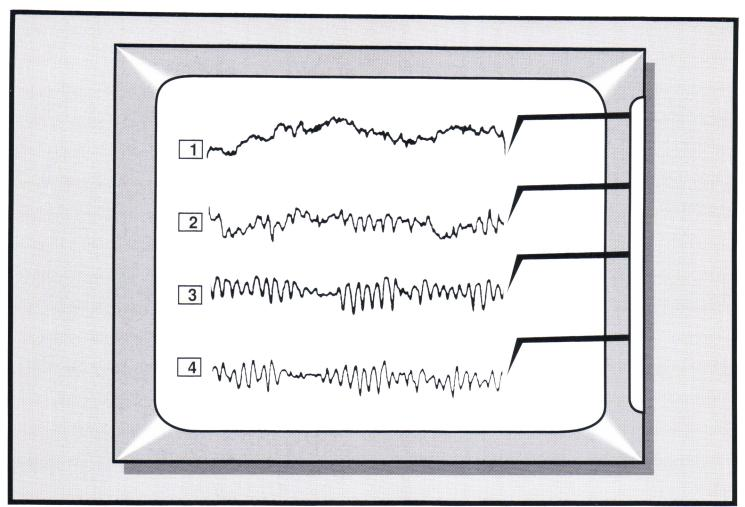


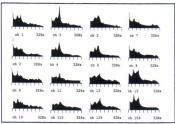
World Leader in CSF Technology



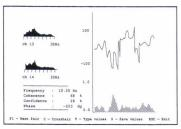
GALEN-GRYPHON MEDICAL LTD.

P.O. Box 96 - 1531 Lonsdale, North Vancouver, B.C. Canada V7M 3L6 (604) 980-9006 Fax (604) 980-3433

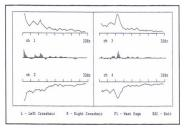




Spectra and frequency bands



Coherence and phase



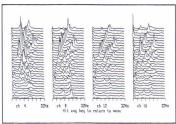
Spectral differences

Your EEG machine
+
Your personal computer
+


RHYTHM software

Powerful, inexpensive easy to use, easy to maintain, expandable

EEG analysis system



Compressed Spectral Arrays



Topographic maps (color or B & W)



People with 15 years experience in computerized EEG analysis



Because quality of life is the issue

ACTIONS Parlodel (bromocriptine mesylate) is a dopaminomimetic ergot derivate with O₂ type dopamine receptor agonist activity, and has also D₁ dopamine receptor antagonist properties. The dopaminomimetic activity of bromocriptine in the striatum is considered responsible for the clinical benefits seen in selected patients with Parkinson's disease, when low doses of the drug are gradually added to levodopa therapy in patients on long-term treatment who develop late side effects of levodopa or no longer respond to the medication. Excessive dopaminomimetic drive may, however, provoke psychotic and other adverse reactions.

The extreme variability in G.I. tract absorption and the extensive and individually variable first-pass metabolism are responsible for the broad variability in plasma concentrations of bromocriptine and, in part, for the variability in dose response.

INDICATIONS* Parkinson's Disease: Parlodel (bromocriptine mesylate) has been found to be clinically useful as an adjunct to levodopa (usually with a decarboxylase inhibitor), in the symptomatic management of selected patients with Parkinson's disease who experience prominent dyskinesia or wearing off reactions on long-term levodopa therapy.

Patients on long-term treatment who are beginning to deteriorate on levodopa therapy may be controlled by reducing the dose of levodopa and adjusting the frequency and schedule of drug administration. Patients maintained on optimal dosages of levodopa who still experience prominent dyskinesia and/or end-of-dose failure may benefit from the concomitant use of Parlodel, by decreasing the occurrence and/or severity of these manifestations. Since rapid escalation of bromocriptine doses causes severe adverse reactions, it is recommended to combine a slow increase of Parlodel, usually with a concomitant, gradual and limited reduction of levodopa dosage. Continued efficacy of bromocriptine for more than two years has not been established and there is some evidence that its efficacy tends to wane. Evidence available indicates that there is no consistent benefit from bromocriptine in patients who have not responded previously to levodopa, and studies have shown significantly more adverse reactions in bromocriptine-treated patients than in patients treated with levodopa. Parlodel is not recommended in the treatment of newly diagnosed patients or as the sole medication in Parkinson's disease.

CONTRAINDICATIONS Other than sensitivity to ergot alkaloids, no absolute contraindications to treatment with Parlodel (bromocriptine mesylate) are known. For procedure during pregnancy see "Use in Pregnancy" under Precautions.

WARNINGS Long-term treatment (6-36 months) with Parlodel in doses of 20 to 100 mg/day has been associated with pulmonary infiltrates, pleural effusion and thickening of the pleura in a few patients. Where Parlodel was discontinued, these changes slowly reverted to normal.

PRECAUTIONS Parlodel (bromocriptine mesylate) may cause hypotension, primarily postural; periodic monitoring of the blood pressure, particularly during the first days of therapy, is advisable. In some patients dizziness (vertigo) may occur with Parlodel; patients should therefore be cautioned against activities requiring rapid and precise responses, such as driving an automobile or operating dangerous machinery, until their response has been determined.

Care should be exercised when administering Parlodel concomitantly with phenothiazines or antihypertensive agents. Due to drug interaction at the receptor site, dosage should be adjusted accordingly.

Alcohol should be avoided during treatment with Parlodel. In some patients, the concomitant use of Parlodel and alcohol has given rise to alcohol intolerance and an increase in the severity and incidence of Parlodel's possible adverse reactions.

Parlodel should always be taken with food. In cases

where severe adverse effects, such as nausea, vomiting, vertigo or headaches are severe or persisting, the therapeutic dosage of Parlodel should be reduced to half of one tablet daily (1.25 mg) and increased gradually to that recommended. The dopamine antagonist domperidone may be useful in the control of severe gastrointestinal side effects in parkinsonian patients receiving Parlodel (see Drug Interactions)

As with all medication, Parlodel should be kept safely out of the reach of children.

Use In Pregnancy: If the patient wishes to become pregnant, Parlodel (bromocriptine mesylate) should be stopped as soon as possible after conception is suspected. In this event immunological confirmation should be done immediately. When pregnancy is confirmed, Parlodel, like all other drugs, should be discontinued unless, in the opinion of the treating physician, the possible benefit to the patient outweighs the potential risk to the fetus.

In human studies with Parlodel (reviewed by Turkalj, I.), there were 1410 reported pregnancies, which yielded 1236 live and 5 stillborn infants from women who took Parlodel (bromocriptine mesylate) during early pregnancy. Among the 1241 infants, 43 cases (31 minor and 12 major) of congenital anomalies were reported. The incidence (3.46%) and type of congenital malformations and the incidence of spontaneous abortions (11.13%) in this group of pregnancies does not exceed that generally reported for such occurrences in the population at large.

Use in Parkinson's Disease: Use of Parlodel (bromocriptine mesylate), particularly in high doses, may be associated with mental confusion and mental disturbances. Since patients with Parkinson's disease may manifest varying degrees of dementia, caution should be exercised when treating such patients with Parlodel.

Parlodel administered alone or concomitantly with levodopa may cause visual or auditory hallucinations. These usually resolve with dosage reduction, but discontinuation of Parlodel may be required in some cases. Rarely, after high doses, hallucinations have persisted for several weeks following discontinuation of Parlodel. Caution should be exercised when administering Parlodel to patients with a history of myocardial infarction, particularly if they have a residual atrial, nodal or ventricular arrhythmia.

Symptomatic hypotension can occur and, therefore, caution should be exercised when administering Parlodel, particularly in patients receiving antihypertensive medication. Periodic evaluation of hepatic, hematopoietic, cardiovascular and renal function is recommended.

Drug Interactions: The concomitant use of erythromycin may increase bromocriptine plasma levels.

Domperidone, a dopamine antagonist, may cause increases in serum prolactin. In so doing, domperidone may antagonise the therapeutically relevant prolactin lowering effect of Parlodel. It is possible that the antitumorigenic effect of Parlodel in patients with prolactinomas may be partially blocked by domperidone administration.

ADVERSE REACTIONS The most frequently observed adverse reactions are nausea, vomiting, headache and gastrointestinal side effects such as abdominal pain, diarrhea and constipation. All these effects may be minimized or even prevented by giving small initial doses of bromocriptine and by taking it with food.

Postural hypotension which can, on rare occasions, lead to fainting and "shock-like" syndromes has been reported in sensitive patients. This is most likely to occur during the first few days of Parlodel treatment.

When bromocriptine is added to levodopa therapy, the incidence of adverse reactions may increase. The most common newly appearing adverse reactions in combination therapy were: nausea, abnormal involuntary movements,

hallucinations, confusion, "on-off" phenomenon, dizziness, drowsiness, faintness, fainting, vomiting, asthenia, abdominal discomfort, visual disturbance, ataxia, insomnia, depression, hypotension, shortness of breath, constipation and vertigo.

Less common adverse reactions include anorexia, anxiety, blepharospasm, dry mouth, dysphagia, edema of the feet and ankles, erythromelalgia, epileptiform seizures, fatigue, headache, lethargia, mottling of skin, nasal stuffinary frequency, urinary incontinence, urinary retention and rarely signs or symptoms of ergotism such as tingling of fingers, cold feet, numbness, muscle cramps of feet and legs or exacerbation of Raynaud's syndrome.

Abnormalities in laboratory tests may include elevation of blood urea nitrogen, SGOT, SGPT, GGPT, CPK, alkaline phosphatase and uric acid, which are usually transient and not of clinical significance.

The occurrence of adverse reactions may be lessened by temporarily reducing dosage to one-half tablet two or three times daily.

SYMPTOMS AND TREATMENT OF OVERDOSE There have been several reports of acute overdosage with Parlodel (bromocriptine mesylate) in children and adults. No life threatening reactions have occurred. Symptoms reported included nausea, vomiting, dizziness, drowsiness, hypotension, sweating and hallucinations. Management is largely symptomatic; the cardiovascular system should be monitored. Metoclopramide can be used to antagonize the emesis and hallucinations in patients who have taken high doses.

DOSAGE AND ADMINISTRATION Parlodel (bromocriptine mesylate) should always be taken with food.

Although Parlodel (bromocriptine mesylate) has been found clinically useful in decreasing the severity and frequency of "on-off" fluctuations of late levodopa therapy, the decision to use bromocriptine as adjunctive treatment and the selection of dosage must be individualized in each case. A low dose is recommended. The initial dose of Parlodel is one half of a 2.5 mg tablet (1.25 mg) at bedtime with food to establish initial tolerance. Thereafter, the recommended dosage is 2.5 mg daily in two divided doses, with meals, (half a 2.5 mg tablet twice daily). The dosage may be increased very gradually, if necessary, by adding an additional 2.5 mg per day, once every 2 to 4 weeks, to be taken always in divided doses with meals. Increments should usually not exceed 2.5 mg. Clinical assessments are recommended at two week intervals or less during dosage titration, to ensure that the lowest effective dosage is not exceeded. The usual dosage range is from a few milligrams to 40 mg daily in two or three divided doses with meals. The median dose varies with the experience of individual investigators, but can be around 10 mg daily or higher. During initial titration it is recommended that the dosage of levodopa should be maintained, if possible. Subsequently, it might be desirable to combine a slow increase of bromocriptine with a concomitant, limited and gradual reduction of levodopa.

AVAILABILITY

TABLETS each containing 2.5 mg bromocriptine, as mesylate, available in bottles of 100.

CAPSULES each containing 5 mg bromocriptine, as mesylate, available in bottles of 100.

*For information on other approved indications, please consult the Parlodel product monograph, available to physicians and pharmacists on request.



Sandoz Canada Inc. P.O. Box 385 Dorval, Quebec H9R 4P5

See ifc



THERAPEUTIC CLASSIFICATION Anticonvulsant

INDICATIONS AND CLINICAL USE Sole or adjunctive therapy in the treatment of simple or complex absence seizures including petit mal; useful in primary generalized seizures with tonic-clonic manifestations. May also be used adjunctively in patients with multiple seizure types which include either absence or tonic-clonic seizures.

In accordance with the International Classification of Seizures, simple absence is defined as a very brief clouding of the sensorium or loss of consciousness (lasting usually 2-15 seconds) accompanied by certain generalized epileptic dis-charges without other detectable clinical signs. Complex absence is the term used when other signs are also present.

CONTRAINDICTIONS Should not be administered to patients with hepatic disease or significant dysfunction. Contraindicated in patients with known hypersensitivity to the drug.

WARNINGS Hepatic failures resulting in fatalities have occurred in patients receiving valproic acid and its deriva-tives. These incidences usually have occurred during the first six months of treatment with valproic acid. A recent survey study of valproate use in the United States in nearly 400,000 patients between 1978 and 1984, has shown that children under two years of age who received the drug as part of multiple anticonvulsant therapy were at greatest risk (nearly 20-fold increase) of developing fatal hepatotoxicity. These patients typically had other medical conditions such as con-genital metabolic disorders, mental retardation or organic brain disease, in addition to severe seizure disorders. The risk in this age group decreased considerably in patients receiving valproate as monotherapy. Similarly, patients aged 3 to 10 years were at somewhat greater risk if they received multiple anticonvulsants than those who received only valproate. Risk generally declined with increasing age. No deaths have been reported in patients over 10 years of age who received valproate alone

If Epival is to be used in children two years old or younger, it should be used with extreme caution and as a sole agent. The benefits of seizure control should be weighed against the risk.

Serious or fatal hepatotoxicity may be preceded by non-

specific symptoms such as loss of seizure control, malaise, weakness, lethargy, anorexia, and vomiting. Patients and parents should be instructed to report such symptoms. Because of the non-specific nature of some of the early signs, hepatotoxicity should be suspected in patients who become unwell, other than through obvious cause, while taking Epival (divalproex sodium).

Liver function tests should be performed prior to therapy

and at frequent intervals thereafter especially during the first 6 months. However, physicians should not rely totally on serum biochemistry since these tests may not be abnormal in all instances, but should also consider the results of careful interim medical history and physical examination. Caution should be observed in patients with a prior history of hepatic disease. Patients with various unusual congenital disorders those with severe seizure disorders accompanied by mental retardation, and those with organic brain disease may be at particular risk

In high-risk patients, it might also be useful to monitor serum fibrinogen and albumin for decrease in concentrations and serum ammonia for increases in concentration. If changes occur, the drug should be discontinued. Dosage should be titrated to and maintained at the lowest dose consistent with optimal seizure control.

The drug should be discontinued immmediately in the presence of significant hepatic dysfunction, suspected or apparent. In some cases, hepatic dysfunction has progressed in spite of discontinuation of the drug. The frequency of adverse effects, particularly elevated liver enzymes, may increase with increasing dose. Therefore, the benefit gained by improved seizure control by increasing the dosage must be eighed against the increased incidence of adverse effects sometimes seen at higher dosages.

Use in Pregnancy: According to recent reports in the medical literature, valproic acid may produce teratogenicity in the offspring of women receiving the drug during pregnancy. The incidence of neural tube defects in the fetus may be increased in mothers receiving valproic acid during the first trimester of pregnancy. Based upon a single report, it was estimated that the risk of valproic acid exposed women having children with spina bifida is approximately 1.2%. This risk is similar to that which applies to non-epileptic women who have had children with neural tube defects (anencephaly and spina bilida). Animal studies have demonstrated valproic acid induced teratogenicity, and studies in human females have demonstrated placental transfer of the drug.

Multiple reports in the clinical literature indicate an asso-ciation between the use of anti-epileptic drugs and an increased incidence of birth defects in children born to epi-leptic women taking such medication during pregnancy. The incidence of congenital malformations in the general popula-tion is regarded to be approximately 2%; in children of treated epileptic women, this incidence may be increased 2-to 3-fold. The increase is largely due to specific defects, e.g. congenital malformations of the heart, cleft lip or palate, and neural tube defects. Nevertheless, the great majority of mothers receiving anti-epileptic medications deliver normal infants.

Data are more extensive with respect to diphenylhydantoin and phenobarbital, but these drugs are also the most commonly prescribed anti-epileptics. Some reports indicate a possible similar association with the use of other anti-epileptic drugs, including trimethadione, paramethadione, and valproic acid. However, the possibility also exists that other factors, e.g. genetic predisposition or the epileptic condition itself may contribute to or may be mainly responsible for the higher incidence of birth defects

Anti-epileptic drugs should not be discontinued in patients to whom the drug is administered to prevent major seizures, because of the strong possibility of precipitating status epilepticus with attendant hypoxia and risks to both the mother and the unborn child. With regard to drugs given for minor seizures, the risks of discontinuing medication prior to or during pregnancy should be weighed against the risk of congenital defects in the particular case and with the particular family history.

Epileptic women of child-bearing age should be encouraged to seek the counsel of their physician and should report the onset of pregnancy promptly to him. Where the necessity for continued use of anti-epileptic medication is in doubt. appropriate consultation is indicated.

Nursing Mothers: Valproic acid is excreted in breast milk. Concentrations in breast milk have been reported to be 1 to 10% of serum concentrations. As a general rule, nursing should not be undertaken while a patient is receiving Epival (divalproex sodium).

Fertility: Chronic toxicity studies in juvenile and adult rats and dogs demonstrated reduced spermatogenesis and testicular atrophy at doses of valproic acid greater than 200 mg/kg/day in rats and 90 mg/kg/day in dogs. Segment 1 fertility studies in rats have shown that doses up to 350 mg/kg/ day for 60 days have no effect on fertility. The effect of divalproex sodium and valproic acid on the development of the testes and on sperm production and fertility in humans is

LONG-TERM TOXICITY STUDIES IN RATS AND MICE INDICATED A POTENTIAL CARCINOGENIC RISK.

PRECAUTIONS Hepatic dysfunction: See CONTRAINDICA TIONS and WARNINGS.

General: Because of reports of thrombocytopenia and inhibition of platelet aggregation, platelet counts and bleedingtime determination are recommended before instituting therapy and at periodic intervals. It is recommended that patients be monitored for platelet count prior to planned surgery. Clinical evidence of hemorrhage, bruising or a disorder of hemostasis/coagulation is an indication for reduction of dosage or withdrawal of therapy pending investigation. Hyperammonemia with or without lethargy or coma has

been reported and may be present in the absence of abnormal liver function tests; if elevation occurs the drug should be discontinued.

Because Epival (divalproex sodium) may interact with other anti-epileptic drugs, periodic serum level determinations of concurrently administered anti-epileptics are recommended during the early part of therapy. (See DRUG INTERACTIONS.) There have been reports of breakthrough seizures occurring with the combination of valproic acid and phenytoin.

Epival (divalproex sodium) is partially eliminated in the urine as a ketone-containing metabolite which may lead to a false interpretation of the urine ketone test

There have been reports of altered thyroid function tests associated with valproic acid; the clinical significance of these is unknown.

Driving and Hazardous Occupations: May produce CNS depression, especially when combined with another CNS depressant, such as alcohol. Therefore, patients should be advised not to engage in hazardous occupations, such as driving a car or operating dangerous machinery, until it is known that they do not become drowsy from the drug.

Drug Interactions: May potentiate the CNS depressant action of alcohol.

There is evidence that valproic acid may cause an increase in serum phenobarbital levels, by impairment of non-renal clearance. This phenomenon can result in severe CNS depression. The combination of valproic acid and phenobarbital has also been reported to produce CNS depression without significant elevations of barbiturate or valproic acid serum significant elevations of obtained of valproic actors and seron levels. Patients receiving concomitant barbiturate therapy should be closely monitored for neurological toxicity. Serum barbiturate drug levels should be obtained, if possible, and the barbiturate dosage decreased, if indicated

Primidone is metabolized into a barbiturate, and there-fore, may also be involved in a similar or identical interaction.

There is conflicting evidence regarding the interaction of valproic acid with phenytoin (See PRECAUTIONS – General). It is not known if there is a change in unbound (free) phenytoin serum levels. The dosage of phenytoin should be adjusted as required by the clinical situation.

The concomitant use of valproic acid and clonazepam may produce absence status.

ADVERSE REACTIONS The most commonly reported adverse reactions are nausea, vomiting and indigestion. Since valproic acid has usually been used with other anti-epileptics, it is not possible in most cases to determine whether the adverse reactions mentioned in this section are due to valproic acid alone or to the combination of drugs.

Gastrointestinal: Nausea, vomiting and indigestion are the most commonly reported side effects at the initiation of therapy. These effects are usually transient and rarely require discontinuation of therapy. Diarrhea, abdominal cramps and constipation have also been reported. Anorexia with some weight loss and increased appetite with some weight gain have also been seen

CNS Effects: Sedative effects have been noted in patients receiving valproic acid alone but are found most often in patients on combination therapy. Sedation usually disappears upon reduction of other anti-epileptic medication. Alaxia, headache, nystagmus, diplopia, asterixis, "spots before the eyes", tremor, dysarthria, dizziness, and incoordination have rarely been noted. Rare cases of coma have been reported in patients receiving valproic acid alone or in conjunction with phenobarbital.

Dermatologic: Transient increases in hair loss have been observed. Skin rash and petechiae have rarely been noted.

Endocrine: There have been reports of irregular menses and secondary amenorrhea in patients receiving valproic acid Abnormal thyroid function tests have been reported (See PRECAUTIONS)

Psychiatric: Emotional upset, depression, psychosis, aggression, hyperactivity and behavioural deterioration have been reported

Musculoskeletal: Weakness has been reported.

Hematopoietic: Thrombocytopenia has been reported. Valproic acid inhibits the second phase of platelet aggregation (See PRECAUTIONS). This may be reflected in altered bleeding time. Bruising, hematoma formation and frank hemorrhage have been reported. Relative lymphocytosis and hypofibrinogenemia have been noted. Leukopenia and eosinophilia have also been reported. Anemia and bone marrow suppression have been reported

Hepatic: Minor elevations of transaminases (eg. SGOT and SGPT) and LDH are frequent and appear to be dose related. Occasionally, laboratory tests also show increases in serum bilirubin and abnormal changes in other liver function tests. These results may reflect potentially serious hepatotoxicity (See WARNINGS).

Metabolic: Hyperammonemia (See PRECAUTIONS). Hyperglycinemia has been reported and associated with a fatal outcome in a patient with pre-existing non-ketotic hyperglycinemia.

Pancreatic: There have been reports of acute pancreatitis occurring in association with therapy with valproic acid

Other: Edema of the extremities has been reported

DOSAGE AND ADMINISTRATION The recommended initial dosage is 15/mg/kg/day, increasing at one week intervals by 5 to 10 mg/kg/day until seizures are controlled or side effects preclude further increases.

The maximal recommended dosage is 60 mg/kg/day. When the total daily dose exceeds 125 mg, it should be given

in a divided regimen (See Table).

The frequency of adverse effects (particularly elevated liver enzymes) may increase with increasing dose. Therefore, the benefit gained by improving seizure control must be weighed against the increased incidence of adverse effects.

As the dosage is raised, blood levels of phenobarbital or phenytoin may be affected (See PRECAUTIONS).

Patients who experience G.I. irritation may benefit from administration of the drug with food or by a progressive increase of the dose from an initial low level. The tablets should be swallowed without chewing.

AVAILABILITY Epival (divalproex sodium) enteric-coated tablets are available as salmon-pink coloured tablets of 125 mg: peach-coloured tablets of 250 mg; lavender-coloured tablets of 500 mg. Supplied in bottles of 100 tablets.

Table of Initial Doses by Weight (based on 15 mg/kg/day)

We	ight	Total daily	Dosage (mg) Equivalent to valproic acid		
kg	lb	dose (mg)	Dose 1	Dose 2	Dose 3
10-24.9 25-39.9 40-59.9 60-74.9 75-89.9	22-54.9 55-87.9 88-131.9 132-164.9 165-197.9	250 500 750 1,000 1,250	125 250 250 250 250 500	0 0 250 250 250	125 250 250 500 500

Product monograph available on request.

REFERENCES:

- Wilder BJ. Epilegsia 1987;28(suppl. 2):S1-S7. Chadwick DW. Epilepsia 1987;28(suppl. 2):S12-S17. Callaghan N et al. Dev Med and Child Neurol 1982;24: 830-836
- Callaghan N, Kenry RA, O'Neill B et al. J Neurol Neurosurg Psychiatry 1985;48:639-644.
 Dreifuss FE, Langer DH. Am J Med 1988;84(suppl. 1A):
- Study F80-118, Abbott Laboratories, Limited
- Study Foot-16, Audott Audotaldines, Lithiteu.
 Vining EPG. Epilepsia 1987;28(suppl. 2):S18-S22.
 A Textbook for the Clinical Application of Therapeutic Drug Monitoring. Section 4: Antiepileptic drugs, W Taylor, D Caviness, eds. Abbott Diagnostics, Abbott Park, Ill, 1987.
 Drug Interaction Facts. JB Lippincott, St. Louis, MO. 1990.



EPI/18A01-Jan. 1991 TM > Abbott Laboratories, Limited



ABBOTT LABORATORIES, LIMITED PO BOX 6150 STATION A MONTRÉAL, QUÉBEC H3C 3K6

@LIORESAL®

(baclofen) Muscle relaxant Antispastic agent

INDICATIONS AND CLINICAL USES

Alleviation of signs and symptoms of spasticity resulting from multiple sclerosis. Spina cord injuries and other spinal cord diseases

CONTRAINDICATIONS

Hypersensitivity to LIORESAL.

WARNINGS

Abrupt Drug Withdrawal: Except for serious adverse reactions, the dose should be reduced slowly when the drug is discontinued to prevent visual and auditory hallucinations, confusion, anxiety with tachycardia and sweating, and worsening of spasticity

Impaired Renal Function: Caution is advised in these patients and reduction in dosage may be necessary

Stroke: Has not been of benefit and patients have shown poor tolerability to the drug.

Pregnancy and Lactation: Not recommended as safety has not been established. High doses in rats and rabbits are associated with an increase of abdominal hernias and ossification defects in the fetuses.

PRECAUTIONS

Not recommended in children under 12 as safety has not been established.

Because sedation may occur, caution patients regarding the operation of automobiles or dangerous machinery, activities made hazardous by decreased alertness, and use of alcohol and other CNS depressants.

Use with caution in spasticity that is utilized to sustain upright posture and balance in locomotion, or whenever spasticity is utilized to obtain increased function, epilepsy or history of convulsive disorders (clinical state and EEG should be monitored), peptic ulceration, severe psychiatric disorders, elderly patients with cerebrovascular disorders, and patients receiving antihypertensive therapy.

ADVERSE REACTIONS

Most common adverse reactions are transient drowsiness; dizziness, weakness and fatigue. Others reported:

Neuropsychlatric: Headache, insomnia, euphoria, excitement, depression, confusion, hallucinations, paresthesia, muscle pain, tinnitus, slurred speech, coordination disorder, tremor, rigidity, dystonia, ataxia, blurred vision, nystagmus, strabismus, miosis, mydriasis, diplopia, dysarthria, epileptic seizures.

Cardiovascular: Hypotension, dyspnea, palpitation, chest pain, syncope.

Gastrointestinal: Nausea, constipation, dry mouth, anorexia, taste disorder, abdominal pain, vomiting, diarrhea, and positive test for occult blood in stool.

Genitourinary: Urinary frequency, enuresis, urinary retention, dysuria, impotence, inability to ejaculate, nocturia, hematuria.

Other: Rash, pruritus, ankle edema, excessive perspiration, weight gain, nasal congestion.

Some of the CNS and genitourinary symptoms reported may be related to the underlying disease rather than to drug therapy

The following laboratory tests have been found to be abnormal in a few patients receiving LIORESAL: SGOT, alkaline phosphatase and blood sugar (all elevated).

SYMPTOMS AND TREATMENT OF OVERDOSAGE

Signs and Symptoms: Vomiting, muscular hypotonia, hypotension, drowsiness, accommodation disorders, coma, respiratory depression, and seizures.

Co-administration of alcohol, diazepam, tricyclic anti-depressants, etc., may aggravate the symptoms.

Treatment: Treatment is symptomatic. In the alert patient, empty the stomach (induce emesis followed by lavage). In the obtunded patient, secure the airway with a cuffed endotracheal tube before beginning lavage (do not induce emesis).

Maintain adequate respiratory exchange; do not use respiratory stimulants. Muscular hypotonia may involve the respiratory muscles and require assisted respiration. Maintain high urinary output. Dialysis is indicated in severe poisoning associated with renal failure.

DOSAGE AND ADMINISTRATION

Optimal dosage of LIORESAL requires individual titration. Start therapy at a low dosage and increase gradually until optimum effect is achieved (usually 40-80 mg daily).

The following dosage titration schedule is suggested:

5 mg t.i.d. for 3 days 10 mg t.i.d. for 3 days

15 mg t.i.d. for 3 days

20 mg t.i.d. for 3 days

Total daily dose should not exceed a maximum of 20 mg q.i.d.

The lowest dose compatible with an optimal response is recommended. If benefits are not evident after a reasonable trial period, patients should be slowly withdrawn from the drug (see Warnings).

AVAILABILITY

LIORESAL (baclofen) 10 mg tablets; White to off-white flat-faced, oval tablets with GEIGY monogram on one side and the identification code 23 below the monogram. Fully bisected on the reverse side.

LIORESAL D.S. 20 mg tablet: White to off-white capsule-shaped, biconvex tablets. Engraved GEIGY on one side and GW with bisect on the other.

Available in bottles of 100 tablets.

Product Monograph supplied on request.

References:

- Cartlidge, N.E.F., Hudgson, P., Weightman, D.: A comparison of baclofen and diazepam in the treatment of spasticity. J Neurol, Sci. 23: 17-24 (1974).
- Young, R., Delwaide, P.: Spasticity. New England Journal of Medicine 304: 28-33 & 96-99 (1981).
- From, A., Heltberg, A.: A double blind trial with baclofen and diazepam in spasticity due to multiple sclerosis. Acta Neurol, Scandinav, 51: 158-166, (1975).

See page v





*PROLOP4*50/12.5

levodopa 50 mg

Rx Summary Antiparkinsonian Agent

Indications

Treatment of Parkinson's syndrome when not drug induced.

Contraindications

Known hypersensitivity to levodopa or benserazide; in patients in whom sympathomimetic amines are contraindicated; concomitantly with, or within 2 weeks of, MAOI administration; uncompensated cardiovascular, endocrine, renal, hepatic, hematologic or pulmonary disease; narrow-angle glaucoma.

Warnings

Discontinue levodopa at least 12 hours before initiating 'Prolopa'. See Dosage section for substitution recommendations.

Not indicated in intention tremor, Huntington's chorea or drug-induced

increase dosage gradually to avoid CNS side effects (involuntary move-ments). Observe patients for signs of depression with suicidal tendencies or other serious behavioural changes. Caution in patients with history of psy-

other seriods deniadoral challegs. Caution in patients with history of psychotherapeutic agents.

In patients with atrial, nodal or ventricular arrhythmias or history of myocardial infarction initiate treatment cautiously in hospital. Caution in patients with history of melanoma or suspicious undiagnosed skin lesions. Safety in patients under 18 years has not been established. In women who are or may become pregnant, weigh benefits against possible hazards to mother and fetus. Not recommended for nursing mothers.

Precautions

Monitor cardiovascular, hepatic, hematopoletic and renal function during extended therapy. Caution in patients with history of convulsive disorders. Upper gastrointestinal hemorrhage possible in patients with a history of peptic

Normal activity should be resumed gradually to avoid risk of injury. Monitor intraocular pressure in patients with chronic wide-angle glaucoma. Pupillary dilation and activation of Horner's syndrome have been reported rarely Exercise caution and monitor blood pressure in patients on anti-hyperten sive medication. 'Prolopa' can be discontinued 12 hours prior to anesthesia. Observe patients on concomitant psychoactive drugs for unusual reactions.

Most common are abnormal involuntary movements, usually dose depen-dent, which necessitate dosage reduction. Other serious reactions are peri-odic oscillations in performance (end of dose akinesia, on-off phenomena and akinesia paradoxica) after prolonged therapy, psychiatric disturbances (including paranola, psychosis, depression, dementia, increased libido, euphoria, sedation and stimulation), and cardiovascular effects (including arrhythmias, orthostatic hypotension, hypertension, ECG changes and angina

Neurologic, intellectual, gastrointestinal, dermatologic, hematologic, musculo-skeletal, respiratory, genitourinary and ophthalmologic reactions have also been reported. Consult Product Monograph for complete list.

Individualize therapy and titrate in small steps to maximize benefit without dyskinesias. Do not exceed the recommended dosage range.

Initially, one capsule 'Prolopa' 100-25 once or twice daily, increased carefully by one capsule every third or fourth day (slower in post-encephaltic Parkinsonism) until optimum therapeutic effect obtained without dyskinesias. At upper limits of dosage, increment stowly at 2-4 week intervals. Administer with food.

Optimal dosage is usually 4-8 'Prolopa' 100-25 capsules daily, in 4-6 divided doses.

'Protopa' 200-50 capsules are intended for maintenance therapy once optimal

dosage has been determined using 'Prolopa' 100-25 capsules. No patient should receive more than 1000-1200 mg levodopa daily during the first year of treatment. Prolopa' 50-125, capsules should be used when frequent dosing is required to minimize adverse effects.

For patients previously treated with levodopa, allow at least 12 hours to elapse and initiate 'Prolopa' at 15% of previous levopoda dosage. During maintenance, reduce dosage slowly, if possible, to maximum of 600 mg levopoda daily.

Supply

na' 50-12.5 capsules containing 50 mg levodopa and 12.5 mg benser-

azide. Contains mannitol.

'Prolopa' 100-25 capsules containing 100 mg levopoda and 25 mg benser-

'Prolopa' 200-50 capsules containing 200 mg levodopa and 50 mg benser-

azide. Bottles of 100.

Product Monograph available on request.

Product Monograph available on request.

REFERENCES: Raiput, A.H., Stern, W., and Laverty, W.H., (1984). Chronic low dose levopoda therapy in Parkinson's disease: an argument for delaying levodopa therapy. Neurology, 991-996. 2. Quinn, N.P., (1990). Levodopa Bassed Therapy, Pub: Therapy of Parkinson's Disease by Marcel Decker. 169-184. 3. Pinder, R.M., et al. (1976). Levodopa and decarboxylase inhibitors: A Review of their Clinical Pharmacology and Use in the Treatment of Parkinsonism. Drugs 11: 329-377. 4. Mondal, B.K., Mondal, K.N. (1986). Parkinson's Disease in the Elderly: A Long-Term Efficacy Study of Levodopa-Benserazide Combination Therapy. Pharmather., 4(9): 571-576. 5. Ringe ILIK. Molsa. P. (1979). Levopoda with benserazide or car-576. 5. Rinne, U.K., Molsa, P. (1979). Levopoda with benserazide or car-bidopa in Parkinson's disease. Neurology 29, 1584-1599. 6. Birkmayer, W. (1983). Deprenyi (Selegiline) in the treatment of Parkinson's disease. Acta Neurol Scand (Suppl); 95: 103-5. 7. Csanda, E., and Tarczy, M. (1987). Selegiline in the early and late phases of Parkinson's disease. J Neural Transm (Suppl); 25: 105-13. 8. Knoll, J., (1983). Deprenyl (selegiline): the Transm (Suppl); 25: 105-13. 8. Knoli, J., (1983). Deprenyl (selegiline); Ine history of its development and pharmacological action. Acta Neurol Scand (Suppl); 95: 57-80 34. 9. Presthus, J., Berstad, J., and Lien, K. (1987). Selegiline (deprenyl) and low-dose levopoda treatment of Parkinson's disease. A double-blind crossover trial. Acta Neurol Scand Sep 76 (3): 200-3. 10. Presthus, J., and Hajba, A., (1983). Deprenyl (selegiline) combined with levopoda and a decarboxylase inhibitor in the treatment of Parkinson's disease. Acta Neurol Scand (Suppl); 95: 127-33. 11. Rinne, U.K. (1987). Deprenyl as an adjuvant to levopoda in the treatment of Parkinson's disease. J Neural Transm (Suppl) 25: 149-55.





Prescribing Information

ACTION AND CLINICAL PHARMACOLOGY

SIBELIUM: (flunarizine hydrochloride) prevents the deleterious effects of cellular calcium overload by reducing excessive transmembrane fluxes of calcium. Flunarizine does not interfere with normal cellular calcium homeostasis. Flunarizine also has antihistaminic properties.

The effects of flunarizine in the prophylaxis of migraine are most pronounced with regards to the reduction of the frequency of attacks. The severity of migraine attacks improves to a lesser extent, while little or no effect is seen on the duration of migraine episodes.

The pharmacokinetic parameters of orally administered flunarizine are summarized in Table 1.

Flunarizine is well absorbed: peak plasma levels are attained 2 to 4 hours after oral administration in healthy volunteers. Plasma concentrations increase gradually during chronic administration of 10 mg daily, reaching a steady state learnar levels remain contact during prolonged treatment although there is substantial interindividual variation; plasma levels range between 39 and

115 ng/mL.

116 ng/mL.

116 ng/mL.

116 ng deterly patients (mean age 61 years), with intermittent claudication, long term (median 6 months) treatment with flunarizine. 10 mg per day, yielded fairly constant steady state plasma levels albeit with considerable interindividual differences. While plasma flunarizine levels were between 50 ng/mL and 100 ng/mL in 46% of patients, individual values ranged from less than 20 ng/mL to 580 ng/mL. Flunarizine was devoid of cumulative effects as shown by repeated measurements.

As indicated by the large apparent volume of distribution (mean = 43.2 L/kg; range = 26.7 – 799 L/kg) seen after the oral administration of 30 mg in healthy volunteers, flunarizine is extensively distributed to tissues. Drug

concentrations in tissues, particularly adipose tissue and skeletal muscle, were several times higher than plasma levels.

Flunarizine is 99.1% bound: 90% is bound to plasma proteins and 9% distributed to blood cells, leaving less than 1% present as free drug in the plasma water.

Flunarizine is metabolized principally through N-oxidation and aromatic hydroxylation. During a 48 hour period after a single 30 mg dose, minimal urinary (< 0.2%) and fecal (< 6%) excretion of flunarizine and/or its metabolites was found. This indicates that the drug and its metabolites are excreted very slowly over a prolonged pariod of time.

Flunarizine has a long elimination half-life of about 19 days.

Table I: Pharmacokinetic parameters of flunarizine in healthy volunteers

No. of Doses	Dose (mg)	Cmax (ng/mL)	Tmax (h)	AUC (ng/mL*h)	t½a (h)	Clp (mL/min)	t½β (mean days) [range]
Single Dose Studies	5 10 20 30	30.5 81.5 117.0 81.6	2-4 2-6	133 ^a 615 ^d 1091 ^d 1169 ^e	2.4 2.8 3.6 5	443.7	4 [2-8]
Multiple 14 Dose 14 Studies 14 57	5 10 15 10	18.1 ^b 38.8 ^b 68.4 ^b 114.5		1264 ^d 1678 ^d		301.2	[4-19] 19

- a Area under curve 0 to 8 hours c Area under curve 0 to 168 hours
- b Plasma concentrations at 2 hours d Area under curve 0 to 24 hours

INDICATIONS AND CLINICAL USE

SIBELIUM (flunarizine hydrochloride) is indicated in the prophylaxis of classic and common migraine. Flunarizine is not indicated in the treatment of acute migraine attacks.

CONTRAINDICATIONS
SIBELIUM (flunarizine hydrochloride) is contraindicated in patients with known hypersensitivity to the drug. Flunarizine is contraindicated in patients with a history of depression or pre-existing extrapyramidal disorders.

Since sedation and/or drowsiness occur in some patients during treatment with SIBELIUM (flunarizine hydrochloride) (see ADVERSE REACTIONS), patients should be cautioned against activities which require alertness or rapid, precise responses (e.g. operating machinery or a motor vehicle) until the response to the drug has been determined.

Use in Pregnancy

To date, there are no data to support the use of flunarizine during pregnancy. It should therefore not be administered to pregnant women unless the anticipated benefits outweigh the potential risks.

Use During Lactation
Studies in lactating dogs have shown that flunarizine is excreted in milk. The concentration of flunarizine in milk is much greater than that in plasma. Breast feeding should therefore be discouraged in women taking flunarizine

Use in the Elderly

The efficacy of flunarizine in the prophylaxis of migraine has not been established in elderly subjects.

Use in Children
The efficacy of flunarizine in the prophylaxis of migraine has not been established in patients younger than 18 years of age.

Use in Patients with Parkinson's Disease

Use in Patients with Parkinson's Disease Flunarizine is contraindicated in patients with pre-existing Parkinson's disease or other extrapyramidal disorders (see CONTRAINDICATIONS). Clinical studies indicate that prolonged flunarizine treatment, even at recommended doses, can produce motor disturbances in elderly subjects who did not show previous neurological deficits. The clinical symptoms resemble Parkinson's disease however, they do not improve with antiparkinson medication. Experience to date suggests that in most instances the extrapyramidal symptoms

tend to be reversible following discontinuation of flunarizine treatment. It is recommended that patients on flunarizine therapy be followed closely so that extrapyramidal symptoms may be detected early and if necessary, treatment discontinued

Use in Depressive Patients
Clinical studies indicate that flunarizine can, even at recommended doses, precipitate depression mostly in younger patients (see CONTRAINDICATIONS).

Endocrine Effects

Calactorrine a has been reported in a few female patients, some of whom were also on oral contraceptives, within the first two months of flunarizine treatment. Discontinuation of flunarizine therapy resolved the galactorrine ain most cases. Flunarizine therapy caused a mild but significant elevation of serum profactin levels while GH, LH, FSH and TSH levels did not show significant variation. Two cases of menstrual irregularities have

Drug Interactions

Evidence from therapeutic trials in epileptic patients indicates that whereas flunarizine does not affect the kinetics of phenytoin, carbamazepine and valproic acid, it does decrease the plasma levels of mephenytoin Furthermore, steady state levels of flunarizine are reduced by coadministration of two or more articonvulsants. This is considered to be a result of enhanced first pass metabolism of flunarizine as a consequence of liver enzyme induction by the anticonvulsant medications.

In other studies, flunarizine was shown not to affect the anticoagulant effect of warfarin sodium or the hypoglycemic effect of glibenclamide and insulin.

Use in Patients with Impaired Hepatic Function

Flunarizine is metabolised by the liver, therefore care should be exercised when flunarizine is given to patients with compromised liver function.

ADVERSE REACTIONS
In clinical trials with SIBELIUM (flunarizine hydrochloride) migraine patients, drowsiness (also described as sedation or fatigue) as well as weight gain (and/or increased appetite occurred fairly frequently, in the order of 20 and 15%, respectively. Of 840 migraine patients, 23 (2.7%) and 9 (1.1%) required withdrawal from flunarizine therapy due to drowsiness and weight gain, respectively.

The most serious side effect encountered in migraineurs during clinical trials was depression. Of 840 migraine patients, 11 (1,3%) were withdrawn due to depression. International post-marketing experience suggests that patients between 20 and 54 years of age with a personal or familial history of depression are particularly at risk (see CONTRAINDICATIONS and PRECAUTIONS).

Clinical experience in other indications and epidemiologic surveys suggest that extrapyramidal symptoms may develop during flunarizine therapy. Elderly patients are particularly at risk (see CONTRAINDICATIONS and PRECAUTIONS).

Other side effects encountered in clinical trials for migraine prophylaxis included the following:

Gastrointestinal: Heartburn, nausea, emesis, gastralgia: Central Nervous System: Miscellaneous: Dry mouth, asthenia, muscle aches, skin rash SYMPTOMS AND TREATMENT OF OVERDOSE

There has been no experience to date with overdosage of SIBELIUM (flunarizine hydrochloride). Based on the pharmacological properties of the drug, sedation and asthena may be expected to occur. Treatment should consist of induction of emesis or gastric lavage and supportive measures.

DOSAGE AND ADMINISTRATION
The usual adult dosage of SIBELIUM (flunarizine hydrochloride) 10 mg per day administered in the evening. Patients who experience side effects may be maintained on 5 mg HS.

Duration of Therapy

Clinical experience indicates that the onset of effect of flunarizine is gradual and maximum benefits may not be seen before the patient has completed several weeks of continuous treatment. Therapy therefore should not be discontinued for lack of response before an adequate time period has elapsed, e.g. 6–8 weeks.

DOSAGE FORMS

Availability:

Each red and grey capsule contains 5 mg flunarizine (as hydrochloride). SIBELIUM flunarizine hydrochloride capsules are available in blister packages of 60 capsules.

SIBELIUM capsules 5 mg should be stored at or below 25°C, protected from

light and moisture.

Product monograph available on request

Storage:

REFERENCES

1. Sibelium product monograph. 2. Todd PA and Benfield P. Flunarizine. A reappraisal of its pharmacological properties and therapeutic use in neurological disorders. *Drugs* 1989; 38 (4): 481-99. 3. Louis P. A double-blind placebo-controlled prophylactic study of flunarizine (Sibelium) in migraine. *Headache* 1981; 21 (6): 235-9. 4. Amery WK et al. Flunarizine, a calcium entry blocker in migraine. *Headache* 1981; 25 (5): 249-54. 5. Amery WK. Flunarizine, a calcium channel blocker: a new prophylactic drug in migraine. *Headache* 1983; 23: 70-4. 6. Lucking CH et al. Flunarizine vs. propranolol in the prophylaxis of migraine: two double-blind comparative studies in more than 400 patients. *Cephalalgia* 1986; 8 (suppl 8): 21-6. 7. Vanhoutte PM. The expert committee of the World Health *Organization on classification of calcium antagonists: the* viewpoint of the raporteur. *Am. J Cardiol* 1987; 59: 38-84. 8. Centone V et al. Efficacy and totability of flunarizine in the prophylaxis of migraine. *Cephalalgia* 1985; 2:163-8. 9. Martinez-Lage JM. Flunarizine (Sibelium) in the prophylaxis of migraine. An open, long-term, multicenter trial. *Proc 3rd Inter Headache Symp* September, 1987. 10. Sorensen PS et al. A placebo-controlled, double-blind, cross-over trial of flunarizine in common migraine. *Cephalalgia* 1986; 6: 7-14.



Trademark





Intermediate Prescribing Information

☐ Tegretol® (carbamazepine)

TEGRETOL® 200 mg
TEGRETOL® CHEWTABS™ 100 mg and 200 mg TEGRETOL® CR 200 mg and 400 mg

Indications

Symptomatic relief of pain of true or primary trigeminal neuralgia. Not for prophylactic use. Glossopharyngeal neuralgia has beer relieved in some patients.

Management of psychomotor (temporal lobe) epilepsy. As an

adjunct in some patients with secondary or partial epilepsy with complex symptomatology or secondarily generalized seizures, when combined with other antiepileptic agents.

As an alternative in patients with generalized tonic-clonic sei-zures and marked side effects or who fail to respond to other

Ineffective for controlling petit mal, minor motor, myoclonic and predominantly unilateral seizures, and does not prevent generalization of epileptic discharge. Exacerbation of seizures may occur in patients with atypical absences.

Contraindications

History of hepatic disease or serious blood disorder, in patients with AV heart block (see Precautions), hypersensitivity to carbamazepine or to tricyclic compounds.

Do not give with, or within 2 weeks of treatment with monoamine oxidase inhibitors.

Safe use in pregnancy has not been established. Do not adminis-ter in first 3 months of pregnancy. Do not give to women of child-bearing potential unless benefits outweigh possible risks to the fetus. Avoid nursing while on TEGRETOL.

Warnings

Warnings
Although infrequent, serious adverse effects have occurred during TEGRETOL use. Agranulocytosis and aplastic anemia have occurred in a few instances with fatal outcome. Leucopenia, thrombocytopenia, hepaticellular and cholestatic jaundice, and hepatitis have occurred. Use TEGRETOL carefully with close clinical and laboratory supervision during treatment in order to detect signs and symptoms of blood dyscrasias.

Long-term toxicity studies in rats showed potential carcinogenic risk. Weigh possible risk of drug use against potential benefits before prescribing carbamazepine.

Precautions

Perform complete blood studies, including platelet counts, and evaluate hepatic and renal function and urinalysis before starting treatment. Maintain close clinical and laboratory supervision during treatment, including frequent complete blood counts. Disconinju araniem, involving insquaric complete blood counts. Discontinue TEGRETOL if signs or symptoms or abnormal laboratory findings suggestive of blood dyscrasia or liver disorder occur until case is reassessed.

Non-progressive or fluctuating asymptomatic leucopenia may occur and does not generally require TEGRETOL withdrawal. Discontinue TEGRETOL if the patient develops leucopenia which is progressive or accompanied by clinical symptoms.

Give TEGRETOL cautiously, if at all, to patients with increased intraocular pressure or urinary retention. Monitor closely.

TEGRETOL may activate latent psychosis, or cause agitation or confusion, especially when used with other drugs. Use caution in alcoholic patients.

Use cautiously in patients with history of coronary artery disease, organic heart disease, or congestive failure. If a defective conductive system is suspected, perform an ECG to exclude patients

Warn patients of possible hazards of operating machinery or driving automobiles due to possible dizziness and drowsiness with therapy.

Drug Interactions:

Hepatic enzyme induction by TEGRETOL may diminish activity

of drugs metabolized in the liver.

Combined use of TEGRETOL with verapamil, diltiazem, erythro-

mycin, troleandomycin, cimetidine, propoxyphene or isoniazid, can result in elevated plasma carbamazepine levels. Adapt carbamazepine dosage and monitor blood levels.

Concomitant use of carbamazepine and lithium may increase

Adapt dosage of anticoagulants to clinical needs whenever TEGRETOL is initiated or withdrawn.

TEGRETOL may decrease reliability of oral contraceptives. Advise patients to use alternative, non-hormonal method of contraception.

TEGRETOL may reduce alcohol tolerance; avoid alcohol during treatment.

Do not administer TEGRETOL in conjunction with MAO inhibitors. (See Contraindications.)

Adverse Reactions

Hematologic - Transitory leucopenia, eosinophilia, hyponatre-mia, leucocytosis, thrombocytopenic purpura, agranulocytosis, macrocytic anemia, aplastic anemia. In a few cases, deaths have

Hepatic - During long-term use, abnormal liver function tests,

Hepatic - During long-term use, abnormal liver function tests, cholestatic and hepatocellular jaundice, hepatitis.

Dermatologic - Skin sensitivity reactions and rashes, erythematous rashes, pruritic eruptions, urticaria, photosensitivity, pigmentary changes, neurodermalitis. In rare cases Stevens-Johnson syndrome, toxic epidermal necrolysis, extoliative dermatitis, alopecia, diaphoresis, erythema multiforme, erythema nodosum, aggravation of disseminated lupus enthematicus. erythematosus.

Neurologic - Vertigo, somnolence, ataxia, confusion, headache, fatigue, blurred vision, visual hallucinations, transient diplopia and oculomotor disturbances, speech disturbances, abnormal involuntary movements, increase in motor seizures. In rare

cases, peripheral neuritis and paresthesia, depression with agitacases, periprier industrial and patestriasis, expression in legita-tion, talkativeness, nystagmus, hyperacusis, and tinnitus. There have been reports of paralysis and other symptoms of cerebral arterial insufficiency but no conclusive relationship to TEGRETOL could be established.

Cardiovascular - Thromboembolism, recurrence of thrombophlebits in patients with prior history of thrombophlebitis, primary thrombophlebitis, congestive heart failure, aggravation of hypertension, Stokes-Adams in patients with AV block, hypotension, syncope and collapse, edema, aggravation of coronary artery disease. Some of these effects (including myocardial infarction and arrhythmia) have been associated with other tricyclic agents. Genitourinary - Urinary frequency, acute urinary retention, oliguria with elevated BP, azotemia, renal failure, impotence, elevation of BUN, albuminuria, glycosuria.

Respiratory - Pulmonary hypersensitivity characterized by fever, dyspnea, pneumonitis or pneumonia.

Gastrointestinal - Nausea, vomiting, gastric or abdominal discomfort, diarrhea or constipation, anorexia, dryness of the mouth and throat, glossitis, stomatitis.

Ophthalmic - There is no conclusive evidence that TEGRETOL produces pathological changes in the cornea, lens or retina. However, many phenothiazines and related drugs have been shown to cause eye changes. Periodic eye examinations, including slit-lamp fundoscopy and tonometry, are recommended.

Other: fever and chills, aching joints and muscles, leg cramps, conjunctivitis, adenopathy or lymphadenopathy.

Dosage and Administration

Epilepsy:
Take TEGRETOL tablets and CHEWTABS in 2-4 divided doses

lake IEGHE IOL tablets and CHEW IABS in 2-4 divided doses daily, with meals whenever possible.

Swallow TEGRETOL CR tablets (either whole or, if so prescribed, only half a tablet) unchewed with some liquid during or after meals. These should be prescribed as a twice-daily dosage. If needed, 3 divided doses may be prescribed.

Adults and Children Over 12 Years of Age:

Initially, 100-200 mg 1-2 times/day depending on severity of case and previous therapeutic history. Increase dose progressively, in divided doses, until best response obtained. Usual optimal dosage is 800-1200 mg/day. Rarely, some adults have received 1600 mg. Once seizures disappear and remain controlled, reduce dose very gradually until minimum effective dose is

Children 6-12 Years of Age:

Children 6-12 rears of age:
Initially, 100 mg in divided doses on Day 1. Increase gradually
by 100 mg/day until best response is obtained. Do not exceed
1000 mg/day. Once seizures disappear and remain controlled, reduce dose very gradually until minimum effective dose is reached.

Trigeminel Neuralgia:

Initially, 200 mg in 2 doses of 100 mg. Increase total daily dosage by 200 mg/day until pain relief is obtained. This usually occurs at by 200 mg/day nut 1200 mg/day may be needed. Reduce dose progressively once pain relief is obtained and maintained, until minimal effective dosage is reached. Because trigeminal neural is characterized by periods of remission, attempt to reduce or discontinue TEGRETOL at intervals of not more than 3 months, depending upon clinical course.

Not for prophylactic use.

Availability

TEGRETOL Tablets 200 mg: Each white, round, flat, bevelled-edge double-scored tablet engraved GEIGY on one side contains 200 mg carbamazepine. Bottles of 100 and 500 tablets.

TEGRETOL CHEWTABS 100 mg: Pale pink, round, flat, bevelled-

edge tablets with distinct red spots. GEIGY engraved on one side and MR on the other. Fully bisected between the M and R. Each chewable tablet contains 100 mg carbamazepine. Bottles of 100 CHEWTABS.

TEGRETOL CHEWTABS 200 mg: Pale pink, oval biconvex tablets with distinct red spots. GEIGY engraved on one side and PU engraved on the other. Fully bisected between the P and U. Each chewable tablet contains 200 mg carbamazepine. Bottles of 100 CHEWTABS.

TEGRETOL CR 200 mg: Beige-orange, capsule-shaped, slightly biconvex tablet, engraved CG/CG on one side and HC/HC on the other. Fully bisected on both sides. Each controlled release tablet contains 200 mg carbamazepine. Bottles of 100 tablets.

TEGRETOL CR 400 mg: Brownish-orange, capsule-shaped, slightly biconvex tablet, engraved CG/CG on one side and ENE/ENE on the other. Fully bisected on both sides. Each controlled release tablet contains 400 mg carbamazepine. Bottles of

Protect from heat and humidity.

Product Monograph available on request.

REFERENCES:

- 1, Smith DB, et al: Results of a nationwide Veterans Administration cooperative study comparing the efficacy and toxicity of carbamazepine, phenobarbital, phenytoin, and primidone. Epilepsia 1987; 28(Suppl 3): 550-558.

 2. Trimble MR: Anticonvulsant drugs and cognitive function: a review of the literature. Epilepsia 1987; 28(Suppl 3): 537-545.
- Dooley JM: Seizures in childhood. Medicine North America 1989; 4th series 2:163-172.
- Reynolds EH: Polytherapy, monotherapy, and carbamazepine. Epilepsia 1987; 28(Suppl 3):577-580.
- Aldenkamp AP, et al: Controlled release carbamazepine: cog-nitive side effects in patients with epilepsy. Epilepsia 1987;
- Canger R, et al: Conventional vs controlled-release carba-mazepine: a multicentre, double-blind, cross-over study. Acta Neurol Scand 1990; 82:9-13.



See page obc



May, 1990





☐ Please send information about these titles:					
Name					
Company/Institution					
City					
State	Zip				
Phone ()					
Call toll-free 800-521-3 Alaska and Hawaii cal mail inquiry to: Univer 300 North Zeeb Road,	ll collect 313-761-4700. Or sity Microfilms International,				

ADVERTISERS INDEX

Abbott

Epival - xii, xx

Ciba/Geigy

Lioresal - v, xxi

Tegretol - x, xxiii, obc

Deprenyl

Eldepryl - viii, ix

Prolopa - xv, xxi

Dupont

Sinemet - xiii

Hoescht

Frisium – xxvii, xxviii, ibc

Janssen

Sibelium - vi, vii, xxii

Nicolet Instruments - xi, xiv

Nihon Kohden - iii

Neuroscan - xvi

Ohio Medical - iv

PS Medical - xvii

Sandoz Canada

Parlodel - ifc, xix

Stellate Systems - xviii

STT Medical - 271, xxiv Transplantation - xxv

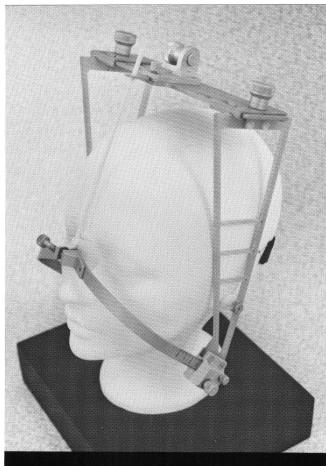
Classified Ads - xxiv

When you first discover the Laitinen Stereoadapter the advantages of non-invasive stereotactic localization and accurate repeat fixation become evident.

Proven over years of research and clinical use, the Stereoadapter provides precision designed simplicity, accuracy and versatility to an entire scope of stereotactic procedures.

Alone, or coupled with modular components, the patient-friendly Stereoadapter is opening new doors in stereotaxis.

LAITINEN STEREOADAPTER



Discover for yourself why the **Laitinen Stereotactic System** is the system of choice in Scandinavia today!

Sandström Trade & Technology Inc. 9 McNicholl Circle, St. Catharines, Ont. Canada L2N 7C5 (416) 935-1584



Neurosurgery Fellowship Spine or General

Full-time position available at the Toronto Hospital for one year beginning July 1, 1992 for clinical and clinical research experience in spinal neurosurgery, general neurosurgery or both. The special fields of interest in this hospital include spinal injuries, other neuro-trauma, movement disorders and pain, posterior fossa and skull base tumours, neuro-oncology and cerebrovascular disease.

Candidates must already have completed a neurosurgical training program.

Reply with curriculum vitae and three letters of reference to:

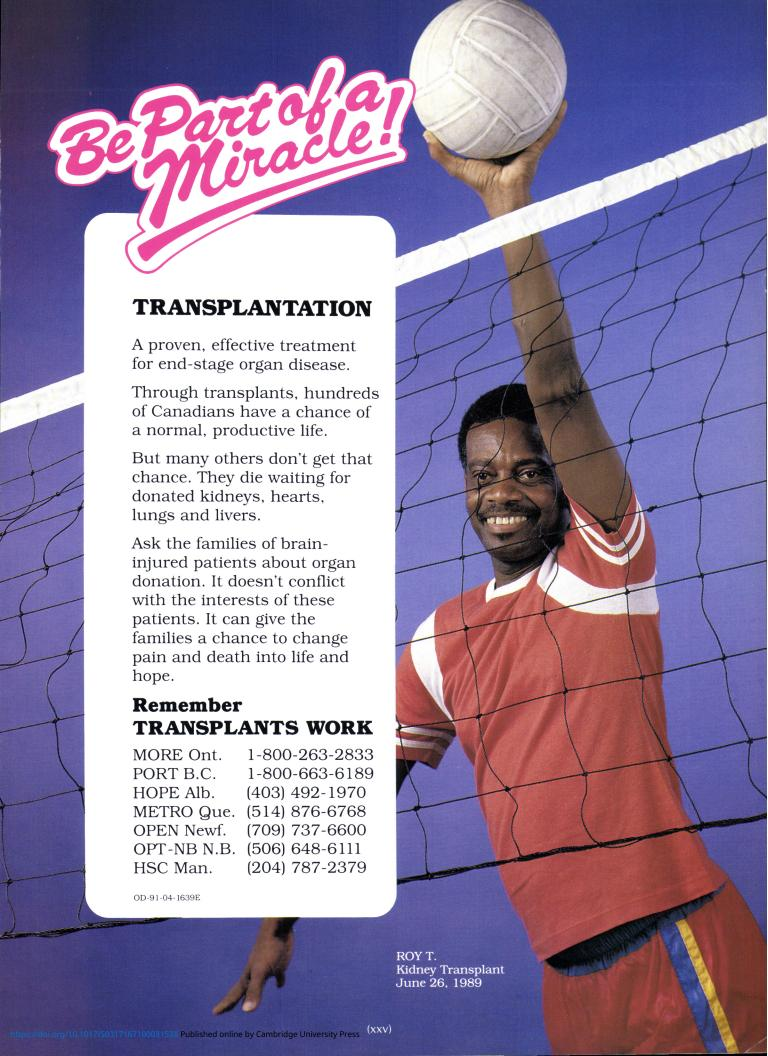
C.H. Tator, M.D. Head, Division of Neurosurgery Toronto Hospital, Toronto Western Division 399 Bathurst Street, McL 2-435 Toronto, ON, Canada M5T 2S8

Academic Neuromuscular Neurologist and a Clinical Neurophysiologist

with expertise in EEG and evoked potentials sought for two faculty positions in The Toronto Hospital and the University of Toronto. Ability to conduct a research program and skill in teaching are required. In accordance with Canadian immigration requirements, this advertisement is directed to Canadian citizens and permanent residents. Applicants should be eligible for certification in Neurology by the Royal College of Physicians and Surgeons of Canada.

Please send CV and letters of reference to:

Dr. James A. Sharpe Professor and Chairman of Neurology University of Toronto, The Toronto Hospital 399 Bathurst Street Toronto, ON, Canada M5T 2S8



NOUVEAU DE LA RECHERCHE INNOVATRICE **HOECHST**

CISIUM® 10 mg (clobazam)

ANTICONVULSIVANT COMME TRAITEMENT ADJUVANT

EFFICACITÉ

- Frisium est efficace contre tous les types de crises épileptiques, tant chez les enfants que chez les adultes.1
- Avec **Frisium**, les patients réfractaires peuvent atteindre une maîtrise complète dans jusqu'à 30 % des cas, et cela compte tenu du type de crises.1

INNOCUITÉ

- Les effets secondaires sont généralement bénins et passagers.2
- Sur le plan clinique, les interactions médicamenteuses significatives sont rares.
- L'altération de la vigilance est moins prononcée avec Frisium qu'avec les autres benzodiazépines.*

POSOLOGIE

Une dose quotidienne allant jusqu'à 30 mg peut être prise en une seule fois au coucher.

DANS L'ÉPILEPSIE

ajouter Frisium® 10 mg (clobazam)

POUR MAÎTRISER LES CRISES

* Voir la rubrique Précautions dans la monographie

. Hoechst et ®. Marques déposées Hoechst AG, Allemagne

Hoechst Canada Inc., Montréal H4R 1R6





TO ACHIEVE SEIZURE CONTROL

Frisium (clobazam) Tablets, 10 mg
THERAPEUTIC CLASSIFICATION Anticonvulsant for adjunctive therapy,
ACTIONS Frisium (clobazam) is a 1,5-benzodiazepine with anticonvulsant properties. In general, the mode of anti-epileptic action of clobazam is probably largely analogous to that of the 1,4-benzodiazepines. The differences between clobazam (a 1,5benzodiazepine) and the 1,4-benzodiazepines in terms of therapeutic

efficacy and neuro-toxicity are possibly due to the variation in degree of the agonist action at the high affinity benzodiazepine receptor or to differing relative action at the high and low affinity benzodiazepine receptors. Regarding the mechanism of action, it is likely that modifications to the function of gamma-aminobutyric acid (GABA) as an important inhibitory neurotransmitter underlie the pharmacological effects of the benzodiazepines. Electro-physiologic studies have shown that benzodiazepines potentiate GABA-ergic transmission at all levels of the neuroaxis, including the spinal cord, hypothalamus, hippocampus substantia nigra, cerebellar cortex and cerebral cortex. The changes induced by the interaction of GABA with its receptors is enhanced by induced by the interaction of GABA with its receptors is enhanced by benzodiazepines, resulting in a decrease in the firing rate of critical neurons in many regions of the brain. The oral absorption of clobazam, like that of all benzodiazepines, is fast and complete. The time to peak concentration ranges from 1 to 4 hours. The administration of food with the drug has variable effects on the rate of absorption. The drug is highly lipophilic and is rapidly distributed in fat and cerebral gray matter. Within 1 to 4 hours of administration it has accumulated in matter. Within 1 of 4 hours or autimistration it has accumulated in white matter and is then redistributed widely. The volume of distribution is large. Clobazam is extensively metabolized and is not excreted in unchanged form by any species studied. Clobazam forms a number of metabolites with N-desmethylclobazam being the most important. The metabolities with 7-desmethylclobazam is much longer (mean 42 hours; range 36-46 hours) than for clobazam (mean 18 hours; range 10-30 hours). N-desmethylclobazam reaches higher serum levels, especially with long term administration of clobazam. The half-life increases with the patient's age. The drug is about 85% protein-bound; hepatic disease may after both the metabolism of the drug and its protein binding thus offsetien dependence and the patient's age. affecting plasma clobazam levels. There have been no studies that have demonstrated a clear-cut correlation between serum levels of clobazam or of N-desmethylclobazam to clobazam efficacy. Most reports indicate there is no, or only a very weak, correlation between the clobazam dose, or blood levels, and its clinical effects. Therapeutic blood levels for clobazam are in the range of 50ng - 300ng/mL with the corresponding range for N-desmethylclobazam being from 1000 - 4000ng/mL. The serum levels at which anti-convulsant effects can be expected are not yet known but it can be assumed that the therapeutic range lies in the yet known but it can be assumed that the therapeutic range lies in the order of the figures given above. Since N-desmethylclobazam blood levels are 10-20 times higher than those for clobazam, and this metabolite also has anti-epileptic effects, it may be more important to the anti-epileptic efficacy of clobazam than the parent compound itself. After oral administration of 14c-labelled clobazam to man, approximately 90% of the radioactivity was recovered in urine. Seven double-blind studies have been reported in which clobazam was given a distribute the previously elegate within an established anti-epileptic. as adjunctive therapy versus placebo within an established anti-epileptic as adjunctive therapy versus pieceou winnin assausiated ant-epiepin regimen; clobazam was shown to be significantly superior to placebo. INDICATIONS Frisium (clobazam) has been found to be of value as adjunctive therapy in patients with epilepsy who are not adequately stabilized with their current anti-convulsant therapy. CONTRA-INDICATIONS Hypersensitivity to clobazam, severe muscle weakness INDICATIONS Hypersensitivity to clodazam, severe muscic weakness (myasthenia gravis) and narrow angle glaucoma. WARNINGS Use in the elderly: Frisium (clobazam) should be used with caution in elderly and debilitated patients, and those with organic brain disorders, with treatment initiated at the lowest possible dose. [See Precautions]. Potentiation of drug effects: Patients should be cautioned about the possibility of additive effects when Frisium is combined with alcohol or other drugs with central nervous system depressant effects. Patients should be advised against consumption of alcohol during treatment with Frisium. [See Precautions]. Physical and psychological dependence: Physical and psychological dependence are known to occur in persons taking benzodiazepines. Caution must be exercised if it is at all necessary to administer Frisium to individuals with a history of drug misuse or those who may increase the dose on their own initiative. Such patients must be placed under careful surveillance. Signs and symptoms of withdrawal may follow discontinuation of use of Frisium; thus it should not be abruptly discontinued after prolonged use. [See Precautions]. Use in pregnancy: Frisium should not be used in the first trimester of pregnancy and thereafter only if strictly indicated. Nursing mothers in whom therapy with Frisium is indicated should cease breast-

feeding, since clobazam passes into breast milk. Several studies have suggested an increased risk of congenital malformations associated with the use of minor tranquilizers (chlordiazepoxide, diazepam and with the dase of minor transplaners (cliniorate/poxile), tracepant allo meprobamate) during the first trimester of pregnancy. If Frisium is prescribed to a woman of child-bearing potential she should be warned to consult her physician regarding the discontinuation of the drug if she intends to become, or suspects she might be, pregnant. Anterograde amnesia: Anterograde amnesia is known to occur after administration of benzodiazepines. Use in patients with depression or psychosis: Frisium is not recommended for use in patients with depressive disorders or psychosis. PRECAUTIONS Driving and Hazardous Activities: Frisium (clobazam) possesses a mild central nervous system depressant effect, therefore patients should be cautioned against driving, operating dangerous machinery or engaging in other hazardous activities, particularly in the dose adjustment period, or until it has been activities, particularly in the dose adjustment period, or until it has been established that they do not become drowsy or dizzy. Use in the Elderly: Elderly and debilitated patients, or those with organic brain syndrome, have been found to be prone to the CNS depressant activity of benzodiazepines even after low doses. Manifestations of this CNS depressant activity include ataxia, oversedation and hypotension. Therefore, medication should be administered with caution to these patients activities in the description of th patients, particularly if a drop in blood pressure might lead to cardiac complications. Initial doses should be low and increments should be made gradually, depending on the response of the patient, in order to avoid oversedation, neurological impairment and other possible adverse reactions. Dependence Liability: Frisium should not be administered to individuals prone to drug abuse. Caution should be observed in all patients who are considered to have potential for psychological dependence. Withdrawal symptoms have been observed after abrupt discontinuation of benzodiazepines. These include irritability, nervousness, insomnia, agilation, tremors, convulsions, diarrhea, abdominal cramps, vomiting and mental impairment. As with other benzodiazepines, Frisium should be withdrawn gradually. Tolerance:
Loss of part or all of the anti-convulsant effectiveness of clobazam has been described in patients who have been receiving the drug for some time. There is no absolute or universal definition for the phenomenon and reports vary widely on its development. The reported success of clobazam in intermittent therapy in catamenial epilepsy implies that tolerance may be minimized by intermittent treatment but long-term follow-up is unreported. No studies have identified or predicted which patients are likely to develop tolerance or precisely when this might occur. **Use** in **Mental and Emotional Disorders**: It should be recognized that suicidal tendencies may be present in patients with emotional disorders; particularly those depressed. Protective measures and appropriate treatment may be necessary and should be instituted appropriate treatment may be necessary and should be instituted without delay. Since excitement and other paradoxical reactions can result from the use of benzodiazepines in psychotic patients, Clobazam should not be used in patients suspected of having psychotic tendencies. Use in Patients with Impaired Renal or Hepatic Function: Clobazam requires dealkylation and hydroxylation before conjugation. Usual precautions should be taken if Frisium is used in patients who may have some impairment of renal or hepatic function. It is suggested that the dose in such cases be carefully titrated. In patients for whom prolonged therapy with Frisium is indicated, blood counts and liver function should be monitored periodically. Use in Patients with Acute, Severe Respiratory Insufficiency: In patients with acute, severe respiratory insufficiency, respiratory function should be monitored. Laboratory Tests: If Frisium is administered for repeated cycles of therapy, periodic blood counts and liver and thyroid function tests are advisable. **Orug Interactions**: Most studies of the potential interactions of clobazam with other anti-epileptic agents have failed to demonstrate significant interactions with phenytoin, phenobarbital, or carbamazepine. However, one study noted that the addition of clobazam caused a 25% increase in serum drug levels in 29% of patients taking caused a 25% increase in serum drug levels in 29% or patients taking carbamazepine, 63% of patients taking phenytoin, 13% of those taking valproate and 14% of those on phenobarbital. The contradictory findings in different studies are presumably due to variations in patient susceptibility, and although clinically significant interactions are unusual, they may occur. Alcohol may also significantly increase plasma clobazam levels. Several of the established anti-epileptic agents: carbamazepine, diphenylhydantoin, phenobarbital, valproic acid, cause the blood levels of clobazam to decrease slightly. Findings are less consistent with regard to N-desmethylclobazam: serum levels are lower with concurrent valproic acid, but higher with carbamazepine and diphenylhydantoin. Toxicologic Studies: In mouse, clobazam was associated with hepatomas in high-dose males. In rat, an increased

incidence of thyroid adenomas was seen in males. There were three malignancies: two (male and female) in the thyroid and one (female) in the liver. (See Carcinogenicity) The relevance of these findings to man has not been established. ADVERSE REACTIONS From 19 published studies of Frisium (clobazam) use in epileptic patients, the overall incidence of side-effects was 33% of which drowsiness, dizziness and fatigue were most frequently reported. Canadian experience provides a similar overall incidence (32%) with drowsiness reported in 17.3% of patients, and 12% of patients terminating treatment because of sideeffects. The incidence of side-effects was lower in patients under 16 years of age (23.7%) than the incidence in adults (43.1%): p<0.05, whereas treatment discontinuation incidences were similar across age whereas treatment discontinuation incidences were similar across age groups: 10.6% and 13.8% respectively. The following side-effects occurred at incidences of greater than 1% (ataxia 3.9%), weight gain [2.2%], dizziness [1.8%], nervousness [1.6%], behaviour disorder [1.4%], hostility and blurred vision [1.3%]) while other effects occurred at a less than 1% incidence. Symptoms of tiredness may sometimes appear, especially at the beginning of treatment with Frisium and when higher doses are used. Also in rare instances and usually only temporarily, the patient may experience dryness of the mouth, constipation, loss of appetite, nausea, dizziness, muscle weakness, disorientation, tiredness, or a fine tremor of the fingers, but also paradoxical reactions, e.g., restlessness and irritability. After prolonged use of benzodiazepines, impairment of consciousness combined with respiratory disorders has been reported in very rare cases, particularly in elderly patients; it sometimes persisted for some length of time. Under experimental conditions, impairment of alertness has been observed to be less pronounced after therapeutic doses of clobazam than after other benzodiazepines. Nevertheless, even when used as directed, the drug may alter reactivity to such an extent as to impair driving performance or the ability to operate machinery, especially when it is taken in conjunction with alcohol. As with other drugs of this type It is taken in complication with action in Samuel with the depth of the properties o cardinal manifestations are drowsiness, confusion, reduced reflexes, increasing sedation, and coma. Effects on respiration, pulse and blood pressure are noticed with large overdoses. Patients exhibit some pressure are noticed with large overlooses, reducins exhibit some interines and overstimulation usually when the effects of the drug begin to wear off. Treatment: Immediate gastric lavage may be beneficial if performed soon after ingestion of Frisium (clobazam). Given the route of excretion, [see 'ACTIONS' Section] forced diuresis by short acting loop diuretic may be useful some hours post-ingestion. If respiratory depression and/or coma are observed, the presence of other central nervous system depressants should be suspected. Respirations, pulse and blood pressure should be monitored. General supportive measures aimed at maintaining cardiopulmonary function should be instituted and administration of intravenous fluids started. Hypotension and central nervous system depression are managed by the usual means. DOSAGE AND ADMINISTRATION As with other benzodiazepines, the possibility of a decrease in anticonvulsiant efficacy in the course of treatment must be borne in mind. In patients with impaired liver and kidney function, Frisium (clobazam) should be used in reduced dosage. Adults: Small doses, 5-15 mg/day, should be used in reduced dosage. Adults: Small doses, 5-15 mg/day, should be used in reduced dosage. initially, gradually increasing to a maximum daily dose of 80 mg as necessary. Children: In infants (<2 years), the initial daily dose is 0.5-1 mg/kg/day. The initial dose in children (2-16 years) should be 5 mg/day, which may be increased at 5-day intervals to a maximum of 40 mg/day. As with all benzodiaepines, abrupt withdrawal may precipitate seizures. It is therefore recommended that Frisium be gradually reduced in dose before treatment is discontinued. Administration: If the daily dose is divided, the higher portion should be taken at night. DoSAGE FORM Composition: Frisium (clobazam) tablets, 10 mg contain clobazam as active ingredient; Lactose, USP; Starch (Corn), NF, Talc, USP; Colloidal Silicon Dioxide, NF, and Magnesium Stearate, NF. Storage Conditions: Frisium tablets should be stored in their original containers at room temperature, below 25°C. Availability: Frisium is available as white, uncoated, bevelled, round tablets of 7 mm diameter, marked with "BGL" above and below the scorebreak on the obverse and the Hoechst "Tower and Bridge' logo on the reverse. Frisium 10 mg tablets are packaged in which may be increased at 5-day intervals to a maximum of 40 mg/day and Bridge' logo on the reverse. Frisium 10 mg tablets are packaged in blisters of PVC film and aluminium foil and are distributed in packs of 30 [3x10] tablets.

Product Monograph available on request.

References:

- 1. Clobazam in the Treatment of Refractory Epilepsy The Canadian Experience: The Canadian Clobazam Cooperative Group. In press Epilepsia, 1991. Data on file Hoechst Canada Inc.
- 2. Shorvon, S.D.: Benzodiazepines clobazam. Antiepileptic Drugs, 3rd ed., 1989.

2475/9011/E

PAAB

, Hoechst and ®, Reg. Trademarks of Hoechst AG, Germany

Hoechst Canada Inc., Montreal H4R 1R6





L'risium 10 mg

(clobazam)

ANTICONVULSANT FOR ADJUNCTIVE THERAPY

EFFICACY

- Frisium is efficacious in all seizure types in both pediatric and adult patients.1
- Frisium achieves complete control in up to 30% of refractory patients depending on seizure type.¹

SAFETY

- Adverse events are generally mild and transient.²
- Clinically significant drug interactions are uncommon.
- Impairment of alertness is less pronounced with **Frisium** than with other benzodiazepines.*

DOSAGE

 Daily doses up to 30 mg may be taken as a single dose at bedtime.

IN EPILEPSY

add Frisium 10 mg (clobazam)

TO ACHIEVE SEIZURE CONTROL


17010

* Please consult precautions statement in product monograph.

, Hoechst and ®, Reg. Trademarks of Hoechst AG, Germany

Hoechst Canada Inc., Montreal H4R 1R6





Unfortunately, some antiepileptic drugs can suppress more than seizures.

Some antiepileptic drugs such as phenytoin can impair a patient's cognitive abilities. 1,2,3,4

In contrast, Tegretol® CR (controlled release carbamazepine) has little impact on cognitive function while providing excellent seizure control. 1.2.3.4

Tegretol CR delivers more consistent blood levels than conventional Tegretol. Therefore, it can reduce the frequency of intermittent side-effects and offers a more stable pattern of cognitive functioning.^{5,6}

When initiating therapy, or switching therapy as medically appropriate, consider Tegretol CR. It comes in easy-to-break 200 mg and 400 mg tablets for dosage flexibility and with a convenient B.I.D. dosing schedule to enhance patient compliance.

Tegretol CR. Because the last thing an antiepileptic drug should affect is potential.



TEGRETOL CR.

Helping epilepsy patients reach their full potential.

