The Journal of Laryngology and Otology

EDITED BY WALTER HOWARTH

> WITH THE ASSISTANCE OF W. M. MOLLISON

Contents

THE HEADACHES OF ACUTE NASAL SINUSITIS AND AN ATTEMPT TO EXPLAIN THEM

ERNEST WODAK

THE PERIOSTEAL FLAP IN MASTOID SURGERY

W. OGILVY REID

CLINICAL NOTES-

THE BINAURAL PHENOMENON OF BONE CON-DUCTION—A TUNING-FORK TEST . . ALFRED B. ALEXANDER

A POST-MORTEM TECHNIQUE FOR THE INSPECTION AND REMOVAL OF THE NASAL STRUCTURES .

CYRIL JOHN POLSON

SOCIETIES' PROCEEDINGS-

ROYAL SOCIETY OF MEDICINE—SECTION OF OTOLOGY

ABSTRACT-

THE EAR

OBITUARIES-

DR. D. BRYSON DELAVAN HERBERT S. BIRKETT, C.B., M.D., LL.D.

London

Headley Brothers

109 Kingsway, W.C.2

The Journal of Laryngology and Otology

(Founded in 1887 by Morell Mackenzie and Norris Wolfenden)


EDITED BY WALTER HOWARTH

W. M. MOLLISON

- 1. Original Articles are accepted on the condition that they have not been published elsewhere.
- 2. Manuscripts should be typewritten, on one side only of the paper, and well spaced.
- 3. Galley proofs and engraver's proofs of illustrations are sent to the author. Corrections, which should be kept to a minimum, must be clearly marked and no additional matter added.
- 4. Orders for reprints should be sent when returning galley proofs, and for this purpose special forms are supplied, on which the price of the reprints is stated.
- 5. Authors of Original Communications on Oto-Laryngology in other Journals are invited to send a copy, or two reprints, to the Journal of Laryngology. If they are willing, at the same time, to submit their own abstract (in English, French, Italian, or German) it will be welcomed.
- 6. Editorial Communications may be addressed to THE EDITOR, Journal of Laryngology, c/o HEADLEY BROTHERS, 109 Kingsway, London, W.C.2.
- 7. The Annual Subscription commencing with the January issue is Two Pounds sterling, post free, and is payable in advance.
- 8. Single copies, both of the present and the previous series, are on sale at Four Shillings each.
- 9. All Subscriptions, advertising and business communications should be sent to the Publishers, HEADLEY BROTHERS, 109 Kingsway, London, W.C.2.

United States of America

Orders for this Journal may be sent either through a local bookseller, or to Messrs. G. E. Stechert & Co., 31-33 East 10th Street, New York, or may be sent direct to the Publishers, Headley Brothers, 109 Kingsway, London, W.C.2, England.



Esophagoscope with detachable Suction Tube and Proximal Lighting as designed for V. E. Negus, M.S., F.R.C.S.

Obtainable in 4 sizes

MADE BY

The G_{ento} U_{enary} Mfg. Co. L_{TD} .

28a DEVONSHIRE STREET, LONDON, W.1

Telephone: WELBECK 2835 (3 lines) Telegrams: CYSTOSCOPE, WESDO, LONDON

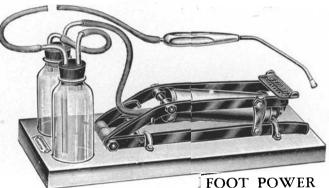
Please mention The Journal of Laryngology when replying to advertisements







SUCTION APPARATUS

Particulars on application







DOWN BKGS., LTD.

Correspondence: 23 PARK HILL RISE, CROYDON

Telephone: Croydon 6133, 6134, 6135

Showrooms: 22a CAVENDISH SQUARE, LONDON, W.1
Telephone: MAYFAIR 0406

Please mention The Journal of Laryngology when replying to advertisements

Planacrine in Laryngology

THE continuous application of an active bactericide to the mouth and throat is recognised as being of value in the prevention and treatment of infections of the oral and pharyngeal cavity. Unfortunately, gargles the form in which these substances are more commonly prescribedpresent difficulties to children and many adults, while they fail to reach the more deeply situated structures and their application under optimum conditions is intermittent. Again many disinfectants are rendered inactive by body fluids, giving rise to little more than a pleasant taste in the mouth and a false sense of security.

The active principle of PLANACRINE Lozenges, however, remains effective in the

presence of saliva, possesses deep penetrating powers, and is harmless to the tissues. Its presentation in the form of pleasantly flavoured lozenges provides the practitioner with an antiseptic offering prolonged contact with the mucous surfaces in the treatment of follicular tonsillitis, pharyngitis, ulcerating and inflammatory infections of the mouth and throat, angina, etc. During epidemics of throat. influenza. PLANACRINE Lozenges are ideal for the prevention of all infections which find entry by way of the buccopharyngeal cavity.

The Lozenges should be allowed to dissolve slowly in the mouth at the rate of 1 or 2 per hour, the maximum being 20 in 24 hours.

Supplies

★PLANACRINE Lozenges are supplied in convenient pocket packs of 40.

★TRADE MARK.



Please mention The Journal of Laryngology when replying to advertisements

CONTENTS

	PAGE
THE HEADACHES OF ACUTE NASAL SINUSITIS AND AN ATTEMPT TO EXPLAIN THEM. Dr. Ernest Wodak (Tel-Aviv.)	
Palestine)	401
THE PERIOSTEAL FLAP IN MASTOID SURGERY. W. Ogilvy Reid	l
(Hereford)	405
CLINICAL NOTES—	
The Binaural Phenomenon of Bone Conduction—A Tuning-	
fork Test. Alfred B. Alexander (London)	
A Post-mortem Technique for the Inspection and Removal	
of the Nasal Structures. Cyril John Polson (Leeds) .	416
Societies' Proceedings	
Royal Society of Medicine—Section of Otology	418
Abstracts—	
The Ear	424
Case of Lateral Sinus Thrombosis. Major A. G. Tresidder.	, ,
Obituaries—	
Dr. D. Bryson Delavan	424
Herbert S. Birkett, C.B., M.D., LL.D	425