Haskore music notation – An algebra of music –

PAUL HUDAK, TOM MAKUCEVICH, SYAM GADDE

AND BO WHONG

Department of Computer Science, Yale University, New Haven, CT 06520, USA (e-mail: hudak@cs.yale.edu)

Abstract

We have developed a simple algebraic approach to music description and composition called *Haskore*. In this framework, musical objects consist of primitive notions such as notes and rests, operations to transform musical objects such as transpose and tempo-scaling, and operations to combine musical objects to form more complex ones, such as concurrent and sequential composition. When these simple notions are embedded into a functional language such as Haskell, rather complex musical relationships can be expressed clearly and succinctly. Exploiting the algebraic properties of Haskore, we have further defined a notion of *literal performance* (devoid of articulation) through which *observationally equivalent* musical objects can be determined. With this basis many useful properties can be proved, such as commutative, associative, and distributive properties of various operators. An algebra of music thus surfaces.

Capsule Review

Haskore is a clean and elegant notation for music information and structure. The notation is an extension of the programming language Haskell, and therefore, more powerful in many respects than conventional notation. Haskore has interesting algebraic properties, proofs of which are facilitated by Haskell semantics. Although, highly distilled and simplified from 'real' music, Haskore supports some interesting notions of equivalence. It also provides structures that can be queried or processed further for music analysis purposes. It remains open whether this approach can be (or should be) extended to express richer musical constructs such as non-hierarchical relationships, continuous gestures and expressive timing.

1 Introduction

Traditional music notation (often called *common practice notation*) has many wellknown limitations. From our perspective, the following are particularly acute:

- 1. Traditional notation is unable to adequately capture a composer's *intentions*, in particular *structural* aspects of a composition.
- 2. Traditional notation is biased towards music that is *humanly performable*. This is not surprising, of course, but is an obstacle when trying to notate music

intended for computer performance, where the notation is often found to be deficient, inconsistent, and redundant.

- 3. Many well-known (not just contemporary) ideas in music *theory* are difficult if not impossible to express in traditional notation. The basic concepts of atonal music theory (Forte, 1973), for example, are impossible to express without the use of a meta-logic; more preferable would be a common notation that could be used to express musical objects *and* the interrelationships between them.
- 4. Modern notions of *algorithmic composition* are also impossible to express in traditional notation; there is simply no notion of 'algorithm' at all.

These shortcomings, along with our experience in computer music and algorithmic composition, have led us to seek alternatives to traditional music notation. Our background in the theory, design, and implementation of high-level programming languages, in particular *functional* languages, has led us to a rather satisfying solution based on the functional language *Haskell* (Hudak *et al.*, 1992). In fact, we did not design a new language at all: our system, which we call *Haskore*, is essentially a set of program modules written in Haskell that allow the user to express musical ideas in a high-level, higher-order, and extensible manner.

Building on the results of the functional programming community's Haskell effort has several important advantages: first, and most obvious, we can avoid the difficulties involved in new programming language design, and at the same time take advantage of the many years of effort that went into the design of Haskell. Second, the resulting system is both *extensible* (the user is free to add new features in substantive, creative ways) and *modifiable* (if the user doesn't like our approach to a particular musical idea, she is free to change it; we don't *force* our ideas on the user).

The above advantages are perhaps obvious, but do little good if we can't design a system that is actually useful for composing music and that avoids the problems with traditional notation that we alluded to earlier. Fortunately, as we shall soon see, Haskell's high-level, declarative nature is well suited to music composition. Furthermore, relying on Haskell's underlying equational theory, the resulting system has clearly defined algebraic properties which allow one to, for example, prove interesting properties about musical objects and transform them in such a way that 'meaning' is preserved.

A key aspect of Haskore is that objects represent both abstract musical ideas and their concrete implementations. This means that when we prove some property about an object, that property is true about the music in the abstract and about its implementation. Similarly, transformations that preserve musical meaning also preserve the behaviour of their implementations. For this reason Haskell is often called an executable specification language, i.e. programs serve the role of mathematical specifications that are directly executable.

1.1 Limitations of traditional notation

As a simple example of the limitations of traditional notation, consider the triplet (3-tuple), 5-tuple, and 7-tuple shown in figure 1a. The rules governing the 'default




Fig. 1. Deficiencies and redundancies of tupling notation.

interpretation' of such phrases are somewhat ad hoc: for example, the 3 and 5 notes in the 3-tuple and 5-tuple are to be played in the space of 2 and 4 notes, respectively; but the 7-tuple is intended to be played in the space of 4 (Hindemith, 1949).

To avoid this problem, traditional notation is sometimes generalized to make the implicit 'denominator' more explicit, as shown in figure 1b. With this simple generalization we now have much more freedom in expressing more interesting phrases, as shown, for example, in figure 1c, where we see several traditional rules being 'broken':

- 1. Non-conventional ratios such as 7:5 are allowed.
- 2. The 'numerator' is not required to match the number of notes in the figure. Indeed, the meaning of a figure annotated with m:n is no longer 'play these m notes in the space of n', but rather, 'scale the tempo by a factor of m/n.[†]
- 3. The numbers are not constrained to be integers. Indeed any ratio is allowed, even irrational ones!
- 4. The ratio is not always greater than one, i.e. 'tempo-compression' is allowed as well as 'tempo-expansion'.

These generalizations are adopted in Haskore, and clearly move us rapidly toward the realm of 'not humanly performable'.

As an example of the redundancy in traditional notation, consider the convention of *dotting* a note to extend its duration by 50%, as shown in figure 1d. This convention does not permit dotting more than one note, as shown in figure 1e. The

[†] Note that our use of 'tempo' here is a relative one that indicates, for a particular phrase, the rate at which the notes are played. The tempo for an overall composition is just the starting point; it may vary considerably depending on context.

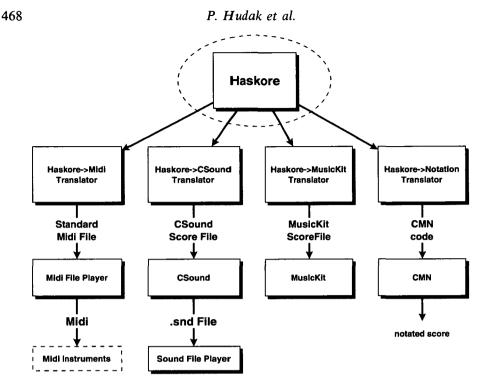


Fig. 2. Overall system diagram.

meaning of such a phrase, if it were allowed, could be expressed in generalized tuple notation as shown in figure 1f. But in fact, a single dotted note could be expressed in a similar way, and therefore figures 1d and 1g are equivalent. Thus in a sense dotted notation is a redundant form of '1-tupling'.

As a final example, we note that traditional notation has very few mechanisms for allowing a composer to express how she perceives a composition's *structure*. All that is available is a few *ad hoc* labelling techniques and a mechanism for repeating phrases. For example, there is no way to describe a canon-like phrase as a structure in which 'phrase A is played simultaneously with itself, but with one part delayed by 2 measures'. Far more sophisticated structures and relationships exist in many compositions, limited only by the composer's creativity.

1.2 Haskore

Figure 2 shows the overall structure of our system. We will not provide details of the various *translators* in this paper; they are reasonably straightforward functional programs for converting from internal abstract datatypes to the file syntax required to play Haskore compositions as conventional midi-files (Midi 1.0, 1990), NeXT MusicKit score files (Jaffe and Boynton, 1991) or Csound score files (Vercoe, 1986), and to print Haskore compositions in traditional notation using the CMN (Common Music Notation) subsystem. Of most interest is the box labelled 'Haskore'.

We will use Haskell notation throughout; readers familiar with any of a number of strongly typed functional languages, such as Miranda or ML, should have little trouble following the presentation. Those completely unfamiliar with functional languages are urged to at least read Hudak and Fasel (1992) before continuing. This paper is written assuming good familiarity with functional programming in general and Haskell in particular; a different version is being written that is targeted mainly for musicians.

As our musical ideas are presented in Haskell, we urge the reader to question, at every step, the decisions that are being made. There is no supreme theory of music that dictates our decisions, and what we present is actually one of several versions that we have developed. We believe the simplicity and elegance of this version is suitable for many purposes, especially pedagogical ones, but the reader may likely want to modify it to better satisfy her intuitions and/or application.

This document was written in the *literate programming style*, and thus the LT_EX file from which it was generated is an *executable Haskell program*. This file can be retrieved via the WWW[‡], where the user will also find the latest version of the Haskore system (consult the README file for details).

2 The basics

The most basic musical idea is a *note* (or absence thereof), which we describe using a Haskell datatype:

```
> data Note = Note Pitch Dur | Rest Dur
> deriving Text
> type Pitch = Int
> type Dur = Float
```

where Pitch is the type that represents a note's pitch (an integer) and Dur is the type that represents a pitch's duration (measured in number of beats). Additional note parameters (such as volume, timbre or envelope) may easily be attached as additional Note constructor fields, but we omit such detail here. The deriving Text clause simply ensures that we can generate textual representations of Note's using the overloaded show operator.

For convenience, we refer to a sequence of notes as a line:

> type Line = [Note]

From these basic primitives we will construct more complex musical ideas. For example, two basic *transformations* we may wish to perform on a musical object are:

- Scaling of the tempo (in the flavor of the generalized tupling described earlier).
- Transposition of the melody.

In addition, it is desirable to have ways to *compose* musical objects to form lager ones. In particular, we may wish to:

- Play several musical objects in sequence, i.e. one after the other.
- Play several musical objects in parallel, i.e. simultaneously.

‡ From ftp://nebula.systemsz.cs.yale.edu/pub/yale-fp/papers/haskore

It is convenient to represent these ideas in Haskell as a recursive datatype[§]:

```
> data Music = Line Line
                                         -- base case
             | Scale Int Int Music
>
                                         -- scale tempo
>
             | Trans Int Music
                                         -- transpose pitches
             | Music :+: Music
                                        -- play in sequence
>
             | Music :=: Music
                                         -- play in parallel
>
             | Instr IName Music
                                        -- use specified instrument
>
>
     deriving Text
> type IName = String
```

So, a musical object in Haskore is either a sequence of notes (a line), a tempo scaling or melodic transposition of some other musical object, or the sequential or parallel composition of two other musical objects. The final construction, Instr iname m, simply declares the intent to play m using instrument iname.

2.1 Examples

With this modest beginning, we can already express quite a few complex relationships simply and effectively. For convenience, we first create a few functions to generate pitch values based on familiar octave and note names, as follows[¶]:

```
> cf,c,cs,df,d,ds,ef,e,es,ff,f,fs,gf,g,gs,af,a,as,bf,b,bs :: Pitch
> cf = -1; c = 0; cs = 1; df = 1; d = 2; ds = 3
> ef = 3; e = 4; es = 5; ff = 4; f = 5; fs = 6
> gf = 6; g = 7; gs = 8; af = 8; a = 9; as = 10
> bf = 10; b = 11; bs = 12
>
> note :: Int -> Int -> Dur -> Note
> note oct pit = Note (pitch oct pit)
> pitch o p = 12*o + p
```

Note that the expression Note p is a *function* that, when applied to a duration d, returns a note with pitch p and duration d.

Similarly, here are convenient names for common durations and rests:

>	wn,	hn,	qn,	en,	sn	:: D	ur	
>	wnr,	hnr,	qnr,	enr,	snr	:: N	ote	
>	wn =	1		; wn	r =	Rest	wn	 whole note rest
>	hn =	1/2		; hn	r =	Rest	hn	 half note rest
>	qn =	1/4		; qn	r =	Rest	qn	 quarter note rest
>	en =	1/8		; en	r =	Rest	en	 eighth note rest
>	sn =	1/16		; sn	r =	Rest	\mathbf{sn}	 sixteenth note rest

Next, let's define the longest and most boring piece of music that we can imagine: an infinite sequence of a single note:

> infLine :: Note -> Line
> infLine note = note : infLine note -- or, "cycle [note]"

§ An alternative is to represent them as *functions*, but then we lose the ability to take musical objects apart, analyse their structure, print them in a structure-preserving way, etc.

[¶] An alternative is to define a separate (enumerated) datatype for notes, but manipulating notes as integers is so convenient that we prefer the present approach.

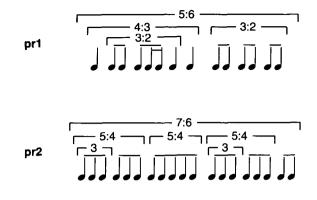


Fig. 3. Nested polyrhythms.

From this we can define a function to create a similar line, but of a specified length:

```
> mkLine :: Int -> Note -> Line
> mkLine len = take len . infLine
```

Now consider the nested polyrhythms shown in figure 3. They can be expressed in Haskore as follows:

```
> pr1, pr2 :: Pitch -> Music
> pr1 p = Scale 5 6 (Scale 4 3 (mkLn 1 qn :+:
>
                                 Scale 3 2 (mkLn 3 en :+:
>
                                            mkLn 2 sn :+:
>
                                            mkLn 1 qn ) :+:
>
                                 mkLn 1 qn) :+:
>
                     Scale 3 2 (mkLn 6 en))
          where mkLn n d = Line (mkLine n (Note p d))
>
>
 pr2 p = Scale 7 6 (m1 :+:
>
                     Scale 5 4 (mkLn 5 en) :+:
>
>
                     m1 :+:
>
                     mkLn 2 en)
>
          where m1 = Scale 5 4 (Scale 3 2 m2 :+: m2)
                m2 = mkLn 3 en
>
                mkLn n d = Line (mkLine n (Note p d))
>
```

Note the use of the where clause in pr2 to capture recurring phrases.

To play polyrhythms pr1 and pr2 in parallel using middle C and middle G, respectively, we would do the following (assuming that middle C is in the 5th octave):

```
> pr12 :: Music
> pr12 = pr1 (pitch 5 c) :=: pr2 (pitch 5 g)
```

An expression of the form:

m :=: Trans 7 m

describes a melody m accompanied by a second voice a perfect 5th higher. Similarly, a canon-like structure involving m can be expressed as:

m :=: delay d m

where

> delay :: Dur -> Music -> Music > delay d m = Line [Rest d] :+: m

A musical object may be repeated ad nauseum using this simple function:

```
> muRepeat :: Music -> Music
> muRepeat m = m :+: muRepeat m
```

For example, an infinite ostinato can be expressed in this way, and then used in different contexts that extract only the portion that's actually needed.

The basic notions of inversion, retrograde, retrograde inversion, etc. used in 12-tone theory are also easily captured in Haskore, as the following definitions demonstrate (we assume that these transformations are only well-defined for lines):

```
> retro, invert, retroInvert, invertRetro :: Music -> Music
> retro (Line line) = Line (reverse line)
> invert (Line line) = Line (map inv line)
> where Note p _ = head line
> inv (Note p' d) = Note (2*p-p') d
> inv n = n
> retroInvert = retro . invert
> invertRetro = invert . retro
```

As a final example, we can can compute the duration in beats of a musical object, a notion we will need in the next section, as follows:

```
> dur :: Music -> Dur
> dur (Scale a b m) = dur m * (float b / float a)
> dur (Trans _ m) = dur m
> dur (m1 :+: m2)
                   = dur m1
                              + dur m2
> dur (m1 :=: m2) = dur m1 'max' dur m2
> dur (Line line)
                  = sum (map getDur line)
                     where getDur (Rest d)
>
                                            = d
                           getDur (Note _ d) = d
>
> dur (Instr i m)
                  = dur m
>
> float = fromInteger . toInteger :: Int -> Float
```

3 Performance and interpretation

Now that we have defined the structure of musical objects, let us turn to the issue of *performance*, which we define as a temporally ordered sequence of musical *events*:

>	type	Event	=	(Time,IName,Pitch,DurT)
>	type	Performance	=	[Event]
>	type	Time	=	Float
>	type	DurT	=	Float

An event (s,i,p,d) captures the fact that at time s, instrument i plays pitch p for a duration d (where now duration is measured in seconds, rather than beats).

For a *performer* to give an interpretation to a musical object, it must know on which instrument to perform, a time to begin the performance, and the proper key and tempo. We can thus model a performer as a function perform which maps this information and a musical object into a performance:

```
> perform :: (Time,IName,Key,Tempo) -> Music -> Performance
> type Key = Int
> type Tempo = Float
```

Of course, there are many kinds of performances; music can be interpreted in many different ways. Eventually, we may want to develop fairly sophisticated performances, but for now the one that interests us most is what we call the *literal* performance: a flawless but emotionless (i.e. devoid of articulation) interpretation of a musical object. To begin, let's define the literal performance of a *line*:

```
> playLine :: (Time,IName,Key,Tempo) -> Line -> Performance
> playLine (s,i,k,t) (n:notes) =
> case n of Rest d -> playLine (s+d*60/t,i,k,t) notes
> Note p d -> (s,i,p+k,d') : playLine (s+d',i,k,t) notes
> where d' = d*60/t
> playLine _ [] = []
```

With this as a foundation, we can define the literal performance of an entire musical object:

```
> perform x@(s,i,k,t) m =
>
   case m of
>
      Scale a b m -> perform (s,i,k,t*(float a / float b)) m
     Trans p m -> perform (s,i,k+p,t) m
>
     m1 :+: m2 -> perform x m1 ++ perform (s+(dur m1)*60/t,i,k,t) m2
>
     m1 :=: m2 -> merge (perform x m1) (perform x m2)
>
>
     Line line -> playLine x line
      Instr i' m -> perform (s,i',k,t) m
>
>
> merge :: Performance -> Performance -> Performance
> merge (e1:es1) (e2:es2) =
   if e1<e2 then e1 : merge es1 (e2:es2)
>
             else e2 : merge (e1:es1) es2
>
> merge [] es2 = es2
> merge es1 [] = es1
```

Note that perform invokes playLine for the base case (a line). The function merge is required to preserve the property that a performance is a *temporally ordered* sequence of events, and dur (defined in the last section) is needed to compute the duration of the first argument to $:+:.^{\parallel}$

^I The use of dur in the definition of perform results in quadratic time complexity. A more efficient solution is to have perform compute the duration directly, returning it as part of its result. The current approach is pedagogically clearer, however, and thus we leave the optimization as an exercise for the reader. Note also that merge compares entire events rather than just start times. This is to ensure that it is commutative, a desirable condition for some of our proofs.

4 Equivalence of literal performances

There are many different musical objects whose literal performances we expect to be *equivalent*. For example, the following two musical objects are certainly not equal as data structures, but we would expect their literal performances to be identical:

Line [n1,n2] :+: Line [n3,n4] Line [n1,n2,n3,n4]

Thus we define a notion of equivalence:

Definition Two musical objects m1 and m2 are equivalent, written m1 \equiv m2, if and only if:

 $(\forall x)$ perform x m1 = perform x m2

where '=' is equality on values (which in Haskell is defined by the underlying equational logic).

One of the most useful things we can do with this notion of equivalence is establish the validity of certain *transformations* on musical objects. A transformation is *valid* if the result of the transformation is equivalent (in the sense defined above) to the original musical object, i.e. it is 'meaning preserving'.

The most basic of these transformation we treat as axioms in an evolving algebra of music. For example:

```
Axiom 1
For any r1, r2, r3, r4, and m:
Scale r1 r2 (Scale r3 r4 m) \equiv Scale (r1*r3) (r2*r4) m
```

To prove this axiom, we use conventional equational reasoning:

```
Proof
```

```
perform (_,_,_,t) (Scale r1 r2 (Scale r3 r4 m))
= perform (_,_,_,r1*t/r2) (Scale r3 r4 m) -- unfolding perform
= perform (_,_,_,r3*(r1*t/r2)/r4) m -- unfolding perform
= perform (_,_,_,(r1*r3)*t/(r2*r4)) m -- simple arithmetic
= perform (_,_,_,t) (Scale (r1*r3) (r2*r4) m) -- folding perform
```

Here is another useful transformation and its validity proof:

Axiom 2 For any r1, r2, m1, and m2: Scale r1 r2 (m1 :+: m2) = Scale r1 r2 m1 :+: Scale r1 r2 m2

In other words, tempo scaling distributes over sequential composition.

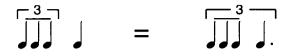


Fig. 4. Equivalent phrases.

Proof

An even simpler axiom is given by:

Axiom 3 For any r and m:

Scale r r m \equiv m

In other words, unit tempo scaling is the identity.

Proof

perform (s,_,_,t) (Scale r r m)	
= perform (s,_,_,r*t/r) m	unfold perform
= perform (s,_,_,t) m	simple arithmetic

Note that the above proofs, being used to establish axioms, all involve the definition of perform. In contrast, we can also establish *theorems* whose proofs involve only the axioms. For example, Axioms 1, 2 and 3 are all needed to prove the following:

```
Theorem 1

For any r1, r2, m1, and m2:

Scale r1 r2 m1 :+: m2 \equiv Scale r1 r2 (m1 :+: Scale r2 r1 m2)

Proof

Scale r1 r2 (m1 :+: Scale r2 r1 m2)

= Scale r1 r2 (m1 :+: Scale r2 r1 m2) -- by Axiom 1

= Scale r1 r2 m1 :+: Scale (r1*r2) (r2*r1) m2 -- by Axiom 2

= Scale r1 r2 m1 :+: Scale (r1*r2) (r1*r2) m2 -- simple arithmetic

= Scale r1 r2 m1 :+: m2 -- by Axiom 3
```

For example, this fact justifies the equivalence of the two phrases shown in figure 4.

Many other interesting transformations of Haskore musical objects can be stated and proved correct using equational reasoning. We leave as an exercise for the reader the proof of the following axioms (which include the above axioms as special cases).

Axiom 4

Scale and Transpose are additive. That is, for any r1, r2, r3, r4, p, and m:

Scale r1 r2 (Scale r3 r4 m) \equiv Scale (r1*r3) (r2*r4) m Trans p1 (Trans p2 m) \equiv Trans (p1+p2) m

Axiom 5

Function composition is *commutative* with respect to both tempo scaling and transposition. That is, for any r1, r2, r3, r4, p1 and p2:

Scale r1 r2 . Scale r3 r4 \equiv Scale r3 r4 . Scale r1 r2 Trans p1 . Trans p2 \equiv Trans p2 . Trans p1 Scale r1 r2 . Trans p1 \equiv Trans p1 . Scale r1 r2

Axiom 6

Tempo scaling and transposition are *distributive* over both sequential and parallel composition. That is, for any r1, r2, p, m1, and m2:

Scale r1 r2 (m1 :+: m2) \equiv Scale r1 r2 m1 :+: Scale r1 r2 m2 Scale r1 r2 (m1 :=: m2) \equiv Scale r1 r2 m1 :=: Scale r1 r2 m2 Trans p (m1 :+: m2) \equiv Trans p m1 :+: Trans p m2 Trans p (m1 :=: m2) \equiv Trans p m1 :=: Trans p m2

Axiom 7

Sequential and parallel composition are associative. That is, for any m0, m1, and m2:

Axiom 8

Parallel composition is commutative. That is, for any m0 and m1:

 $mO :=: m1 \equiv m1 :=: mO$

Axiom 9

Line [] is a *unit* for Scale and Trans, and a *zero* for sequential and parallel composition. That is, for any r1, r2, p, and m:

Scale r1 r2 (Line []) \equiv Line [] Trans p (Line []) \equiv Line [] m :+: Line [] \equiv m \equiv Line [] :+: m m :=: Line [] \equiv m \equiv Line [] :=: m Axiom 10 For any 11 and 12: Line 11 :+: Line 12 \equiv Line (11 ++ 12) The proofs of these axioms are no more difficult than those given earlier, except for the proof of the last (which covers the very first example given in this section), whose inductive proof we have included in the Appendix.

5 Notating chords

So far we have built musical objects from 'lines' of notes, but sometimes it is better to think in terms of *chords*. Of course, a chord consisting of the notes n1, n2, and n3 (of equal duration) could be expressed in our current framework as:

```
Line [n1] :=: Line [n2] :=: Line [n3]
```

and for convenience we could define a function to turn an arbitrary list of notes into such a chord, as follows:

```
> mkChord :: [Note] -> Music
> mkChord = foldr (\note mus -> Line [note] :=: mus) (Line [])
```

Nevertheless, it may be preferable to add a chord constructor (having the same type as mkChord above) to the Music datatype, for the same reasons justifying the use of the datatype to begin with. In any case, the following discussion does not rely on this decision.

Rather than think of a chord in terms of its actual notes, it is also useful to think of it in terms of its chord 'quality', coupled with the key it is played in and the particular voicing used. For example, we can describe a chord as being a 'major triad in root position, with root middle C'. Several approaches have been put forth for representing this information, and we do not intend to cover all of them here. Rather, we will describe two basic representations, leaving other alternatives to the skill and imagination of the reader.**

First, one could use a *pitch* representation, where each note is represented as its distance from some fixed pitch. 0 is the obvious fixed pitch to use, and thus, for example, [0,4,7] represents a major triad in root position. The first zero is in some sense redundant, of course, but it serves to remind us that the chord is in 'normal form'. For example, when forming and transforming chords, we may end up with a representation such as [2,6,9], which is not normalized; its normal form is in fact [0,4,7]. Thus we define:

A chord is in *pitch normal form* if the first pitch is zero, and the subsequent pitches are monotonically increasing.

One could also represent a chord *intervalically*, i.e. as a sequence of intervals. A major triad in root position, for example, would be represented as [4,3,-7], where the last interval 'returns' us to the 'origin'. Like the 0 in the pitch representation, the last interval is redundant, but allows us to define another sense of normal form:

A chord is in *interval normal form* if the intervals are all greater than zero, except for the last which must be equal to the negation of the sum of the others.

** For example, Forte (1973) prescribes normal forms for chords in an atonal setting.

In either case, we can define a chord type as:

> type Chord = [Pitch]

478

We might ask whether there is some advantage, computationally, of using one of these representations over the other. However, there is an invertible linear transformation between them, as defined by the following functions, and thus there is in fact little advantage of one over the other:

```
> pitToInt :: Chord -> Chord
> pitToInt ch = aux ch
> where aux (n1:n2:ns) = (n2-n1) : aux (n2:ns)
> aux [n] = [head ch - n]
> 
> intToPit :: Chord -> Chord
> intToPit ch = 0 : aux 0 ch
> where aux p [n] = []
> aux p (n:ns) = n' : aux n' ns where n' = p+n
```

We can in fact prove:

Theorem 2

pitToInt and intToPit are *inverses* in the following sense: for any chord ch1 in pitch normal form, and ch2 in interval normal form, each of length at least two:

intToPit (pitToInt ch1) = ch1
pitToInt (intToPit ch2) = ch2

Another operation we may wish to perform is a test for *equality* on chords, which can be done at many levels: based only on chord quality, taking inversion into account, absolute equality, etc. Since the above normal forms guarantee a unique representation, equality of chords with respect to chord quality and inversion is simple: it is just the standard (overloaded) equality operator on lists. On the other hand, to measure equality based on chord quality alone, we need to account for the notion of an *inversion*.

Using the pitch representation, the inversion of a chord can be defined as follows:

> pitInvert (p1:p2:ps) = 0 : map (subtract p2) ps ++ [12-p2]

Although we could also directly define a function to invert a chord given in interval representation, we will simply define it in terms of functions already defined:

> intInvert = pitToInt . pitInvert . intToPit

We can now determine whether a chord in normal form has the same quality (but possibly different inversion) as another chord in normal form, as follows: simply test whether one chord is equal either to the other chord or to one of its inversions. Since there is only a finite number of inversions, this is well defined. In Haskell:

```
> samePitChord ch1 ch2 =
> let invs = take (length ch1) (iterate pitInvert ch1)
> in or (map (==ch2) invs)
>
> sameIntChord ch1 ch2 =
> let invs = take (length ch1) (iterate intInvert ch1)
> in or (map (==ch2) invs)
```

For example, samePitChord [0,4,7] [0,5,9] returns True (since [0,5,9] is the pitch normal form for the second inversion of [0,4,7]).

6 Haskore in practice

The version of Haskore presented in this paper has been simplified for pedagogical purposes. Indeed, since Haskore is not a new language, but rather is simply a collection of datatypes and functions written in Haskell, there has been a tendency for it to evolve as we have gained experience using it. This is both a blessing and a curse. It is a blessing because we (and our users) are never constrained by past design decisions, and can easily adapt the system to meet current needs. It is a curse because compositions written in previous versions of Haskore will not always run in newer ones! Nevertheless, the system seems to be stabilizing fairly rapidly, and in this section we briefly describe some specific changes and extensions that have become part of the new design. These changes are primarily at the level of the Music datatype and its associated interpretation via perform; the various translators to midi, Csound, etc. remain unaltered.

The uncomfortable treatment of a 'line' as something special led us at one point to also include a constructor for chords, as suggested in Section 5, thus providing two base cases for the Music datatype. However, further reflection convinced us that making *either* of them special was wrong. Instead, why not make the note and rest primitive music objects, and use the constructors (:+:) and (:=:) to build lines and chords? The resulting datatype:

data Music = Note Pitch Dur	base case
Rest Dur	base case
Music :+: Music	play in sequence
Music :=: Music	play in parallel

is more streamlined, and allows us to write simple definitions such as:

```
line,chord :: [Music] -> Music
line = foldr (:+:) (Rest 0)
chord = foldr (:=:) (Rest 0)
```

when we wish to work with the sometimes-more-convenient list representation of notes.

The Music datatype has also been extended with annotations to allow more expressiveness over both notes and larger phrases:

where the attributes are defined by:

| Turn | TrilledTurn | ShortTrill | Arpeggio

Note that many of the above annotations are borrowed from traditional common practice notation, but nevertheless may be useful to the composer. However, they immediately pose more difficult issues with respect to interpretation than those we have encountered so far, and it is no longer clear whether a notion of *literal* performance is valid anymore. The use of traditional terms conjures the image of human performance, further complicating the situation. In general, articulations are subjectively interpreted by humans, and are usually not played the same every time even by the same musician. A legato phrase can be expressed using our notion of musical events by overlapping slightly the beginning of a note with the end of the preceding note, but how *much* overlap should be used, and should it vary with context? A composer of computer music may in fact wish to specify these details, thus some of the constructors listed above are provided with numeric arguments to specify the degree to which the articulation is to be expressed.

We also note that the interpretation of many annotations is *instrument* dependent; for example, a legato phrase will be interpreted quite differently when using a piano versus, say, a violin. We have dealt with this problem by treating instruments as a pair of *functions*:

which are used to interpret individual notes and phrases. The relevant lines in the revised definition of perform look something like:

This 'object oriented' approach to instrument definition should permit us to prove properties about the interpretation of note and phrase attributes for specific instruments, although we have not attempted to do so. (The Event datatype, by the way, has also been extended to express aspects of dynamics, timbre, etc. that arise from interpretation of the extended Music datatype described earlier.)

To aid in the construction of new instruments, we have also defined *default* instruments giving default interpretations to such things as legato and staccato, and from which more complex instruments may be derived. Several such defaults have been defined to capture certain *classes* of instruments such as string, woodwind, and percussion, since members of these classes tend to be constrained by the same physical features.

7 Related and future research

Many proposals have been put forth for programming languages targeted for computer music composition (Dannenberg, 1989; Schottstaedt, 1983; Collinge, 1984; Anderson and Kuivila, 1992; Dannenberg et al., 1992; Haus and Samett, 1992; Cointe and Rodet, 1984; Orlarey et al., 1994), so many in fact that it would be difficult to describe them all here. None of them (perhaps surprisingly) are based on a pure functional language, with one exception: the recent work done by Orlarev et al. (1994) at GRAME, which uses a pure lambda calculus approach to music description, and bears a strong resemblance to our effort (but unfortunately has not been implemented). There are some other related approaches based on variants of Lisp, most notably Dannenberg's Fugue language (Dannenberg et al., 1992), in which operators similar to ours can be found but where the emphasis is more on instrument synthesis rather than note-oriented composition. Fugue also highlights the utility of lazy evaluation in certain contexts, but extra effort is needed to make this work in Lisp, whereas in a non-strict language such as Haskell it essentially comes 'for free'. Other efforts based on Lisp utilize Lisp primarily as a convenient vehicle for 'embedded language design', and the applicative nature of Lisp is not exploited well (for example, in Common Music the user will find a large number of macros which are difficult if not impossible to use in a functional style).

We are not aware of any computer music language that has been shown to exhibit the kinds of algebraic properties that we have demonstrated for Haskore. Indeed, none of the languages that we have investigated make a useful distinction between music and performance, a property that we find especially attractive about the Haskore design. On the other hand, Balaban describes an abstract notion (apparently not yet a programming language) of 'music structure', and provides various operators that look similar to ours (Balaban, 1992). In addition, she describes an operation called *flatten* that resembles our literal interpretation perform. It would be interesting to translate her ideas into Haskell; the match would likely be good.

Perhaps surprisingly, the work that we find most closely related to ours is not about music at all: it is Henderson's *functional geometry*, a functional language approach to generating computer graphics (Henderson, 1982). There we find a structure that is in spirit very similar to ours: most importantly, a clear distinction between object *description* and *interpretation* (which in this paper we have been calling musical objects and their performance). A similar structure can be found in Arya's *functional animation* work (Arya, 1994).

There are many interesting avenues to pursue with this research. On the theoretical side, we need a deeper investigation of the algebraic structure of music, and would like to express certain modern theories of music in Haskore. The possibility of expressing other scale types instead of the thus far unstated assumption of standard equal temperament is another area of investigation. On the practical side, the potential of a graphical interface to Haskore is appealing. We are also interested in extending the methodology to sound synthesis. Our primary goal currently, however, is to continue using Haskore as a vehicle for interesting algorithmic composition (for example, see Hudak and Berger, 1992).

A Proof of Axiom 10

We first state a simple lemma (proof omitted):

dur (Line (Note p d : ns)) $\equiv d + dur$ (Line ns) dur (Line (Rest d : ns)) $\equiv d + dur$ (Line ns)

With this lemma, the proof of Axiom 4 is as follows:

```
pf x@(s,_,_,t) (Line 11 :+: Line 12)
= pf x (Line 11) ++ pf (s+dur(Line 11),_,_,t) (Line 12)
```

We proceed by induction on 11. The basis is when 11 = []:

```
= pf x (Line []) ++ pf (s+dur(Line []),_,_,t) (Line 12)
= play x [] ++ pf (s+dur(Line []),_,_,t) (Line 12)
= [] ++ pf (s+dur(Line []),_,_,t) (Line 12)
= pf (s+dur(Line []),_,_,t) (Line 12)
= pf (s,_,_,t) (Line 12)
= pf x (Line ([] ++ 12))
```

Thus proving the basis case. For the induction step, we have 11 = n:ns:

```
= pf x (Line (n:ns)) ++ pf (s+(dur (Line (n:ns)))*60/t,_,_,t) (Line 12)
= play x (n:ns) ++ pf (s+(dur (Line (n:ns)))*60/t,_,_,t) (Line 12)
```

At this point there are two possibilities for n. First, it could be a note; i.e. n = Note p d:

```
= play x (Note p d : ns) ++ pf (s+(dur(Line(Note p d : ns)))*60/t,_,_,t)
                                                                 (Line 12)
= play x (Note p d : ns) ++ pf (s+d'+(dur(Line ns))*60/t,_,_,t) (Line 12)
  where d' = d*60/t
= ((s,_,_,d') : play (s+d',_,_,_) ns) ++
                pf (s+d'+(dur(Line ns))*60/t,_,_,t) (Line 12)
= ((s,_,_,d') : pf (s+d',_,_,) (Line ns)) ++
                pf (s+d'+(dur(Line ns))*60/t,_,_,t) (Line 12)
= (s,_,_,d') : (pf (s+d',_,_,_) (Line ns) ++
                pf (s+d'+(dur(Line ns))*60/t,_,_,t) (Line 12))
= (s,_,_,d') : pf (s+d',_,_,) (Line ns :+: Line 12)
= (s,_,_,d') : pf (s+d',_,_,_) (Line (ns++12)) -- induction hypothesis
= (s,_,_,d') : play (s+d',_,_,_) (ns++12)
= play (s_{1}, ..., ...) (Note p d : (ns++12))
= play (s,_,_) (11++12)
= pf (s,_,_,) (Line (11++12)
```

Thus completing the proof for the induction step when n is a note. The proof for the case when n = Rest d is almost identical to the above, and is thus omitted.

References

Anderson, D. P. and Kuivila, R. (1992) Formula: A programming language for expressive computer music. In D. Baggi, editor, *Computer Generated Music*. IEEE Computer Society Press.

Arya, K. (1994) A functional animation starter-kit. J. Functional Programming 4(1):1-18.

- Balaban, M. (1992) Music structures: Interleaving the temporal and hierarchical aspects of music. In M. Balaban, K. Ebcioglu and O. Laske, editors, Understanding Music With AI, pp. 110–139. AAAI Press.
- Collinge, D. (1984) Moxie: A languge for computer music performance. Proc. Int. Computer Music Conference, pp. 217–220. Computer Music Association.
- Cointe, P. and Rodet, X. (1984) Formes: an object and time oriented system for music composition and synthesis. Proc. ACM Symposium on Lisp and Functional Programming, pp. 85-95. ACM.
- Dannenberg, R. B. (1989) The Canon score language. Computer Music J., 13(1):47-56.
- Dannenberg, R. B., Fraley, C. L. and Velikonja, P. (1992) A functional language for sound synthesis with behavioral abstraction and lazy evaluation. In D. Baggi, editor, *Computer Generated Music*. IEEE Computer Society Press.
- Forte, A. (1973) The Structure of Atonal Music. Yale University Press.
- Hudak, P. and Berger, J. (1995) A model of performance, interaction, and improvisation. Proc. Int. Computer Music Conference. International Computer Music Association.
- Henderson, P. (1982) Functional geometry. Proc. ACM Symposium on Lisp and Functional Programmming. ACM.
- Hudak, P. and Fasel, J. (1992) A gentle introduction to Haskell. ACM SIGPLAN Notices 27(5) May.
- Hindemith, P. (1949) Elementary Training for Musicians. 2nd ed. Associated Music Publishers.
- Hudak, P., Peyton Jones, S. and Wadler, P. (editors) (1992) Report on the Programming Language Haskell, A Non-strict Purely Functional Language (Version 1.2). ACM SIGPLAN Notices 27(5) May.
- Haus, G. and Sametti, A. (1992) Scoresynth: A system for the synthesis of music scores based on petri nets and a music algebra. In D. Baggi, editor, *Computer Generated Music*. IEEE Computer Society Press.
- Midi 1.0 detailed specification: Document version 4.1.1, February 1990.
- Jaffe, D. and Boynton, L. (1991) An overview of the sound and music kits for the NeXT computer. In S. T. Pope, editor, *The Well-Tempered Object*, pp. 107-118. MIT Press.
- Orlarey, O., Fober, D., Letz, S. and Bilton, M. (1994) Lambda calculus and music calculi. Proc. Int. Computer Music Conference. International Computer Music Association.
- Schottstaedt, B. (1983) Pla: A composer's idea of a language. Computer Music J., 7(1):11-20.
- Vercoe, B. (1986) Csound: A manual for the audio processing system and supporting programs. Technical report, MIT Media Lab.