

Bilingualism: Language and Cognition

cambridge.org/bil

Research Article 🐽



Cite this article: Anjomshoae, F., Wiebe, S.A., & Nicoladis, E. (2024). Executive function's structure in monolingual and bilingual adults using confirmatory factor analysis. Bilingualism: Language and Cognition, 1-11. https://doi.org/10.1017/S136672892400021X

Received: 27 November 2022 Revised: 2 January 2024 Accepted: 3 February 2024

bilingualism; executive functions; bilingual advantage; language switching; working memory; cognitive flexibility

Corresponding author:

Farzaneh Anjomshoae; Email: anjomsho@ualberta.ca

© The Author(s), 2024. Published by Cambridge University Press. This is an Open Access article, distributed under the terms of the Creative Commons Attribution licence (http://creativecommons.org/licenses/by/4.0/), which permits unrestricted re-use, distribution and reproduction, provided the original article is properly cited.



Executive function's structure in monolingual and bilingual adults using confirmatory factor analysis

Farzaneh Anjomshoae¹ (b), Sandra A. Wiebe¹ and Elena Nicoladis² (b)

¹Department of Psychology, University of Alberta, Edmonton, AB, Canada and ²Department of Psychology, University of British Columbia, Kelowna, BC, Canada

Abstract

In processing their two languages, bilinguals have to selectively attend to the target language and reduce interference from the non-target language. This experience may have specific cognitive consequences on Executive Functions (EF) through bilingual language processing. Some studies found cognitive consequences in executive functioning skills. However, other studies did not replicate these findings or found a bilingual disadvantage. The aim of this study was to test for the cognitive consequences of bilingualism in EF among a large number of young adults using a latent variable approach, to rule out non-EF task differences as an explanation for inconsistency across studies. Also, we were interested in testing the EF structure using the Confirmatory Factor Analysis (CFA) approach. The results did not support a cognitive consequence of bilingualism and also the EF structure was the same for both groups. We discuss other possible variables that might contribute to the mixed results across studies.

Introduction

The number of individuals who speak more than one language has been increasing in the world (Ansaldo et al., 2015). Being bilingual has inherent effects on various aspects of an individual's life. Some studies have shown bilingualism affects cognitive abilities in positive ways (Bialystok et al., 2004). Over time, however, the literature has shown a considerable disagreement about how bilingualism affects cognitive functioning. In this study, we used a novel approach to the field of bilingualism, a latent variable approach, to test for the cognitive consequences of bilingual language experience. Confirmatory Factor Analysis (CFA) stands out as a valuable method for separating genuine Executive Functions (EF) effects from non-executive demands. We explain in more detail below why this approach is appropriate to address the question of a possible relationship between bilingualism and executive functioning. This study uses the CFA approach to explore the structure of EF in bilinguals and monolinguals, as well as to examine the potential consequences of bilingualism on EF among young adults. By using this lens, we can gain a better understanding of the complex relationship between bilingualism and EFs. A cognitive consequence of being bilingual would result from experiences using two languages. In processing their two languages, bilinguals have to selectively attend to the target language and context and reduce interference from the non-target language. Bilinguals gain a lot of practice using executive functioning to reduce the interference of the non-target language, thereby potentially leading to an advantage over monolinguals (Antón et al., 2016; Bialystok, 2011; Bialystok et al., 2005; Pelham & Abrams, 2014; Poulin-Dubois et al., 2011). Executive functions (EFs), also known as executive control or cognitive control, refer to a set of top-down cognitive abilities that are required to control individuals' thoughts, actions and underlie goal-directed behavior (Diamond, 2013; Miyake et al., 2000). As a result, they are essential to the coordination and regulation of cognition, emotion, and behavior; and, as a result, are critical to each individual's functioning (Strauss et al., 2006). EFs play an important role in mental and physical health, social and psychological development (Diamond, 2013).

Cognitive consequences of bilingualism

The literature offers a variety of perspectives on bilingualism's relationship with EF. Many studies have found that bilinguals performed better on tasks tapping EF (Bialystok et al., 2008; Brito et al., 2016; Grundy & Timmer, 2017; Hernández et al., 2010; Morales et al., 2013). However, other studies have not found these cognitive consequences of bilingual



This article has earned badges for transparent research practices: Open Data. For details see the Data Availability Statement

language experience (Antón et al., 2016; Blumenfeld & Marian, 2014; Desjardins et al., 2020; Filippi et al., 2020; Hilchey & Klein, 2011; Kousaie et al., 2014; Lee Salvatierra & Rosselli, 2011; Massa et al., 2020; Mor et al., 2014; Morrison & Taler, 2020; Morton & Harper, 2007; Papageorgiou et al., 2019). Further, a series of large-scale studies (e.g., Dick et al., 2019; Nichols et al., 2020) and exhaustive meta-analyses (like those by Anderson et al., 2020; Donnelly et al., 2019; Gunnerud et al., 2020; Lehtonen et al., 2018; Lowe et al., 2021) have found minimal or null effects of bilingualism on cognitive functioning. Moreover, a few studies have shown a bilingual disadvantage (e.g., Folke et al., 2016; Gonzalez, 2017; Kousaie & Phillips, 2012; Samuel et al., 2018). Paap et al. (2018), for instance, did a meta- analysis study of 99 studies reporting Reaction Times (RT) for 177 language-group comparisons. The results showed that out of 174 comparisons, reporting a statistical test to compare the interference effects between monolinguals and bilinguals, only 26 (14.7%) comparisons showed that bilinguals outperform monolingual counterparts; interestingly, all of those comparisons were from the studies with small sample sizes. 144 (81.4%) of the comparisons yielded null results and 4 (2.3%) showed a bilingual disadvantage. Additionally, van den Noort et al. (2019) reviewed the results of 46 studies comparing bilingual and monolingual children and adults, on tasks tapping executive functioning. They found that 54.3% of the selected studies supported a positive effect of bilingualism on EFs, 28.3% showed mixed results, and 17.4% showed a bilingual disadvantage. They reported that the positive consequences of bilingualism on cognitive abilities were more evident in the earlier studies in the period between 2004 and 2012, while studies showing null results and bilingual disadvantage were conducted more recently from 2013 until late 2018. One key explanation is the improved methodology, including the use of larger samples and different experimental tasks, which has been used more in recent studies than earlier ones.

Challenges in EF measurement

A significant part of the variance in results between studies is due to the inherent challenges of researching EF. At least part of the reason for such variable results across studies is that EF conceptualization has been hindered by two major issues: the structure of EF and the composition of the tasks that are used to measure EF (Baggetta & Alexander, 2016; Barkley, 2012; Morse, 2022; Stålnacke et al., 2019). First and foremost, the question remains as to whether EF is a unitary construct or a heterogeneous set of dissociable processes (Garon et al., 2008; Jurado & Rosselli, 2007). The most common method of addressing this issue has been to create comprehensive neuropsychological test batteries and use principal components analysis (PCA) or exploratory factor analysis (EFA) to determine whether manifest variables can be reduced to a smaller number of underlying factors. In the studies using these approaches, the factorial solutions differed in terms of the number, composition, and interpretation of the extracted factors, thus limiting the conclusions that could be drawn regarding the nature of EF. It is possible that these inconsistencies are caused by the use of different test batteries and by the age range of participants (van der Sluis et al., 2007).

EF is a term that was introduced formally in the 1970s, but discussions have been ongoing since the 1840s (Goldstein et al., 2014). In 1973, Pribram introduced the term "executive" in the context of prefrontal cortex functions (Pribram, 1973). Early definitions (e.g., Lezak, 1983; Welsh & Pennington, 1988), and nearly

all definitions that followed (Baggetta & Alexander, 2016; Barkley, 2012; Jurado & Rosselli, 2007), defined EF as a multidimensional construct. With the growth of the conceptual understanding of EF, researchers began to delineate its functional attributes and underlying mechanisms in depth. Broadbent's (1958) filter model theorized a buffer for conscious awareness, selecting relevant information while filtering out the irrelevant (Broadbent, 1958). Posner and Snyder (2004) expanded on this with a cognitive control model, while Baddeley et al. (1996) described the executive as a unified system guiding multiple functions. Baddeley and Hitch (1994) proposed that a 'central executive' was responsible for managing lower-level cognitive processes in the context of working memory, whereas others applied the concept to a system in which attention is controlled consciously (i.e., the Supervisory Attentional System [SAS]; Norman & Shallice, 1986). According to the SAS model, attention is processed in two main ways: automatic processes, which are unconscious and respond to familiar stimuli, and controlled processes, which require conscious effort for unique situations. Barkley (2012) framed EF as self-regulation, underlying components like working memory and emotion management (Barkley, 2012). Over the years, research has robustly examined correlations between tests of executive functions using a factor analytic approach (Royall et al., 2002). Miyake et al. (2000) put forth one of the most prominent models of EF, suggesting interconnected yet separate components: inhibition (the process of managing attention purposely), switching (switching between different concepts concurrently), and working memory (keeping and processing information in mind for a short time). In their study, they administered nine EF tasks, three for each component, using a combination of confirmatory and exploratory factor analysis to test the individual components and to assess how those components are connected and loaded onto a common factor. They used a Stroop task, an Antisaccade task, and a Stop-signal task to measure inhibition, a Keep-track task, a Letter memory task, and a Tone-monitoring task to assess working memory and a Plus-minus task, the Number-letter task, and the Local-global task to measure shifting ability. The results confirmed the threefactor model. This model allows an understanding of EFs at a behavioral level (rather than a neural level).

A second major difficulty in studying EF is the task impurity problem – that is, tasks designed to measure it often involve more than one type of executive processing (Hughes & Graham, 2002), and they also might contain a variety of non-executive processes (e.g., perceptual processing) that may contribute to an individual's performance (Miyake et al., 2000). Because latent variable approaches parse task variance into latent (shared) and residual (task-specific) variance, these types of studies are well suited to dealing with the task impurity problem, which may have contributed to inconsistencies being observed.

Confirmatory factor analysis

In order to address the measurement issues associated with EF, confirmatory factor analysis (CFA) is a useful methodological approach. A CFA analyzes correlations between unmeasured latent variables that are composed of two or more observed manifest variables. A CFA is a method that evaluates the fit of a theory-driven factor model to the data, as opposed to PCA or EFA, which are data-driven methods (Wiebe et al., 2007). In this manner, one can compare competing theory-driven factor models on the basis of how well they fit the data. As opposed to PCA, where the new

component variables are functions of the manifest variables, EFA and CFA use manifest variables that are functions of latent factors. Therefore, both EFA and CFA are capable of establishing reliable associations between latent factors and manifest variables by identifying and isolating unique sources of variance in the manifest variables (Bryant & Yarnold, 1995). Contrary to PCA and EFA, where each manifest variable loads on every latent factor in the analysis, CFA allows for the specification of the loadings for each latent factor in order to better satisfy a priori hypotheses. As a result, CFA provides a powerful approach for evaluating different hypotheses regarding the structure of EF. Furthermore, CFA solves the task impurity issue by extracting only the common variance shared by different EF tasks that are required to measure the same latent factor; so this results in a purer measure of the EF construct (Miyake et al., 2000).

Recently, CFA has been increasingly employed in executive function measurement. While Miyake et al. (2000) initially suggested a three-factor model, subsequent CFAs have generated varied models across lifespan, ranging from one-dimensional structures to nested-factor models (i.e., bifactor without inhibition). According to a recent systematic review (Karr et al., 2018), for adults, there were roughly three types of models: a two-factor model (33.33%; Klauer et al., 2010; McVay & Kane, 2012; Was, 2008); a three-factor model (22.22%; Klauer et al., 2010; Miyake et al., 2000); and a nested factor model (22.22%; Fleming et al., 2016; Ito et al., 2015). One study favored a four-factor model (11.11%; Chuderski et al., 2012) and another showed a five-factor model (11.11%; Fournier-Vicente et al., 2008). Among older adults, the majority supported a two-factor model (62.5%; Bettcher et al., 2016; de Frias et al., 2009; Frazier et al., 2015; Hedden & Yoon, 2006; Hull et al., 2008), whereas a smaller but substantial percentage supported a three-factor model (37.5%; Adrover-Roig et al., 2012; de Frias et al., 2009; Vaughan & Giovanello, 2010). For example, Klauer et al. (2010) found that inhibition and updating could not be separated, whereas a few studies (Hull et al., 2008; van der Sluis et al., 2007) have failed to find an inhibition factor, primarily due to the inability to determine a latent variable of the inhibition tasks in these studies.

Cognitive consequences of bilingualism across the lifespan

Several studies have examined the cognitive consequences of bilingual language experiences across different age groups. Particularly noteworthy is that bilingualism has affected EFs in children and older adults, wherein bilingual individuals appear to exhibit enhanced cognitive skills compared to their monolingual counterparts. Age is a significant factor in cognitive development and might provide a plausible explanation for varying outcomes across studies.

Although recent studies have found mixed results, many have found a connection between bilingualism and EFs among children (e.g., Barac & Bialystok, 2012; Barac et al., 2016; Park et al., 2018; Yang & Yang, 2016; Yurtsever et al., 2023). In young adults, particularly when EF is at its peak, the cognitive consequences of bilingual language experience are often not apparent, as demonstrated in Bialystok's foundational study (Bialystok et al., 2008). Skill-learning theory posits a framework where repetitive practice turns processes into routine, driven more by automatic processes and less by the general executive system (Taatgen, 2013). This distinction between automaticity and executive control is fluid, with even well-practiced tasks potentially requiring conscious oversight or the engagement of EFs

like inhibition, especially when confronted with unexpected challenges. As per this theory, when a task is new, it heavily engages broad, effortful top-down control processes. However, as familiarity with the task grows, there's a reduced dependence on these general executive resources, as task-specific skills take over (Lehtonen et al., 2023). In contrast, older adults present another aspect of bilingualism. As cognitive decline becomes more evident with age (e.g., Deng et al., 2023), older bilingual adults have found results in favor of delaying the onset of dementia and other age-related cognitive impairments (e.g., Kousaie et al., 2014). Thus, future research should examine how cognitive consequences of bilingual language experiences change over time, considering a wide age range, where bilingualism has more prominent effects on EF in future studies.

Although all the constructs in the Miyake's model of EF have been extensively studied in the literature on bilingualism; to our knowledge, the current study is the first one that used confirmatory factor analysis and tested for the EF model among bilinguals. Due to this context, our research aims to explore uncharted territories of bilingual EF structures. Therefore, the present study has two goals: first, to assess the EF structure among adults using different EF tasks, and second, to compare the best-fitting EF model between monolinguals and bilinguals.

Methods

Participants

Participants of this study were 320 students at the University of Alberta. All participants (214 females, 106 males, Mage = 19.52, SD = 2.57, range = 18-38 years) were recruited from the Psychology Research Participation Pool. They were all undergraduate students and received one course credit for their participation and completion of this study. This study was conducted in an English-majority language part of Canada. The participants were required to be either English-speaking monolinguals or bilinguals who speak a first language other than English and English as their second language in order to participate. They classified themselves into monolingual or bilingual groups by answering the following questions, "Do you consider yourself monolingual or bilingual?" and "What is your second language?". The monolingual group consisted of 162 participants (105 female, Mage = 19.81, SD = 3.21) and the bilingual group consisted of 158(106 female, Mage = 20.58, SD = 3.77). Bilinguals rated their second language (English) proficiency on a Likert scale from 0 (beginner) to 7 (typical native speaker), a measure adopted from Paap and Greenberg (2013). Self-ratings of language proficiency have been used widely in bilingualism studies and different studies have shown that self-reported studies are highly associated with standardized measures of language proficiency (e.g., Marian et al., 2007; Sörman et al., 2019).

Executive Control tasks

Six computerized tasks were chosen for the present study. All of the tasks have good validity and reliability; and previous studies using these tasks showed a bilingual advantage. For each task the stimuli were presented on the center of the screen in 36-point font. More detail about the stimuli is provided in each task description. Psytoolkit and Qualtrics websites were used to manage experiments. Both Psytoolkit and Qualtrics websites are freely online programs in which researchers can build surveys and create modified versions of cognitive tests. There are some studies about Psytoolkit's timing reliability. A recent study showed that PsyToolkit is valid and reliable for administering both general and psycholinguistic experiments using response choice and response time (Kim et al., 2019). They found Psytoolkit's timing is on par with one of the most lab-based software packages, E-Prime. Psytoolkit uses standard JavaScript technology; which is the same in all browser-based RT measurements. Qualtrics website was used to conduct digit span tasks to measure verbal working memory.

Inhibitory control

We used a modified version of the classic Stroop color-naming task (1935) to measure inhibition. This computerized task has two levels of trials, congruent and incongruent, with four colors red, yellow, green, and blue. In the congruent trials, a color word is written in the same color, e.g., the word "RED" printed in red but in the incongruent condition, a color word is written in another color, e.g., the word "RED" printed in yellow. The words were presented in a 36-point Chicago font and the letters were lower case. There were 8 practice trials and the participants received feedback on their performance. Following that there were 48 trials (with no feedback) that started with a centered white cross symbol on a black background. Four keys on the keyboard were labeled and assigned for each color and participants were asked to perform the task based on the font's color (i.e., "r" for red, "y" for yellow, "g" for green and "b" for blue). Each trial started with a centered white fixation cross displayed on a black background for 1000 ms, and the stimulus stayed on the screen until they responded or for 5000 ms. The dependent variable that we considered for this study was the RT for incongruent condition.

We also used a computerized version of the Flanker task (Eriksen and Eriksen, 1974). In the Flanker test a row of five horizontally arranged stimuli (Letters) displayed on the center of the screen. The test used in the present study has only two conditions: congruent and incongruent. This task involves 32 trials of each condition and the number of correct responses and reaction time were recorded. Participants were asked to press the assigned key on the left (A) or right (L) of the keyboard based on the target stimuli which is flanked by other stimuli. For instance, the target letters X and V may require left and right responses, respectively. In congruent trials, the flanked stimuli match the target stimuli (e.g., XX X XX), versus incongruent trials (e.g., VV X VV). Each trial was displayed by a fixation cross of 300 ms in the middle of the screen. The considered dependent variable was the RT for incongruent condition.

Shifting

For measuring shifting ability, the Letter-Number task was used (Rogers & Monsell, 1995). In this task participants saw a mixture of one digit (even or odd) and one letter (vowel vs. consonant). The targets of this task included five consonants (f, k, s, n, p), five vowels (a, e, i, o,u), five odd (1, 3, 5, 7, 9) and five even digits (2, 4, 6, 8, 0), which were printed in 36- point Chicago font. Each letter was randomly combined by a digit. Trials started first by a centered fixation cross shown on screen for 1000 ms, then the task cue (the word LETTER or NUMBER) was shown for 200 ms. After that a combination of letter-number was shown on the screen for a maximum of 5000 ms. The test started with two single blocks consisting of 80 trials. The word NUMBER or LETTER displayed on the screen as a task cue. In the number task, participants were asked to respond by pressing O on the

keyboard when the digit is odd and P is for the even digits. As for the letter task, O was for consonant and P was for vowel letter. In the mixed block of 40 trials that half of them were switch trials, where the current trial was different from the previous one (e.g., NUMBER-LETTER) and half of them were no switching trials, in that the current trial was the same as the previous trial (e.g., NUMBER-NUMBER). There were 4 practice trials before each single block and 8 practice trials before the mixed block. The variable of interest in this task was RT for the switching trials.

In addition, the modified version of the Color-Shape Switching task was used to measure switching (Prior & MacWhinney, 2010). This task consists of three dimensions: pure blocks of color and shape, as well as mixed blocks. In each trial a target appeared on the screen that was either circles or triangles, or blue or yellow. For the color trials, participants were asked to respond with two fingers (index and middle) of one hand by pressing the assigned bottoms on the keyboard. They were asked to press N if the target was blue and B if the target was yellow. Likewise, in the shape blocks, they were asked to press the designed keys with the index and middle finger of the other hand and decide if the target was triangle or circle. For the single blocks, all trials presented either shape or color but for the mixed block, trials could change and presented both types of the color or shape. Each trial began with a fixation cross for 350 ms. Following that, the screen turned blank for 150 ms and then the block cue showed on the screen for 250 ms; next the target appeared and remained on the screen until the participants responded or for the maximum time of 5000 ms. Participants started with a single block of 8 practice and 16 experimental trials followed by 38 trials in the mixed block. The screen turned blank between each block of the test for 250 ms. Each trial in a mixed block was either a repeat (same dimension as the previous trial) or a switch (different from the previous trial) that is, 50% of trials were switch (shape-color or color-shape trials) and 50% non-switch trials (shape-shape or color-color). The variable of interest was the RT for switching trials.

Working memory

The Digit Span task was used to measure verbal working memory (i.e., linguistic working memory). We used the Qualtrics website and a native speaker researcher read a list of digits and then participants needed to recall the digits and type the sequence out. One practice trial was included in the test to make sure that participants were ready to start the test and the sound and their speaker worked well. The first phase started with two digits and the list of digits increased in length with each phase and reached nine digits by the end of the test. For the backward version the first phase included two digits and reached six digits. The same sequence of digits was represented to all participants. There was no feedback for this task and they had to complete both forward and backward versions of the test from two digits to nine or six digits. Participants gained one point for each trial if they recalled the sequence of digits completely correctly; they scored 0 if they recalled at least one digit of the list incorrectly. The highest possible score for forward digit span was 8 and for backward version was 5. The variable of interest was accuracy in this task.

The Corsi block task was also used to assess visual working memory (i.e., non-linguistic working memory). A string of the blocks was highlighted on the screen and participants were asked to recall the sequence of the blocks and press the sequence in the same or reverse order. Each phase consisted of 2 different trials for the same sequence length. In order to move onto the next phase participants needed to do both trials totally correct.

The highest possible score was 12. For the backward Corsi block task in which participants needed to recall the sequence in the reverse order, the highest possible score was 9.

Procedure

All steps of the data collection were done remotely. All of the participants used their own computers to perform the tasks. They completed all tasks in a single experimental session taking approximately 45 minutes. In the consent form, participants were asked to do the experiment through a Google Chrome browser and make sure their computer speakers work well. They also were informed that they would be needing the keyboard. Task instructions were printed in white and Arial 18 on a black screen. Participants completed a demographic questionnaire and then they performed Flanker, Color-Shape, Stroop, Letter-Number, forward and backward Corsi-block, and forward and backward Digit Span tasks, respectively. The tasks were all presented in the same order to equate it across participants.

Statistical methods

Confirmatory factor analyses were conducted using lavaan package (0.6–12) by R version 4.2.1 (R Development Core Team, 2005). Initially, based on the previous research some models were determined, followed by selecting the model that provided the best fit based on the fit statistics. The chi-square (χ 2) test indicates the fit of a model; if the p value is nonsignificant, it shows that the model fits the data well. A set of cutoff criteria is used to determine how RMSEA and CFI should be applied. An RMSEA value of .05 and .08 signifies a reasonable fit between the model and data, according to previous research (Browne & Cudeck, 1993). As a measure of comparative improvement in fit, the CFI (Bentler, 1990) compares the baseline model to the postulated model. Earlier studies proposed that, for the CFI, the thresholds for acceptable fit is >.90 (Bentler & Bonett, 1980) and >.95 (Hu & Bentler, 1999; Kline, 2011).

An examination of the measurement properties of a factor or factors across groups is known as factor invariance testing. Widaman and Reiss (1997) proposed four main steps for testing measurement invariance: configural which serves as a prerequisite for the other tests and refers to the presence of the same number of factors in each group, as well as the same pattern of fixed and

free parameters, weak factorial (also known as metric) which tests for the equal loadings of the tasks across groups, strong factorial (also known as scalar) testing for the equal intercept for groups,). If there is evidence for strong factorial invariance, it is possible to compare latent factor means across groups.

Results

Mean scores and standard deviations for performance on each EF task for the total sample in addition to monolinguals and bilinguals are summarized in Table 1.

According to the t-tests, monolinguals were faster than bilinguals in both inhibition, t(306) = -3.20, p = 001, t(316) = -4.42, p < .001 for the RT in flanker and Stroop's incongruent conditions, respectively. Monolinguals also performed the switch trials in shifting tasks faster than bilinguals, t(315) = -1.99, p = .04 and t(291) = -1.34, p = .05 for Color-Shape and Letter-Number tasks, respectively. There was no significant difference between groups regarding the Verbal Working Memory measuring with FDS t(312) = -1.18, p = .23 and BDS t(317) = -.88, p = .37. Likewise, monolinguals and bilinguals performed FCB and BCB tasks statistically equivalently, t(302) = .69, p = .49 and t(310) = 1.97, p = .05).

Correlations between tasks for each group are presented in Table 2. As can be seen, both inhibition tasks are highly correlated to each other and both shifting tasks for both groups. However, there is no significant correlation between WM and other EF tasks

Next, confirmatory factor analysis was used to select the best-fitting model. The model parameters and fit statistics are presented in Table 3 and Table 4 presents the model fit comparisons. In general, two models (Model 4 which is the two-factor model with shifting and inhibition plus WM and Model 5 showing a three-factor model with shifting, inhibition and WM) properly fit the data. The two-factor model was preferred for reasons of parsimony; notably, the correlation between shifting and inhibition in the three-factor model was .83.

Following selecting the best-fitting model, we tested factorial invariance across monolingual and bilingual groups. Tests of invariance are provided in Table 5. Unfortunately, the 2-factor model did not converge when testing configural invariance, so the 3-factor model was tested instead (illustrated in Figure 1, Model 5). There was evidence for metric invariance. This

 Table 1. Descriptive statistics for Executive Function Task performance

	Total Range			Monolinguals			Bilingual			Group differences	
Tasks			М	SD	М	SD	М	SD	t	Р	
Flanker (msec)	384.84	1270.83	726.70	129.12	703.89	120.65	750.10	134.64	-3.20	.001	
Stroop (msec)	442.83	1561.95	1023.85	185.85	979.56	176.84	1069.11	185.00	-4.42	.001	
Color-Shape(msec)	390.66	1852.66	787.35	201.55	764.22	211.48	808.87	187.78	-1.99	.04	
Letter-Number (msec)	673.75	5000.00	1351.67	385.01	1326.01	441.79	1383.67	315.96	-1.34	.05	
FDS	1	8	5.13	1.43	5.04	1.36	5.22	1.51	-1.18	.23	
BDS	0	5	3.89	1.11	3.85	1.09	3.95	1.13	88	.37	
FCB	0	8	4.54	1.82	4.61	1.63	4.47	1.99	.69	.49	
BCB	0	8	4.32	1.38	4.49	1.29	4.18	1.46	1.97	.05	

Note. For Flanker and Stroop tasks, incongruent RT, for Color-Shape and Letter-Number, RT for switching conditions and for WM tasks, the accuracy (correct answers) were measured.

Table 2. Correlations Between Executive Function Tasks across groups

Task	1	2	3	4	5	6	7	8
1. Finc	-	.37**	.28**	.35**	04	10	09	08
2. Sinc	.38**	-	.28**	.47**	14	08	11	06
3. LN	.26**	.31**	-	.45**	.09	01	14	03
4. CS	.26**	.41**	.31**	-	05	02	11	08
5. FDS	13	18	16*	25**	-	.36**	.02	.11
6. BDS	14	08	00	18*	.28**	-	.04	.01
7. FCB	21*	.00	05	.01	.03	.10	-	03
8. BCB	11	24**	27**	25**	.19*	.28**	.08	-

Note: Above the diagonal line presents the correlation coefficients for monolinguals; below the diagonal presents the correlation coefficients for bilinguals.

Finc: Flanker RT for incongruent conditions, Sinc: Stroop RT for incongruent conditions, LN: Letter-Number task, CS: Color-Shape task, FDS: Forward Digit Span, BDS: Backward Digit Span, FCB: Forward Corsi Block, BDS: Backward Corsi Block

Table 3. Goodness of Fit Indices for Alternative CFA Models

Model (Number of Factors)	χ2	df	р	CFI	RMSEA	BIC
1. One-factor: WM + Inhibition + Shifting	87.57	20	.00	0.77	.10	20171.28
2. Two-factor: WM + Inhibition and shifting	80.99	19	.00	0.78	.10	20170.48
3. Two-factor: WM + Shifting and inhibition	85.37	19	.00	0.77	.10	20174.86
4. Two-factor: Shifting + Inhibition and WM	32.94	19	.02	0.95	.04	20122.43
5.Three-factor: WM and Inhibition and Shifting	28.00	17	.05	0.96	.04	20129.05

indicates that factor loadings of each task on the three-factor EF could be constrained to be equal in monolingual and bilingual groups. Results also supported scalar invariance – that is, the intercepts for indicators could be constrained to be equal across monolinguals and bilinguals.

The presence of scalar invariance allowed us to test for mean differences in the three latent variables. There was statistically significant poorer fit when all means were considered to be equal across monolinguals and bilinguals (M4 comparison in Table 5). Then, we did further analysis by constraining each of the latent variable means in turn to be equal across groups. For the chi-square difference test the scalar model was considered as a baseline. Constraining the means to be equal for WM showed no change in fit, whereas holding means equal for inhibition and shifting resulted in significant chi square difference tests indicating poorer fit. Therefore, the final model we interpreted was the model with WM constrained to equality across groups. In

Table 4. Comparative Fit of CFA Models

Model Comparison	χ2 difference	df difference	р	BIC difference
Model 1 vs. Model 2	6.57	1	.01	-1
Model 1 vs. Model 3	2.19	1	.13	4
Model 1 vs. Model 4	54.63	1	.00	49
Model 1 vs. Model 5	59.57	3	.00	42
Model 4 vs. Model 5	4.93	2	.08	7

examining the differences between mean factor scores in this final model, the referent group was bilinguals, with factor scores of 0 for each factor, while monolinguals' mean factor scores were 0, -50.04 and -62.39 for WM, inhibition and shifting respectively.

We also tested for group differences in the correlations between latent variables. Follow up analysis showed constraining the correlation between WM and shifting components made the model fit to the data poorer, but the WM-inhibition and inhibition-shifting correlations could be constrained without poorer model fit. This indicated that only the correlation between WM and shifting is different across groups (see Table 5), with a correlation of -.49 for bilinguals and a correlation of -.03 for monolinguals.

The best-fitting model for monolinguals and bilinguals are illustrated in Figure 2 and 3, respectively.

Discussion

It has been shown that bilingualism can have cognitive consequences, especially on EF tasks measuring inhibition and interference control (Bialystok, 2001; Bialystok et al., 2004), shifting (Garbin et al., 2010; Prior & MacWhinney, 2010) and WM (Bialystok et al., 2008; Luo et al., 2013). This bilingual advantage has been reported in studies with participants of different age-ranges including children and adults. The notion of cognitive consequences of bilingual language experience has been criticized recently and some studies and meta-analyses have suggested that there is no difference between bilinguals and monolinguals (Duñabeitia et al., 2014; Donnelly, 2016; Paap et al., 2015; Paap

^{**} Correlation is significant at the .01 level

^{*} Correlation is significant at the .05 level

Table 5. Tests of Invariance for the Best-Fitting CFA Model (3-factor)

Model	χ2	df	р	RMSEA	CFI	BIC	χ 2 difference	df difference	p difference
Baseline	28.00	17	.05	.04	0.96	20129.05			
M1	89.17	34	.00	.10	.80	20048.25	-		
M2	58.51	39	.02	.05	.93	19988.74	-30.66	5	1
M3	60.97	44	.04	.04	.94	19962.36	2.45	5	.78
M4	87.72	48	.00	.07	.85	19971.81	26.75	3	.001
M5	67.00	45	.01	.05	.92	19962.632	6.03	1	.00
M6	87.18	45	.00	.07	.85	19982.80	26.21	1	.00
M7	71.49	45	.01	.06	.91	19967.12	10.52	1	.01
M8	67.95	46	.01	.05	.92	19957.80	42.89	2	.00
M9	80.00	47	.00	.06	.88	19964.09	30.84	1	.00
M10	65.56	46	.03	.05	.93	19955.41	45.28	2	.00

Note: Baseline = no invariance constraints, M1 = configural invariance, M2 = metric invariance, M3 = scalar Invariance, M4 = equal factor means, M5 = Equal means for WM only, M6 = equal means for inhibition only, M7 = equal means for inhibition only, M8 = equal correlation between WM and inhibition, M9 = equal correlation between WM and shifting, M10 = equal correlation between shifting and inhibition

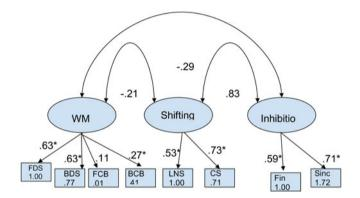


Figure 1. Model 5 for all participants Note: * represent standardized factor loadings

& Sawi, 2014; Shokrkon & Nicoladis, 2021). While rare, a handful of studies have also reported a bilingual disadvantage in EF tasks (e.g., Folke et al., 2016). The first purpose of this study was to test for the cognitive consequences of bilingualism using a large sample size and tasks tapping all three EF components using CFA. However, the results of this study did not support the bilingual advantage hypothesis. In fact, the present study found a bilingual disadvantage for incongruent RTs with respect to latent variables inhibition and shifting.

The second aim of this study was to test and compare the EF's structure across monolinguals and bilinguals. The results support a 2- or 3-factor structure when all participants were considered together. To our knowledge, this is one of the first studies testing if the EF's structure is different among monolinguals and bilinguals. The findings of this study are also in line with previous studies that failed to support the unitary structure among adults and supported multicomponent models (e.g., Fleming et al., 2016; Ito et al., 2015; Klauer et al., 2010; Miyake et al., 2000). It is worth noting, the results supported the same EF structure for monolingual and bilingual adults; however, the correlation between WM and shifting components differed across groups – that is, WM and shifting are more integrated for bilinguals. In other words, shifting between two languages on a daily basis

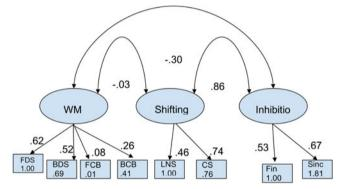


Figure 2. EF Structure among monolinguals

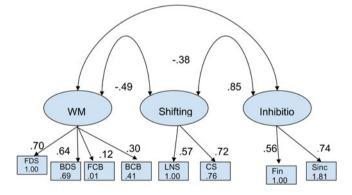


Figure 3. EF Structure among bilinguals

could possibly lead to greater cross-modal integration between these two components. Further research is needed to determine the correlation between EF components among monolinguals and bilinguals using different EF tasks considering switching cost.

The results of the present study are in line with the previous studies reporting a bilingual disadvantage in some EF tasks (Bialystok et al., 2008; Gollan et al., 2005; Kaushanskaya & Marian, 2007), where monolinguals, compared to bilinguals

perform tasks better, even when bilinguals are tested in their dominant or native language. Nonetheless, the results of the present study conflict with the claim that bilingualism leads to enhanced executive functions (e.g., Paap & Greenberg, 2013; Segal et al., 2019).

Different factors can potentially explain the results of this study. One possible explanation for the results comes from the fact that cognitive consequence of bilingual language experience is dependent on the specific tasks measuring EFs. This explanation was supported in a recent meta-analysis, consisting of 170 studies determining if the cognitive consequence of bilingual language experience is dependent on the EF tasks (Ware et al., 2020). Other researchers, including Lowe et al. (2021), Lehtonen et al. (2018), and Gunnerud et al. (2020), have also highlighted that cognitive consequences of bilingualism can be observed only in a limited number of specific domains. Similarly, Mas-Herrero et al. (2021) found a cognitive consequence of bilingual language experience only for complex EF and non-linguistic tasks. According to Miyake and Friedman (2012), because the CFA method uses latent variables instead of tasks, it is a useful approach to solve EF task impurity and task specific problems. Using CFA, the results of this study were not still in favor of the bilingual advantage hypothesis. Future studies are needed to test the cognitive consequence of bilingual language experience - particularly, in EF by using more tasks tapping on each component.

Moreover, it might be possible that the bilingual language control process recruits different brain regions than EF components. In other words, the brain activation overlaps between bilingual language control including inhibition, switching, WM and EFs component could be partial for frontal and posterior parietal areas. Some studies found supporting evidence for this explanation. For instance, Jiao et al. (2022) conducted a meta-analysis of neuroimaging studies to investigate the neural mechanisms underlying bilingual language control and EF. Using contrast analyses, they found that stronger convergence of activation in the left fusiform gyrus and occipital gyrus in language switching compared to task switching, and conversely, stronger convergence of activation in the left dorsolateral prefrontal cortex in task switching. They concluded, despite some similarities between brain regions for language conflict resolution and EF, there are some unique mechanisms for task and language switching. Still another possible explanation of inconsistency between the results of this study and previous studies showing a cognitive consequence of bilingual language experience is the publication bias (most of the journals are in favor of confirmatory results of bilingual advantage) which can lead researchers to not publish their studies with null or negative effect sizes on the relationship between bilingualism and EFs. Moreover, researchers' confirmation bias may explain the results supporting a positive cognitive consequence of bilingual language experience. Paap et al. (2020) argued that small but significant effect sizes showing bilingual advantage in the recent meta-analysis might vanish, by controlling for the researcher confirmation bias. Consistent with this explanation, de Bruin et al. (2015) claimed that publication bias is a possible factor supporting the cognitive consequences of bilingual language experience especially in EFs. Some recent meta-analyses have directly addressed this explanation of publication bias (Lehtonen et al., 2018; Lowe et al., 2021). To estimate bias-adjusted language-status effects, Lowe et al. (2021), for instance, employed the precision-effect test (PET) and the PET with standard errors (PEESE). In their study, they found that when publication bias is corrected, small effects of language status on EF are eliminated.

Findings of this study should be interpreted with caution because of the study's limitations. First, all of the tasks in this study were computer versions and all participants used their own computers to perform the tasks online. Their RTs while performing the tasks could have been variable, because possibly some of them had access to high-speed computers and internet and others did not, although Kim et al. (2019) determined that the timing of Psytoolkit is comparable to that of one of the most widely used lab-based software packages, E-Prime. Second, this study did not control for all of the variables that could lead to a group difference on the EF among individuals such as IQ and neurodevelopmental disorders like ADHD. Third, in this study, we used the RT for incongruent conditions instead of flanker and stroop effects and switching costs. Despite the fact that some studies indicate that if the mean RT on incongruent trials and congruent trials is reliable at .90, and if the RT interference effect (difference score) is reliable at .80, the RT interference effect will only have a reliability of .50 (see Draheim et al., 2019) many studies using CFA approach used the inhibiting effect and switching costs. Lastly, when interpreting the results of this study, it is essential to emphasize a significant aspect of bilingual cognitive research. The cognitive consequences of bilingual language experience in young adults, especially when EF is functioning optimally, are not always apparent, as Bialystok et al. (2008) demonstrate. This research, therefore, has a limitation, being based on this specific demographic - young adults - where determining bilingualism's effects on EFs has historically been difficult. Researchers might benefit from applying CFA to bilingualism and EF, considering a wider age range or populations where bilingualism has more prominent effects on EF in future studies.

In conclusion, in this study, we tested for differences between monolinguals and bilinguals on EF components including inhibition, WM capacity, and shifting. We found no differences between groups in WM capacity. There were, however, differences between groups on the RTs. Monolinguals performed the tasks tapping on inhibition and shifting ability faster than bilinguals. Moreover, the three-factor EF model was evident for both monolingual and bilingual groups. Although the correlation between WM and shifting components were different across groups. We argue that behavioral studies might only paint part of the picture. We believe that a multi-disciplinary approach, which may include techniques such as longitudinal tracking and neuroimaging, could offer a more comprehensive understanding of the cognitive consequence of bilingual language experience. This argument stems from the intricate nature of the bilingual cognitive experience, which may not solely manifest in behavior but might also involve complex neurological processes. Therefore, while behavioral studies are critical, they could be complemented by other methodologies for a more complete picture of the phenomena under investigation. If there are cognitive consequences of bilingual language experience, future studies are needed to test the generalizability of these findings, as well as including measures of possible mitigating variables.

Acknowledgments. We would like to thank all participants in the study for dedicating their valuable time to our research. This study was supported by a Discovery Grant (#2018–04978) of the Natural Sciences and Engineering Research Council of Canada. We are grateful to the editors and anonymous reviewers of BLC for their insightful and constructive comments on our manuscript.

References

Adrover-Roig, D., Sesé, A., Barceló, F., & Palmer, A. (2012). A latent variable approach to executive control in healthy ageing. *Brain and Cognition*, 78, 284–299. http://dx.doi.org/10.1016/j.bandc.2012.01.005

- Anderson, J. A. E., Hawrylewicz, K., & Grundy, J. G. (2020). Does bilingualism protect against dementia? A meta-analysis. *Psychonomic bulletin & review*, 27(5), 952–965. https://doi.org/10.3758/s13423-020-01736-5
- Ansaldo, A. I., Ghazi-Saidi, L., & Adrover-Roig, D. (2015). Interference Control In Elderly Bilinguals: Appearances Can Be Misleading. *Journal of clinical and experimental neuropsychology*, 37(5), 455–470. https://doi.org/ 10.1080/13803395.2014.990359
- Antón, E., García, Y. F., Carreiras, M., & Duñabeitia, J. A. (2016). Does bilingualism shape inhibitory control in the elderly?. *Journal of Memory and Language*, 90, 147–160.
- Baddeley, A. D., & Hitch, G. J. (1994). Developments in the concept of working memory. *Neuropsychology*, 8(4), 485.
- Baddeley, A., Sala, S. D., & Robbins, T. W. (1996). Working memory and executive control. *Philosophical Transactions of the Royal Society of London. Series B, Biological Sciences* 351(1346), 1378–1388.
- Baggetta, P., & Alexander, P. A. (2016). Conceptualization and operationalization of executive function. *Mind, Brain, and Education*, 10, 10–33. http://dx.doi.org/10.1111/mbe.12100
- Barac, R., & Bialystok, E. (2012). Bilingual effects on cognitive and linguistic development: role of language, cultural background, and education. *Child Development*, 83, 413–422. https://doi.org/10.1111/j.1467-8624. 2011.01707.x
- Barac, R., Moreno, S., & Bialystok, E. (2016). Behavioral and Electrophysiological Differences in Executive Control Between Monolingual and Bilingual Children. Child development, 87(4), 1277–1290. https://doi.org/10.1111/cdev. 12538
- Barkley, R. A. (2012). Executive functions: What they are, how they work, and why they evolved. Guilford Press.
- Bentler, P. M. (1990). Comparative fit indexes in structural models. Psychological Bulletin 107(2), 238–246. https://doi.org/10.1037/0033-2909. 107.2.238
- Bentler, P. M., & Bonett, D. G. (1980). Significance tests and goodness of fit in the analysis of covariance structures. *Psychological Bulletin 88*, 588–606.
- Bettcher, B. M., Mungas, D., Patel, N., Elofson, J., Dutt, S., Wynn, M., Watson, C. L., Stephens, M., Walsh, C. M., & Kramer, J. H. (2016). Neuroanatomical substrates of executive functions: Beyond prefrontal structures. Neuropsychologia 85, 100–109. https://doi.org/10.1016/j.neuropsychologia. 2016.03.001
- Bialystok, E. (2001). Bilingualism in development: language, literacy, and cognition. Cambridge University Press. https://doi.org/10.1017/CBO978 0511605963
- Bialystok, E. (2011). Coordination of executive functions in monolingual and bilingual children. *Journal of experimental child psychology*, 110(3), 461–468. https://doi.org/10.1016/j.jecp.2011.05.005
- Bialystok, E., Craik, F. I., Klein, R., & Viswanathan, M. (2004). Bilingualism, aging, and cognitive control: evidence from the Simon task. *Psychology and aging*, 19(2), 290–303. https://doi.org/10.1037/0882-7974.19.2.290
- Bialystok, E., Craik, F. I., Grady, C., Chau, W., Ishii, R., Gunji, A., & Pantev, C. (2005). Effect of bilingualism on cognitive control in the Simon task: evidence from MEG. NeuroImage, 24(1), 40–49. https://doi.org/10.1016/j.neuroimage.2004.09.044
- Bialystok, E., Craik, F., & Luk, G. (2008). Cognitive control and lexical access in younger and older bilinguals. *Journal of experimental psychology. Learning, memory, and cognition*, 34(4), 859–873. https://doi.org/10.1037/0278-7393. 34.4.859
- Blumenfeld, H. K., & Marian, V. (2014). Cognitive control in bilinguals: Advantages in Stimulus-Stimulus inhibition. Bilingualism (Cambridge, England), 17(3), 610–629. https://doi.org/10.1017/S1366728913000564
- Brito, N. H., Murphy, E. R., Vaidya, C., & Barr, R. (2016). Do Bilingual advantages in attentional control influence memory encoding during a divided attention task?. *Bilingualism (Cambridge, England)*, 19(3), 621–629. https://doi.org/10.1017/S1366728915000851
- Broadbent, D. E. (1958). Perception and communication. London: Pergamon.
 Browne, M. W., & Cudeck, R. (1993). Alternative ways of assessing model fit.
 In K. Bollen, & J. S. Long (Eds.), Testing structural equation models (pp. 136–162). Sage Publications.
- Bryant, F. B., & Yarnold, P. R. (1995). Principal-components analysis and exploratory and confirmatory factor analysis.

- Chuderski, A., Taraday, M., Nêcka, E., & Smoleñ, T. (2012). Storage capacity explains fluid intelligence but executive control does not. *Intelligence*, 40, 278 –295. http://dx.doi.org/10.1016/j.intell.2012.02.010
- de Bruin, A., Bak, T. H., & Della Sala, S. (2015). Examining the effects of active versus inactive bilingualism on executive control in a carefully matched non-immigrant sample. *J. Mem. Lang*, 85, 15–26. https://doi.org/10.1016/j.jml.2015.07.001
- de Frias, C. M., Dixon, R. A., & Strauss, E. (2009). Characterizing executive functioning in older special populations: From cognitively elite to cognitively impaired. *Neuropsychology*, 23, 778–791. http://dx.doi.org/10.1037/ a0016743
- Deng, Y., Wang, H., Gu, K., & Song, P. (2023). Alzheimer's disease with frailty: Prevalence, screening, assessment, intervention strategies and challenges. *Bioscience trends*, 17(4), 283–292. https://doi.org/10.5582/bst.2023.01211
- Desjardins, J. L., Bangert, A., & Gomez, N. (2020). What does language have to do with It? The impact of age and bilingual experience on inhibitory control in an auditory dichotic listening task. *Journal of Speech, Language, and Hearing Research*, 63(5), 1581–1594.
- Diamond, A. (2013). Executive functions. Annual review of psychology, 64, 135–168.
- Dick, A. S., Garcia, N. L., Pruden, S. M., Thompson, W. K., Hawes, S. W., Sutherland, M. T., Riedel, M. C., Laird, A. R., & Gonzalez, R. (2019). No evidence for a bilingual executive function advantage in the ABCD study. *Nature Human Behaviour*, 3(7), 692–701. https://doi.org/10.1038/s41562-019-0609-3
- Donnelly, S. (2016). Re-examining the bilingual advantage on interference control and task-switching tasks: A meta-analysis, [Doctoral dissertation]. CUNY Academic Works.
- Donnelly, S., Brooks, P. J., & Homer, B. D. (2019). Is there a bilingual advantage on interference-control tasks? A multiverse meta-analysis of global reaction time and interference cost. *Psychonomic bulletin & review*, 26(4), 1122–1147. https://doi.org/10.3758/s13423-019-01567-z
- Draheim, C., Mashburn, C. A., Martin, J. D., & Engle, R. W. (2019). Reaction time in differential and developmental research: A review and commentary on the problems and alternatives. *Psychological bulletin*, *145*(5), 508–535. https://doi.org/10.1037/bul0000192
- Duñabeitia, J. A., Hernández, J. A., Antón, E., Macizo, P., Estévez, A., Fuentes, L. J., & Carreiras, M. (2014). The inhibitory advantage in bilingual children revisited: myth or reality?. *Experimental psychology*, 61(3), 234–251. https://doi.org/10.1027/1618-3169/a000243
- Eriksen, B. A., & Eriksen, C. W. (1974). Effects of noise letters upon the identification of a target letter in a nonsearch task. *Perception & Psychophysics*, 16(1), 143–149. https://doi.org/10.3758/BF03203267
- Filippi, R., Periche Tomas, E., Papageorgiou, A., & Bright, P. (2020). A role for the cerebellum in the control of verbal interference: Comparison of bilingual and monolingual adults. *PloS one*, 15(4), e0231288.
- Fleming, K. A., Heintzelman, S. J., & Bartholow, B. D. (2016). Specifying associations between conscientiousness and executive functioning: Mental set shifting, not prepotent response inhibition or working memory updating. *Journal of Personality*, 84, 348–360. http://dx.doi.org/10.1111/jopy. 12163
- Folke, T., Ouzia, J., Bright, P., De Martino, B., & Filippi, R. (2016). A bilingual disadvantage in metacognitive processing. *Cognition*, 150, 119–132. https:// doi.org/10.1016/j.cognition.2016.02.008
- Fournier-Vicente, S., Larigauderie, P., & Gaonac'h, D. (2008). More dissociations and interactions within central executive functioning: A comprehensive latent-variable analysis. *Acta Psychologica*, 129, 32–48. http://dx.doi.org/10.1016/j.actpsy.2008.04.004
- Frazier, D. T., Bettcher, B. M., Dutt, S., Patel, N., Mungas, D., Miller, J., Green, R., & Kramer, J. H. (2015). Relationship between insulin-resistance processing speed and specific executive function profiles in neurologically intact older adults. *Journal of the International Neuropsychological Society: JINS*, 21(8), 622–628. http://dx.doi.org/10.1017/S1355617715000624
- Garbin, G., Sanjuan, A, Forn, C., Bustamante, J. C., Rodriguez-Pujadas, A., Belloch, V., Hernandez, M., Costa, A., & Avila, C. (2010). Bridging language and attention: Brain basis of the impact of bilingualism on cognitive control. *NeuroImage*, 53(4), 1272–1278. https://doi.org/10.1016/j.neuroimage.2010.05.078

Garon, N., Bryson, S. E., & Smith, I. M. (2008). Executive function in preschoolers: A review using an integrative framework. *Psychological Bulletin*, 134, 31–60. http://dx.doi.org/10.1037/0033-2909.134.1.31

- Goldstein, S., Naglieri, J.A., Princiotta, D., & Otero, T.M. (2014). Introduction: A History of Executive Functioning as a Theoretical and Clinical Construct. In S. Goldstein, & J. Naglieri (Eds.), Handbook of Executive Functioning. Springer.
- Gollan, T. H., Montoya, R. I., Fennema-Notestine, C., & Morris, S. K. (2005).
 Bilingualism affects picture naming but not picture classification. *Memory & cognition*, 33(7), 1220–1234. https://doi.org/10.3758/bf03193224
- Gonzalez, M. R. (2017). Language Experience and Socioeconomic Status (SES): Implications for Language, Cognitive, and Brain Development in Bilingual Children. University of California, San Diego.
- Grundy, J. G., & Timmer, K. (2017). Bilingualism and working memory capacity: A comprehensive meta-analysis. Second Language Research, 33(3), 325–340. https://doi.org/10.1177/0267658316678286
- Gunnerud, H. L., Ten Braak, D., Reikerås, E. K. L., Donolato, E., & Melby-Lervåg, M. (2020). Is bilingualism related to a cognitive advantage in children? A systematic review and meta-analysis. *Psychological bulletin*, 146(12), 1059–1083. https://doi.org/10.1037/bul0000301
- Hedden, T., & Yoon, C. (2006). Individual differences in executive processing predict susceptibility to interference in verbal working memory. Neuropsychology, 20, 511–528. http://dx.doi.org/10.1037/0894-4105.20.5.511
- Hernández, M., Costa, A., Fuentes, L. J., Vivas, A. B., & Sebastián-Gallés, N. (2010). The impact of bilingualism on the executive control and orienting networks of attention. *Bilingualism: Language and Cognition*, 13(3), 315–325.
- Hilchey, M. D., & Klein, R. M. (2011). Are there bilingual advantages on non-linguistic interference tasks? Implications for the plasticity of executive control processes. *Psychonomic bulletin & review*, 18(4), 625–658. https://doi.org/10.3758/s13423-011-0116-7
- Hu, L., & Bentler, P. M. (1999). Cutoff criteria for fit indexes in covariance structure analysis: Conventional criteria versus new alternatives. Structural Equation Modeling, 6, 1–55.
- Hughes, C., & Graham, A. (2002). Measuring executive functions in child-hood: Problems and solutions. *Child and Adolescent Mental Health*, 7, 131–142. http://dx.doi.org/10.1111/1475-3588.00024
- Hull, R., Martin, R. C., Beier, M. E., Lane, D., & Hamilton, A. C. (2008). Executive function in older adults: A structural equation modeling approach. *Neuropsychology*, 22, 508–522. http://dx.doi.org/10.1037/0894-4105.22.4.508
- Ito, T. A., Friedman, N. P., Bartholow, B. D., Correll, J., Loersch, C., Altamirano, L. J., & Miyake, A. (2015). Toward a comprehensive understanding of executive cognitive function in implicit racial bias. *Journal of Personality and Social Psychology*, 108, 187–218. http://dx.doi.org/10.1037/a0038557
- Jiao, L., Meng, N., Wang, Z., Schwieter, J. W., & Liu, C. (2022). Partially shared neural mechanisms of language control and executive control in bilinguals: Meta-analytic comparisons of language and task switching studies. Neuropsychologia, 172, 108273. https://doi.org/10.1016/j.neuropsychologia. 2022.108273
- Jurado, M. B., & Rosselli, M. (2007). The elusive nature of executive functions: A review of our current understanding. *Neuropsychology Review*, 17, 213–233. http://dx.doi.org/10.1007/s11065-007-9040-z
- Karr, J. E., Areshenkoff, C. N., Rast, P., Hofer, S. M., Iverson, G. L., & Garcia-Barrera, M. A. (2018). The unity and diversity of executive functions: A systematic review and re-analysis of latent variable studies. *Psychological bulletin*, 144(11), 1147–1185. https://doi.org/10.1037/bul0000160
- Kaushanskaya, M., & Marian, V. (2007). Bilingual language processing and interference in bilinguals: Evidence from eye tracking and picture naming. *Language Learning*, 57(1), 119–163. https://doi.org/10.1111/j.1467-9922. 2007.00401.x
- Kim, J., Gabriel, U., & Gygax, P. (2019). Testing the effectiveness of the Internet-based instrument PsyToolkit: A comparison between web-based (PsyToolkit) and lab-based (E-Prime 3.0) measurements of response choice and response time in a complex psycholinguistic task. *PloS one 14*(9), e0221802. https://doi.org/10.1371/journal.pone.0221802
- Klauer, K. C., Schmitz, F., Teige-Mocigemba, S., & Voss, A. (2010). Understanding the role of executive control in the implicit association test: Why flexible people have small IAT effects. Quarterly Journal of

- Experimental Psychology, 63, 595–619. https://doi.org/10.1080/17470210903076826
- Kline, R. B. (2011). Principles and practice of structural equation modeling. Guilford Press.
- Kousaie, S., & Phillips, N. A. (2012). Conflict monitoring and resolution: are two languages better than one? Evidence from reaction time and event-related brain potentials. *Brain research*, 1446, 71–90. https://doi.org/ 10.1016/j.brainres.2012.01.052
- Kousaie, S., Sheppard, C., Lemieux, M., Monetta, L., & Taler, V. (2014). Executive function and bilingualism in young and older adults. Frontiers in behavioral neuroscience, 8, 250. https://doi.org/10.3389/fnbeh.2014.00250
- Lee Salvatierra, J., & Rosselli, M. (2011). The effect of bilingualism and age on inhibitory control. *International Journal of Bilingualism*, 15(1), 26–37. https://doi.org/10.1177/1367006910371021
- Lehtonen, M., Soveri, A., Laine, A., Järvenpää, J., de Bruin, A., & Antfolk, J. (2018). Is bilingualism associated with enhanced executive functioning in adults? A meta-analytic review. *Psychological bulletin*, 144(4), 394–425. https://doi.org/10.1037/bul0000142
- Lehtonen, M., Fyndanis, V., & Jylkkä, J. (2023) The relationship between bilingual language use and executive functions. *Nature Reviews Psychology 2*, 360–373. https://doi.org/10.1038/s44159-023-00178-9
- Lezak, M. D. (1983). Neuropsychological Assessment. 2nd ed. Oxford University Press.
- Lowe, C. J., Cho, I., Goldsmith, S. F., & Morton, J. B. (2021). The Bilingual Advantage in Children's Executive Functioning Is Not Related to Language Status: A Meta-Analytic Review. *Psychological science*, 32(7), 1115–1146. https://doi.org/10.1177/0956797621993108
- Luo, L., Craik, F. I., Moreno, S., & Bialystok, E. (2013). Bilingualism interacts with domain in a working memory task: evidence from aging. *Psychology and aging*, 28(1), 28–34. https://doi.org/10.1037/a0030875
- Marian, V., Blumenfeld, H. K., & Kaushanskaya, M. (2007). The language experience and proficiency questionnaire (LEAP-Q): assessing language profiles in bilinguals and multilinguals. *Journal of speech, language and hearing research*, 50(4), 940–967. https://doi.org/10.1044/1092-4388(2007/ 067)
- Mas-Herrero, E., Adrover-Roig, D., Ruz, M., & de Diego-Balaguer, R. (2021).
 Do bilinguals outperform monolinguals in switching tasks? Contrary evidence for nonlinguistic and linguistic switching tasks. *Neurobiology of Language*, 2(4), 586–604. https://doi.org/10.1162/nol_a_00059
- Massa, E., Köpke, B., & El Yagoubi, R. (2020). Age-related effect on language control and executive control in bilingual and monolingual speakers: Behavioral and electrophysiological evidence. *Neuropsychologia*, 138, 107336.
- McVay, J. C., & Kane, M. J. (2012). Why does working memory capacity predict variation in reading comprehension? On the influence of mind wandering and executive attention. *Journal of Experimental Psychology: General*, 141, 302–320. http://dx.doi.org/10.1037/a0025250
- Miyake, A., & Friedman, N. P. (2012). The nature and organization of individual differences in executive functions: Four general conclusions. *Current Directions in Psychological Science* 21, 8–14. https://doi.org/10.1177/0963721411429458
- Miyake, A., Friedman, N. P., Emerson, M. J., Witzki, A. H., Howerter, A., & Wager, T. D. (2000). The unity and diversity of executive functions and their contributions to complex "Frontal Lobe" tasks: a latent variable analysis. Cognitive psychology, 41(1), 49–100. https://doi.org/10.1006/cogp. 1999.0734
- Mor, B., Yitzhaki-Amsalem, S., & Prior, A. (2014). The Joint Effect of Bilingualism and ADHD on Executive Functions. *Journal of Attention Disorders*. https://doi.org/10.1177/1087054714527790
- Morales, J., Calvo, A., & Bialystok, E. (2013). Working memory development in monolingual and bilingual children. *Journal of experimental child psych*ology, 114(2), 187–202. https://doi.org/10.1016/j.jecp.2012.09.002
- Morrison, C., & Taler, V. (2020). Bilinguals exhibit ERP differences in the absence of a "bilingual advantage" Short title: Effects of age and bilingualism on ERPs. An ERP investigation of the effects of bilingualism on working memory and age-related cognitive decline, 109.
- Morse, S. J. (2022). Is executive function the universal acid?. *Criminal Law and Philosophy*, 16(2), 299–318.

- Morton, J. B., & Harper, S. N. (2007). What did Simon say? Revisiting the bilingual advantage. *Developmental science*, 10(6), 719–726. https://doi.org/10.1111/j.1467-7687.2007.00623.x
- Nichols, E. S., Wild, C. J., Stojanoski, B., Battista, M. E., & Owen, A. M. (2020).
 Bilingualism Affords No General Cognitive Advantages: A Population Study of Executive Function in 11,000 People. *Psychological science*, 31(5), 548–567. https://doi.org/10.1177/0956797620903113
- Norman, D. A., & Shallice, T. (1986). Attention to action: Willed and automatic control of behavior. In R. J. Davidson, G. E. Schwartz, & D. Shapiro (Eds.), Consciousness and self-regulation: Advances in research and theory (pp. 1–18). Plenum Press. http://dx.doi.org/10.1007/978-1-4757-0629-1_1
- Paap, K. R., & Greenberg, Z. I. (2013). There is no coherent evidence for a bilingual advantage in executive processing. *Cognitive psychology*, 66(2), 232–258. https://doi.org/10.1016/j.cogpsych.2012.12.002
- Paap, K. R., & Sawi, O. (2014). Bilingual advantages in executive functioning: problems in convergent validity, discriminant validity, and the identification of the theoretical constructs. Frontiers in psychology, 5, 962. https:// doi.org/10.3389/fpsyg.2014.00962
- Paap, K. R., Johnson, H. A., & Sawi, O. (2015). Bilingual advantages in executive functioning either do not exist or are restricted to very specific and undetermined circumstances. Cortex; a journal devoted to the study of the nervous system and behavior, 69, 265–278. https://doi.org/10.1016/j.cortex. 2015.04.014
- Paap, K. R., Anders-Jefferson, R., Mason, L., Alvarado, K., & Zimiga, B. (2018).
 Bilingual Advantages in Inhibition or Selective Attention: More Challenges.
 Frontiers in psychology, 9, 1409. https://doi.org/10.3389/fpsyg.2018.01409
- Paap, K. R., Mason, L., Zimiga, B., Ayala-Silva, Y., & Frost, M. (2020). The alchemy of confirmation bias transmutes expectations into bilingual advantages: A tale of two new meta-analyses. *Quarterly journal of experimental psychology* (2006), 73(8), 1290–1299. https://doi.org/10.1177/1747021819900098
- Papageorgiou, A., Bright, P., Periche Tomas, E., & Filippi, R. (2019). Evidence against a cognitive advantage in the older bilingual population. *The Quarterly Journal of Experimental Psychology*, 72(6), 1354–1363. https://doi.org/10.1177/1747021818796475
- Park, J., Ellis Weismer, S., & Kaushanskaya, M. (2018). Changes in executive function over time in bilingual and monolingual school-aged children. *Developmental psychology*, 54(10), 1842–1853. https://doi.org/10.1037/ dev0000562
- Pelham, S. D., & Abrams, L. (2014). Cognitive advantages and disadvantages in early and late bilinguals. J. Exp. Psychol, 40, 313–325. https://doi.org/ 10.1037/a0035224
- Posner, M. I., & Snyder, C. R. R. (2004). Attention and Cognitive Control. In D. A. Balota, & E. J. Marsh (Eds.), *Cognitive psychology: Key readings* (pp. 205–223). Psychology Press.
- Poulin-Dubois, D., Blaye, A., Coutya, J., & Bialystok, E. (2011). The effects of bilingualism on toddlers' executive functioning. *Journal of Experimental Child Psychology*, 108(3), 567–579. https://doi.org/10.1016/j.jecp.2010.10.009
- Pribram, K. H. (1973). The primate frontal cortex: Executive of the brain. In K. H. Pribram, & A. R. Luria (Eds.), Psychophysiology of the frontal lobes. Academic Press.
- Prior, A., & MacWhinney, B. (2010). A bilingual advantage in task switching. Bilingualism: Language and Cognition, 13(2), 253–262. https://doi.org/10. 1017/S1366728909990526
- R Development Core Team. (2005). A Language and Environment for Statistical Computing, R Foundation for Statistical Computing, Vienna, Austria. http://www.R-project.org
- Rogers, R. D., & Monsell, S. (1995). Costs of a predictible switch between simple cognitive tasks. *Journal of Experimental Psychology: General*, 124(2), 207–231. https://doi.org/10.1037/0096-3445.124.2.207
- Royall, D. R., Lauterbach, E. C., Cummings, J. L., Reeve, A., Rummans, T. A., Kaufer, D. I., LaFrance, W. C., Jr., & Coffey, C. E. (2002). Executive control function: A review of its promise and challenges for clinical research. A report from the Committee on Research of the American Neuropsychiatric Association. The Journal of Neuropsychiatry and Clinical Neurosciences, 14(4), 377–405. https://doi.org/10.1176/jnp.14.4.377

- Samuel, S., Roehr-Brackin, K., Pak, H., & Kim, H. (2018). Cultural Effects Rather Than a Bilingual Advantage in Cognition: A Review and an Empirical Study. Cognitive science, 42(7), 2313–2341. https://doi.org/10. 1111/cogs.12672
- Segal, D., Stasenko, A., & Gollan, T. H. (2019). More evidence that a switch is not (always) a switch: Binning bilinguals reveals dissociations between task and language switching. *Journal of Experimental Psychology: General*, 148 (3), 501.
- Shokrkon, A., & Nicoladis, E. (2021). Absence of a bilingual cognitive flexibility advantage: A replication study in preschoolers. *PloS one*, 16(8), e0255157. https://doi.org/10.1371/journal.pone.0255157
- Sörman, D. E., Hansson, P., & Ljungberg, J. K. (2019). Different Features of Bilingualism in Relation to Executive Functioning. Frontiers in psychology, 10, 269. https://doi.org/10.3389/fpsyg.2019.00269
- Stålnacke, J., Lundequist, A., Böhm, B., Forssberg, H., & Smedler, A. C. (2019).
 A longitudinal model of executive function development from birth through adolescence in children born very or extremely preterm. Child neuropsychology: a journal on normal and abnormal development in childhood and adolescence, 25(3), 318–335. https://doi.org/10.1080/09297049. 2018.1477928
- Strauss, E., Sherman, E. M. S., & Spreen, O. (2006). A compendium of neuro-psychological tests: administration, norms, and commentary, 3rd Edn. Oxford University Press.
- Stroop, J. R. (1935). Studies of interference in serial verbal reactions. *J. Exp. Psychol*, 18, 643–662. https://doi.org/10.1037/h0054651
- Taatgen, N. A. (2013). The nature and transfer of cognitive skills. *Psychological Review*, 120(3), 439–471. https://doi.org/10.1037/a0033138
- van den Noort, M., Vermeire, K., Bosch, P., Staudte, H., Krajenbrink, T., Jaswetz, L., Struys, E., Yeo, S., Barisch, P., Perriard, B., Lee, S. H., & Lim, S. (2019). A Systematic Review on the Possible Relationship Between Bilingualism, Cognitive Decline, and the Onset of Dementia. Behavioral sciences (Basel, Switzerland), 9(7), 81. https://doi.org/10.3390/bs9070081
- van der Sluis, S., de Jong, P. F., & van der Leij, A. (2007). Executive functioning in children, and its relations with reasoning, reading, and arithmetic. *Intelligence*, 35, 427–449. http://dx.doi.org/10.1016/j.intell.2006.09.001
- Vaughan, L., & Giovanello, K. (2010). Executive function in daily life: Age-related influences of executive processes on instrumental activities of daily living. *Psychology and Aging*, 25, 343–355. http://dx.doi.org/10.1037/a0017729
- Ware, A. T., Kirkovski, M., & Lum, J. (2020). Meta-Analysis Reveals a Bilingual Advantage That Is Dependent on Task and Age. Frontiers in psychology, 11, 1458. https://doi.org/10.3389/fpsyg.2020.01458
- Was, C. A. (2008). Further evidence that not all executive functions are equal. Advances in Cognitive Psychology, 3, 399–407. http://dx.doi.org/10.2478/ v10053-008-0004-5
- Welsh, M. C., & Pennington, B. F. (1988). Assessing frontal lobe functioning in children: Views from developmental psychology. *Developmental Neuropsychology*, 4, 199–230. http://dx.doi.org/10.1080/87565648809540405
- Widaman, K. F., & Reise, S. P. (1997) Exploring the measurement invariance of psychological instruments: Applications in the substance use domain. In K. J. Bryant, M. E. Windle, & S. G. West (Eds.), The science of prevention: Methodological advances from alcohol and substance abuse research (Vol. 10, pp. 281–324). American Psychological Association. https://doi.org/10.1037/10222-009
- Wiebe, S. A., Espy, K. A., & Charak, D. (2007). "Using confirmatory factor analysis to understand executive control in preschool children: I. Latent structure", *Developmental Cognitive Neuroscience Laboratory Faculty and Staff Publications*. 33. https://digitalcommons.unl.edu/dcnlfacpub/33
- Yang, S., & Yang, H. (2016). Bilingual effects on deployment of the attention system in linguistically and culturally homogeneous children and adults. *Journal of Experimental Child Psychology*, 146, 121–136. https://doi.org/ 10.1016/j.jecp.2016.01.011
- Yurtsever, A., Anderson, J. A. E., & Grundy, J. G. (2023). Bilingual children outperform monolingual children on executive function tasks far more often than chance: An updated quantitative analysis. *Developmental Review*, 69, 1–20. https://doi.org/10.1016/j.dr.2023.101084