
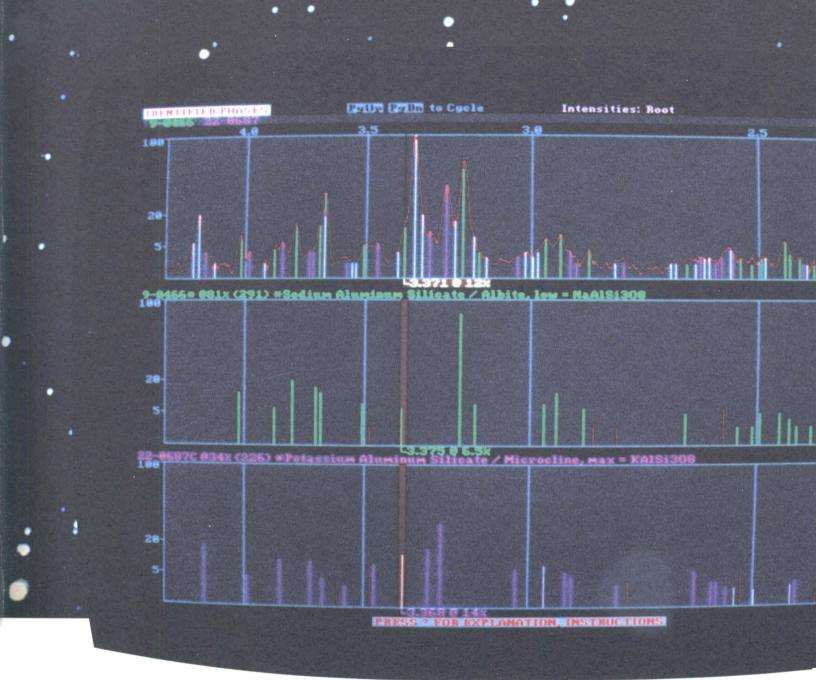


	Editorial	137
J. C. Taylor, L. P. Aldridge	Full-profile Rietveld quantitative XRD analysis of Portland cement: Standard XRD profiles for the major phase tricalcium silicate ( $C_3S$ : 3CaO.SiO <sub>2</sub> )	138
G. Wallez, A. M. Xuriguera, A. Elfakir, and M. Quarton	Crystal growth and crystallographic data of five TIB <sup>II</sup> XO <sub>4</sub> compounds	145
Stefano Ottani, Pietro Riello, and Stefano Polizzi	Complete sets of factors for absorption correction and air scattering subtraction in X-ray powder diffraction of loosely packed samples	149
Miguel A. G. Aranda	X-ray powder diffraction data for some manganese phosphates and arsenates	155
Tapan Chakrabarty, Dave W. Webb, and John M. Longo	An Excel macro for transforming X-ray powder diffraction data to spreadsheet format	160
M. Touboul, E. Bétourné	New X-ray powder diffraction data for trilithium octaoxodihydroxopentaborate $Li_3B_5O_8(OH)_2$	162
Svend Erik Rasmussen, Jens-Erik Jørgensen, and Britta Lundtoft	Refinement of the structure of $ScPO_4$ by powder diffraction by three Rietveld programs	164
R. I. Smith	RICICLE: A FORTRAN program to refine unit cell parameters of incommensurate structures	168
M. Venkateshwarlu, K. A. Hussain, and T. Bhaskar Rao	X-ray data for triammonium citrate	173
J. Estienne, O. Cerclier, and J. J. Rosenberg	Powder diffraction data of two tricyclic diazonia diiodide salts used in silver iodide solid electrolytes	175
W. Christopher Kidd, Peter Varlashkin, and Chia-yu Li	The applicability of powder X-ray diffraction to the quantification of drug substance polymorphs using a model organic system	180
T. N. Blanton, C. L. Barnes, and D. J. Eichorst	X-ray powder diffraction data for cubic Sb <sub>3</sub> Nb <sub>3</sub> O <sub>13</sub>	188
C. Caranoni, P. Lampin, and C. Boulesteix	Identification of two lead perovskites, $Pb_2ScTaO_6$ and $Pb(Sc_{0.5}Nb_{0.5})O_3$ , by X-ray powder diffraction patterns	191
Peter E. D. Morgan, Toshiya J. Doi, and Jeffrey G. Nelson	Indexed experimental X-ray powder diffraction patterns of $Tl_{0.5}Pb_{0.5}Sr_2Ca_2Cu_3O_x$ (Tl,Pb-1223) and $TlSr_2Ca_2Cu_3O_x$ (Tl-1223)	194
	International Report	198
	Calendar of Meetings	198
i	Computer Comments	199
	Cumulative Author Index	200

Volume 8 Number 3 September 1993

Powder Diffraction An international journal of materials characterization https://doi.org/10.1017/50885715600018029 Published online by Cambridge University Press





# **Look into** $\mu$ **PDSM...** It's more than accuracy. It's performance.

Performance makes  $\mu$ PDSM the one search/ match software system that approaches universality. It's the result of many years of research into putting all the complexities of qualitative XRD analysis in a single system for your personal computer—and now we've added graphics with a power that matches the unparalleled performance that established  $\mu$ PDSM's reputation.

The utility of function and clarity of content in  $\mu$ PDSM's graphics go beyond merely attractive presentation, to give you a valuable addition to the analytic power  $\mu$ PDSM puts at your finger tips. With options that include fully integrated CD-ROM PDF-2 retrieval, direct instrument control, data acquisition, and diffractogram analysis,  $\mu$ PDSM gives you a flexibility of application to match the power of its performance.

The universal applicability and continuing enhancement of  $\mu$ PDSM reflect the evolving technology of a company dedicated to software innovation. And you realize the results of Fein-Marquart's commitment to progress through a continuing update policy that keeps you at the state of the art.

Look into  $\mu$ PDSM. It takes you beyond accuracy into the next generation of search/match performance.



PSI International, Inc. (formerly Fein-Marquart Associates, Inc.) 810 Gleneagles Court • Suite 300 Towson, MD 21286 Tel: (410) 821-5980 • Fax: (410) 296-0712 The Third Edition of the SPEX Handbook answers questions about 
Producing homogeneous powders 
Making pressed or fused pellets - Controlling contamination - Eliminating particle size effects - Handling liquid samples - Selecting and 3rd EDINON

ordering products

#### The SPEX Handbook includes:

**Open-Vessel Microwave Digestion System** 

> Automated 35-ton Hydraulic X-Press

Λ

17

F

Automated SPEX-Claisse Fusion Fluxers

Cryogenic Laboratory Mill Graphite Crucibles For Fusion XRF Liquid Cells and Window Films Boron Carbide Mortars and Pestles Manual and Motorized Laboratory Presses Evacuable Pellet Dies and Spec-Caps Graphite Crucibles for Fusions D Nylon Sieve Sets Shatterboxes, Mixer/Mills . . . AND MORE!

INDUSTRIES, INC. 3880 PARK AVE. • EDISON, N.J. 08820 TEL: 908-549-7144 • FAX: 908-603-9647 SPE

See us at GCC, ALEX, FACSS and GSA.

2835

# Powder Diffraction

An International Journal of Materials Characterization

#### Editor in Chief

Deane K. Smith Department of Geosciences The Pennsylvania State University 239 Deike Building University Park, PA 16802-2711U.S.A.

#### **Managing Editor**

Ron Jenkins JCPDS-International Centre for Diffraction Data 12 Campus Blvd., Newtown Square, PA 19073-3273 U.S.A.

#### **Editor for New Diffraction Data**

Gregory J. McCarthy Department of Chemistry North Dakota State University Fargo, ND 58105-5516 U.S.A.

#### European Editor

Jan W. Visser Henry Dunantlaan 81, 2614 GL Delft, Netherlands

#### Editor for Australia and New Zealand

Brian H. O'Connor Curtin University GPO Box U 1987, Perth 6001 Western Australia, Australia

#### **Editor for Japan**

Hideo Toraya Ceramics Research Lab Nagoya Institute of Technology Asahigaoka, Tajima 507 Japan

#### **International Reports Editor**

Helein D. Hitchcock NASA DM-MSL-1 Kennedy Space Center, FL 32899 U.S.A.

#### Assistant to the Managing Editor Mary M. Rossi

#### **Editorial Advisory Board**

C. S. Barrett, Denver, Colorado P. Bayliss, Sydney, Australia C. Z. Bojarski, Katowice, Poland A. Brown, England D. Cox, Upton, New York W. Eysel, Heidelberg, West Germany J. Fiala, Plzeň, Czech Republic V. A. Frank-Kamenetsky, Leningrad, U.S.S.R. L. Frevel, Midland, Michigan P. Gado, Budapest, Hungary H. Goebel, Munchen, West Germany G. G. Johnson Jr., State College, Pennsylvania Q. Johnson, Livermore, California J. I. Langford, Birmingham, U.K. D. Louër, Rennes, France H. F. McMurdie, Gaithersburg, MD M. E. Mrose, Gaithersburg, MD M. H. Mueller, Argonne, Illinois M. Nichols, Livermore, California B. Post, West Roxbury, Massachusetts E. Prince, Gaithersburg, MD (IUCr Representative) R. L. Snyder, Alfred, New York S. Weissman, Piscataway, New Jersey T. Yamanaka, Tokyo, Japan R. A. Young, Atlanta, Georgia

AIP Production: Lin Miller, Editorial Supervisor; Andrea Witt, Journal Coordinator; Connie Nedohon, Senior Production Editor Powder Diffraction is a quarterly journal published for the JCPDS-International Centre for Diffraction Data by the American Institute of Physics (AIP). Powder Diffraction is a journal of practical technique, publishing articles relating to the widest range of application—from mineral analysis to epitactic growth of thin films and to the latest advances in software. Although practice will be emphasized, theory will not be neglected, especially as its discussion will relate to better understanding of technique.

**Submit manuscripts** (3 copies) to the most appropriate *Powder Diffraction* Editor listed on this page. The Editors will consider all manuscripts received, but assume no responsibility regarding them. Materials will be returned only when accompanied by appropriate postage. There is no publication charge. See *Powder Diffraction Notes for Authors* for additional information.

**Proofs and all correspondence** concerning papers in the process of publication should be addressed to: Editorial Supervisor, Powder Diffraction, AIP, 500 Sunnyside Blvd., Woodbury, NY 11797-2999.

For advertising rates and schedules contact AIP Advertising Department. Orders, advertising copy, and offset negatives should be sent to: AIP Advertising Department, 335 East 45th Street, New York, NY 10017-3483, (212) 661-9404 x361.

#### Subscription Prices

(1993)Mexico, Central Europe, Mid-East Asia & U.S.A & Canada & South America & Africa\* Oceania\* Individual \$55 \$75 \$75 \$75 Institutional \$95 \$95 \$95 or Library \$95

\*Subscription rates to Eastern Hemisphere include air freight service.

Back-Number Prices. 1993 single copies: \$30. Prior to 1993 single copies: \$30.

Subscription, renewals, and address changes should be addressed to AIP Member and Subscriber Services, 500 Sunnyside Blvd., Woodbury, NY 11797-2999. Allow at least six weeks advance notice. For address changes please send both old and new addresses and, if possible, include a mailing label from the wrapper of a recent issue.

**Claims, Single Copy Replacement and Back Volumes**: Missing issue requests will be honored only if received within six months of publication date (nine months for Australia and Asia). Single copies of a journal may be ordered and back volumes are available in print or microform. Individual subscribers please contact AIP Member Services at (516) 576-2288; (800) 344-6901. Institutional or library subscribers please contact AIP Subscriber Services at (516) 576-2270; (800) 344-6902.

**Reprint Billing:** Contact: AIP, 500 Sunnyside Blvd., Woodbury, NY 11797-2999, Attn: Reprint Billing; (516) 576-2234; (800) 576-6909.

**Copyright Notice:** Authorization to photocopy items for internal or personal use, or the internal or personal use of specific clients, is granted by AIP, provided that the appropriate fee per page is paid directly to the *Copyright Clearance Center (CCC), 27 Congress Street, Salem, MA 01970.* 

The item-fee code for this publication is 0885-7156/93 \$06.00.

**Permission For Other Use**: Individual teachers, students, researchers, and libraries acting for them are permitted to make copies of articles in this journal for their own use in research or teaching, including multiple copies for classroom or library reserve use, provided such copies are not sold. Copying for sale is subject to payment of copying fees. Permission is granted to quote from the journal with the customary acknowledgment of the source. To reprint a figure, table, or other excerpt requires in addition the consent of one of the original authors and notification to AIP. Reproduction for advertising or promotional purposes, or republication in any form, is permitted only under license from AIP, which will normally require that the permission of one of the authors also be obtained. Direct inquiries to: AIP Office of Rights and Permissions, 500 Sunnyside Blvd., Woodbury, NY 11797-2999.

**Document Delivery**: Copies of individual articles may be obtained at \$15 per article for Institutions and \$12 per article for Individuals (postage included). Airmail and fax service are also available. Contact: AIP Member and Subscriber Services, 500 Sunnyside Blvd., Woodbury, NY 11797-2999; phone: (516) 576-2277; (800) 344-6908; fax: (516) 394-9704; E-mail; elecpub@pinet.aip.org.

Powder Diffraction (ISSN: 0885-7156) is published quarterly (4X annually) by the American Institute of Physics for the JCPDS-International Centre for Diffraction Data, 500 Sunnyside Blvd., Woodbury, NY 11797-2999. JCPDS-ICDD principal office: 12 Campus Blvd., Newtown Square, PA 19073-3273. POSTMASTER: Send address changes to *Powder Diffraction*, American Institute of Physics, 500 Sunnyside Blvd., Woodbury, NY 11797-2999. Second class postage rates paid at Woodbury, NY and additional mailing offices.

Copyright 1993 by JCPDS-International Centre for Diffraction Data.



# Your Source for X-Ray Diffraction Cameras, Instruments, Accessories, Film and Laboratory Supplies

## Cameras



- Single Crystal Cameras including: Buerger Precession Oscillation/Rotation
   (Carousel and Precession) Weissenberg
  - Powder Cameras and accessories including the Gandolfi "Single Crystal Randomizer"

Specimen

Devices

Filament Life

Manipulators

Model Construction

Extender (for RU200)

# Other Instruments and Accessories

- Double Mirror Focusing System
- Incident Beam Monochromator
  - ocnromator
- Goniometer HeadsFilm Measuring Devices
- **Laboratory Supplies**
- Glass and Quartz Capillary Tubes
- Kodak DEF Diffraction Film
- Polaroid XRD Cassettes and Film
- Chryschem Multi-Chamber Growth Plates (sitting drop)
- Union Carbide Graphite Crystals
- Fluorescent
   Screens
   Specimen

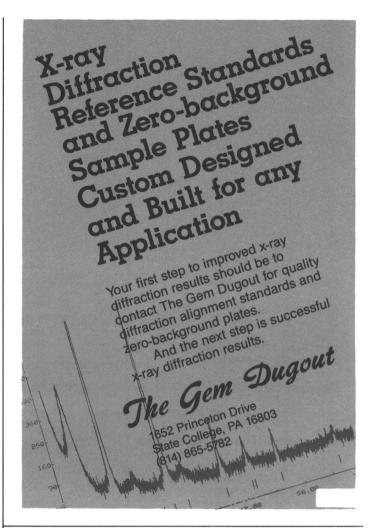
Mount Pins



# Charles Supper Company

Manufacturers of Fine X-Ray Diffraction Equipment for Over 50 Years

15 Tech Circle, Natick, MA 01760 U.S.A. Phone: (800) 323-9645 (508) 655-4610 Fax: (508) 655-3913



# For 1993/94 from ICDD...



# DD Electron Diffraction Data Base

(NIST/Sandia/ICDD) Crystallographic & chemical data on over 81,000 crystalline materials.†



# **IST** Crystal Data File

Crystallographic & chemical data on over 182,500 crystalline materials.\*



†Available for IBM-PC compatibles, VAX & Macintosh \*Available for IBM-PC compatibles & VAX

International Centre for Diffraction Data 12 Campus Blvd., Newtown Square, PA 19073-3273, U.S.A. Phone: 215/325-9810; FAX: 215/325-9823 SCINTAG

# We're Dedicated to Powder X-ray Diffraction

DMS 2000 -



# SCINTAG, Inc.

707 Kifer Road Sunnyvale, CA 94086 Tel. (408) 737-7200 Fax (408) 737-9841

# **Powder X-ray diffraction is our specialty. In fact, it's all we do.**

That's why we can deliver all those technological advances others only promise, including the largest selection of software in the industry. It's also why Scintag users enjoy the kind of after-the-sale support that helps them realize substantial returns on their investment, year after year. When it comes to powder X-ray diffraction technology, Scintag stands at the forefront with:

- Highest resolution powder diffractometers
- Controlled-temperature XRD
- Controlled-atmosphere XRD
- Multi-user, multi-tasking operation
- Solid-state detectors

So, for the latest innovations in powder diffraction, there's really only one choice: Scintag. But don't take our word for it. Contact us today for our full-color brochure and a complete system demonstration, and judge for yourself.



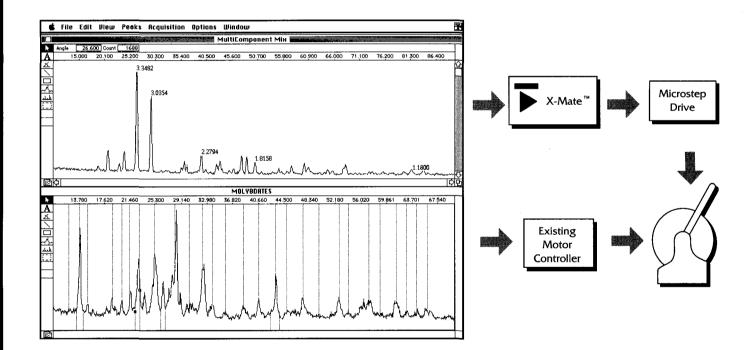
# **ThetaPlus**®

# Rebuild! Upgrade! Modernize!

# **A New Generation in X-ray Diffraction**

# **Precise X-ray diffractometer automation:**

- Search/Match incorporates = Helios Software, Inc. = MacPDF<sup>TM</sup> for JCPDS database CD-ROM access.
- X-Mate controller provides true background acquisition.
- Custom Microstep driver gives smooth, reproducible two-theta movement.
- Convenient user interface employs the enhanced graphics expected from the Macintosh II.



# Is your present system automated but outdated?

# ThetaPlus augments your diffractometer in two ways:

- Upgrade to our Microstep drive to increase two-theta resolution up to ten-fold without changing the existing stepping motor -*OR*-
- **Replace** only the outmoded computer and software by communicating directly with the existing motor controller.

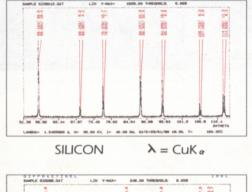
# We make your instruments perform!

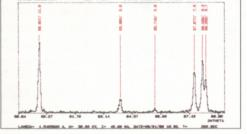
Dapple Systems, 355 W. Olive Avenue, Suite 100, Sunnyvale, CA 94086 Tel: (408) 733-3283 - Fax: (408) 736-2350

# THE CHOICE OF THE FUTURE **SIMULTANEOUS XRD** OVER 120° - 2 THETA - FAST - ACCURATE - RELIABLE -



CPS 120 MOUNTED ON TGS (TRANSMISSION AND REFLECTION MODE)





QUARTZ Si O, MONOCHROMATOR : QUARTZ



FAST DIFFRACTOMETER

ACCESSORIES : **CRYOSTAT - FURNACE - SAMPLE SPINNER -AUTOMATIC SAMPLE CHANGER - and** X-RAY GENERATOR etc...

**APPLICATIONS:** POWDER, STRESS, and TEXTURE WITH **MATCHING SOFTWARE** 

ine

12, avenue de Scandinavie or: P.O. Box 147 91953 LES ULIS CEDEX FRANCE PHONE 33 (1) 69.86.13.30 FAX 33 (1) 69.86 14 19 **TELEX 603965** 

Stratham, NH 03885 PHONE (603) 778-9161 FAX (603) 778-9171

# ASK FOR MORE INFORMATION AND ADDRESS OF OUR REPRESENTATIVE IN YOUR COUNTRY

# Expand your x-ray diffraction capabilities — not your overhead.

Whether you just need services or your XRD lab is on "overload," IC Laboratories provides every testing service and advanced capability you need in qualitative or quantitative x-ray diffraction analysis — from austenite to zeolites, from air filters to thin films. You are assured of rapid turn-around of results — as little as 48 hours — because IC Labs is one of the most highly automated commercial labs in the U.S., with knowledgeable personnel ready to address all your applications. For a copy of our technical prospectus, contact IC Laboratories.

# IC Laboratories

Post Office Box 721 Amawalk, New York 10501 (914) 962-2477

# We're the Specialists in XRD

For 1992/93 from ICDD...





# In all current media

CD-ROM & Mag Tape... Microfiche ... Book Over 2000 new &/or updated entries in PDF-1 and PDF-2†



# Electron Diffraction

# Data Base

# (NIST/Sandia/ICDD)

Crystallographic & chemical data on over 71,000 crystalline materials.†



# Crystal Data



# Crystallographic & chemical data on over 170,000 crystalline materials\*

†Available for IBM-PC compatibles, VAX & Macintosh \*Available for IBM-PC compatibles & VAX



International Centre for Diffraction Data 1601 Park Lane, Swarthmore, PA 19081 USA (215) 328-9400 Telex: 847170

# The source of XRD excellence

Philips pioneered the design of the modern x-ray diffraction tube. We set the original standards, and we continue to set the pace in innovation and performance.

Today, you can choose from a comprehensive range of sources to meet virtually any application need. Top quality tubes that will help you achieve better results — even if you're not using a Philips diffractometer.

Seven anode types — Cu, W, Mo, Co, Fe, Cr and Ag — are available as standard, in four different focal versions. And you can specify other anodes or special thin-window executions, to meet your precise application needs.

Count on the assurance of a 2500-hour guarantee for all tubes — plus super-fast delivery by the worldwide Philips organisation.

For more information, contact:

Philips Analytical X-Ray Lelyweg 1, 7602 EA Almelo, The Netherlands Tel: (05490) 39428, Fax:(05490) 39598


Philips Electronic Instruments Inc. 85 McKee Drive, Mahwah, NJ 07430, USA Tel: (201) 529 3800 Fax: (201) 529 2252

# Philips Analytical X-Ray. The first name in x-ray diffraction



# International Centre for Diffraction Data

Newtown Square Corporate Campus 12 Campus Boulevard Newtown Square, Pennsylvania, 19073-3273, U.S.A. Phone 215/325-9810 • FAX 215/325-9823 • Internet INFORMATION@ICDD.COM



## INTERNATIONAL CENTRE FOR DIFFRACTION DATA CRYSTALLOGRAPHY SCHOLARSHIP AWARDS

The science of crystallography has played a key role in the development of X-ray diffraction, electron diffraction and neutron diffraction for the elucidation of the atomic structure of matter. Crystallography is an interdisciplinary branch of science taught in departments of physics, chemistry, geology, molecular biology, metallurgy, and materials science. To encourage promising graduate students to pursue crystallographically-oriented research, the International Centre has established a Crystallography Scholarship Fund. While the Ewald Prize is awarded every three years to an internationally recognized crystallographer, little effort has been made by science departments to cultivate aspiring crystallographers. Convinced of the beneficial, scientific impact of the proposed scholarships for crystallographically-oriented research, the ICDD has solicited funds from private and industrial sectors to support this program. The ICDD awarded two scholarships in 1992 and two in 1993. Applications for the 1994 awards must be received by ICDD no later than 31 October 1993.

<u>Qualifications</u> for the applicants: The applicant should be a graduate student with major interest in crystallography (crystal structure analysis, crystal morphology, modulated structures, correlation of atomic structure with physical properties, systematic classification of crystal structures, phase identification and materials characterization). There are no restrictions on country, race, age, or sex. The term of the scholarship is one year. Application for one renewal may be made by the recipient at the end of the first year. Because a limited number of scholarships are awarded, renewal applications will be considered on a competitive basis in conjunction with all applications that have been submitted up to the closing date.

#### Submit:

- a. A one-page proposal by the graduate student describing the type of crystallographic research to be partially supported by scholarship.
- b. A supportive letter from the sponsoring professor of an accredited university or an institute of technology.

<u>Restrictions</u> on the scholarship fund:

- a. The scholarship stipend of \$2,000 is to be used by the graduate student to help defray tuition and laboratory fees. A portion of the stipend may be applied to registration fees to accredited scientific meetings related to crystallography.
- b. No more than one scholarship will be awarded to any one accredited institution per year.
- c. The funds of the scholarship are not to be used for travel.

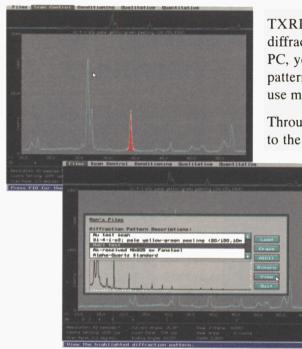
The awarding of the scholarships shall be administered by a committee consisting of the ICDD Chairman, the Chairman of the ICDD Technical Committee, and the Chairman of the ICDD Education Subcommittee. One or more accredited professors (with no conflicts of interest) may be invited to assist in the selection of successful candidates.

Applications must be received by 31 October 1993. Please mail to:

Secretary, International Centre for Diffraction Data Newtown Square Corporate Campus 12 Campus Boulevard Newtown Square, PA 19073-3273

# **Introducing TXRD 3.5**

# The Tasker Applications X-Ray Diffraction Data Acquisition Platform



TXRD 3.5 brings you low cost semi-automation of manual diffractometers, but as a fully integrated analysis platform for the PC, you'll find it to be much more. All of your x-ray diffraction pattern analysis needs are a mouse click away with a simple-to-use menu-driven environment.

Through an intelligently designed user-interface, DOS is invisible to the user. And by packing sophisticated peak location and area

measurement functions together with pattern conditioning routines, the basic platform may be all you'll ever need. Additional fully integrated modules provide search/match access to the JCPDS database, Rietveld analysis, cell refinement, profile refinement, and much more.

With the expert personalized service provided by Tasker Applications, TXRD 3.5 can be customized to provide for your special needs.



1 Mack Street, Suite 4, Kingston, Ontario, Canada K7L 1N7 Telephone: (613) 546-1130

# Grants-in-Aid from the International Centre for Diffraction Data



Each year, the International Centre for Diffraction Data (ICDD) extends financial support in the form of Grants-in-Aid to a limited number of institutions worldwide. These grants are for the provision of high quality, demonstrably useful X-ray powder reference patterns. They are intended to supplement existing funded projects involving the preparation and recording of data from new materials.


Grant-in-Aid proposals will be considered from any qualified investigator who can demonstrate expertise in the preparation of high quality powder diffraction patterns, or in the synthesis of high purity materials. Proposals addressing the current needs of the **Powder Diffraction File** are given highest priority.

Grant-in-Aid recipients are required to prepare biannual reports on progress. The renewal of a grant beyond a given year is contingent upon satisfactory performance. Proposals should be submitted in accordance with specified guidelines available through ICDD. New proposals are due at ICDD by 31 December of each year with final decisions generally reached in March. All grants become effective the beginning of the ICDD fiscal year, 1 April, and conclude 31 December.

Proposals and requests for guidelines for the preparation of grant proposals should be addressed to:

Ms. Theresa MaguireTelephone: 215-325-9814International Centre for Diffraction DataFAX: 215-325-982312 Campus Boulevard, Newtown Square, PA 19073-3273Internet: MAGUIRE@ICDD.COM

# The first diffractometer that understands your back and cares for your head.



When redesigning the diffractometer, we didn't stop at the ceramic x-ray tube. Neither at the optically encoded goniometer. Nor at the fully computer controlled optics. We also decided to build a diffractometer that really cares for the people who work with it.

The result can be seen in the console, a combination of user convenience and x-ray safety. 12 mm thick steel keeps the x-rays safely inside. The goniometer is placed so that the tallest Swede as well as the daintiest Asian lady can work without hurting their backs. The interlocked doors are integrated in the roof. Don't worry about bumping your head. You may call that ergonomy. We call it the new X'Pert-MPD. From Philips – of course.

To look inside, please contact


Philips Analytical X-Ray Lelyweg 1, 7602 EA Almelo, the Netherlands tel. +31 5490 39911, fax +31 5490 39598.

Philips Electronic Instruments Inc 85 McKee Drive, MAHWAH NJ 07430 USA tel. (201) 529 3800, fax (201) 529 2252.



# **COMPUTERS IN PHYSICS** New features, new departments, and expanded coverage of the latest techniques and applications

Editor: Lewis M. Holmes, American Institute of Physics



*Computers in Physics* keeps you up to date on computing in research and education. It provides scientists and engineers with the latest information on techniques, applications, products, publications, and services for the laboratory, classroom, and office.

Published six times a year, this full-color publication offers a high-interest mix of science and engineer-

ing-based feature stories, a substantial peer-reviewed journal section, how-to columns, informative product news and reviews, and timely articles that provide a balanced perspective on the latest methodologies and applications.

Each issue helps readers get the most out of their hardware and software with hands-on columns: **Computers in Physics Education, Computer Simulations, Books, Visualization, New Products,** and **Product Reviews.** 

# **NEW DEPARTMENTS IN 1993:**

## Computers in Experimental Physics

James R. Matey, member of the technical staff at the David Sarnoff Research Center and former chair of AIP's Instrument and Measurement Science Group examines experimental design, standard bus architectures for data collection, networks, analog to digital conversion, guidelines for software reliability and reusability, and software drivers to control data-acquisition hardware.

#### Practical Numerical Algorithms

William J. Thompson, professor of physics at the University of North Carolina and author of *Computing for Scientists and Engineers*, shows readers how to design efficient algorithms that handle everything from estimating errors by simulation to compressing data to optimizing parameters.

## Scientific Programming

Paul F. Dubois, Chief Computer Scientist, Computational Physics Division, LLNL, guides readers through the intricacies of portability between workstations and supercomputers, object-oriented programming, programming tools and applications generators, new languages, scientific databases, and distributed and parallel processing.

**Special Offer!** Subscribe now and qualify for **one FREE issue** of *Computers in Physics*. You will receive one full year's subscription of six bimonthly issues plus one extra issue for only \$60.00 (\$50.00 for qualified members).

ORDER FORM				
FOR EVEN FASTER SERVICE, CALL 516-576-2288 OR 1-800-344-6902 TO ORDER YOUR SUBSCRIPTION. COMPUTERS IN PHYSICS (ISSN 0894-1866)				
<ul> <li>□ Please enter my subscription (six issues), and send me one FREE issue for a total of seven issues. Please start my subscription with the following issue: □ Jan/Feb</li> <li>□ Mar/Apr □ May/Jun □ Jul/Aug □ Sep/Oct □ Nov/Dec</li> </ul>	Name			
Enter my Member/Affiliated Member subscription*	Address			
<ul> <li>U.S. \$50.00</li> <li>Non-U.S. (Surface) \$60.00</li> <li>Non-U.S. (Air) \$70.00</li> <li>Members in the Western Hemisphere receive surface freight delivery. Air freight is optional to member subscribers in Europe, Middle East,</li> </ul>	City/State/Zip Country			
Asia and Oceania.	Signature (Order invalid unless signed			
Enter my individual subscription for personal use only	Draw checks on U.S. banks only, payable to American Institute of Physics.			
□ Can./Mex./Cen. & S. America/Carib. (Surface) \$70.00 □ Other Non-U.S. (Air) \$80.00	Offer good for individuals only. Please allow 6-8 weeks for delivery. * Member subscription rates apply to individuals who belong to one or			
Enter a subscription for my institution/company	more of AIP's member or affiliated societies and are for personal use only.			
Can./Mex./Cen. & S. America/Carib. \$260.00	Please indicate your affiliation:			
Other Non-U.S. (Air) \$270.00 Air freight is included for all institutions and companies outside North and South America.	Please mail to:			
☐ Bill me ☐ Payment Enclosed ☐ Bill my credit card. ☐ AMEX ☐ VISA ☐ MasterCard	AMERICAN INSTITUTE Subscription Department			
Account Number Exp. Date	OFPHYSICS         335 East 45th St.           New York, N.Y. 10017, USA         9369			

# AIP's Masters of Modern Physics

A Continuing Series Written by the Physicists Who Shape Our Time Series Editor: Robert N. Ubell



In this fascinating and accessible tour of the stars, noted writer and speaker Virginia Trimble takes us on an exciting odyssey back in time, out in space, and finally down to earth again. It begins in the Fertile Crescent and the debate over the purpose of the unique air shafts burrowed through Cheops pyramid. Trimble then guides us through our vast, astonishing universe, providing a close-up look at the formation of galaxies, a glimpse into the lives and deaths of stars, and thoughts on the elusive nature of dark matter. We are brough back to earth with a sobering examination of the obstacles that lie in the path of scientific research today.

An Astronomy Book Club selection. 1992, 336 pages, illustrated, ISBN 0-88318-792-2, cloth, \$24.95

## THE EYE OF HEAVEN

Ptolemy, Copernicus, Kepler Owen Gingerich, Smithsonian Astrophysical Laboratory, Harvard University

In this provocative collection, internationally respected physicist and tireless sleuth Owen Gingerich focuses on the transformation of astronomy from Ptolemy's geocentrism to Kepler's remolding of Copernican cosmology. Several of Gingerich's favorite themes are illuminated: the importance of historical context in the study of science, the careful examination of work habits as a key to understanding, and the role of creativity and artistry in science. The work includes Dr. Gingerich's influential essay on crisis versus aesthetic in the Copernican revolution, a thought-provoking look at Newton's *Principia* as a work of art, and one of Gingerich's most popular pieces, "The Computer versus Kepler."

A Library of Science and Astronomy Book Club selection. 1993, 320 pages, illustrated, ISBN 0-88318-863-5, cloth, \$24.95

#### IN THE SHADOW OF THE BOMB Physics and Arms Control

Sidney D. Drell, Stanford Linear Accelerator Center

In the Shadow of the Bomb probes the theoretical constraints that underlie policy questions, addresses past and developing themes in the arms control and national security debate, and discusses the underpinnings and morality of nuclear deterence. You'll read Drell's personal reminiscences of friends and colleagues, including Wolfgang K.H. Panofsky, T.D. Lee, and Victor F. Weisskopf. In addition, you'll find several essays devoted to Andrei Sakharov, with whom Drell enjoyed a close relationship.

1993, 322 pages, illustrated, ISBN 1-56396-058-3, cloth, \$29.95

# Forthcoming titles

#### AT HOME IN THE UNIVERSE John A. Wheeler, Princeton University

Colleague and confidant of Einstein and Bohr and pioneer of nuclear fission—John A. Wheeler is one of our most original and profound thinkers. Here is a feast of engaging essays formed of reminiscence, science, and conjecture. *At Home in the Universe* is an unforgettable journey through the mind and memory of one of the century's great physicists.

A Library of Science selection. September 1993, 300 pages, illustrated, ISBN 0-88318-862-7, cloth, \$24.95

THE ROAD FROM LOS ALAMOS Hans A. Bethe 0-88318-707-8.524 95

NUCLEAR REACTIONS Science and Trans-Science Alvin M. Weinberg 0-88318-861-9, \$24.95 PARTICLES AND POLICY Wolfgang K. H. Panofsky, Stanford Linear Accelerator Center

This collection of papers by one of the giants of 20th-century physics is written for nonspecialists and focuses on the discoveries and meaning of particle physics and on arms control policies with which the author was highly engaged. In both areas, Dr. Panofsky defines central issues of science and science policy in our time. November 1993, 330 pages, illustrated, ISBN 1-56396-060-5, cloth, \$29.95

# <u>Previous volumes</u>


THE CHARM OF PHYSICS Sheldon L. Glashow 0-88318-708-6, \$24.95

CITIZEN SCIENTIST Frank von Hippel 0-88318-709-4, \$24.95

To order call toll-free **1-800-488-BOOK** (in Vermont, 802-878-0315, fax, 802-878-1102) or write: American Institute of Physics • c/o AIDC • 64 Depot Road • Colchester, VT 05446

AIP

Members of AIP Member Societies are entitled to a 20% discount on books purchased for personal use.



Sidney

Owen Gingerich The Eye of Heaven Ptolemy, Copernicus, Kepler



A ready reference for scientific problem-solving...

# A Physicist's Desk Reference The Second Edition of Physics Vade Mecum

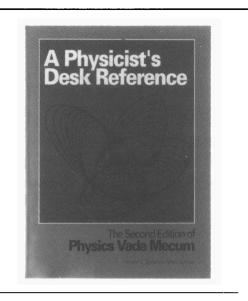
Herbert L. Anderson, Editor-in-Chief

356 pages. Index.

Hardcover. ISBN 0-88318-629-2. \$70.00list price/\$56.00member price.\* Paperback. ISBN 0-88318-610-1. \$45.00list price/\$36.00member price.\*

An updated and expanded edition of the bestselling *Physics Vade Mecum*, **A Physicist's Desk Reference** is a compact, comprehensive storehouse of the most useful information, formulas, numerical data, definitions, and references grouped by discipline. Designed for fast and easy access to data with minimal searching, this reference saves time and effort in solving a wide range of scientific and technical problems.

This new edition features added material, such as new information on high  $T_c$  superconductivity, and major revisions in the chapters on energy, elementary particles, and surface physics. A complete listing of physics data centers is now included and the general section on physical constants and recommended symbols has been enhanced. The recompiled index is more than twice the size of the original and affords even more efficient use of this quick-reference tool.



#### Available at Select Bookstores! Or Call Toll-Free 1-800-488-BOOK (In Vermont 802-878-0315).



American Institute of Physics Marketing and Sales Division 335 East 45th Street New York, NY 10017-3483

\* Member rates are for members of AIP's Member Societies and are only available directly from AIP. To order books at member rates, please use the Toll-Free number.

Prices are subject to change without notice

5/91

# **INDEX TO ADVERTISERS**

AIP Marketing A 13, A14, A15	, A16
Charles Supper	A4
Dapple	A6
The Gem Dugout	A4
ICDDA4, A8, A10, A11,Co	over 3
IC Labs	A8
INEL	A7
Philips AnalyticaA9, A12, Co	over 4
PSI	A1
Scintag, Inc	
Seifert X-Ray CorpCo	over 2
Spex	
Tasker Applications	A11

**Advertising Sales Office** 

American Institute of Physics 335 East 45th Street New York, NY 10017 Telephone: (212) 661-9260 Telex 960 983 Answer AMINSTPHYS NYK Advertising Fax (212) 661-2036

Advertising Manager Edward P. Greeley

Asst. Advertising Managers Constance R. Cannon Arnie W. Schweitzer Advertising Sales Representatives Robert G. Finnegan Lois Kimmelman

Production Janey Dean

# NEW FROM AIP PRESS

# "MOST OF THE GOOD STUFF"

MEMORIES OF RICHARD FEYNMAN

Edited by Laurie M. Brown, Northwestern University, and John S. Rigden, American Institute of Physics

These prose portraits by the friends and co-workers who knew Richard Feynman best introduce you to the precocious grad student at Princeton, the young scholar at Los Alamos and Cornell, the research physicist at Cal Tech, and the mature mentor to so many of today's scientists. John Wheeler, Freeman Dyson, Hans Bethe, Julian Schwinger, Murray Gell-Mann, Joan Feynman and others offer intimate reminiscences of one of the most unique figures in physics, as well as perceptive explanations of his trailblazing work.

1993, 300 pages, illustrated ISBN 0-88318-870-8, cloth \$30.00 Members \$24.00

# TIME MACHINES

TIME TRAVEL IN PHYSICS,

METAPHYSICS, AND SCIENCE FICTION

#### Paul J. Nahin, University of New Hampshire

In this lively, nontechnical work, you'll learn how time travel has been portrayed in fiction from the 18th century to the present—and how recent work on spacetime, hyperspace, the fourth dimension and wormholes is bringing serious attention to what was once dismissed as sheer fantasy. Includes technical appendices—requiring only calculus—for those with a mathematical bent. Nahin surveys nearly every time-travel story ever written and includes a definitive bibliography on the scientific literature of time travel.

1993, 512 pages, illustrated ISBN 0-88318-935-6, cloth \$39.00 Members \$31.20

# THE RISE AND FALL OF THE FIFTH FORCE

#### Allan Franklin, University of Colorado


Reading like a detective story, this work discloses the curious history of the dramatic rise and swift fall of the concept of the "Fifth Force," a proposed modification of Newton's Law of Universal Gravitation and one of the most heralded and publicized physics theories in recent memory. While discussing the origin and fate of this short-lived concept, the author provides a fascinating analysis of the ways in which scientific hypotheses in general are promulgated and pursued.


1993, 150 pages ISBN 1-56396-119-9, cloth \$30.00 Members \$24.00


# To order, call 1-800-488-BOOK

In Vermont, 802-878-0315 Fax: 802-878-1102 Or mail check or PO (including \$2.75 for shipping) to:

> American Institute of Physics c/o AIDC • 64 Depot Road Colchester, VT 05446







#### Members of AIP Member Societies are entitled to a 20% discount.

To qualify, please indicate your affiliation when ordering: APS/OSA/ASA/SoR/AAPT/ACA/AAS/AAPM/AVS/AGU/SPS.

