The Journal of Laryngology and Otology

EDITED BY
WALTER HOWARTH

WITH THE ASSISTANCE OF W. M. MOLLISON

Contents

EMIL FROESCHELS

CONTRIBUTIONS TO FUNCTIONAL PATHOLOGY OF THE EAR—III. CLINICAL BEARING OF DIFFERENTIATION BETWEEN SENSITIVITY AND EFFICIENCY OF THE EAR, WITH SPECIAL REFERENCE TO VESTIBULAR TONUS

F. KOBRAK

DISEASE OF THE CERVICAL SPINE IN LARYNGOLOGICAL PRACTICE

. M. SPENCER HARRISON

London

Headley Brothers

109 Kingsway, W.C.2

The Journal of Laryngology and Otology

(Founded in 1887 by Morell Mackenzie and Norris Wolfenden)

EDITED BY WALTER HOWARTH

ASSISTED BY
W. M. MOLLISON

- 1. Original Articles are accepted on the condition that they have not been published elsewhere.
- 2. Manuscripts should be typewritten, on one side only of the paper, and well spaced.
- 3. Galley proofs and engraver's proofs of illustrations are sent to the author. Corrections, which should be kept to a minimum, must be clearly marked and no additional matter added.
- 4. Orders for reprints should be sent when returning galley proofs, and for this purpose special forms are supplied, on which the price of the reprints is stated.
- 5. Authors of Original Communications on Oto-Laryngology in other Journals are invited to send a copy, or two reprints, to the Journal of Laryngology. If they are willing, at the same time, to submit their own abstract (in English, French, Italian, or German) it will be welcomed.
- 6. Editorial Communications may be addressed to THE EDITOR, Journal of Laryngology, c/o HEADLEY BROTHERS, 109 Kingsway, London, W.C.2.
- 7. The Annual Subscription commencing with the January issue is Two Pounds sterling, post free, and is payable in advance.
- 8. Single copies, both of the present and the previous series, are on sale at Four Shillings each.
- 9. All Subscriptions, advertising and business communications should be sent to the Publishers, Headney Brothers, 109 Kingsway, London, W.C.2.

United States of America

Orders for this Journal may be sent either through a local bookseller, or to Messrs. G. E. Stechert & Co., 31-33 East 10th Street, New York, or may be sent direct to the Publishers, Headley Brothers, 109 Kingsway, London, W.C.2, England.

'SONERYL'

TRADE MARK

BRAND

butobarbitone

for insomnia and anxiety states

At the present time the practitioner is faced with an increasing number of patients suffering from insomnia and anxiety states. These cases are adequately treated by the discriminate prescribing of 'Soneryl.' Being rapidly eliminated, this product seldom gives rise to post-hypnotic dullness, and so enables the patient to go about his work refreshed in mind and body. 'Soneryl' may be taken over lengthy periods without the danger of habit formation.



MANUFACTURED BY

MAY & BAKER LTD.

DISTRIBUTORS

PHARMACEUTICAL SPECIALITIES (MAY & BAKER) LTD., DAGENHAM

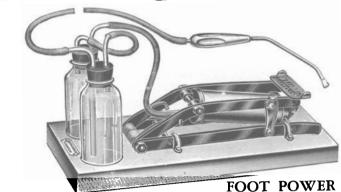
7098







SUCTION APPARATUS

Particulars on application





WATER



DOWN BROS., LTD.

Correspondence: 23 PARK HILL RISE, CROYDON

Telephone: Croydon 6133, 6134, 6135

Showrooms: 22a CAVENDISH SQUARE, LONDON, W.1
Telephone: MAYFAIR 0406

PRESCRIBE THE EASY EFFECTIVE METHOD

When spraying, the patient can hold his head in a natural position, yet the solution spreads throughout the nasal cavity, assuring thorough treatment. Effective dropper-application, on the other hand, requires a complicated posture technique which patients are apt to neglect in home treatment.





DeVilbissATOMIZERS



ATOMIZER?

These illustrations, which are based on X-ray research, clearly demonstrate the advantages of the atomizer as compared with the dropper

The AEROGRAPH Co., Ltd., Lower Sydenham, London, S.E.26

Sole Distributors of DeVilbiss Products in the United Kingdom.

Telephones: Sydenham 6060—8 Lines.

cvs-149

NOW READY

THE ACOUSTIC METHOD

For the Training of the Deaf and Hard-of-Hearing Child By MAX A. GOLDSTEIN, M.D., LL.D.

This Volume contains 244 pages; 50 illustrations
Textile Leather (Waterproof) Binding
\$3.00 Postage Prepaid

Twelve chapters, including Evolution of the Acoustic Method — Definition and Principles of the Acoustic Method — The Practice of the Acoustic Method — The Pupil: (1) The Deaf Child; (2) The Hard-of-Hearing Child; (3) The Pre-School Deaf Child — The Teacher — Case Recording — Tests of Hearing — Audiometers — The Audiogram — Hearing Aids — Tactile Training — Anatomy of the Ear.

Published by THE LARYNGOSCOPE PRESS 640 South Kingshighway St. Louis, Mo.



SHORTENS THE COURSE OF INFECTION AND AVERTS SEQUELÆ TO COLDS



(A suspension of micro-crystalline ('Mickraform') sulphathiazole, 5%, in an isotonic solution of 'Paredrinex,' 1%).

- 'Sulfex'* has proved strikingly effective, both with adults and children, in the treatment of nasal and sinus infections—especially those secondary to common colds. Nasopharyngeal sore throat often responds to 'Sulfex' within twenty-four hours. The suspension has the following advantages:—
- (1) **PROLONGED BACTERIOSTASIS.** The 'Mickraform'* crystals of free sulphathiazole are not quickly washed away, but form an even frosting over the nasal mucosa, thus providing prolonged bacteriostasis precisely where it is needed most.
- (2) NON-STIMULATING VASOCONSTRICTION. While 'Paredrinex'* exerts a rapid and complete shrinking action, it does not produce nervous side-effects such as restlessness and insomnia.
- (3) THERAPEUTICALLY IDEAL pH (5.5 to 6.5). 'Sulfex' does not cause stinging or irritation. Its slightly acid pH range is identical with that of normal nasal secretions.

Available, on prescription only, in 1-oz. bottles with dropper.

Price 5/1 including P.T. Special 8-oz. pack for hospitals.


Samples and further details on signed request of physicians.

MENLEY & JAMES LIMITED

123, COLDHARBOUR LANE, LONDON, S.E. 5

For Smith, Kline & French Laboratories, owners of the Trade Marks*

PS 2



We do not claim to provide the answer—even if one were required. We can however solve a more important problem: "How deaf is your patient"—for the Marconi Acuity Meter scientifically assesses the degree of each patient's deafness. The original instrument, already adopted by leading otologists, represented a marked development in diagnostic technique. With the inevitable war-time increase in deafness, the production to-day of an improved design is appropriately timed. For present or post-war rehabilitation, a limited number of these instruments, type TF444A, are available, subject to the approval of the appropriate authority. Please write for further particulars.



ELECTRA HOUSE · VICTORIA EMBANKMENT · LONDON · WC2

CONTENTS

	PAGE
Experiences of a Bloodless Treatment for Recurrens- Paralysis. Emil Froeschels (New York)	347
Contributions to Functional Pathology of the Ear—III. Clinical Bearing of Differentiation between Sensitivity and Efficiency of the Ear, with Special	•
REFERENCE TO VESTIBULAR TONUS. F. Kobrak (London)	359
DISEASE OF THE CERVICAL SPINE IN LARYNGOLOGICAL PRACTICE.	
M. Spencer Harrison (London)	391

THE ROYAL NATIONAL THROAT, NOSE & EAR HOSPITAL

Incorporating

GOLDEN SQUARE
THROAT, NOSE & EAR HOSPITAL
Nr. PICCADILLY CIRCUS, W.1

CENTRAL LONDON THROAT, NOSE & EAR HOSPITAL GRAY'S INN ROAD, W.C.x

HONORARY MEDICAL STAFF

SURGEONS: Mr. F. W. Warkyn-Thomas; Mr. F. C. Ormerod; Mr. A. R. Dingley; Mr. C. Gill-Carey; Mr. J. D. McLaggan; Mr. G. H. Howells; Mr. S. A. Beards; Mr. N. Asherson; Mr. J. F. Simpson; Mr. J. C. Hogg; Mr. W. G. Scott-Brown; Mr. Roydon Peacock.

ASSISTANT SURGEONS: Mr. Maxwell Ellis; Mr. Gavin Livingstone; Mr. S. E. Birdsall; Mr. W. S. McKenzie; Mr. Anthony Raddiffe.
PHYSICIANS: Dr. C. E. Lakin; Dr. T. Jenner Hoskin;

Dr. Norman Rusby; Dr. Lee Lander.

GENERAL SURGEONS: Mr. L. E. C. Norbury;

GENERAL SURGEONS: Mr. L. E. C. Norbury; Mr. A. Dickson-Wright. NEUROLOGISTS: Dr. C. P. Symonds; Dr. L. R.

Yealland.

OPHTHALMIC SURGEONS: Mr. David Heron; Mr. F. A. Williamson-Noble.

RADIOLOGISTS: Dr. H. Graham Hodgson; Dr. Edith Hope.

PATHOLOGISTS: Dr. H. A. Lucas; Dr. J. Boycott.

DENTAL SURGEON: Mr. Douglas Hallon.

ANÆSTHETISTS: Dr. A. W. Matthew; Dr. T. B. Vaile, Dr. Reginald Karn; Dr. A. F. Whyte; Dr. J. H. T. Challis; Dr. G. Hochschild; Dr. R. Blair Gould; Dr. W. Mushin; Dr. R. T. Broad.

OFFICER i/c SPEECH DEFECTS CLINIC: Miss B. M. Oldrey.

CLINICAL INSTRUCTION

Clinical instruction in the Diagnosis and Treatment of Diseases of the Ear, Nose and Throat is given in the Out-patient Department of both Hospitals from 2 to 5 p.m. daily (except Saturdays) and in the In-patient Operating Theatres.

Practitioners and Medical Students are admitted to the practice of the Hospital as Post-Graduates.

Clinical Assistants, whose duty it is to assist the staff, are appointed as vacancies occur.

For further information apply to the Dean.