Room Acoustics of Mycelium Textiles – the Myx Sail at the Danish Design Museum

Albert Dwan¹, Jonas Edvard Nielsen², Dr. Jan Wurm³

¹Arup Deutschland Berlin

²Jonas Edvard Studio Copenhagen

³Arup Deutschland Berlin / KU Leuven

Abstract

Taking the Myx Sail displayed at the Danish Design Museum as a case study, this article investigates the room acoustics of an architectural installation made of Mycelium Textiles. Mycelium Textiles represent a novel typology of mycelium based composites (MBC). The Myx Sail absorbers are grown on a composition of different layers of plant fibers combining woven jute textile with hemp mat and loose wood wool substrate enhancing the mechanical and acoustic properties of the composite.

Two complementary acoustic tests were conducted to measure the absorbing properties of the mycelium material and its effects on the acoustics of the exhibition hall. The results show that the sail acts effectively as an acoustic absorber especially in higher range of frequencies , reducing the reverberation time and improving speech intelligibility. The effect of the sail on the overall room acoustics is especially effective, if the sound source is placed directly underneath the sail. The results of a complementary survey amongst visitors on their subjective perception of comfort and well-being however indicate that the degree to which a grown surface (and by extension, a grown building) is perceived positively or negatively depends on the relationship the individual has with Nature.

This peer-reviewed article has been accepted for publication but not yet copyedited or typeset, and so may be subject to change during the production process. The article is considered published and may be cited using its DOI.

10.1017/btd.2024.2

© The Author(s), 2024. Published by Cambridge University Press.

This is an Open Access article, distributed under the terms of the Creative Commons Attribution-NonCommercial-NoDerivatives licence (http://creativecommons.org/licenses/by-nc-nd/4.0/), which permits non-commercial re-use, distribution, and reproduction in any medium, provided the original work is unaltered and is properly cited. The written permission of Cambridge University Press must be obtained for commercial re-use or in order to create a derivative work.

1 Introduction

1.1 Would a grown building be comfortable to live in? And how would it sound?

If we could grow a building, the built environment would not only become a product of our living environment but – at least during the growth stage – be part of the natural cycle and the underlying bio-chemical processes. During the bio-fabrication of the structure, living agents would transform water, nutrients and energy into materials. Such a circular bio-construction process would not only be waste free as all natural residues of one process become nutrients for another, but it would also potentially generate an ecological gain, such as capturing anthropogenic carbon from the atmosphere, or absorbing toxicants from contaminated soils. In this understanding, the ability to grow buildings would be a key enabler to restore and regenerate the health of the living environment of our planet following the principles of the emerging paradigm of regenerative design (Armstrong 2023). This article investigates in what ways such bio-fabricated enclosures could also tangibly contribute to healthy living environments focusing on the acoustic comfort of a grown living space, based on the case study of the Myx Sail installation at the Danish Design Museum in Copenhagen.

1.2 Mycelium Based Composites (MBC)

Mycelium Based composites (MBC) are one of the most extensively researched biofabricated building materials today. MBC are produced by inoculating a substrate of lignocellulose, often consisting of plant biomass and residues, with fungal spores. In a controlled humid and warm environment, the hyphae, the vegetative part of the fungi, spread across the substrate, branching in all three dimensions, binding the plant fibers of the substrate together. A heat treatment stabilizes the bio-composite material and stops growth before fruiting takes place. Replicable growth protocols, composition and processing of substrates and moulding techniques have been established to produce MBC performative building materials (Elsacker 2021) with generally a very limited environmental impact (Livne 2022). Due to their porous fibrous structure and low density, MBC have been successfully introduced in the market as acoustic absorbers by different companies such as mogu (MOGU 2023). Composition strategies have been developed and tested to improve the limited mechanical performance of MBC and widen potential application fields (Rigobello 2022).

1.3 Mycelium Textiles and the Myx Sail at Danish Design Museum

In contrast to fabricating discrete MBC components such as bricks or panels Designer Jonas Edvard has developed a technique of "Mycelium Textiles" that does not work with discrete MBC components but employs fiber mats as a growth substrate (Jonas Edvard Studio 2023).

Currently larger scale mycelium structures incorporating textiles are being developed and investigated, such as the BioKnit installation incorporating textiles for permanent formwork (Kaiser 2023). The Myx Sail is one the biggest structures of Mycelium Textiles to date, designed in collaboration with Arup and displayed at the Design Museum (DDM) in Copenhagen as part of the exhibition "The Future is present" curated by Pernille Stockmarr. It is 3 m wide, 4 m long and has a bow of approx. 0,15 m to 0,25 m. It is composed of 24 mycelium panels of 1 m x 0,5 m. The panels are suspended off the ceiling approx. 2,5 m to 3 m from the floor shaping a continuous concave absorbing surface (see Figure 1).

The production of the panels started early spring 2021. The exhibition was opened in June 2022 and is scheduled to last until end of 2024. To date, the installation has been moved once resulting in two different configurations. The modular and flexible structure can enable different configurations in the future to adopt to the specific architectural settings on site.

The installation was designed to showcase the acoustic properties of a grown mycelium composite surface. The selection of materials for the Myx Sail is informed by an initial research on the acoustic properties of MBC, which was carried out by Jonas Edvard and Arup in 2020-21, funded by Fritz und Trude Fortmann Stiftung (Edvard 2023). Based on an extensive research of more than 250 samples of fibrous plant materials, differing in size, composition and principal acoustic absorbance, a selection of 20 MBC combinations was tested at the TU Berlin to characterize the acoustic absorption through an impedance tube test based on ISO 10534-2.

This article investigates in what ways the installation of the composite sail contributes to the acoustic comfort of the exhibition space. Based on taken acoustic measurements on site the absorption factors of the installation are quantified. In addition the subjective perception of the visitors is captured through an online survey. Both presented data sets are interpreted to assess the acoustic qualities and comfort of a grown enclosure made of MBC.

2 Methods

2.1 Introduction

The installation of the Myx Sail display at the Danish Design Museum offered a unique opportunity to study acoustic interactions between a large absorber surface of MBC and a public environment, through a diversity of investigative methods. The positioning of the sail at one end of an exhibition hall allowed for a physical investigation of its acoustic properties, such as the degree to which it dampens reverberation or reduces noise levels in the room (see Figure 7). Additionally, data on the exhibition visitors' thoughts and impressions of the mycelium sail could be gathered through a public survey. These two sets of data – the physical effects of the sail and the subjective perceptions of the public – provided insights into the potential uses and future developments of mycelium composite materials.

To investigate the acoustic properties of the Myx Sail, two independent series of acoustic tests were carried out. The test sequences were designed to gather technical information about the following aspects of the mycelium composite sail:

- The degree to which the sail fundamentally absorbs acoustic energy (test sequence 1)
- The effectiveness / limitations of the sail as a room-acoustic treatment, considering various spatial arrangements between sound sources and receivers (test sequence 2)

2.2 Composition, making and installation of Myx Sail

The final substrate chosen for the Myx Sail is a combination of wood wool from pine trees (*Pinus*) and a nonwoven hemp fiber mat with a supporting Hessian textile of loose woven jute fiber. The wood wool was chosen for its lightweight and flexible structure, keeping its inherent strength and position during the handling, sterilization and moulding process. The hemp fiber mat was selected as a cultivation substrate. Hemp fibers are naturally rich in lignocellulose providing nutrients supporting the growth of the hyphae. Finally the woven jute textile was integrated to provide stability and strength and facilitate suspension of the individual panels. The textile controls the position of each panel in two dimensions while enhancing the flexibility and ability of the dehydrated panels to move slightly in the third dimension. In the build-up the textile was positioned on top to facilitate the structural suspension from the ceiling while the acoustically more absorbing wood wool on the bottom is facing the museum space (see Figure 2).

The inoculation of the pasteurized material followed the build-up of the different layers of materials. The added mycelium was in the shape of grain (millet) inoculated with oyster mushroom (*pleurotus ostreatus*) spores and the grains were added in between the different layers. As a relatively fast growing species, *pleurotus ostreatus* reduces a risk of contamination during the colonization of the substrate of the individual panels.

The materials were colonized at room temperature (20-22 °C) in moulds of timber crates (see Figure 3). The first layer inside the mould was the nonwoven hemp fibre mat, second the jute textile with the wood wool being the top layer inside the mould (see Figure 4). The positioning of the wood wool on top of the open mould allowed to enhance the airflow across the surface and to control colonization rates to avoid the forming of a continuous mycelium skin and instead to encourage growth of a more porous and sound absorbing structure.

The inoculation of the materials occurs during a 10 day growth period with the mycelium spreading through the fibers of the different materials until the substrate is fully colonized. The panels were stabilized in a final hydration with a temperature of 60 °C in order to stop the microbial activity of the material.

The arrangement of the panels and the installation of the sail was developed by testing the flexibility of the mycelium panels by means of their suspension. Each panel is connected with its neighboring panels at the center points in both directions when spread out on a flat surface. The deadload of the panels leads to a gravity pull downwards, generating a curved surface. Each panel deflects also by its own weight creating an undulating, curvy structure enhancing the acoustic responsiveness of the sail. The bend lines of the individual panels describe different curvatures which control the orientation of the acoustic absorbers (see Figure 5).

2.3 Basis for the Acoustic Test Strategy

The importance of the chosen test sequences may not be obvious at first glance but can be easily explained. When there is a sound inside of a room – such as a person speaking, or music playing from a loudspeaker – that sound will bounce off the interior surfaces of the room, becoming quieter with each reflection, until it finally is no longer audible. If the room only has hard surfaces (such as stone, concrete, or glass), the sound energy will stay in the room for a longer time – or in technical terms, the room will have a longer reverberation (DIN EN ISO 3382, 2009).

Long reverberation times are not always beneficial. While it creates a nice ambience for instrumental music, longer reverberation times also decrease speech intelligibility. Reverberation times longer than one or two seconds produce a condition where any words which were spoken in the past few seconds will still be partially audible – and will interfere with the word currently being spoken, making them less understandable. Materials which absorb acoustic energy can reduce the length of reverberation in a room, making it better for speech communication and also reducing overall noise levels (DIN 18041, 2016).

A standard method for determining the sound-absorbing properties of an object is to measure the length of the reverberation in a room, with and without the object. The difference in the length of the room's reverberation can be used to determine how much acoustic energy the object absorbed (ISO 354, 2003).

However, the position of the sound-absorbing material in a room is also important. Sound absorption is a localized phenomenon. If a room is very large compared to the sound-absorbing object, the result will be a room with different "acoustic zones" – one zone could be more reverberant and louder, while the other zone is more dampened and quieter. This is sometimes the case in restaurants, where the open area is quite noisy, but areas near a curtain are quieter (DIN 18041, 2016).

2.4 Acoustic Testing Strategy: Parallel Investigations into Material Properties & Spatial Effects of the Sail

In order to gain a detailed understanding of how the Myx Sail influences the room acoustics of the exhibition hall, two complementary acoustic tests were conducted. One focused on the material properties of the sail itself, and the other focused on the effect it had on the exhibition hall. With this combined approach, a strong technical understanding of how visitors should experience the acoustic influence of the sail was established.

For the first acoustic test sequence, the reverberation time in an unoccupied and unfurnished room of the DDM was measured, with and without the Myx Sail. This provided a view into the fundamental properties of the sail itself. For the second test sequence, the sound levels and speech intelligibility in the official Myx Sail exhibition room were measured across a grid of 12 locations (as marked on figure 7), to show how sound levels and intelligibility changed in relationship to distance from the sail & position in the room. This gave insight into the degree to which the benefits of the sail are spatially dependent and / or localized.

All acoustic measurements were carried out using calibrated equipment including an omnidirectional loudspeaker and a laboratory-grade sound level meter (IEC 61672, 2013). The test procedures were designed using the specifications of international standards which have been referenced previously, with particular focus on the methods provided in ISO 3382-2 (2009) and ISO 354 (2003).

2.5 Survey

The subjective data about visitor's experiences and impressions of the sail was gathered using an online survey format. As museum visitors approached the Myx Sail exhibit, they could read information about the material on a display poster – which included a scannable QR Code that functioned as a link to the survey. At date of analysis (30.08.2023) total of 134 museum visitors participated in the online survey, providing a statistically robust data set.

The online survey was designed to allow visitors to describe their experiences in real time. Participants were asked a total of seven questions – the first six of which involved rating various aspects of their experience on a 1-to-5 numeric scale, and the seventh question allowed them to write a short comment or text describing their experience in their own words.

The questions with numeric responses were arranged in a specific order, so that the simpler questions were at the beginning, and the more detailed observations were at the end. All seven questions in the survey are listed below:

- 1. How many people are in the room with you right now?
- 2. How do you feel right now? Are you comfortable and relaxed, or do you feel uncomfortable and stressed?
- 3. How much of a change in your experience do you notice, when you stand under the sail?
- 4. Which of your five senses are most effected by the sail?
- 5. How does the sail change the acoustics of the room?
 - a. Is it more loud or quiet?
 - b. Is there more or less echo?
 - c. Are sounds more clear or less clear?
- 6. How do you find the sail itself?
 - a. Do you find it pleasant or unpleasant?
 - b. Do you find it to be more artificial, or more natural?
 - c. Do you find it to be very familiar, or very new?

7. How would you describe the way the Sail influenced your experience? (short text response)

The design of the survey enabled an investigation into whether the visitors perceived the same acoustic effects of the sail which were documented in the physical tests. It was expected that not all visitors would experience the sail the same way, and the goal of the study was to identify non-acoustic factors which influenced their answers.

To investigate the survey responses, a statistical analysis method was used, which helps to demonstrate correlation between various responses. The goal was to understand to what degree a positive or negative response to a particular question (such as "how many people are in the room with you right now?") is correlated to positive or negative responses in all of the other questions. These types of correlations can reveal useful trends in the data set that help with an understanding of how visitors experienced the sail in its context in the museum.

There are many diverse types of statistical analysis. Picking the most appropriate one of them will depend on the aspects of the data that are being investigated. In the case of this investigation, a Pearson correlation analysis was used.

The Pearson's correlation coefficient is one of the most widely used methods for measuring the dependence between two quantities (Kirch 2008). It can be mathematically defined as follows:

$$\rho_{xy} = \frac{cov(X,Y)}{\sigma_x \sigma_y}$$

Where:

- ρ_{xy} : Correlation coefficient.
- *cov*(*X*,*Y*): Covariance of X and Y data variables.
- σ_x , σ_y : Standard deviation of X and Y variables respectively.

The correlation coefficient ρ can vary between "-1" and "1", where "-1" means that the two sets of data are fully inverse correlated and the second that they are fully correlated. A value of "0" determines that the samples are not correlated at all. The other values show the degree of correlation between the two samples, which increases as shown in the following table:

This covariance-correlation analysis was done using the Python programming language. Numerical data was drawn from the text responses (question 7) using a novel object-based syntactic linguistic analysis method developed by Arup. This linguistic analysis allows for individual objects in the text responses (such as the sail, the museum, or the visitor's feelings) to be numerically rated on various axes such as "pleasantness" or "familiarity", giving more detailed insights into the visitor's logic behind their numerical responses in the first six questions. These numerical assessments of the text responses were calculated in such a way as to match the 1-to-5 rating scales used in the other six questions, so that numerical data extracted from the text responses could be analyzed side-by-side with the responses to the first six questions.

3. Results

The acoustic measurements were carried out at the beginning of the exhibition period, on a day when the museum was closed, to ensure that no visitors were present. This allowed for an investigation into the physical-acoustic properties of the material, while avoiding the risk of data inaccuracy due to noise levels produced by visitors and other exhibits.

3.1 Mycelium enhancement of acoustic absorbance

The specific layering of the substrate and the subsequent cultivation process proofed to be key to achieve a foam like sound-absorbing mycelium material (see Figure 8). The layer of entangled wood wool acts as a supporting structure and scaffold for the mycelium to spread, nurtured by the hemp fiber mat below.

The porous and open cell spatial structure of the MBC is characterized by the hyphae forming between the wood wool shavings that effectively function as a growth support for the propagation of the mycelium.

The emergent material effects of the wood wool, characterized by its natural curling, stiffness and length of wood wool fibers plays therefore a key role in the forming of the mycelium and its sound absorbing properties. Further research needs to be carried out to understand the interrelation between the geometric structures, availability of embedded nutrients and environmental conditions to maximize the sound absorbance of such a layered MBC (see Figure 6).

3.2 Acoustic Test Sequence 1: Material Properties of the Sail

For the first series of acoustic tests, the reverberation times in an unused room of the museum were measured with and without the Myx Sail installed. The measured reverberation times (shown in table 3 and figure 9) show a clear difference between the two cases – indicating that the Myx Sail does fundamentally absorb acoustic energy and can be used to reduce reverberation in rooms. The conditions of the room do not perfectly match a laboratory environment, so some components of the measurement data may be influenced by the room geometry and positioning of the sail with respect to other interior surfaces (particularly in the low-frequency range).

The change in reverberation time demonstrates that the Myx Sail can be used as an effective sound-absorber, but do not show the precise degree of efficacy, as a property of the material itself.

In this case, the material property in question is called the absorption coefficient (represented by the symbol α), which is a number between 0 and 1 indicating the percentage of acoustic energy which gets absorbed by the material. If a material has an acoustic coefficient of 1, this indicates that there is perfect absorption, and no sound will be reflected from that material at all.

By applying the methods provided in ISO standard 354, an estimate of the absorption coefficient of the mycelium composite material was made (Table 4 and Figure 10). It should be noted that these results are not laboratory values. However, these absorption coefficient estimates do approximately represent the absorption characteristics of the mycelium composite material.

To maximize the accuracy of the measurements, the "Precision-Method" according to the measurement standard DIN EN ISO 3382-2:2008-09 was used for gathering the reverberation time data. According to this "Precision-Method" the measurement of reverberation times must be repeated at least 12 times using at least two loudspeaker positions. In the case of this measurement, two loudspeaker locations and eight microphone positions for each source position were used, resulting in 16 repetitions of the measurement. This was important for the measurement precision, because the geometric distribution of measurement points in a room will strongly influence the measured sound levels and reverberation times, creating a range of results that must be averaged to reach a statistically representative value. Standard deviation was most significant for low-frequency ranges (below 800 Hz), which is to be expected due

to the spatial distribution of room modes & standing waves corresponding to unfavourable geometric relations between acoustic wavelengths and specific room dimensions (i.e. distance between parallel walls). The strong spatial dependency of room acoustic measurements is normally managed with a high degree of measurement repetition, and standard deviation is often not reported as high variation is an expected result of the physical phenomenon being investigated. However, it is worth noting that in the higher frequency (above 1 kHz) ranges, where the interaction of the sound field with the room geometry plays less of a role, the standard deviation of the measured reverberation times of 4.2% achieved compliance with the recommended maximum value of 5% established by the measurement standard 3382-2. This indicates that the diffuse sound field in the room was relatively even in its spatial distribution in these higher frequency ranges, implying that the room featured relatively good conditions for this experiment.

The Myx Sail does absorb sound across a broad range of frequencies, but is more effective in the higher range of frequencies. This is true of many commonly available products, and the absorption coefficients shown here are not very different from some currently available sound-absorbers.

These results mean that the sail is more effective at absorbing sound associated with consonants in speech. The letters T, P, S, and sounds such as SH or CH are critical for the intelligibility of speech. Without a clear delivery of these sounds, speech begins to sound "muddy", consisting of a blurry mix of lower-frequency vowel sounds such as O, U, and A (DIN 18041, 2016).

By absorbing sound in the "consonant range" of frequencies, this sail can improve acoustic conditions for speech intelligibility. It should be noted that all measurement results pertain to the performance of the composite material consisting of wood fibres bound together by a mycelial root structure. It was not possible in the context of this study to differentiate between the sound-absorbing properties of the mycelium itself as opposed to a loose matrix of wood fibres, as either of these materials by themselves would not have been able to be suspended in the form of a hanging acoustic sail.

3.3 Acoustic Test Sequence 2: Spatial Relationships between Sound Sources and Receivers

While it is technically useful to understand the material properties of the sail, the absorption coefficients are only one piece of the puzzle. Another important aspect is the effectiveness of the sail in real-world conditions.

Under this sequence, measurements were carried out in the exhibition hall to show the influence of the sail on sound sources at various positions in the room. The two conditions were (as shown on figures 11-14):

- With the sound source located directly under the Myx Sail (Pos L1)
- With the sound source positioned in the middle of the exhibition hall, further away from the Myx Sail (Pos L2)

Taking measurements at a grid of 12 positions throughout the exhibition room allowed for a visualisation of the sound propagation inside the room, by overlaying the measurement results on a diagram with the grid of measurement positions.

In order to maximize the accuracy of the results, each measurement (consisting of each combination of the two loudspeaker positions and the twelve microphone positions) was repeated three times, to achieve compliance with the "Precision-Method" for room acoustic measurements as defined by the measurement standard DIN EN ISO 3382-2:2008-09 §4.3. This differs from the precision criteria applied to the first Acoustic Test Sequence, in which the determination of the properties of the sail itself required the reduction of error emerging from spatial distribution of variances in the acoustic field. In this second acoustic test sequence, it is precisely the variances in the acoustic field in the room which were the object of study, requiring a repetition of measurements for each loudspeaker-microphone combination. Here, the standard deviation between measurements was smaller than in the first acoustic test sequence, which is to be expected, because the spatial relationships were only marginally changed (slight variation in microphone position, within a margin of 15 cm), resulting in an average standard deviation of 3.8%, which falls below the maximum permissible value for the Precision-Method of 5%.

The main result of this second investigation was that the overall sound level in the exhibition room was significantly reduced when the sound source was positioned directly under the Myx Sail. This is because more acoustic energy is captured from the source before radiating out into the rest of the room.

When the sound source was positioned further away from the Mycelium Sail (Pos L2), the overall sound levels in the room increased on average by 2.5 dB(A), which represents almost a doubling of acoustic energy in the room.

In the following figures, the measurement results are overlayed on a diagram of the room. The position of the Myx Sail is shown with the blue-grey rectangle, and the sound source position is shown with the blue circle labelled "L1" and "L2" for Loudspeaker at its first and second position, respectively. At each of the twelve measurement positions, the relative sound level is shown using a green-to-red colour scale, with green indicating quieter sound levels, and red indicating louder sound levels.

As can be seen in these visualisations of sound level in the exhibition hall, the Myx Sail can significantly reduce sound levels in a room, but only when the sound source is positioned close to the sail. A useful application would be to hang this sail above a conference table or group meeting area, so that conversations in that area do not radiate out and produce loud sound levels in the rest of the room.

It was also possible to determine speech intelligibility using the Speech Transmission Index (STI) Scale (DIN EN ISO 3382, 2012). STI is similar to the absorption coefficient in that it is a scale from 0 to 1, but STI represents the percent of speech which is understood as the acoustic signal travels from the loudspeaker to the measurement location. An STI rating of 0.0 corresponds to 0% of the speech being understood, and 1.0 corresponds to all speech being perfectly understood.

Opposite to the findings about overall sound level, we found that the Mycelium Sail is useful in creating a localized zone with better conditions for listening and understanding speech coming from other parts of the room. This is even more true for sounds originating from under the sail itself.

These results show that locating the sail over an audience (whether the presenter is also under the sail or not) can have the positive effect of "balancing" speech intelligibility across the whole room. This is particularly useful for improving intelligibility for audience members who are furthest away from the presenter. This can be used, for example, to improve the acoustics in classrooms and seminar rooms, helping even the students in the furthest seats to understand the words of the presenter.

3.4 Survey Results

The results of the online visitor survey showed some clear trends directly in the numeric responses, without the need for further analysis. Two clear examples are shown in the distribution of responses to the questions "which of your five senses are most effected by the sail?" (see Figure 15) and "do you find the sail to be more artificial or natural?" (see Figure 16).

The majority of respondents felt that the sail primarily effected their hearing or vision, and the majority of respondents also felt that the sail was more natural than artificial.

However, other questions do not show such clear distribution of responses. The distribution of responses to question 6a "do you find the sail pleasant" (see Figure 17) and question 6b "is it more familiar or new" (see Figure 18) do not show any clear trend and were difficult to interpret without deeper analysis.

The Pearson correlation analysis (Kirch 2008), in combination with the syntactic linguistic analysis of the text responses, identified some factors which clarified the trends driving responses to these two questions. The most significant correlations are summarized in Table 5 below.

First, there was a moderately high correlation between the results of the syntactic linguistic analysis of the text responses along the axis "pleasant to unpleasant" and the self-reported numeric responses about pleasantness of the sail (p = 0.64), indicating that the text responses have a reliable explaining power for the odd distribution of numeric responses to the "pleasantness" question.

The aspects of the text responses with the highest "pleasantness" ratings in the linguistic analysis involved learning, fascination, the unexpected improvements that the sail had on visitor experience, as well as personal interest in sustainability. The negative dimension of "unpleasantness" was driven by affective evaluations relating to personal health – in short, that the visitor was suspicious of the material, and felt unsafe around it, because of the possible side effects of mould exposure.

There was also a low-to-moderate correlation between participants who reported being stressed or uncomfortable at the beginning of the survey, those who gave a low numeric score for "pleasantness of the sail", and those who reported high noise levels in the room. This

indicates that the presence of distracting conversations, as well as pre-existing feelings of stress or discomfort, have a direct impact on whether the visitor found the sail pleasant or not.

In all cases, negative evaluations of the sail oriented around personal safety, and were moderately correlated with the senses Touch, Taste and Smell (p = 0.41). Positive evaluations oriented around positive emotional effects (feeling calmed, peaceful) as well as positive social outcomes (better sustainability, learning about alternatives), and were more strongly correlated with the visual and auditory senses.

Interestingly, the "familiarity vs. novelty" dimension also showed correlation with both the "natural" and "pleasantness" dimensions, such that a stronger familiarity with physical aspects of nature were viewed negatively (examples including rot, mould, and disease). Unfamiliar natural aspects of the sail were more affective, including feelings of peace and calm, shelter, as well as ability to focus or reduce stress. This demonstrates that "natural" objects are not always seen positively – and health hazards in nature can be very familiar preconceptions.

These survey results suggest that the acceptance of mycelium composite materials depends on a combination of contextual factors. First, the underlying experience of the visitor (showing up stressed vs. calm) plays a role in whether they will view the material positively or negatively. Similarly, the presence of distracting sounds or too many people can reduce acceptance. A peaceful, calm environment can help people feel open to the positive benefits of the material for sustainability and society – and helps them overcome anxiety about personal health or feelings of disgust.

There were also clear examples in the text responses of the acoustic properties being accurately perceived. Many respondents commented that the room was quieter under the sail, and they were more able to clearly understand speech within their group. This was not reported by all respondents, however, as the conditions for being affectively and cognitively open to such observations were not available in all cases (namely, when the room was too crowded, or the visitor had an underlying feeling of stress).

Considering mycelium composite materials as an enclosure for a human habitat should take these results into account. The acoustic effects of the sail can be perceived by members of the public, but only under relaxed conditions, and most strongly when their attention is oriented towards affective dimensions of sustainability – including peace, calm, shelter, and learning.

4. Conclusions

The Myx Sail demonstrates the technical feasibility to construct architectural enclosures and spaces with "Mycelium Textiles". Composed of different layers of plant fibers to achieve a light-weight composition.

Mycelium Textiles can be flexible and strong building materials with a high acoustic absorbance. The modular structure of the Myx Sail is to date one of the largest hanging objects made from MBC materials, showcasing the structural integrity of the specific buildup of the inoculated mycelium sheets.

While many material combinations are possible to compose the substrate of Mycelium Textiles, fiber strength, nutrient content and stability during the wet growth stage are key parameters for material selection to achieve a performing MBC. The final material selection of hemp, jute and wood wool for the Myx Sail proved to successfully combine strength, flexibility and a good nutrient base for the cultivation of MBC.

The control over air and CO_2 exposure inside the mould during final growth stage is a critical element for avoiding fruiting and achieving a desired outcome and material performance, requiring further understanding and research. Further improvements in the acoustic properties of the dehydrated material are likely to be related to the inoculation, composition, sizing and placement of woodwool fibers that as a scaffold organize the growth of the acoustically absorbing mycelium foam structure. Future research on growing Mycelian Textiles on site would allow to overcome the size retractions of the described bio-fabrication process and the need for a modular construction potentially leading to a new architectural expression and technical performance of grown building structures.

How would it be to live in such a grown building? The results of the acoustic investigation indicate that, if planned properly, a grown building has the potential to create a physically comfortable and quiet environment. The acoustic conditions can be optimized for a variety of usage scenarios, offering high speech intelligibility (for classrooms or meeting places) and reduction of noise levels (for workshops or other noisy spaces).

Understanding the subjective dimension of comfort in or under a grown structure is more complex than the physical dimension. The results of this investigation indicate that the degree to which a grown surface (and by extension, a grown building) is perceived positively or negatively depends on several interconnected contextual factors. Positive perceptions of the Myx Sail were most clearly associated with fascination, learning and a personal commitment to sustainability – and this cognitive orientation allowed survey participants to evaluate their sensations more openly, leading them to perceive a calm, quiet and sheltering effect from the sail. Negative perceptions were primarily rooted in an anxiety about health risks from natural materials such as mould and fungus, which were often described as familiar or well-known risks. These preconceptions tended to overpower the visitor's sensory observation of the acoustic benefits.

This suggests that people who have a strong personal commitment to sustainability & new ways of living may automatically find a grown house to be comfortable. This does not exclude the possibility that other people would also find it comfortable – however, the content of the negative responses indicates that there is work to be done in changing the "familiar story" about the relationship between nature and humans. Grown buildings would not pose a medical risk to human health – they could, in fact, improve the health of our environment and by extension, our bodies. Shifting the narrative about health risks from natural materials can begin with scientific investigations (such as the present study) but will need to be taken forward into the public realm through interventions which change common discourse and alleviate anxieties about our bodies coming into contact with materials fabricated by other living organisms.

Funding statement

Myx Sail material development was funded by Fritz und Trude Fortmann Stiftung. The Myx Sail production and installation was funded by The Danish Art Foundation and Nationalbankens Jubilæumsfond. Acoustic Testing, Design and Analysis by Arup were funded internally by "Invest in Arup".

Data availability statement

The authors confirm that the data supporting the findings of this study are available within the article.

Author statement

We confirm that all listed authors have contributed substantially to the related research and the drafting and reviewing of this article and have agreed on the final version for publication. We have applied accuracy, care and integrity in drafting this publication and are accountable for all aspects of the work.

Ethics Statement

Ethical approval and consent are not relevant to most aspects of this research and article, except for the public survey. The survey & analysis were conducted using a secure data management platform, in compliance with GDPR (General Data Protection Regulation) requirements. All participants provided explicit consent to participate prior to providing any data, and no identifying information was recorded.

Acknowledgements

The authors thank the following for their support and contributions: Pernille Stockmarr (DDM), Nicole Perez, Joachim Klein, Victor de Tejada Molera (all Arup), Jeanne Sarton Du Jonchay, Freja Kræmmer, Benedikt Trojer (personal assistants to Jonas Edvard during project duration in chronological order)

Connections References

Dade-Robertson, M. (2023). Can we grow a building and why would we want to? Research Directions: Biotechnology Design, 1, E1. doi:10.1017/btd.2022.2

References

Armstrong, R. (2023). Towards the microbial home: An overview of developments in nextgeneration sustainable architecture. Microbial Technology, Volume 16, Issue 6. https://doi.org/10.1111/1751-7915.14256

DIN 18041:2016-03 Acoustic Quality in Rooms – Specifications and Instructions for the Room Acoustic Design

DIN EN ISO 3382-2:2009-09 Acoustics – Measurement of Room Acoustic Parameters – Part 2: Reverberation Time in Ordinary Rooms

DIN EN ISO 3382-3:2012-05 Acoustics – Measurement of Room Acoustic Parameters – Part 3: Open Plan Offices

Edvard, J. (2023). Mycelium Sail - Final Report. Internal Report to Trude Fortmann Stiftung.

IEC 61672-1:2013 Electroacoustics - Sound level meters - Part 1: Specifications

ISO 12354-6 :2004-04 Building Acoustics – Estimation of Acoustic Performance of Buildings from the Performance of Elements – Part 6: Sound Absorption in Enclosed Spaces

ISO 354:2003 Acoustics - Measurement of Sound Absorption in a Reverberation Room

Jonas Edvard Studio. (2023). Available from https://www.jonasedvard.com/myx

Kaiser, R., Bridgens, B., Elsacker, E. & Scott, J. (2023). BioKnit: development of mycelium paste for use with permanent textile formwork. Frontiers in Bioengineering and Biotechnology 11

Kirch, W. (eds). (2008). Pearson's Correlation Coefficient. Encyclopedia of Public Health. Springer.

Livne, A. Wösten, H. A. B., Pearlmutter, D. Gal, E. (2022). Fungal Mycelium Bio-Composite Acts as a CO2-Sink Building Material with Low Embodied Energy. ACS Sustainable Chem. Eng. 2022, 10, 37, 12099–12106. https://doi.org/10.1021/acssuschemeng.2c01314

MOGU (2023). Available from: https://mogu.bio

Rigobello, A. Colmo, C. Ayres, P. Effect of Composition Strategies on Mycelium-Based Composites Flexural Behaviour. Biomimetics 2022, 7, 53. https://doi.org/10.3390/biomimetics7020053

Vanden Elsacker, E. (2021). Mycelium matters - an interdisciplinary exploration of the fabrication and properties of mycelium-based materials. VUBPress.



Figure 1: Setup of the Myx Sail at Danish Design Museum in May 2020, Source: Jonas Edvard



Figure 2: Close-up detail of underside of a Myx Sail panel, Source: Jonas Edvard



Figure 3: Picture of stacked moulds in the studio, Source: Jonas Edvard

Wood Wool (Pinus) Jute woven textile Hemp fiber nonwoven matt

Figure 4: Diagrammatical section through mould showing build-up of layers of different substrate materials combined for the inoculation phase, Source: Jonas Edvard



Figure 5: Adjustment of Myx Sail suspension model, Source: Jonas Edvard / Benedikt Trojer



Figure 6: Acoustic test signals being played from an omnidirectional loudspeaker under the sail, and measured using a Class 1 (IEC 61672-1) laboratory-grade sound level meter, Source: Albert Dwan (Arup)

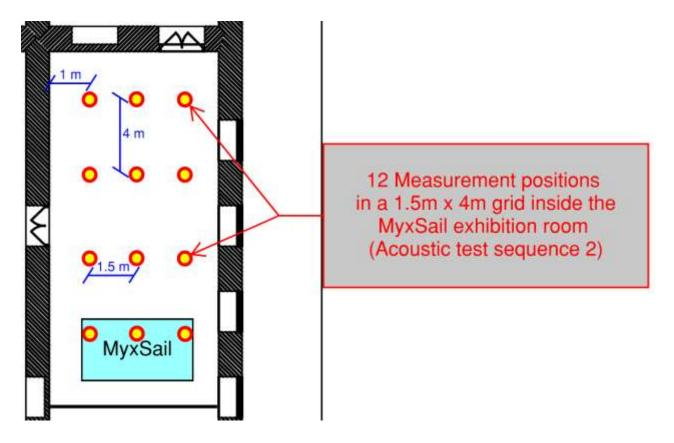


Figure 7: Positioning of the Myx Sail and grid of measurement positions in the exhibition hall under acoustic test sequence 2, Source: Albert Dwan (Arup)



Figure 8: Detail of the composite material and the fine mycelium web after hydration, Source: Jonas Edvard

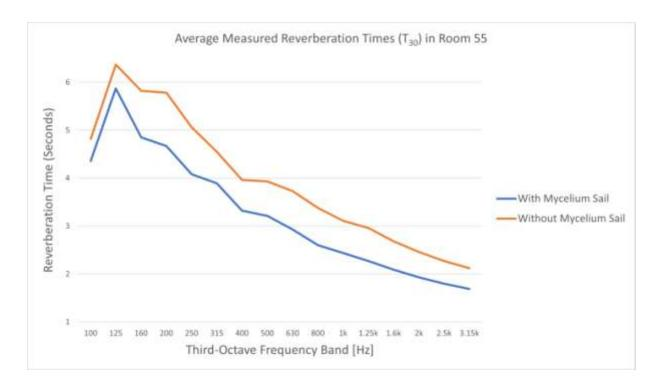


Figure 9: Measured reverberation times in Acoustic Test Sequence 1, with and without mycelium sail, Source: Albert Dwan (Arup)

Accepted Manuscript

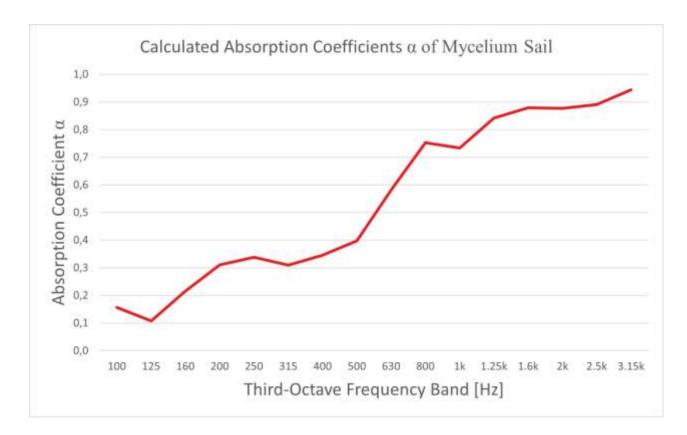
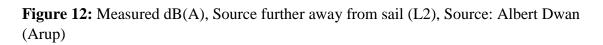


Figure 10: Calculated Absorption Coefficient of the Myx Sail, in third-octave frequency bands, Source: Albert Dwan (Arup)

96. N	lycelium S	ail
94.2	94,8	94,4
102.7	92.9	93.9
93.1		

Figure 11: Measured dB(A), source under the sail (L1), Source: Albert Dwan (Arup)

93. N	lycelium S	Sail
95.7	96.5	97.1
-		L ₂
98 T		



0.6 N	lycelium S	Sail
0.62	0.63	0.62
0.61	0.61	0.63
0.61	0.61	

Figure 13: Calculated STI, Source under the Sail L1, Source: Albert Dwan (Arup)

0.6 N	lycelium S	Sail
0.64	0.65	0.65
0.66		L ₂
0.66	0.66	0.66

Figure 14: Calculated STI, Source further from Sail L2, Source: Albert Dwan (Arup)

Accepted Manuscript

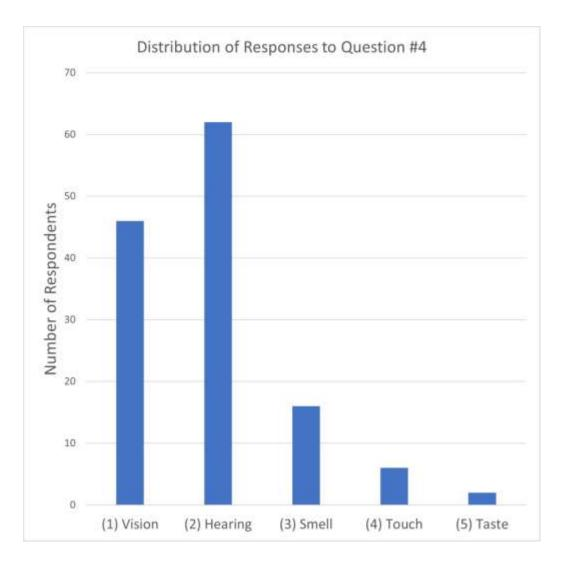


Figure 15: Distribution of survey responses, "which of your five senses are most effected by the sail?"

Accepted Manuscript

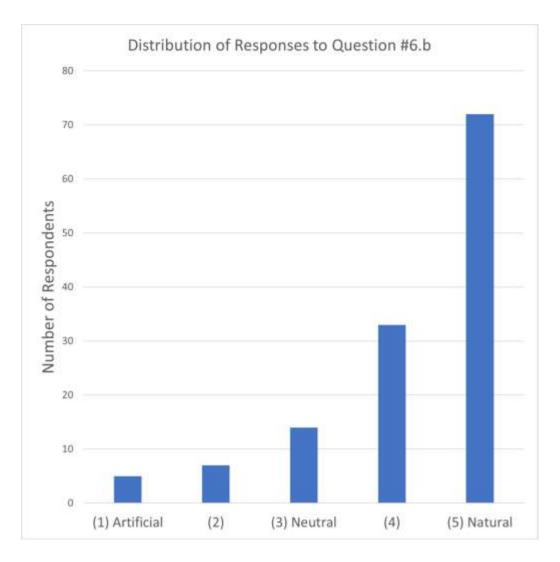


Figure 16: Distribution of survey responses, "do you find the sail to be more artificial or natural?"

Accepted Manuscript

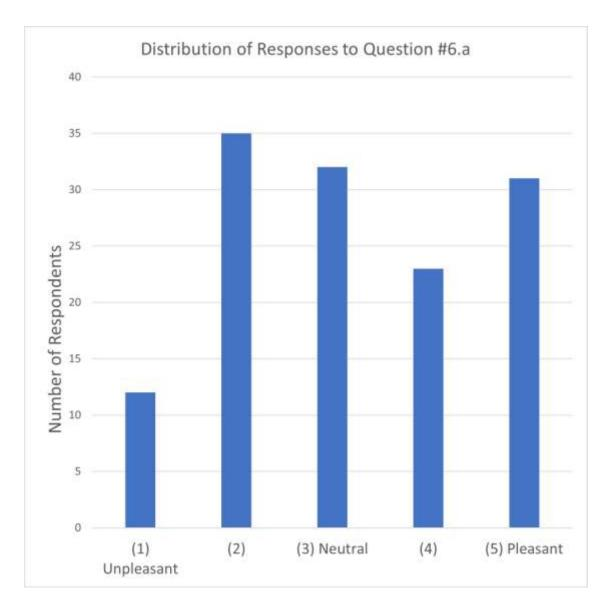


Figure 17: Distribution of survey responses, question 6a "do you find the sail to be pleasant or unpleasant?"

Accepted Manuscript

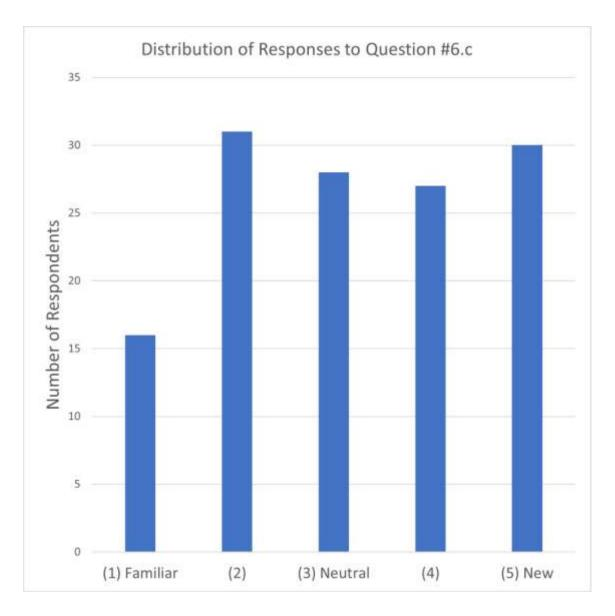


Figure 18: Distribution of survey responses, question 6b "do you find the sail to be more familiar or new?"

Correlation Coefficient value	Degree of correlation
0.00	Not correlated
Between ± 0.10 and ± 0.19	Negligible correlation
Between ± 0.20 and ± 0.39	Low correlation
Between ± 0.40 and ± 0.59	Moderate correlation
Between ± 0.60 and ± 0.79	Moderately high correlation
Between ± 0.80 and ± 0.99	High correlation
±1.00	Perfect correlation

Table 1: Degree of correlation for a given correlation coefficient value

	Mea	asured	d Rev	verbei	ration	Tim	es T3	0, in	third	-octa	ve fre	quenc	y ban	ds (H	z)	
Object	10	12	16	20	25	31	40	50	63	80	10	12	16	20	25	31
	0	5	0	0	0	5	0	0	0	0	00	50	00	00	00	50
Witho																
ut	4	C	-	-	-	4	2	2	2	2	2.1	2.0	26	2.4	2.2	0.1
Mycel	4.	6.	5.	5.	5.	4.	3.	3.	3.	3.	3.1	2.9	2.6	2.4	2.2	2.1
ium	82	37	82	78	06	55	96	93	73	38	1	6	8	6	7	2
Sail																
With																
Mycel	4.	5.	4.	4.	4.	3.	3.	3.	2.	2.	2.4	2.2	2.0	1.9	1.8	1.6
ium	36	87	85	67	08	89	32	21	93	60	4	7	9	3	0	9
Sail																

Table 2: Measured Reverberation Times in Acoustic Test Sequence 1, with and without mycelium sail

	Calculated Absorption Coefficient α , in third-octave frequency bands (Hz)															
Obje	1	12	16	20	25	31	40	5	6	8	100	12	16	20	25	31
ct	0	5	0	0	0	5	0	0	3	0	0	50	00	00	00	50
	0	-	-	-	-	-	-	0	0	0	-					
Мус																
eliu	0.	0.1	0.2	0.3	0.3	0.3	0.3	0.	0.	0.	0.7	0.8	0.9	0.9	0.9	0.9
m	2	0.1	0.2	0.5	0.5	0.5	0.5	4	6	8	0.7	0.0	0.9	0.9	0.9	0.9
Sail																

Table 3: Calculated Absorption Coefficient of the Myx Sail, in third-octave frequency bands

Summary of Statistical Correlation between Responses to Survey Questions							
		Pearson					
Factor 1	Factor 2	Correlatio					
		n					
Question 1: How many people are in	Question 2: How do you feel right						
the room with you right now? (1 to 5	now? Are you comfortable and	0.19					
rating)	relaxed, or uncomfortable and	0.19					
	stressed? (1 to 5 rating)						
Question 1: How many people are in	Question 5a: How does the sail						
the room with you right now? (1 to 5	change the acoustics of the room?	0.26					
rating)	Is it more loud or quiet? (1 to 5	0.20					
	rating)						
Question 2: How do you feel right	Question 5a: How does the sail						
now? Are you comfortable and	change the acoustics of the room?	0.28					
relaxed, or uncomfortable and	Is it more loud or quiet? (1 to 5	0.28					
stressed? (1 to 5 rating)	rating)						
Question 2: How do you feel right	Question 6a: How do you find the						
now? Are you comfortable and	sail itself? Do you find it pleasant	-0.30					
relaxed, or uncomfortable and	or unpleasant? (1 to 5 rating)	-0.50					
stressed? (1 to 5 rating)							
Question 5a: How does the sail change	Question 6a: How do you find the						
the acoustics of the room? Is it more	sail itself? Do you find it pleasant	-0.23					
loud or quiet? (1 to 5 rating)	or unpleasant? (1 to 5 rating)						
Question 5a: How does the sail change	Question 5b: How does the sail						
the acoustics of the room? Is it more	change the acoustics of the room?	0.30					
loud or quiet? (1 to 5 rating)	Is there more or less echo? (1 to 5	0.30					
	rating)						
Question 6a: How do you find the sail	Question 6b: How do you find the						
itself? Do you find it pleasant or	sail itself? Do you find it to be	0.24					
unpleasant? (1 to 5 rating)	more artificial, or more natural? (1	0.24					
	to 5 rating)						

Table 4: Summary of statistically significant Pearson correlations in the survey response data

Question 3: How much of a change in	Question 4: Which of your five				
	-				
your experience do you notice, when	senses are most effected by the	0.41			
you stand under the sail? (1 to 5	sail? (5 multiple choice options)				
rating)					
Question 2: How do you feel right	Question 7: Pleasantness of				
now? Are you comfortable and	affective / emotional components in	-0.33			
relaxed, or uncomfortable and	text responses (scaled to an	0.00			
stressed? (1 to 5 rating)	equivalent 1-to-5 rating)				
Question 5a: How does the sail change	Question 7: Pleasantness of				
the acoustics of the room? Is it more	physical components in text	-0.31			
loud or quiet? (1 to 5 rating)	responses (scaled to an equivalent	-0.31			
	1-to-5 rating)				
Question 6a: How do you find the sail	Question 7: Pleasantness of				
itself? Do you find it pleasant or	affective / emotional components in				
unpleasant? (1 to 5 rating)	text responses (scaled to an	0.64			
	equivalent 1-to-5 rating)				
Question 6a: How do you find the sail	Question 7: Pleasantness of				
itself? Do you find it pleasant or	physical components in text				
unpleasant? (1 to 5 rating)	responses (scaled to an equivalent	0.37			
	1-to-5 rating)				
Question 7: Affective / Emotional	Question 7: Pleasantness of the				
components of the Sail being assessed	physical components in the text				
as having Natural qualities in the text	responses (scaled to an equivalent	-0.32			
responses (scaled to an equivalent 1-	1-to-5 rating)				
to-5 rating)					
Question 7: Affective / Emotional	Question 7: Familiarity with the				
components of the Sail being assessed	items described in the text				
as having Natural qualities in the text	responses (scaled to an equivalent	-0.35			
responses (scaled to an equivalent 1-	1-to-5 rating)				
to-5 rating)					
		l			