The Journal of Laryngology and Otology

G. H. BATEMAN

ASSISTANT EDITOR LIONEL TAYLOR

Contents

Disposition of the Middle Ear Mucosa	J. J. SAMMUT	283
The Value of Diagnostic Tests in a Routine Oto- Neurology Clinic	P. W. R. M. ALBERTI and A. R. CURRY	293
Biochemistry of the Inner Ear Fluids—Experimental and Clinical Observations		301
The Piston Stapedectomy Operation at King's College Hospital	HAROLD LUDMAN	313
Distribution Pattern of Blood in the Inner Ear Following Spontaneous Subarachnoid Hae- morrhage		
	and HAROLD F. SCHUKNECHT	321
Malleus Fixation	D. GARFIELD DAVIES	331
The Cricopharyngeal Sphincter: Its Relationship to the Relief of Pharyngeal Paralysis and the Surgical Treatment of the Early Pharyngeal		
Pouch	WILLIAM S. LUND	353
Objective Tinnitus due to Palatal Myoclonus .	D. M. MACKINNON	369
Clinical Records—		
Orf of the External Auditory Meatus	J. B. McK. Black	375
Otitis Externa—A Report on a Multicentre Clinical		
Trial	DERMOT J. DURCAN, R. T. S. GOODCHILD and C. WENGRAF	379
Primary Tympanoplastic Repair After Injury .	MOHAMED EL-KAHKY	385
General Notes		389

Headley Brothers Ltd

Ashford, Kent

Annual Subscription £5/5/0 net, U.S A. \$15

Monthly, 12/6 net post free

The Journal of Laryngology and Otology

(FOUNDED in 1887 by MORELL MACKENZIE and NORRIS WOLFENDEN)

EDITED BY

G. H. BATEMAN

ASSISTANT EDITOR LIONEL TAYLOR

1. Original articles which have not been published elsewhere are invited and should be sent to the Editor. They are considered for publication on the understanding that they are contributed to this Journal solely. Reproduction elsewhere, in whole or in part, is not permitted without the previous written consent of the Author and Editor and the customary acknowledgment must be made.

2. Manuscripts should be typewritten, on one side only of the paper, and well spaced. Captions to illustrations should be typed on a separate sheet and

sent at the same time as original photographs, etc.

The Harvard system of recording references should be used, e.g. Green, C., and Brown, D. (1951) J. Laryng., 65, 33. Abbreviations of Journals should follow the style recommended in World Medical Periodicals, published by World Health Organization, 1952.

It is most important that authors should verify personally the accuracy of

every reference before submitting a paper for publication.

- 3. Galley proofs and engraver's proofs of illustrations are sent to the author. Corrections, which should be kept to a minimum, must be clearly marked, and no extra matter added. Proofs should be returned within 5 days.
- 4. Illustration blocks will normally be held by the Printers for three years, after which they will be destroyed. Any author is entitled to have these returned to him, but a request for this must be sent within three years of the appearance of the article, to Headley Brothers Ltd., The Invicta Press, Ashford, Kent. Coloured illustrations will be charged to authors, unless a special grant is authorized by the Editor.
- 5. Orders for reprints must be sent when returning galley proofs, and for this purpose special forms are supplied.
- 6. Editorial communications may be addressed to The Editor, Journal of Laryngology, c/o Headley Brothers Ltd., The Invicta Press, Ashford, Kent.
- 7. The annual subscription is five guineas sterling (U.S.A. \$15) post free, and payable in advance.
- 8. Single copies will be on sale at 12s. 6d. each; copies of parts up to Vol. LXIII which are available may be purchased at 7s. 6d. each.
- 9. All subscriptions, advertising and business communications should be sent to the publishers, Headley Brothers Ltd., The Invicta Press, Ashford, Kent.

United States of America

Orders for this Journal may be sent through local booksellers, or to STECHERT-HAFNER, INC., 31-33 East 10th Street, New York, or direct to the publishers, Headley Brothers Ltd., The Invicta Press, Ashford, Kent, England.

© Journal of Laryngology and Otology, 1968

Refer your patients to INDEPENDENT HEARING AID SUPPLIERS

Ingrams have the different makes to choose from

LONDON 2 Shepherd Street, London, W.1.

Hyde Park 9041

BIRMINGHAM 20 Auchinleck Sq, Broad St, Birmingham, 15. Midland 4314

(In the Five Ways Shopping Centre)

BRIGHTON 5 Duke Street, Brighton, 1.

Brighton 28699

(First turning off West Street) CROYDON 11 Essex House, College Road, Crcydon. (Opposite the Technical College)

(2 minutes from Green Park)

Croydon 4663

MANCHESTER Peter House, St. Peter's Sq. Manchester, 1. (Near the Midland Hotel)

Central 5711

and in SCOTLAND it's EONOCHORD-INGRAMS.

ABERDEEN 461, Union Street, Aberdeen.

Aberdeen 29632

(Near Holborn Junction) EDINBURGH 17, Stafford Street, Edinburgh.

Caledonian 1942

(Corner of Alva Street)

GLASGOW 38 Bath Street, Glasgow, C.2.


Douglas 7710

(Next door to Glasgow Corporation Transport Office)

Domiciliary visits in EVERY part of the country. INGRAMS FOR THE LARGER RANGE OF HEARING AIDS-Subscribers to the Code of Ethics of the Hearing Aid Industry Association.

PETERS AP/5 CLINIC AUDIOMETER

WITH SYNCHRONOUS MASKING



This new clinic audiometer of very advanced design offers:

- A continuous frequency range with continuously variable attenuation accurate and readable to less than I db.
- Synchronous masking. A new, accurate and speedier masking technique, which is semi-automatic.
- Narrow band masking for pure-tone measurements and white noise for speech.
- Automatic loudness balance switching.
- The SISI Test, the Rainville B.C. Test, automatic pulsing.
- Full speech facilities.
- Interchangeable slide and plug in sub-chassis.
- Operator checks of output and threshold.

Five additional features are offered by the still more advanced PETERS AP/6 CLINIC AUDIOMETER

Both audiometers can be used with the "PETERS" automatic **BÉKÉSY ACCESSORY**

write for full details to:

ALFRED PETERS AND SONS LTD

GELL STREET SHEFFIELD 3

WHEN A HEARING AID IS RECOMMENDED

ONLY AMPLIVOX OFFERS THIS HEARING AID SERVICE

The design and manufacture of a complete range with individual fitting facilities.

Best of other makes in addition to Amplivox aids—Amplivox hearing aids are ONLY available from Amplivox.

Highest degree of training of any hearing aid organisation.

Master Hearing Aid evaluations.

Expert follow-up and rehabilitation advice. 14 branch offices with while-you-wait service.

FOR YOUR PATIENTS' GREATEST SATISFACTION
SPECIFY AMPLIVOX

AMPLIVOX

World's most experienced and complete hearing service

AMPLIVOX HEARING ADVISORY SERVICE 80 NEW BOND STREET LONDON, W.1 TEL: 01-493 9888



HYDRAULIC FOOT OPERATING CHAIR STOOL



Hydraulic, Foot Operated Adjustable Height 24 to 33 inch Adjustable Back Rest Foot Operated Brake Foot Rail

Maximum Manœuvrability

Can be elevated and locked by Surgeon whilst seated

This chair-stool is of special value in prolonged operations such as stapedectomy and ophthalmic surgery

BELMONT E.N.T. HYDRAULIC EXAMINATION CHAIR Model No. 105S

Small and elegant, this chair is heavily sprung and padded with foam rubber, fully revolving and locking by upward pressure on the foot-pedal. Raises and lowers by smooth foot-pedal action, easy finger-tip back reclining handles. Upholstered in Red or Black first-grade Vinyl.

Dimensions:

Height: 3 ft.

Seat Height: 1 ft. 6 in. Outside width: 2 ft. 3 in.

Raises: 6½ in.

Reclining depth: 4 ft. 1 in.




DOWN BROS. AND MAYER & PHELPS LTD CHURCH PATH, MITCHAM, SURREY, ENGLAND

In Canada

410 Dundas Street West, Toronto, 2B, Canada

FOR CLINICAL AUDIOMETRY



Audiometer Booths

prefabricated to ensure correct acoustic environment for threshold audiometry, research, etc. Available in standard and special sizes.

Manual Audiometers

with narrow band masking for highest accuracy and extended resolution. Battery-operated transistor models also available.



Automatic Audiometers

As exclusive U.K. distributors. we are able to offer Rudmose Self-Recording Audiometers from the most simple to the most comprehensive Diagnostic Békésy



Calibration Service, Screening, **Speech & Industrial Audiometers**

Please write for technical literature to meet your needs

AMPLIVOX

HEARING ADVISORY SERVICE LTD 80 New Bond St, London, W1 Tel: 01-493 9888

The merger of

Acousticon Hearing Aids and

Multitone Hearing Aids

is now complete

A & M Hearing Aids Ltd., now the largest British Hearing Aid Manufacturers and incidentally the largest exporters, are thrusting ahead into new spheres of development to the greater benefit of the aurally handicapped.

Acousticon and Multitone aids can be recommended with confidence and enquiries are welcomed.

ACOUSTICON

45 New Cavendish Street, London W.1. Tel: 01-935 0935

MULTITONE

9 New Cavendish Street, London W.1. Tel: 01-935 1422

Or the respective centres in most Provincial Cities.

Just one of the reasons why Ceporin has an important place in the ENT unit



Please mention The Journal of Laryngology and Otology when replying to advertisements

Ceporin cephaloridine

Broad spectrum

Ceporin is highly active against most gram-positive organisms—including penicillin-resistant staphylococci—and many gram-negative organisms.

Bactericidal

Ceporin rapidly kills susceptible organisms at or near the minimum inhibitory concentration, leaving little opportunity for resistance to develop.

Well tolerated

Ceporin has very low toxicity and can be given safely to the newborn.¹ In reduced dosage, Ceporin is safe to use when renal function is impaired² and is usually well tolerated by patients allergic to penicillin.³

Clinical success

"The claims of cephaloridine rest on its very broad range of bactericidal activity and upon its low toxicity, particularly in patients who have shown hypersensitization to penicillin."

Many published conclusions such as this have confirmed the value of Ceporin in the treatment of patients in whom penicillin has proved ineffective or dangerous. Ceporin's broad-spectrum activity is particularly useful when mixed infections are encountered—as, for example, in sinusitis.

New 100 mg vials for babies

For greater convenience in the preparation and administration of small doses, Ceporin is now presented in vials containing 100 mg of cephaloridine. In the usual recommended dosage for infants, 100 mg will be used all at once without waste.

References

- Supplement to Postgrad. med. J. (1967) 43, 105, 112.
- 2. Supplement to Postgrad. med. J. (1967) 43, 87, 92.
- 3. Amer. J. med. Sci. (1966) 251, 275.
- 4, Brit. J. Clin. Pract. (1967) 21, 335.

For your detailed reading Ceporin cephaloridine

Ceporin is cephaloridine, a semi-synthetic, broad-Ceponin is cepnaloridine, a semi-synthetic, broad-spectrum, bactericidal antibiotic derived from cephalosporin C, presented as a water-soluble crystalline powder for parenteral administration in solution. It is usually well tolerated by patients who are allergic to penicillin.

Antibacterial activity

Antipacterial activity
Ceporin is highly active against Staphylococcus aureus
including strains which are resistant to penicillin,
Streptococcus pyogenes, Streptococcus viridans, Diplococcus pneumoniae, Corynebacterium diphtheriae, Bacillus anthracis, Clostridia spp. and some strains of Streptococcus faecalis (enterococcus).

Gram-negative organisms which are sensitive to Ceporin include Proteus mirabilis (the commonest infecting include Proteuts mirabuis (the commonest infecting organism of the Proteus species). Escherichia coli, Neisseria meningilidis, Neisseria gonorthoea, most strains of Klebsiella pneumoniae, and many strains of Haemophilus influenzae. Cepotin is also active against raemopnius iniuenzae. Lepoini is also active against. Treponema and Leptospira spp. It has no activity clinically against Pseudomonas aeruginosa (pyocyanea), Mycobacterium tuberculosis, Brucella abortus, most strains of Aerobacter aerogenes, pathogenic fungi, protozoa or viruses.
Ceporin is highly bactericidal. Like the penicillins it acts

principally against actively growing and dividing cells, of which usually more than 99% are killed in two to five hours, at concentrations only slightly higher than the minimum inhibitory concentration. Development of resistance is therefore uncommon. Ceporin is relatively insensitive to staphylococcal penicillinase,

Respiratory tract infections: follicular tonsillitis,

pharyngitis, sinusitis, acute and chronic bronchitis, infected bronchiectasis, bacterial pneumonia and bronchopneumonia, post-operative chest infections, empyema, lung abscess and complicated whooping

Urinary tract infections: acute and chronic pyelonephritis, cystitis, asymptomatic bacteriuria and bacterial prostatitis. Soft-tissue and skin infections: furunculitis, cellulitis,

Soft-lissue and skin infections: turunculitis, cellulitis, cerabuncles, abscesses, crysipelas, infected gangrene, otitis media and mastoiditis, peritonitis and post-traumat and post-surgical wound infections.

Other infections: septicaemia, whether gram-positive or gram-negative. Endocarditis, both acute and subacute, Meningitis, especially pneumococcal. Gynaecological and obstetrical infections, including septic abortion, and obstetrical infections, including septic abortion, uterine infections, endometritis, amnionitis, pelvic abscess, pelvic cellulitis, breast abscess and prophylactically in Caesarean section and prolonged labour. Neo-natal infection, prophylaxis and treatment. Gonorrhoea and syphilis where penicillin is unsuitable due to resistant organisms or alleryy. Bone and joint infections, including osteomyelitis and septic arthritis, Intensive care, artificial kidney and peritoneal dialysis units—prophylactically and therapeutically. Prophylactically in open-heart, vascular and genito-urinary surgery. Also in orthopaedic surgery where amputations are undertaken because of inadequate blo amputations are undertaken because of inadequate blood

Dental treatment: patients receiving long-term penicillin prophylaxis against endocarditis require a different antibiotic whilst undergoing dental treatment and Ceporin is well suited for this purpose.

General dosage and administration General absorped by mouth. It is usually given by intramuscular or deep subcutaneous injection, which is painless and well tolerated. It may also be given intravenously, intrathecally, intrapleurally or intraperitoneally.

Table 1 General quide to dosage (see also specific dosage recommendations section)

Indications	Adults	Infants and children
Gram-positive infections of a mild or moderate nature* and urinary tract infections *Acute, simple soft tissue infections	15 to 30 mg/kg/day e.g. 0-5 gram two or three times a day or 1 gram twice a day 1 gram once a day is adequate	15 to 30 mg/kg/day (7 to 14 mg/lb/day) divided into two or three doses
Gram-negative or mixed infections (except those of the urinary tract) and severe gram-positive infections	40 to 66 mg/kg/day e.g. 1 gram three times a day or 1.5 grams two or three times a day or 2 grams twice a day	40 to 60 mg/kg/day (18 to 27 mg/lb/day) divided into two or three doses
Infections of exceptional severity (e.g., bacterial endocarditis and septicaemia) and severe, chronic, purulent bronchitis	60 to 100 mg/kg/day e.g. 1·5 to 2 grams three times a day or 1 gram four times a day	60 to 100 mg/kg/day (27 to 45 mg/lb/day) divided into two to four doses
Neo-natal infections therapy prophylaxis		30 mg/kg/day divided into two doses 30 mg/kg/day as one daily dose

General guide to dosage in presence of

impaired renal function
If renal function is impaired and the dosage of the drug

not reduced, then abnormally high, and possibly toxic, levels of the drug may accumulate in the blood and tissues. The degree of renal function impairment should be determined (as, for example, by creatinine clearance,

serum creatinine and blood urea) and, if possible, blood levels of the antibiotic should be monitored. Table 2 is an approximate guide to continuation dosage, following a loading dose of 1 gram of Ceporin.
Adjustment may be needed for individual patients according to the blood levels of drug achieved. (continued overleaf)

Table 2

Blood urea mg/100 ml	Serum creatinine mg/100 ml	Creatinine clearance mg/min	Recommended maximum dosage of Ceporin grams daily
60 to 100	1-2 to 4	>10	2-0
100 to 200	4 to 6	5 to 10	1.0
>200	>6	<5	0.5

Side effects and toxicity

With a dosage of 6 grams or more daily, hyaline casts have appeared temporarily in the urine of some patients, occasionally accompanied by scanty other cellular elements. There have also been rare reports of disturbance of renal function associated with high blood levels of Ceporin. It is important, therefore, when using high doses of the drug (6 grams or more daily) or when renal function is impaired, to avoid abnormally high blood levels of Ceporin. Dosage should be adjusted carefully in patients with severe renal impairment in accordance with patients with severe renal impairment in accordance with blood levels of the drug (see section on dosage recommendations for patients with impaired renal function). As with other antibiotics, Ceporin should be administered with caution to patients with a history of allergy, especially to drugs (including penicillin). Ceporin is usually tolerated well by patients allergic to penicillin, but cross-reaction with penicillin has been encountered rarely. Ceporin occasionally causes hypersensitivity reactions, mostly skin rashes. If this happens the drug should be stopped and not used again in that patient.

Very rarely an anaphylactic reaction has developed. In this event the drug should be discontinued immediately and the patient treated at once with the usual agents

(adrenatine, antihistamines and an intravenous corticosteroid). A few cases of reversible neutropenia have been reported and a temporary slight rise in serum glutamic-oxaloacetic transaminase has been noted. Reversible nystagmus and signs of cerebral irritation have occurred following intrathecal administration of 100 mg or more, but not when the maximum adult intrathecal dose does not exceed 50 mg. There has been no laboratory or clinical evidence of teratogenicity or embryopathic effects but, as with all drugs, Ceporin should be used with caution in the early months of pregnancy.

Legal restriction

To be supplied on prescription only (Therapeutic Substances Act: Part II)

Presentation

Ceporin is issued in vials containing 250 mg, 500 mg and 1 gram of cephaloridine, packed singly and in boxes of five. Vials containing 100 mg of cephaloridine are packed in boxes of five only.



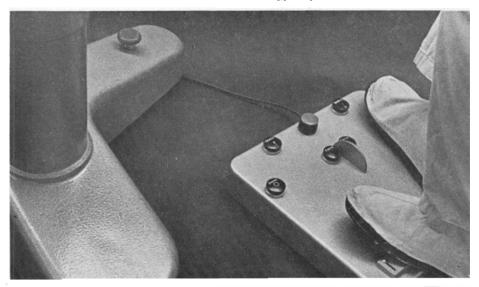
Ceporin is a Glaxo trade mark

Detailed literature available on request



Glaxo Laboratories Ltd Greenford, Middlesex

He's focusing a microscope... while performing New fully motorized Zeiss Operation Microscope II has foot-operated delicate surgery. and zoom action.





Freeing the surgeon's hands for his vital work is such obvious good sense. Yet, only one operation microscope does it—the new Zeiss Operation Microscope II with foot-operated control panel. It's the first fully motorized instrument of

its kind. With motorized zoom optics, you have a choice of any magnification from 2.5 to 53x . . . depending on eyepieces and objective. Throughout the entire range, this unique new zoom system provides a stereo image of unequalled brightness and edge-to-edge sharpness.
Of particular interest in microsurgery is the wide choice of objectives of different focal lengths which allow observation of any area the surgeon wishes to explore.

The swivel-arm arrangement permits setting of the microscope to any desired position.

For deep fissures, a high-intensity coaxial internal illuminator provides bright light. Two additional rotatable, external illuminators give maximum contrast and eliminate glare. An adaptor accepts two binocular tubes so that a second physician can observe exactly the same field stereoscopically. Further, the Zeiss Beam Splitter accommodates monocular observation tubes for two additional observers; for attachment of a photo adaptor for regular, stereo, cine photography, or TV, Power supply, wiring and connectors are built into the instrument's elegant, modern stand.

Full details from Carl Zeiss at Degenhardt & Co Ltd 20/22 Mortimer Street London W1 01-636 8050 (15 lines)





West Germany



For advertisement space in this Journal

apply to

HEADLEY BROTHERS LTD.

Ashford, Kent

THE LARYNGOSCOPE

A Monthly Journal devoted to the disease of EAR, NOSE AND THROAT

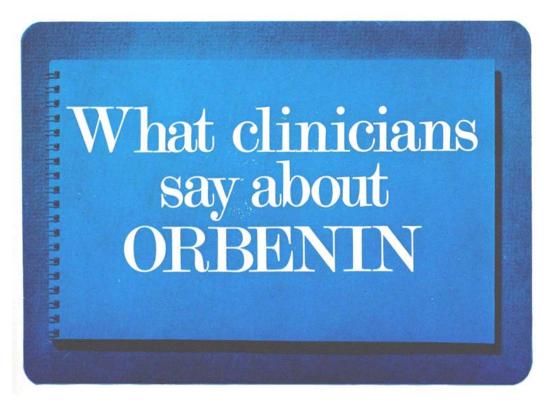
Official organ for the American Laryngological Rhinological and Otological Society

Price \$18.00 per year Canada \$19.00 per year Foreign \$19.00 per year

ESTABLISHED 1896

THEODORE E. WALSH, M.D. EDITOR

517 SOUTH EUCLID AVENUE SAINT LOUIS MO. 63110.



Clinicians have frequently testified to the success of Orbenin in the treatment of Gram-positive infections. World Literature now contains over 400 references to Orbenin.

Pneumonia 🗌 Lųng Abscess 🦳 Tonsillitis 🔝 Pharyngitis 🗌 Acute bronchitis			
Septicaemia			
Boils Carbuncles Infected dermatoses			
Osteomyelitis Osteitis			
Post-operative wound infections Burns Skin graft protection			
Acute endocarditis			
Staphylococcal enterocolitis Staphylococcal urinary tract infections Staphylococcal meningitis			

Dosago

Adults: 500mg (2 capsules) four times daily, by mouth. 250mg (1 vial) by intramuscular injection, four times daily.

Children: Under 2 years—quarter adult dose. 2-10 years—half adult dose.

In severe infections the dosage may be increased.

Contra-indications

Orbenin should not be given to patients with a penicillin allergy or administered by subconjunctival injection.

Side-effects

As with other penicillins.

Additional information is available on request.



Orbenin (Regd.) (cloxacillin sodium BP) is a product of British research at **Beecham Research Laboratories** Brentford, England. originators of the new penicillins.





laccurate diagnostic study made possible with the

A significant advance in the diagnosis of vertigo and accuracy and diagnostic value of Electronystagmography is provided by the Cal Electronystagmograph manufactured by Watson Victor Ltd.

This new aid produces a stable signal and removes the variables associated with the visual observation method. Nystagmus duration and intensity are recorded, adding subtle degrees of values to both these parameters. The progress or



deterioration of a patient's condition may easily be assessed with comparison tests.


This new instrument is fully transistorised, is light (14 lbs), portable and compact, measuring 11" x 8½" x 6½". Power requirements: 240 Volt 50 c/s or 110 Volt 60 c/s.

Since its introduction, the Nystagmograph has many satisfied users throughout the world.

WAISON VICTOR LTD.

Manufactured by Watson Victor Limited. P.O. Box 144, Ryde, N.S.W. 2112, Australia. U.K. Agents, Electro-Medical Supplies, (Greenham) Ltd., 209B Great Portland Street, London, W.1.

Cal Electronystagmograph



whatever the allergen 'broad-spectrum'

Depo-Medrone

provides anti-inflammatory protection during the hay fever season

Whatever the allergen, 'broad-spectrum' Depo-Medrone suppresses all phases of the inflammatory response to provide the pronounced and sustained relief that can make the allergy patient's summer symptom-free.

With one injection (2 cc.) given at the beginning of the season when symptoms appear, "80 per cent of cases are clear of symptoms for the season." The dramatic quality of relief afforded by Depo-Medrone is borne out by such patient comments as "I feel completely normal - as if it were Winter," "I have even been able to cut the grass," "Better than any tablet or spray I have ever had." These were typical of comments from a study in which the majority of the patients obtained virtually complete relief for the duration of the hay fever season.2

Supplied: 40 mg./cc. methylprednisolone acetate in 1 cc., 2 cc. and 5 cc. vials.

1. Practitioner (1967), 198:85. 2. Practitioner (1965), 194:676.

6712 REGISTEREO TRADEMARK: MEDRONE TRADEMARK: DEPO G8 3821.2
Full product information available on request UPJOHN LIMITED . CRAWLEY . SUSSEX

Upjohn



THE DROP

THAT SOOTHES THE INFECTED EAR

'Otosporin' rapidly destroys virtually *all* bacteria commonly found in ear infections, reduces irritation, inflammation and pain. 'Otosporin' brand Drops contain polymyxin B sulphate, neomycin sulphate and hydrocortisone in a bland suspension designed to facilitate penetration. Issued in bottles of 5 ml.

'OTOSPORIN'

Full information is available on request.

