

# J.P. Parker<sup>1</sup>,<sup>†</sup>, C.P. Caulfield<sup>1,2</sup> and R.R. Kerswell<sup>1</sup>

<sup>1</sup>Department of Applied Mathematics and Theoretical Physics, University of Cambridge, Wilberforce Rd, Cambridge CB3 0WA, UK

<sup>2</sup>BP Institute for Multiphase Flow, University of Cambridge, Madingley Rise, Madingley Road, Cambridge CB3 0EZ, UK

(Received 24 June 2020; revised 28 January 2021; accepted 4 February 2021)

It is known that the pitchfork bifurcation of Kelvin–Helmholtz instability occurring at minimum gradient Richardson number  $Ri_m \simeq 1/4$  in viscous stratified shear flows can be subcritical or supercritical depending on the value of the Prandtl number, Pr. Here, we study stratified shear flow restricted to two dimensions at finite Reynolds number, continuously forced to have a constant background density gradient and a hyperbolic tangent shear profile, corresponding to the 'Drazin model' base flow. Bifurcation diagrams are produced for fluids with Pr = 0.7 (typical for air), 3 and 7 (typical for water). For Pr = 3 and 7, steady billow-like solutions are found to exist for strongly stable stratification of  $Ri_m$  beyond 1/2. Interestingly, these solutions are not a direct product of a Kelvin–Helmholtz instability, having half the wavelength of the linear instability, and arising through a superharmonic bifurcation. These short-wavelength states can be tracked down to at least  $Pr \approx 2.3$  and act as instigators of complex dynamics, even in strongly stratified flows. Direct numerical simulations of forced and unforced two-dimensional flows are performed, which support the results of the bifurcation analyses. Perturbations are observed to grow approximately exponentially from random initial conditions where no modal instability is predicted by a linear stability analysis.

Key words: stratified flows, nonlinear instability, bifurcation

† Present address: Emergent Complexity in Physical Systems Laboratory (ECPS), Ecole Polytechnique Fédérale de Lausanne, CH-1015 Lausanne, Switzerland. Email address for correspondence: jeremy.parker@epfl.ch

© The Author(s), 2021. Published by Cambridge University Press. This is an Open Access article, distributed under the terms of the Creative Commons Attribution licence (http://creativecommons.org/licenses/by/4.0/), which permits unrestricted re-use, distribution, and reproduction in any medium, provided the original work is properly cited.

### 1. Introduction

Kelvin–Helmholtz instability (KHI) is believed to be important in geophysical flows found in both the oceans (Smyth & Moum 2012) and atmosphere (Fukao *et al.* 2011; Sun *et al.* 2015). Of particular importance is the generation of abyssal oceanic turbulence by the break down of shear instabilities, which is an area of significant uncertainty in climate modelling (Gregg *et al.* 2018). Direct observations in the atmosphere, such as of sheared clouds, are relatively straightforward to perform, whereas only a few studies have observed Kelvin–Helmholtz billows in the abyssal ocean (Van Haren & Gostiaux 2010). Amongst other parameters, the Prandtl number  $Pr := \nu/\kappa$  (the ratio of kinematic viscosity  $\nu$  to thermal diffusivity  $\kappa$ ) involved in these two settings is different, making it important to understand any resulting differences in the dynamics. In the atmosphere,  $Pr \simeq 0.7$  whereas in the ocean  $Pr \simeq 7$  and when the diffusion of salt is important (described by a diffusivity  $\kappa_s$ ), the equivalent Schmidt number  $Sc := \nu/\kappa_s \simeq 700$  (Thorpe 2005).

Several simple models of stratified mixing layers have been proposed which exhibit KHI. The two most commonly used, the Drazin (1958) and Holmboe (unpublished lecture notes 1960) models, are both found to be linearly stable in the inviscid case when the minimum gradient Richardson number  $Ri_m$  (as defined below) is greater than one quarter. This observation led to the celebrated Miles–Howard theorem (Howard 1961; Miles 1961), which shows that inviscid flows are always linearly stable when the gradient Richardson number is everywhere greater than one quarter. A longstanding challenge has been to determine whether significant nonlinear dynamics is also precluded for  $Ri_m > 1/4$ .

With viscosity, the Prandtl number enters the problem and there is a body of evidence suggesting this parameter has a significant impact on the behaviour of KHI (Klaassen & Peltier 1985*a*; Salehipour, Peltier & Mashayek 2015; Rahmani, Seymour & Lawrence 2016) and stratified turbulence generally (Brucker & Sarkar 2007). In particular, it has been shown that the bifurcation of KHI near (minimum gradient) Richardson number 1/4 is subcritical when Pr > 1 and supercritical when Pr < 1 (Brown, Rosen & Maslowe 1981; Churilov & Shukhman 1987; Lott & Teitelbaum 1992; Mkhinini, Dubos & Drobinski 2013). (In this paper we use the dynamical systems convention that 'subcritical' refers to the stable region  $Ri_m > Ri_c$  and 'supercritical' to the unstable region  $Ri_m < Ri_c$ .) Despite this, most simulations studying the nonlinear behaviour of KHI have concentrated on the degenerate value Pr = 1 (Klaassen & Peltier 1985*b*; Caulfield & Peltier 2000; Mashayek & Peltier 2011; Kaminski, Caulfield & Taylor 2017), which allows a coarser computational grid to be used compared with higher Pr.

Although the effect of Pr on the sub/supercriticality of the bifurcation is well documented, this gives only a weakly nonlinear understanding beyond classical linear stability analyses, and cannot predict the full nonlinear effects. It could be the case that full turbulence is possible through subcritical transition for flows with high minimum Richardson numbers, substantially above 1/4, where turbulence is usually assumed to be suppressed (Thorpe 2005), or it could be that non-trivial, nonlinear states do not exist in flows with  $Ri_m$  significantly larger than 1/4, and that the behaviour is simple and transient, as was found for Pr = 1 (Parker, Caulfield & Kerswell 2019). Below, we argue for the former scenario by presenting direct evidence that two-dimensional finite-amplitude billow-like states exist for  $Ri_m \gtrsim 0.4 - i.e.$  substantially above  $1/4 - \text{ for } Pr \gtrsim 2.3$  and indirect evidence that this situation continues below this threshold. Importantly, this implies that complicated temporal dynamics is possible for flows generally considered inert due to a lack of a Kelvin–Helmholtz linear instability.

To establish this key result, the paper proceeds as follows. In §2, the equations of our forced model and numerical methods are briefly presented while in §3, bifurcation

diagrams of the forced two-dimensional flow are given for  $Pr \in \{0.7, 3, 7\}$ , and the differences and continuous change between these two values are discussed. Finally, §4 compares the time evolution of the forced and the equivalent unforced systems by performing a two-dimensional direct numerical simulation (DNS) of the flow at various Richardson numbers, before concluding remarks are made in §5.

# 2. Methods

We study the Boussinesq equations for velocity  $\boldsymbol{u}$  and buoyancy  $\boldsymbol{b}$ 

$$\frac{\partial \boldsymbol{u}}{\partial t} + \boldsymbol{u} \cdot \boldsymbol{\nabla} \boldsymbol{u} = -\boldsymbol{\nabla} p + Ri_b b \boldsymbol{e}_z + \frac{1}{Re} \boldsymbol{\nabla}^2 \boldsymbol{u}, \qquad (2.1a)$$

$$\frac{\partial b}{\partial t} + \boldsymbol{u} \cdot \boldsymbol{\nabla} b = \frac{1}{RePr} \boldsymbol{\nabla}^2 b, \qquad (2.1b)$$

$$\nabla \cdot \boldsymbol{u} = \boldsymbol{0}. \tag{2.1c}$$

The non-dimensional parameters are the Reynolds number Re, quantifying the relative importance of inertia to viscosity, the Prandtl number Pr, quantifying the relative importance of diffusion of buoyancy to viscosity, and the bulk Richardson number  $Ri_b$ , quantifying the relative importance of buoyancy to shear. With a gravitational acceleration g, shear layer depth  $2d^*$ , velocity difference  $2U^*$ , reference density  $\rho^*$ , reference density gradient  $\Delta \rho^*/d^*$  and diffusivities  $\nu$  and  $\kappa$  for momentum and density respectively, these are calculated as

$$Re := U^* d^* / \nu, \quad Pr := \nu / \kappa \quad \text{and} \quad Ri_b := \frac{g \Delta \rho^* d^*}{\rho^* U^{*2}}.$$
 (2.2*a*-*c*)

In this paper we consider the evolution of perturbations away from the flow  $u = \tanh z e_x$ , b = z. This is the so-called 'Drazin model' of a mixing layer, for which weakly nonlinear analyses have been performed (Churilov & Shukhman 1987). Unlike the perhaps more commonly considered 'Holmboe model' with  $b = \tanh z$ , the Drazin model does not exhibit the viscous Holmboe instability discussed in Parker, Caulfield & Kerswell (2020), which would complicate our picture. Using the Drazin model, the gradient Richardson number of the flow  $Ri_g$  is bounded below by  $Ri_b$ , since

$$Ri_{g}(z) := Ri_{b} \frac{db/dz}{(du/dz)^{2}} \ge Ri_{m} = Ri_{b} = Ri_{g}(0).$$
(2.3)

Therefore, for this flow, the dynamically significant minimum gradient Richardson number  $Ri_m$  corresponds to the bulk Richardson number  $Ri_b$  which appears as a coupling parameter in the governing equations. Furthermore, the Miles–Howard theorem thus implies linear stability for  $Ri_b > 1/4$  at infinite Re.

For finite Re, these choices of velocity and buoyancy profiles are not steady solutions of (2.1), but will diffuse away on an O(Re) time scale. Nevertheless, the background profiles can be considered steady for the perturbation dynamics over a shorter time scale. Therefore, when finding bifurcation diagrams (which require a non-decaying base state from which finite amplitude states can bifurcate), we study solutions of the related forced equations

$$\frac{\partial \boldsymbol{u}}{\partial t} + \boldsymbol{u} \cdot \boldsymbol{\nabla} \boldsymbol{u} + \tanh z \frac{\partial \boldsymbol{u}}{\partial x} + w \operatorname{sech}^2 z = -\boldsymbol{\nabla} p + Ri_b b \boldsymbol{e}_z + \frac{1}{Re} \boldsymbol{\nabla}^2 \boldsymbol{u}, \qquad (2.4a)$$

J.P. Parker, C.P. Caulfield and R.R. Kerswell

$$\frac{\partial b}{\partial t} + \boldsymbol{u} \cdot \boldsymbol{\nabla} b + \tanh z \frac{\partial b}{\partial x} + \boldsymbol{w} = \frac{1}{RePr} \boldsymbol{\nabla}^2 b, \qquad (2.4b)$$

$$\nabla \cdot \boldsymbol{u} = \boldsymbol{0}, \tag{2.4c}$$

where now u, b and p represent the (possibly large) disturbances away from the background flow. Throughout, we take Re = 1000 which is relatively low compared with most modern DNSs, (see for example Salehipour *et al.* 2015) but the high Pr combined with the computational intensity of the state tracking means that higher Re are not at present feasible. This limitation is discussed in § 5.

The equations are solved on a two-dimensional domain periodic in the *x* direction with length  $L_x$ . Stress-free boundary conditions are imposed at  $z = \pm L_z$ . Both the solution of these equations and the finding and tracking of states and bifurcations largely uses the procedures presented in Parker *et al.* (2019). The key difference is that the non-uniform vertical grid has been modified to give a broader region of high resolution in the centre of the domain, in that we now use grid points located at

$$z_n = \frac{L_z}{3} \left[ 2 \left( \frac{2n - N_z - 1}{N_z - 1} \right)^7 + \left( \frac{2n - N_z - 1}{N_z - 1} \right) \right].$$
 (2.5)

States are converged using Newton-generalised minimal residual (GMRES), then followed as parameters vary using pseudo-arclength continuation. The bifurcation analysis of § 3 uses a grid with  $N_x = 64$  horizontal grid points and  $N_z = 512$  vertical grid points, which was shown to be sufficiently accurate by reconverging some of the points at  $N_x = 256$ ,  $N_z = 768$ . For the DNSs of § 4, for which much more complex spatial structures are possible,  $N_x = 256$  and  $N_z = 768$  are used.

For a state X = (u, b), we define the (energy-like) norm

$$\|X\| := \sqrt{\frac{1}{L_x} \int_{-L_z}^{L_z} dz \int_0^{L_x} dx \left( |\boldsymbol{u}|^2 + Ri_b b^2 \right)}.$$
 (2.6)

We also define a second function m(X) of a given state, a measure of the component of the vertical velocity in the first Fourier mode

$$m(X) := \frac{1}{L_x} \int_{-L_z}^{L_z} dz \int_0^{L_x} dx \, u_z \sin \frac{2\pi x}{L_x}.$$
 (2.7)

## 3. Bifurcation diagrams

Figure 1 shows the linear stability, calculated using a code from Smyth & Carpenter (2019), of the flows considered. The shape of the stability boundary is very close to the inviscid analytical result  $Ri_b = k^2(1 - k^2)$  (Drazin 1958), which is overlaid. One curious difference is the presence of bands of instability at low wavenumbers. These have non-zero phase speed, and are similar to the 'Holmboe instability' mentioned in passing by Smyth & Peltier (1989) for a linear stratification and piecewise linear shear. The exact structure of these unstable bands is highly sensitive to the domain height, and they are believed to be caused by a resonance between discretised internal waves and the shear. This diagram varies little as Pr is changed. However, as we demonstrate below, the nonlinear behaviour is strongly affected by Pr.

Henceforth we concentrate on the case of a domain of fixed streamwise length  $L_x = 2\sqrt{2}\pi$ . This is the wavelength of the marginally unstable mode at  $Ri_b = 1/4$  in the

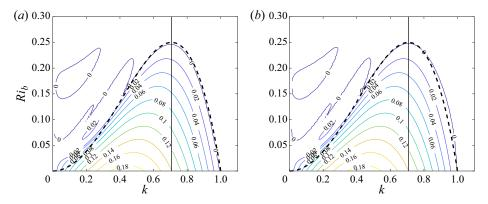


Figure 1. Linear stability diagrams of the flow at Re = 1000 for (a) Pr = 0.7, (b) Pr = 7, given as contours of the growth rate  $\sigma$  plotted against the wavenumber k and  $Ri_b$ , where the fastest growing mode of the form  $\exp(ik(x - ct) + \sigma t)\hat{u}(z)$  has been found. The vertical line marks the wavenumber corresponding to a mode-1 disturbance in our domain of length  $2\sqrt{2}\pi$ . Note that mode-*n*,  $n \ge 2$ , are all stable for all  $Ri_b$ . The dashed line shows the stability boundary calculated by Drazin (1958) for  $Re \to \infty$ . Here, as with all the nonlinear calculations, the domain half-height is  $L_z = 10$ .

inviscid, unbounded case, which is little modified in our viscous domain of finite height. The associated wavenumber  $k_1 := 1/\sqrt{2}$  is marked on figure 1 as a vertical line. For  $0.7 \le Pr \le 7$  the critical Richardson number  $Ri_c$  is close to, but slightly less than 1/4 due to viscous effects:  $Ri_c \approx 0.246$  for Pr = 0.7 and  $Ri_c \approx 0.248$  for Pr = 7. Note that, for this choice of domain size, only mode-1 disturbances (i.e. those which have one wavelength in the domain) are linearly unstable, as any mode with  $k \ge 2k_1$  (and therefore any mode with two or more wavelengths in the domain) is linearly stable. A domain height of  $L_z = 10$  was chosen, as this was assumed to be sufficiently large compared with  $L_x$  that the behaviour at large  $Ri_b$  is not significantly altered, while still being computationally efficient. At low  $Ri_b$ , this choice of  $L_z$  becomes significant, as discussed a little later.

Figure 2 shows the primary branch of steady Kelvin–Helmholtz (KH) states at Pr = 0.7 which bifurcates from the background flow at  $Ri_b \approx 0.246$ , in agreement with the linear stability analysis of figure 1(*a*). The branch was found to be stable at  $Ri_b = 0.24$ , and a state was converged here using a simple timestepper. The rest of the branch was traced out using pseudo-arclength continuation. The pitchfork bifurcation is clearly supercritical, in agreement with weakly nonlinear theory. Figure 2 also shows the bifurcation curve at Pr = 1 described in Parker *et al.* (2019). This is close to the degenerate case between super- and sub-criticality; it can just be made out that this case is very slightly subcritical.

Figure 3 shows the much more complicated situation at Pr = 7. The pitchfork bifurcation  $P_0$  at  $Ri_b \approx 0.247$  of the background flow is subcritical, in agreement with weakly nonlinear theory. The state which arises is therefore unstable, and was converged by a conventional edge-tracking procedure (e.g. Schneider, Eckhardt & Yorke 2007). Edge tracking was performed at  $Ri_b = 0.26$ , applying interval bisection with initial conditions of the upper branch state with wavenumber  $k = k_1$  (see below), scaled to have lower amplitudes. At  $P_1$ , two symmetric branches of wavenumber  $k_1$ , which differ in phase by  $\pi/2$ , collide to give a state with wavenumber  $k_2 := 2k_1$ . The saddle-node bifurcations  $S_1$ ,  $S_2$  and  $S_3$  indicate the location of this mode-2 branch.

Separately to this, a stable upper branch state from Pr = 3 (where the system gives a simpler subcritical bifurcation, see below) was continued up in Pr to give rise to the mode-1 states of wavenumber  $k_1$  which join at the pitchfork  $P_2$ . At this value of Pr, none of

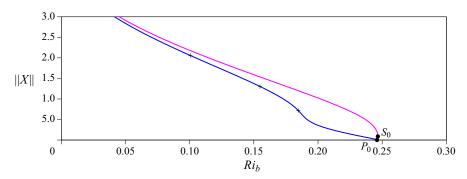


Figure 2. Bifurcation diagram for the Drazin model with a domain width of  $2\sqrt{2\pi}$ , with Re = 1000 and Pr = 0.7 (blue) and Pr = 1 (pink). The line represents a steady state solution with magnitude shown on the vertical axis. The crosses mark points reconverged at a higher resolution.

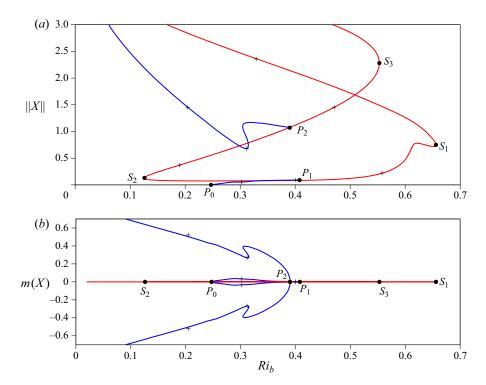


Figure 3. (a) As for figure 2, but with Pr = 7. (b) The same data, showing the contribution of the first Fourier mode in the streamwise direction to the states. The blue lines show states with wavenumber  $k_1 := 1/\sqrt{2}$ , in agreement with the linear instability of the background flow. The red lines show states with wavenumber  $k_2 := 2k_1$ , which arise at the pitchfork bifurcation  $P_1$ . The crosses mark points reconverged at a higher resolution.

this branch is stable. In fact, numerous other pitchfork and Hopf bifurcations, the precise locations of which were not determined, were found to exist on all branches, so that only a small section of the  $k_2$  branch is stable. These secondary bifurcations give rise to the complex and apparently chaotic behaviour of the system discussed in § 4. A systematic stability analysis of all the states in the figures was not performed, but none of a sample of

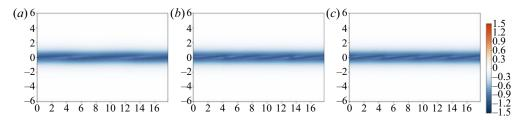


Figure 4. Vorticity fields of the steady perturbation states at Pr = 7 on the mode-1 branch connecting  $P_0$  and  $P_1$ ; (a)  $Ri_b \approx 0.3$ , (b)  $Ri_b \approx 0.4$ , (c) at  $P_1$ ,  $Ri_b \approx 0.41$ . Here, and in all other such figures, two domain widths have been plotted to show the periodic structure.

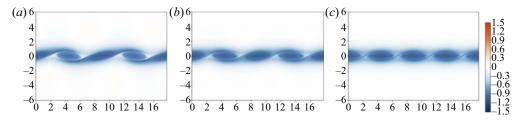


Figure 5. Vorticity fields on the upper mode-1 ( $k = k_1$ ) branch at Pr = 7; (a)  $Ri_b \approx 0.34$ , (b)  $Ri_b \approx 0.38$ , (c) at  $P_2$ ,  $Ri_b \approx 0.39$ .

states at Pr = 7 was found to be stable using a simple Arnoldi algorithm (see Parker *et al.* 2019).

As the states in figures 2 and 3 are traced to lower  $Ri_b$  and their amplitude and therefore physical extent becomes sufficiently large, the states begin to 'feel' the effects of the boundaries at  $z = \pm L_z = \pm 10$ . At this point, the structure changes dramatically, with the branches folding back to higher  $Ri_b$ , and the results are no longer physically relevant to unbounded flows. We have therefore chosen to exclude these sections from the diagrams. In an unbounded or sufficiently tall domain, the unstable states presumably continue past  $Ri_b = 0$ , as the unstratified KHI saturates as a finite amplitude 'billow', although whether this also occurs for the  $k_2$  branch is unclear.

Figure 4 depicts three low-amplitude states on the branch between the pitchfork bifurcations  $P_0$  and  $P_1$ . Figure 4(*a*) is relatively close to the primary pitchfork  $P_0$ , and shows a clear mode-1 structure of wavenumber  $k_1$ , in agreement with the unstable eigenmode of the background flow, which the structure closely resembles. Figure 4(*b*) is further along the branch and there is now a noticeable mode-2 signal, manifesting as a structure emerging between the two 'billows'. The amplitude has also increased. There is a natural transition therefore between the eigenmode and the pure mode-2 structure at  $P_1$ , as shown in figure 4(*c*). A similar transition, at significantly higher amplitude, with structures much more closely resembling classic KH billows, is observed on the upper branch, as  $R_{i_b}$  increases towards  $P_2$  (figure 5).

Figure 6 shows the mode-2 structures, i.e. those with wavenumber  $k_2$ , at the three saddle-node bifurcation points. They are all qualitatively different.  $S_1$  and  $S_3$ , in figures 6(a) and 6(c) respectively, are both highly reminiscent of classical KH billows, with a clear elliptical vortex. At  $S_1$  the billows are significantly separated spatially, but at  $S_3$  they are much more closely backed, but still with a distinctive 'braid' region connecting them. At  $S_2$ , a low-amplitude state intermediate between  $S_1$  and  $S_3$ , the structure is different again, and much less familiar.

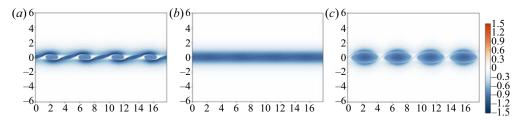


Figure 6. Vorticity fields of the mode-2 ( $k = k_2$ ) steady states at Pr = 7 at the saddle-node bifurcations (a)  $S_1$ , (b)  $S_2$ , (c)  $S_3$ .

The bifurcation points labelled in figure 3 can themselves be converged using a Newton-GMRES method, and tracked as Pr is varied, in a way identical to the tracking of bifurcation points as Re varies in Parker *et al.* (2019). The basic (mode-1) saddle-node bifurcation found in that paper, which we call  $S_0$ , was continued to larger values of Pr just as those of figure 3 were continued to smaller values of Pr. The primary pitchfork  $P_0$ , which exists for Pr < 1 too, can be found using this method or from linear stability analysis of the background flow. The results are shown in figure 7;  $S_1$  and  $S_3$  were found to be difficult to converge and continue, due to the presence of several marginally stable eigenvalues nearby, but were located directly at Pr = 7 and Pr = 3;  $S_0$  could not be continued beyond Pr = 3.8, and there is no obvious bifurcation point which corresponds to  $S_0$  in figure 3;  $P_1$ ,  $P_2$  and  $S_2$  all stopped converging below Pr = 2.3 and they appear to collide and disappear.

To clarify the situation, the intermediate value Pr = 3 was studied in detail (figure 8). The main (mode-1) branch, with  $k = k_1$  and which connects to the fundamental pitchfork  $P_0$ , is a simple subcritical curve, extending up to  $Ri_b \approx 0.3$ . Completely disconnected from this, extending to higher  $Ri_b$ , is a mode-2 loop (with  $k = k_2$ ), which is a continuation of the similar curve shown in figure 3. There is also a mode-1 branch ( $k = k_1$ ) connected to this, which links  $P_1$  and  $P_2$ . Between Pr = 3 and Pr = 7, this mode-1 branch collides with the fundamental mode-1 branch to give the situation in figure 3. Below Pr = 3, it appears that this disconnected curve closes at  $Pr \approx 2.3$ , although the picture is incomplete, since the behaviour of the states at high amplitude is unknown. The most natural explanation would be that the  $k_2$  branch is a closed loop, but no evidence of this has been found up to amplitudes for which the finite vertical domain size becomes important and obscures the results.

#### 4. Direct numerical simulations

As mentioned in § 2, the (2.4) are an approximation for large but finite Re, which ignores the fact that the background profiles diffuse. This is not a problem for rapidly changing perturbations to the background flow, but many of the connections between the steady states found in § 3 appear to be very slow dynamically. In particular, although the KHI grows rapidly from small disturbances to the background, it took exceptionally long time integrations, of non-dimensional times an order of magnitude larger than Re, before the billow states were steady enough for the Newton iteration to converge on the stable states. For this reason, it is unwise to draw conclusions about the unforced system directly from the results of § 3. The steady states of the forced system do not correspond to steady states in the unforced system, and a bifurcation analysis in the same way is not possible. Therefore, we explore the behaviour of the unforced system (2.1) using (two-dimensional) direct numerical simulation.

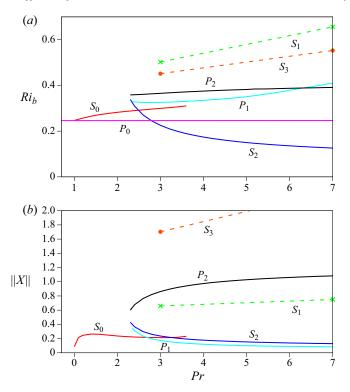


Figure 7. Tracking of the various bifurcation points shown in figures 2 and 3 as Pr varies;  $S_1$  and  $S_3$  were not tracked, but their locations at Pr = 3 and Pr = 7 have been marked and interpolated with dashed lines.

DNSs started from randomly perturbed states may follow chaotic trajectories and visit states much more spatially complex than the simple steady states discussed in § 3. Therefore, a much higher resolution is required to avoid 'ringing' artifacts and be confident that the equations are being solved accurately. It was found to be sufficient to use 256 horizontal modes and 768 grid points vertically. All the simulations are performed at Re = 1000, with a domain half-height  $L_z = 10$ , in agreement with the calculations of the previous section.

## 4.1. DNS of exact states

We directly compare DNS of states found in § 3, with and without the background forcing and an additional perturbation. Our aim is to determine how much the forcing affects the dynamics, rather than a complete characterisation of the dynamics without forcing. Therefore, we concentrate on one choice of parameters, for which we have a number of interesting exact states, Pr = 7 and  $Ri_b = 0.3$ . We initialise the flows with the  $k = k_1$ and  $k = k_2$  states at  $Ri_b = 0.3$  which both have  $||X|| \approx 0.75$ . To these we add a random perturbation of energy  $\frac{1}{2}||X||^2 = 0.001$ .

The results are shown in figures 9–12, as well as the supplemental movies available at https://doi.org/10.1017/jfm.2021.125. As expected, the forced, unperturbed simulations (figures 9c-12c) show perfectly steady states. Without the artificial forcing (figures 9a-12a), the states gradually decay, with only slow changes in form. This suggests that the dynamics of the forced system is, in some sense, orthogonal to the diffusion of the background flow. When a perturbation is added to the  $k_2$  state, chaotic behaviour develops

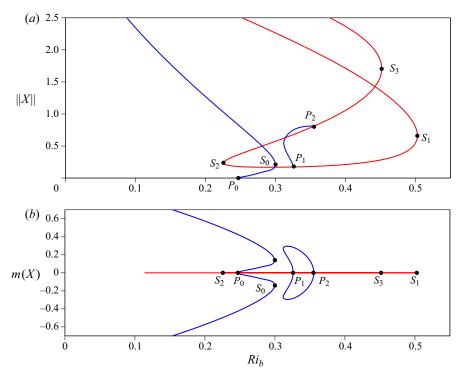


Figure 8. As for figure 3, but with Pr = 3.

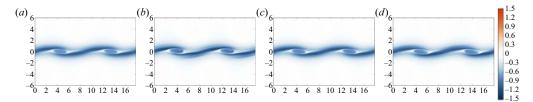


Figure 9. Total vorticity field of simulations at time t = 20 for the  $k_1$  exact state at Pr = 7, Ri = 0.3. (*a*) Unforced, unperturbed. (*b*) Unforced, perturbed. (*c*) Forced, unperturbed. (*d*) Forced, perturbed.

in both the unforced (figures 11b and 12b) and forced (figures 11d and 12d) cases. This takes the form of a  $k_1$  billow, although of a significantly higher amplitude that the  $k_1$  steady state. This is an example of a 'billow pairing' subharmonic instability (Winant & Browand 1974; Klaassen & Peltier 1989). In the perturbed simulations of the  $k_1$  steady state, there is no such energetic activity, suggesting that the state is fairly stable. A linear stability analysis shows that it is in fact weakly unstable, perhaps explaining why, in the unforced case, a  $k_2$  billow is beginning to develop at the end of the t = 100 time window. Overall, good agreement between the forced and unforced cases is observed, and the differences can be attributed to the obvious decay of energy, as well as the random nature of the perturbations.

915 A37-10

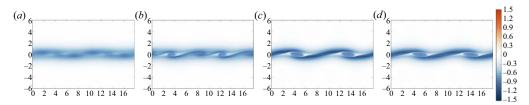


Figure 10. Vorticity at t = 100 for the  $k_1$  exact state at Pr = 7, Ri = 0.3. (*a*) Unforced, unperturbed. (*b*) Unforced, perturbed. (*c*) Forced, unperturbed. (*d*) Forced, perturbed.

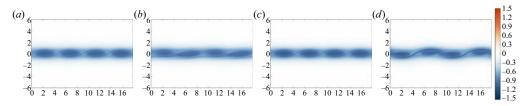


Figure 11. Vorticity at t = 20 for the  $k_2$  exact state at Pr = 7, Ri = 0.3. (*a*) Unforced, unperturbed. (*b*) Unforced, perturbed. (*c*) Forced, unperturbed. (*d*) Forced, perturbed.

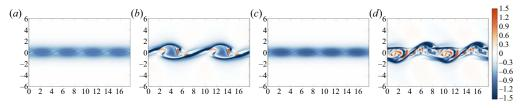


Figure 12. Vorticity at t = 100 for the  $k_2$  exact state at Pr = 7, Ri = 0.3. (*a*) Unforced, unperturbed. (*b*) Unforced, perturbed. (*c*) Forced, unperturbed. (*d*) Forced, perturbed.

### 4.2. DNS of random initial conditions

In the previous subsection, the initial conditions in the unforced simulations were billow structures, so it is no surprise that billows are observed later in the simulations. However, from those results, it is not clear that KH billows can develop 'naturally' (i.e. from random perturbations of sufficient amplitude) in the subcritical regions of parameter space, in what might be called a nonlinear KH instability. Therefore, here we additionally perform DNS using completely random, large-amplitude perturbations to the one-dimensional background flow.

Eight different simulations were performed. We study the cases of Pr = 0.7 and Pr = 7, modelling air and water;  $Ri_b = 0.1$  and  $Ri_b = 0.3$  for the supercritical and subcritical regions; and initial disturbance wavenumbers  $k_1$ , for which the linear instability is approximately maximised, and  $k_2$ , for which no linear instability is predicted but for which we found nonlinear steady states. The simulations of (2.1) are started from the Drazin model plus a random perturbation,

$$\boldsymbol{u} = \tanh \boldsymbol{z}\boldsymbol{e}_{\boldsymbol{x}} + \boldsymbol{u}', \quad \boldsymbol{b} = \boldsymbol{z} + \boldsymbol{b}', \tag{4.1a,b}$$

where the perturbation X = (u', b') has components only in the first 42 Fourier modes horizontally (with even-numbered modes only for  $k_2$ ) and first four Hermite polynomials vertically, as in Parker *et al.* (2020). This perturbation is entirely random, and does not

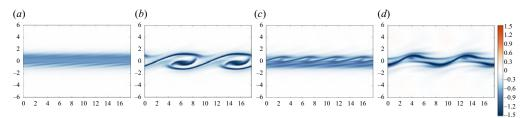


Figure 13. Total vorticity field of the unforced flow at time t = 20 for the Drazin model plus a random perturbation. Parameter values: Re = 1000, Pr = 0.7. For (a)  $Ri_b = 0.1$ ,  $k = k_2$ , (b)  $Ri_b = 0.1$ ,  $k = k_1$ , (c)  $Ri_b = 0.3$ ,  $k = k_2$ , (d)  $Ri_b = 0.3$ ,  $k = k_1$ .

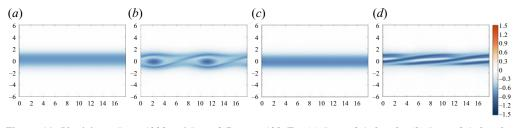


Figure 14. Vorticity at Re = 1000 and Pr = 0.7 at t = 100. For (a)  $Ri_b = 0.1$ ,  $k = k_2$ , (b)  $Ri_b = 0.1$ ,  $k = k_1$ , (c)  $Ri_b = 0.3$ ,  $k = k_2$ , (d)  $Ri_b = 0.3$ ,  $k = k_1$ .

correspond to the modes found by bifurcation analysis, except insofar as the streamwise wavelength of the disturbances are the same, as they are required to be by the periodic boundary conditions imposed on all domains considered here. The initial perturbations are scaled to have amplitude ||X|| = 0.3, a relatively large disturbance, which is significantly greater than that of the lowest branch of states in figure 3, and therefore should be sufficient to push the dynamical system out of the basin of attraction of the laminar background flow. Due to the random nature of the initial conditions, it is possible that no instability is detected even when the parameters are favourable. The results presented here represent a single realisation of the random initial conditions, and since reasonable agreement was found with our bifurcation results, no attempt has been made to more systematically sample the possible results.

The relative phases and amplitudes of the individual Fourier modes within the initial conditions are likely to have a significant impact on which structures ultimately develop, in a situation such as that at Pr = 7, where several different steady states are known to exist in the forced model. One particular consequence of choosing the initial conditions in this way is that the random perturbation in general adds a mean streamwise velocity to the flow, so that billows appear to propagate through the domain. These do not represent intrinsically moving structures, but are merely a symmetry of the system which was suppressed in the previous section.

For perturbations with  $k = k_2$  at Pr = 0.7, no significant nonlinear behaviour was observed at either value of  $Ri_b$ . Figures 13(*a*) and 13(*c*) both show S-shaped vorticity streaks characteristic of the transient, linear Orr mechanism at t = 20. By t = 100, as shown in figures 14(*a*) and 14(*c*), these have diffused away to give simple shear layers, which are slightly asymmetric due to the random nature of the initial perturbations. These results are unsurprising, since no linear instability exists at this wavelength and we did not detect any nonlinear modes at this Pr either.

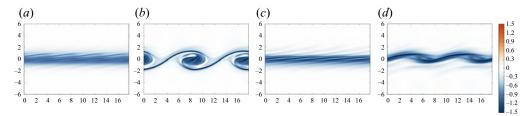


Figure 15. Vorticity at Re = 1000 and Pr = 7 at t = 20. For (a)  $Ri_b = 0.1$ ,  $k = k_2$ , (b)  $Ri_b = 0.1$ ,  $k = k_1$ , (c)  $Ri_b = 0.3$ ,  $k = k_2$ , (d)  $Ri_b = 0.3$ ,  $k = k_1$ .

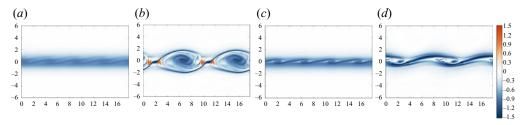


Figure 16. Vorticity at Re = 1000 and Pr = 7 at t = 100. For (a)  $Ri_b = 0.1$ ,  $k = k_2$ , (b)  $Ri_b = 0.1$ ,  $k = k_1$ , (c)  $Ri_b = 0.3$ ,  $k = k_2$ , (d)  $Ri_b = 0.3$ ,  $k = k_1$ .

For perturbations with  $k = k_1$  at Pr = 0.7, long-lived, nonlinear billow structures are observed at both  $Ri_b = 0.1$  (figures 13b and 14b) and  $Ri_b = 0.3$  (figures 13d and 14d). The former is to be expected since a linear instability exists, but the latter is more surprising, as the base flow is linearly stable and the results of § 3 show the bifurcation to be a simple supercritical one. The existence of a finite-amplitude steady state in the forced model should be expected to imply non-trivial dynamics in the unforced simulations, but the converse is not necessarily true. We speculate further on this case in § 5.

The  $k = k_2$  simulation at Pr = 7 and  $Ri_b = 0.3$  shows what we believe to be the most novel result reported here, namely that Kelvin–Helmholtz-like billows can exist in domains too narrow to support a linear instability. Figures 15(c) and 16(c) show the slow development of a higher-amplitude state, which is very similar to the exact solution shown in figure 6(a). Figure 15(a) with  $Ri_b = 0.1$  appears to show only the results of the Orr mechanism on the initial perturbation, but by t = 100 shown in figure 16(a) one can just discern a long-lived, low-amplitude structure which is reminiscent of the lower branch of solutions found in § 3, as shown in figure 6(b).

Figures 15(*b*) and 16(*b*) show the large billow which develops at Pr = 7 and  $Ri_b = 0.1$ . This is despite the fact that we also found steady states with double this wavenumber in the forced model, but since all the states we found at these parameters were unstable, it is difficult to draw conclusions. Similarly at  $Ri_b = 0.3$  in figures 15(*d*) and 16(*d*), a small billow of wavenumber  $k_1$  is observed. It could be the case that the initial perturbation determines whether a mode-1 or mode-2 structure develops in the wider domain, since the initial amplitude is rather large and the results are noisy, or this could be evidence that the mode-1 structure is, in some sense, more stable.

Since in this unforced version the background flow diffuses away, the energy in the perturbation to this background, i.e. the energy in the billow states, is also expected to diffuse away. Figures 17 and 18 show the evolution of the total energy of the perturbation  $\frac{1}{2}||X||^2$  for these simulations. Although in several cases there is an initial growth of energy

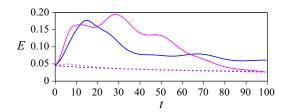


Figure 17. Perturbation energy from unforced DNS at Pr = 0.7, as depicted in figures 13 and 14. Blue:  $Ri_b = 0.1$ , pink:  $Ri_b = 0.3$ . Solid:  $k = k_1$ , dashed:  $k = k_2$ .

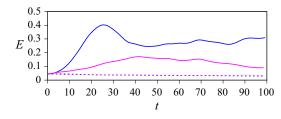


Figure 18. Perturbation energy from unforced DNS at Pr = 7, as depicted in figures 15 and 16. Blue:  $Ri_b = 0.1$ , pink:  $Ri_b = 0.3$ . Solid:  $k = k_1$ , dashed:  $k = k_2$ .

before it decreases, there is no one clear energy level or steady state to which the state is attracted, and so direct comparison with the amplitudes on the bifurcation diagrams in § 3 is not fruitful. The  $k_1$  simulations show wavy lines at large energy, in agreement with the simulations in § 4.1, for which chaotic  $k_1$  billows were found – in that case triggered by perturbing  $k_2$  exact states. The simulations restricted to  $k_2$  instead show slow decay, regardless of whether long-lived billow states develop or not, indicating that the clear  $k_2$ structures visible in the simulations are potentially less physically relevant than the  $k_1$ structures.

Movies of all eight of these simulations are available in the supplementary material. In the movies, a clear distinction is visible between the strongly unstable cases, with  $k = k_1$ , for which the initial billow growth leads to energetic and chaotic behaviour, and the remaining cases, for which the initial structures, if they develop at all, merely diffuse away without any strong overturning. We note again that in some situations the billows are observed to propagate through the domain; this is not evidence of a Holmboe wave type instability with phase speed significantly different from the mean flow speed, but rather a consequence of the large-amplitude initial perturbation having a net effect on the mean flow.

## 5. Conclusion

This paper presents a systematic study of the nonlinear behaviour of the Drazin model of a two-dimensional finite Reynolds number stratified shear layer – a hyperbolic tangent shear and constant density gradient – at three different values of Pr, using both the tracking of exact coherent structures in the forced system and DNSs of the forced and unforced systems.

In the Pr = 0.7 case, we found a simple, supercritical pitchfork bifurcation, with the resulting steady-state Kelvin–Helmholtz billows increasing in amplitude as (minimum) Richardson number is decreased, so far as we could track them. This agrees with weakly nonlinear results which predict a supercritical bifurcation for Pr < 1. Despite the fact

that we have found no finite-amplitude steady states at  $Ri_b > 1/4$  when Pr = 0.7, the unforced simulations of § 4 showed clear nonlinear billow-like structures at  $Ri_b = 0.3$ . This could mean that there are additional steady states which are either connected to the primary instability by a bifurcation of the upper branch, or disconnected, perhaps through a homotopic continuation of the disconnected states found at Pr = 3 (see figure 8). It could also be the case that these structures appear on trajectories which do not have an associated steady state, but rather represent an excitable system, for which the base state is stable but fast/slow dynamics nevertheless allows rapid transient growth. The observation of this structure means we are unable to state categorically whether significant nonlinear behaviour – which could lead to turbulence and mixing in the three-dimensional case – is likely to occur for  $Ri_b > 1/4$  in gases, although these results and the work of Kaminski *et al.* (2017) are highly suggestive that there is more to discover at  $Pr \leq 1$ .

We observed a strongly subcritical pitchfork bifurcation in the flow modelling water with Pr = 7, as expected from the weakly nonlinear predictions. Significantly, states were found to exist well above  $Ri_b = 0.5$ . Moreover, the fact that the mode-1 structure bifurcates in a superharmonic instability into a hitherto-unknown mode-2 structure implies that billow structures exist at wavelengths which are linearly stable. In § 4, we demonstrated good agreement between the forced model used for the bifurcation diagrams, and an unforced model, which may be seen as more realistic for geophysical flows (the other approximations notwithstanding). In particular, we observed that random initial conditions can trigger both  $k_1$  and  $k_2$  billows at both  $Ri_b = 0.1$  and  $Ri_b = 0.3$ . These results clearly indicate that in oceanic flows, the Miles–Howard criterion for linear stability does not preclude complicated mixing dynamics on times short compared to viscous diffusion.

The transition between Pr = 0.7 and Pr = 7 was studied in the forced model, to understand how the structures relate to one another. Both Pr = 1 and Pr = 3 show the primary branch of billow states to be a simple subcritical one, but at Pr = 3, disconnected mode-1 states were also found, connecting to the mode-2 states at Pr = 7, and apparently disappearing below Pr = 2.3. Increasing the Prandtl number above 3, the disconnected mode-1 branch collides at some point (<7) with the primary mode-1 branch to fundamentally change the mode-1 solution topology. Given this microcosm of behaviour, it is entirely plausible that (a) further loops of mode-1 solutions exist off the mode-2 branch and survive down below  $Pr \approx 2.3$  as well as (b) the mode-2 branch itself reaches to much lower Pr. In fact, it is not inconceivable that the mode-2 branch exists at Pr = 1 but is not at all connected to the primary mode-1 branch of KHI tracked in Parker *et al.* (2019).

The results presented here add to a body of literature considering the dependence on Pr of the behaviour of KHI, with possible consequences in oceanographic applications. Previous authors have found that mixing efficiency decreases with Pr when Re and  $Ri_b$  are kept fixed; Brucker & Sarkar (2007) showed this for a DNS initialised with turbulence and Salehipour *et al.* (2015) for an idealised KH billow. No clear reason for this is known, although it has been suggested it could be attributed to higher stratification near the centreline, reduced length scales, or higher isotropy, as Pr is increased. The existence of the  $k = k_2$  structures we have found at higher Pr is further evidence of these reduced length scales, in addition to shorter-wavelength secondary instabilities documented by Salehipour *et al.* (2015).

It should be clear that there are numerous natural extensions to the present study. It would be of interest to see how the results vary with Re, as Re = 1000 is much lower than in geophysically relevant flows. It is assumed that if complex behaviour exists at Re = 1000 for given Pr and  $Ri_b$ , it will also do so for higher Re – in Parker *et al.* (2019) it was shown

#### J.P. Parker, C.P. Caulfield and R.R. Kerswell

that increasing Re corresponds to an increase in the maximum  $Ri_b$  of steady states, at least for Pr = 1. Much higher values of Pr, as would be relevant to salt-stratified water, could also be an area for future study. Our results suggest that the dynamics only gets more complex with increasing Pr, and higher  $Ri_b$  can give rise to steady states. Increasing either Re or Pr significantly would require a finer discretisation of the domain, necessitating either much more computational resources or a different strategy from that pursued here.

We focussed on the case of a fixed domain size corresponding to one wavelength of the most unstable mode at  $Ri_b = 1/4$  (see figure 1). This leaves the possibility of different behaviour at different wavelengths, but also more importantly ignores the interplay of different wavelengths of instability with one another. The subharmonic 'pairing' instability of KH billows is widely documented in laboratory experiments and computational simulations, and has not been studied here as the behaviour cannot be captured in our short domain. Previous authors (Mashayek & Peltier 2011; Salehipour *et al.* 2015) have demonstrated that such subharmonic merging instabilities are suppressed at sufficiently high *Re*, which may explain why they are not observed in geophysical applications. The short domain size also means we capture only one discretised unstable wavelength rather than a range, and there could be significant interaction between these, leading to important dynamics (see, for example, Scinocca & Ford 2000). This gap between idealised simulations of single KH billows and the messy turbulence seen in geophysical fluid dynamics (GFD) settings and larger DNS studies remains an important area for future research.

Even at the parameters we studied, much remains unclear. To what other states do the secondary bifurcations give rise? Hopf bifurcations were detected, so periodic orbits as well as steady states are expected. What new dynamics does a third, spanwise dimension add to the flow? Certainly all two-dimensional states we have found will exist in three dimensions, but many more secondary instabilities will exist and we expect those states found to be stable in two dimensions to become unstable in three. From DNSs, three-dimensional flows prone to primary KHI are known to behave very differently, quickly breaking down into turbulence, without long-lived coherent billows; most of the mixing associated with KHI is due to this billow breakdown in three dimensions. There is no guarantee that the states we have found in two dimensions will be sufficiently stable to be realisable in three dimensions. Nevertheless, the existence of the structures implies the possibility for complex behaviour and mixing in geophysical flows at these parameters even if billows do not directly develop.

**Supplementary movies.** Supplementary material and movies are available at https://doi.org/10.1017/jfm. 2021.125.

Acknowledgements. The data used to generate figures 2, 3, 7 and 8 are available at https://doi.org/10.17863/ CAM.64232. The DNS and continuation source code can be found at https://github.com/Jezz0r/Stratiflow.

Funding. J.P.P. was supported by an EPSRC DTA studentship.

Declaration of interests. The authors report no conflict of interest.

#### Author ORCIDs.

J.P. Parker https://orcid.org/0000-0003-2066-072X;

© C.P. Caulfield https://orcid.org/0000-0002-3170-9480.

#### REFERENCES

BROWN, S.N., ROSEN, A.S. & MASLOWE, S.A. 1981 The evolution of a quasi-steady critical layer in a stratified viscous shear layer. *Proc. R. Soc. Lond.* A **375** (1761), 271–293.

915 A37-16

- BRUCKER, K.A. & SARKAR, S. 2007 Evolution of an initially turbulent stratified shear layer. *Phys. Fluids* **19** (10), 105105.
- CAULFIELD, C.P. & PELTIER, W.R. 2000 The anatomy of the mixing transition in homogeneous and stratified free shear layers. J. Fluid Mech. 413, 1–47.
- CHURILOV, S.M. & SHUKHMAN, I.G. 1987 Nonlinear stability of a stratified shear flow: a viscous critical layer. J. Fluid Mech. 180, 1–20.
- DRAZIN, P.G. 1958 The stability of a shear layer in an unbounded heterogeneous inviscid fluid. *J. Fluid Mech.* **4** (2), 214–224.
- FUKAO, S., LUCE, H., MEGA, T. & YAMAMOTO, M.K 2011 Extensive studies of large-amplitude Kelvin–Helmholtz billows in the lower atmosphere with VHF middle and upper atmosphere radar. Q. J. R. Meteorol. Soc. 137 (657), 1019–1041.
- GREGG, M.C., D'ASARO, E.A., RILEY, J.J. & KUNZE, E. 2018 Mixing efficiency in the ocean. Annu. Rev. Mar. Sci. 10, 443–473.
- HOWARD, L.N. 1961 Note on a paper of John W. Miles. J. Fluid Mech. 10 (4), 509-512.
- KAMINSKI, A.K., CAULFIELD, C.P. & TAYLOR, J.R. 2017 Nonlinear evolution of linear optimal perturbations of strongly stratified shear layers. *J. Fluid Mech.* **825**, 213–244.
- KLAASSEN, G.P & PELTIER, W.R 1985a The effect of Prandtl number on the evolution and stability of Kelvin–Helmholtz billows. *Geophys. Astrophys. Fluid Dyn.* 32 (1), 23–60.
- KLAASSEN, G.P. & PELTIER, W.R. 1985b Evolution of finite amplitude Kelvin–Helmholtz billows in two spatial dimensions. J. Atmos. Sci. 42 (12), 1321–1339.
- KLAASSEN, G.P. & PELTIER, W.R. 1989 The role of transverse secondary instabilities in the evolution of free shear layers. J. Fluid Mech. 202, 367–402.
- LOTT, F. & TEITELBAUM, H. 1992 Nonlinear dissipative critical level interaction in a stratified shear flow: instabilities and gravity waves. *Geophys. Astrophys. Fluid Dyn.* **66** (1–4), 133–167.
- MASHAYEK, A. & PELTIER, W.R. 2011 Three-dimensionalization of the stratified mixing layer at high Reynolds number. *Phys. Fluids* 23 (11), 111701.
- MILES, J.W. 1961 On the stability of heterogeneous shear flows. J. Fluid Mech. 10 (4), 496–508.
- MKHININI, N., DUBOS, T. & DROBINSKI, P. 2013 On the nonlinear destabilization of stably stratified shear flow. J. Fluid Mech. 731, 443–460.
- PARKER, J.P., CAULFIELD, C.P. & KERSWELL, R.R. 2019 Kelvin–Helmholtz billows above Richardson number 1/4. J. Fluid Mech. 879, R1.
- PARKER, J.P., CAULFIELD, C.P. & KERSWELL, R.R. 2020 The viscous Holmboe instability for smooth shear and density profiles. *J. Fluid Mech.* **896**, A14.
- RAHMANI, M., SEYMOUR, B.R. & LAWRENCE, G.A. 2016 The effect of Prandtl number on mixing in low Reynolds number Kelvin–Helmholtz billows. *Phys. Fluids* 28 (5), 054107.
- SALEHIPOUR, H., PELTIER, W.R. & MASHAYEK, A. 2015 Turbulent diapycnal mixing in stratified shear flows: the influence of Prandtl number on mixing efficiency and transition at high Reynolds number. J. Fluid Mech. 773, 178–223.
- SCHNEIDER, T.M., ECKHARDT, B. & YORKE, J.A. 2007 Turbulence transition and the edge of chaos in pipe flow. *Phys. Rev. Lett.* **99** (3), 034502.
- SCINOCCA, J.F. & FORD, R 2000 The nonlinear forcing of large-scale internal gravity waves by stratified shear instability. J. Atmos. Sci. 57 (5), 653–672.
- SMYTH, W.D. & CARPENTER, J.R. 2019 Instability in Geophysical Flows. Cambridge University Press.
- SMYTH, W.D. & MOUM, J.N. 2012 Ocean mixing by Kelvin–Helmholtz instability. *Oceanography* 25 (2), 140–149.
- SMYTH, W.D. & PELTIER, W.R. 1989 The transition between Kelvin–Helmholtz and Holmboe instability: an investigation of the overreflection hypothesis. *J. Atmos. Sci.* **46** (24), 3698–3720.
- SUN, J., et al. 2015 Review of wave-turbulence interactions in the stable atmospheric boundary layer. Rev. Geophys. 53 (3), 956–993.
- THORPE, S.A. 2005 The Turbulent Ocean. Cambridge University Press.
- VAN HAREN, H. & GOSTIAUX, L. 2010 A deep-ocean Kelvin–Helmholtz billow train. Geophys. Res. Lett. 37 (3), L03605.
- WINANT, C.D. & BROWAND, F.K. 1974 Vortex pairing: the mechanism of turbulent mixing-layer growth at moderate Reynolds number. J. Fluid Mech. 63 (2), 237–255.