

Yes, it is that simple.


Instant EDS analysis at the press of a button.


With the NORAN System SIX X-ray Microanalysis System from Thermo Electron Corporation, all it takes is a single button press to go from Sample to Answers in an instant. New and exclusive Direct to Phase software combines the steps of setting up the acquisition, waiting for the data to be collected and producing the results into a single, integrated procedure.

With Direct to Phase you visualize elemental phases as they are acquired and let software decide when you've reached optimal statistics. Get the best quality data without wasting time – displayed on screen, or presented via Microsoft[®] PowerPoint[®] or Microsoft Word. Look closer at Thermo for the shortest distance from Sample to Answer.

Learn more about how the NORAN System SIX saves you time at www.thermo.com/microanalysis.

Look closer for answers









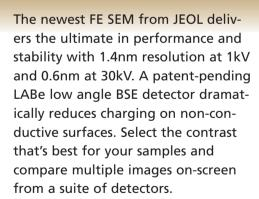
ELECTRON CORPORATION



00002XIC

Ultra-high Resolution 6Å @ 30kV True 1,000,000 X Imaging






Large samples? JSM-7500F provides full coverage of samples up to 200mm (dia.) and 40mm tall. Repetitive analyses? JSM-7500F automates, stores, and recalls routine operating conditions.

With true 1,000,000 X imaging, the JSM-7500F captures the intricate surface details of nanostructures everywhere.





STEM of nanoparticles

Mesoporous Silica

Seeing is believing. Call us to schedule a demo. Another Extreme Imaging Solution from

