November 1999

Edited by Neil Weir and Guy Kenyon

Assistant Editors (UK) Carol Wengraf, Richard Ramsden, David Proops, Valerie Lund, Andrew Jones, Martin Bailey, Liam Flood, Patrick Bradley, Nick Jones, Iam Swan, John Rubin, Robin Youngs & Nick Stafford

Assistant Editors (USA) Steven Zeitels Saumil Merchant

Emeritus Adviser in Pathology Imrich Friedmann

Advisers in Pathology Christopher Milroy, Lesley Smallman, Ketan Shah & Adrian Warfield

Adviser in Audiology Linda Luxon

Advisers in Radiology Glyn Lloyd & Peter Phelps

Advisers in Statistics Anthony Hughes & Janine Gray

Production Editors Gillian Goldfarb & Jennifer Almond

V o l 1 1 3 https://doi.org/10/1017/50022

Published online by Cambridge University Press

The Journal of

Laryngology & Otology

Founded in 1887 by Morrell Mackenzie & Norris Wolfenden

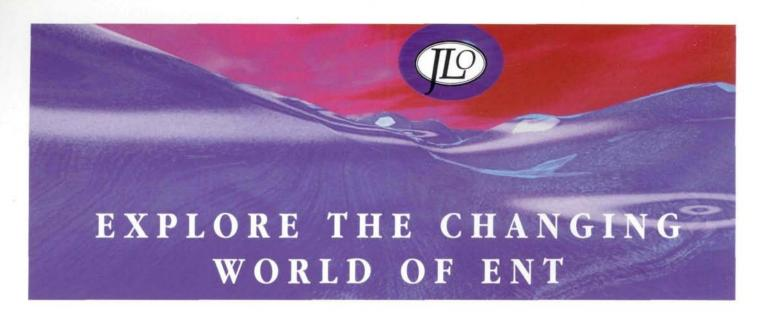
features:

Enhancing hearing preservation in endoscopic-assisted excision of acoustic neuroma via retrosigmoid approach

Paraganglioma as a systemic syndrome: pitfalls and strategies

Ultrasound-guided cutting-needle biopsy of the parotid gland

Gustatory sweating of the external auditory canal



WITH A SUBSCRIPTION


To one of the most important journals in our exciting profession. With top-quality science and a broadranging academic scope, it is easy to understand why, for more than 100 years, the Journal of Laryngology and



Otology (JLO) has been at the top of the reading list for the well-informed ENT surgeon.

AFFORDABLE ACCESS

 $B_{advance}$ the JLO is a charity that exists solely to advance knowledge in ENT, access to this vital source of medical learning is kept intentionally affordable, and



you will reap untold benefits by having access to your own library of copies. As well as offering a student rate, the journal is also tax-deductible in many countries therefore you minimise your expenditure.

INTERACTIVE

Under the editorship of Neil Weir and Guy Kenyon, we are building on our solid base of scientific reports to

offer cutting edge innovations, such as: our interactive web-site with searchable abstract

database and current issue; new international editors appointed



to ensure global standards; new sections (such as the hugely popular *Molecular Biology in Otolaryngology-Head and Neck Surgery Series* in 1998); and the sponsorship of Visiting professors and Travelling Fellowships.

With your own subscription, you will be on top of the world of ENT.


- WORLDWIDE PERSPECTIVE
- TOP-QUALITY SCIENCE
- LATEST ADVANCES
- EVERY MONTH

The Journal of Laryngology and Otology (JLO)

SUBSCRUBBE TODATE YOUR OWN PERSONAL CON 1999 Volume Individual £95 (U.S. \$218,50) Registrars	, £55 Registrars: Letter required from Head of Department confirming status.	GET YOUR LIBRARY TO SUBSCRIBE [Hand this card to your librarian]
 □ Cheque enclosed for (cheques in Sterling drawn on a London bank of □ Bill me □ Charge to my □ Mastercard □ Visa □ Access □ Eurocard 	r US dollars on a US bank)	I would like to recommend that the Library subscribes to:
	Return this form with <u>remittance to:</u>	The Journal of Laryngology and Otology
Expiry: Signature :	_ The JLO Headley Brothers Ltd The Invicta Press	ISSN 0022-2151 1999 Institutional subscription price: £135.00 US\$310.50
Name:	Queens Road	Name:
Address:	Ashford Kent TN24 8HH	Position:
	United Kingdom	Dept:
Fax: Email:	Please allow up to 60 days for your order to be processed.	Signature:

https://doi.org/10.1017/S0022215100145724 Published online by Cambridge University Press

New VOROSCOPE CLIP-ON COMPLEAT



We magnify everything except the price

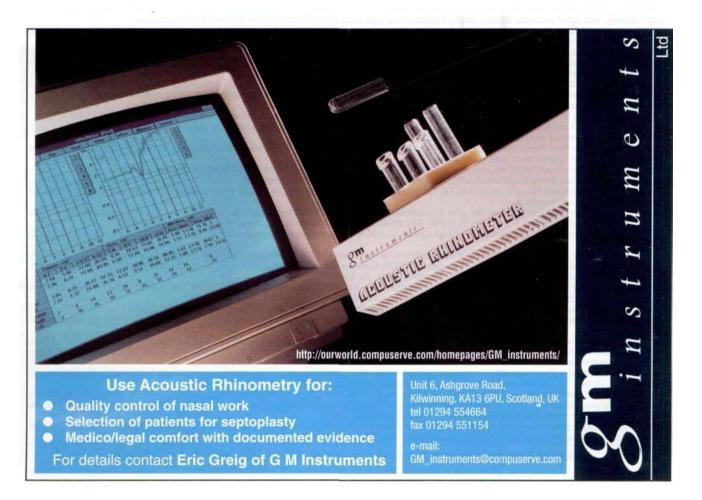


- "swivel" versatility - 12000 Lux illumination - x1.5, x1.75 & x2.25 magnification - unrestricted mobility - choice of four models

- "continuous usage" pack only £310.00



Garth Jessamine Health Care, Unit 5, The Courtyard, Matthewsgreen Farm, Matthewsgreen Road, Wokingham, Berkshire RG41 1JX Telephone: (0118) 9786916 Fax: (0118) 9774064 E-mail: Voroscope@aol.com





The Journal of Laryngology and Otology

(Founded in 1887 by MORELL MACKENZIE and NORRIS WOLFENDEN)

Edited by NEIL WEIR and GUY KENYON

INSTRUCTIONS FOR AUTHORS

1. Original Articles which have not been published elsewhere are invited and should be sent to the Editors. Articles should not normally exceed 7,500 words. Audit articles must demonstrate that the 'audit cycle' has been completed. Articles concerning medico-legal matters are also welcome. Longer articles or theses will be considered for publication as Supplements but, in such instances, the costs of publication must be met by the authors or their employing authorities. 2. Review Articles, preferably not exceeding 3,000 words, will be considered but the authors are expected to be recognized authorities

on the subject.

3. Historical articles of well known characters or events should provide some new information or interpretation: those from within a Hospital's own department highlighting a hitherto less well known contribution are also welcome.

4. Short reports where radiology, pathology or medical oncology have been critical in diagnosis or management will be published on a monthly or bimonthly basis under the headings Radiology, Pathology or Oncology in Focus. Such articles should not normally be longer than 4 pages of A4 text (excluding title page and references) and must emphasise a problem of particular clinical interest. The pathologist, radiologist or oncologist who has been involved will normally be expected to be a co-author and will be expected to sign the covering letter submitted with the paper.

5. Clinical Records (Case Reports) should be brief (as with short reports, no more than 4 pages of A4 text) and should be confined to single cases without precedent in the world literature or to cases which illustrate some entirely new facet in management or investigation. Reports of relative rarities are only welcome when they add to our understanding of a clinical issue.
6. All manuscripts are considered on the understanding that they have been submitted solely to this Journal and that, if accepted,

subsequent reproduction in whole or in part will not be permitted without the explicit written consent of the principal Author and Editors. In

subsequent reproduction in whole or in part will not be permitted without the explicit written consent of the principal Author and Editors. In all cases where such permission is granted the customary acknowledgements must be made. 7. All papers must be accompanied by a covering letter. This should contain a declaration, to be signed by each author, to confirm that they have read and approved the contribution bearing their name. Authors should also individually indicate the part they have played in data collection, analysis or authorship. The principal investigator (who should normally be the first author) should also indicate that he or she is prepared to take total responsibility for the integrity of the content of the manuscript. In the same letter the authors must list any potential or actual conflicts of interest: where none have occurred this should be clearly stated. Competing interests include affiliations with, or financial involvement in, organizations or entities described in the manuscript and include

Competing interests include attiliations with, or financial involvement in, organizations or entities described in the manuscript and include grant monies, honoraria, fees or gifts related to the work as well as indirect financial support where equipment or drugs have been supplied. 8. Manuscripts must be typewritten in duplicate on one side of the paper only (A4 297 \times 210 mm). Double spacing with wide margins (5 cm for the remainder) should be used throughout. The pages should be sequentially numbered. Begin each section on a new page in the following sequence: title page, abstract, text, acknowledgements, references, tables and legends. The following details should apply to each of these sections: (a) Title Page—This should contain a succinct title for the paper and the names of the authors together with their principal higher degree(s). Below this should be the details of the departments in which the authors work and the name of their affiliated institution(s). An address for correspondence and the name of the author who is to receive this should be typed at the foot of the title page: this will ultimately annear beneath the list of references. appear beneath the list of references.

If the paper was presented at a meeting, the details must be given and will be inserted at the foot of the first page of printed text. (b) Abstract and Key Words—The abstract should be no longer than 150 words and should include a statement of the problem, the method of study, the results obtained and the conclusions drawn. A separate 'summary' section in the main manuscript is not permitted. Following the abstract should be those key words which can be used to index the article. Only the words appearing as Medical Subject Headings (MeSH) in the supplement to *Index Medicus* may ordinarily be used: in exceptional circumstances, and where no appropriate

word(s) are listed, those dictated by common usage should be supplied.

No paper will be accepted without an abstract and appropriate key words. (c) Text—The text should normally follow the common outlines, i.e., introduction, materials and methods, results and analysis, discussion, conclusion(s). The latter sections should clearly indicate how this work fits with the current body of world literature. (d) Illustrations—Tables and charts should be adjuncts to the text and must not repeat material already presented. They should be

numbered consecutively, with Roman numerals, and must be marked with a clear legend.

Photographic illustrations should be unmounted, should not exceed 80 mm in width and should be high quality black and white prints: Photographic illustrations should be unmounted, should not exceed 80 mm in whom and should be high quality black and white prims: reproduction of coloured prints will normally be charged to the authors. Two sets of photographic illustrations, one with each copy of the manuscript, should be supplied and each should be clearly identified on the back with the figure number and the first authors name. Where any ambiguity might result the top edge should be identified with an arrow to aid orientation. Colour illustrations from papers are occasionally selected by the editor for use on the front cover of the journal at no cost to the authors. If appropriate a colour version of one of the black and white photographs submitted can be included for this purpose. Photomicrographs of histopathological specimens must be accompanied by details of the staining method and the magnification used. Photographs which could result in the person illustrated being identified must be accompanied by a signed release giving specific consent to publication. For minore signed nearental permission is required.

Protographs which could result in the person illustrated being identified must be accompanied by a signed release giving specific consent to publication. For minors signed parental permission is required. Written permission from the publisher to reproduce any illustration with copyright elsewhere must be obtained and, where necessary, the consent of the senior author must also be acquired. (e) Measurements—These must be in metric units with Systeme Internationale (SI) equivalents given in parentheses. (f) References—The Harvard system should be used. Other systems are not permissable. In the list of references all authors should be included and references should be in alphabetical order (by name of first author). The

For papers the names of the authors, the year of publication, the title and the journal name in full should be given followed by the volume and page numbers, e.g., Green, C., Brown, D. (1951) The tonsil problem. *Journal of Laryngology and Otology* 65: 33–38. For single author books the style used should be Green, C. (1951) The tonsil problem. 2nd Edition. vol. 1, Headley Brothers Ltd., Ashford, Kent, pp 33–38.

For papers in multi author books with one or more editors the reference should include the title of the chapter and the names of the editors together with the number of the edition as in: Brown, D. (1951) Examination of the Ear. In Diseases of the Ear Nose and Throat. 2nd Edition. (White, A., Black B., eds.) Headley Brothers Ltd., Ashford, Kent, pp 33-38.

Within the body of the text references should be in parentheses and should cite the author(s) and the year of publication. A paper written by three or more authors should be abbreviated e.g., Green et al., 1951.

The authors should personally verify the accuracy of every reference before submitting a paper for publication. (g) Drugs—The proper names of drugs should be used. One reference to a proprietary name may be given if this is felt to be important to the study.

9. Submission of manuscripts-Manuscripts should be sent to the Editors, The Journal of Laryngology and Otology, 2 West Road, Guildford, Surrey GU1 2AU (Fax: +44(0)1483-451874). All authors should send a facsimile number where possible to speed communication. Material submitted on floppy disk or sent by e-mail is not acceptable.

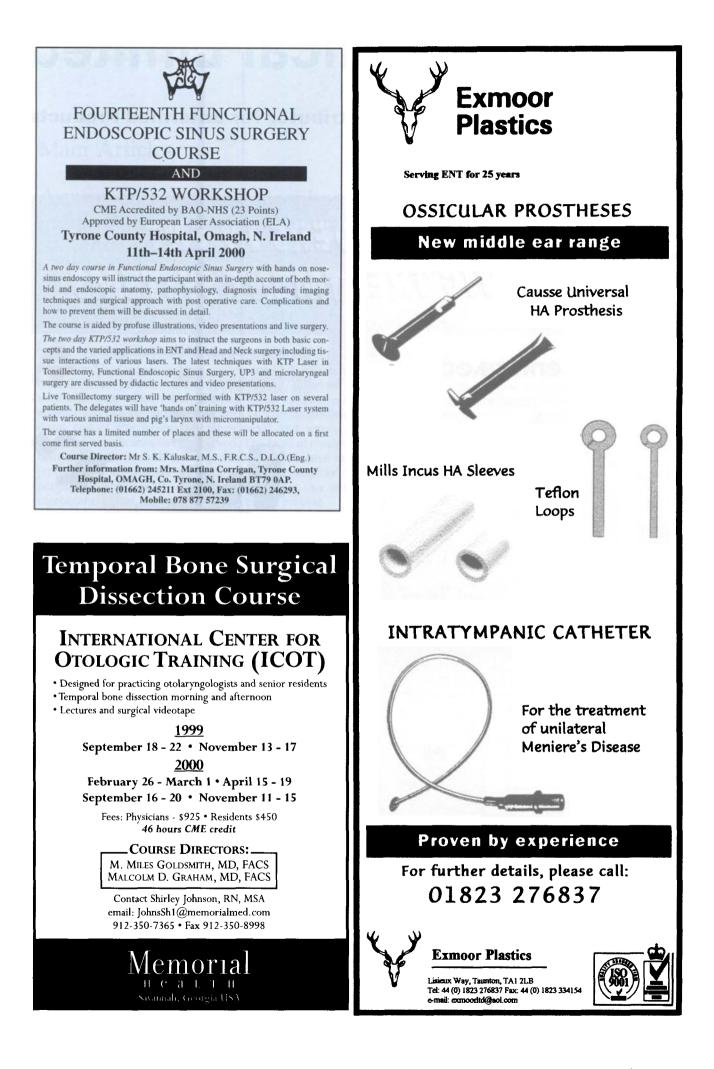
Material submitted on floppy disk or sent by e-mail is not acceptable. Page proofs sent to authors should be corrected and returned within 5 working days. No extra material should be added to the manuscript at this stage. Orders for reprints must be made on the form provided at the time of returning the proofs. 10.Rejection of manuscripts---All manuscripts that are rejected will no longer be returned to the authors and those submitting papers should, therefore, ensure that they retain at least one copy. The exception will be manuscripts containing coloured illustrations where the illustrations only will normally be returned automatically by Surface Mail. 11.Subscriptions, advertising and business communications---Information concerning these matters can be obtained from The Editors, a function of the automatic data are the leader to be a start Third shift.

c/o The Journal of Laryngology and Otology, Headley Brothers, The Invicta Press, Ashford, Kent TN24 8HH.

HEADLEY BROTHERS LTD, THE INVICTA PRESS, ASHFORD, KENT, GREAT BRITAIN

© Journal of Laryngology and Otology Ltd., 1999 ISSN 0022-2151

Periodicals Postage Paid at Rahway N.J. Postmaster: Send address corrections to The Journal of Laryngology and Otology, c/o Mercury Airfreight International Ltd. Inc., 365 Blair Road, Avenel, N.J. 07001. Frequency of Publication: Monthly.





THE HI ZREGREL TEXRIM ZMETZYZ THEINTRERT DITZOHORIG

