ARTICLE



Study of mosquito (Culicidae) larvae and characterisation of water bodies in urban and periurban areas

Luis M. Rodríguez-Mártínez¹, Fabián Correa-Morales², Cassandra González-Acosta³, and Miguel Moreno-García⁴

¹Unidad de Investigación Entomológica y Bioensayos-Centro-Servicios de Salud de Tabasco, Melchor Ocampo 113. Col. Atasta de Serra C.P. 86100, Villahermosa, Tabasco, Mexico, ²Centro Nacional de Programas Preventivos y Control de Enfermedades, Benjamín Franklin 132, Col. Escandón, C.P. 11800. México City, Mexico, ³Servicios de Salud de Morelos. Callejón Borda 3, Cuernavaca Centro, 62000 Cuernavaca, Morelos, Mexico, and ⁴Unidad de Investigación Entomológica y Bioensayos-Centro Regional de Control de Vectores Panchimalco-Servicios de Salud de Morelos, Emiliano Zapata 95, C.P. 62900, Jojutla, Morelos, Mexico

Corresponding author: Miguel Moreno-García; Email: miguelmoga2000@yahoo.com.mx

(Received 4 August 2022; accepted 1 May 2023)

Abstract

Urbanisation has modified the distribution and community composition of mosquito species (Culicidae). Habitat disturbance may increase the risk of loss of species diversity and the occurrence of vector-borne diseases. Studies on the presence of larvae and the eco-physicochemical characteristics of water bodies near urban areas provide information on the risk of these diseases. In this study, the presence of larvae in different types of urban and periurban water bodies in Villahermosa City, Tabasco, Mexico was analysed. The eco-physicochemical characteristics of each collecting site were measured. A total of 67 528 larvae were collected, 1366 were identified to species, and 15 species were observed. Although *Culex* spp. were the most dominant species, *Anopheles albimanus* was the only species present in all habitats. Despite the large variability in the parameters measured (especially in physicochemical parameters; *e.g.*, pH, electrical conductivity, total dissolved solids), differences were observed among the breeding sites. Weak correlations were found between eco-physicochemical parameters and species presence. Predators may have a major role in determining community processes in the region. Habitat disturbance may be responsible for eco-physicochemical variations altering mosquito community composition, resulting in the loss of endemic mosquito species and increasing the risk of vector-borne diseases in Villahermosa.

Introduction

Urban processes have been influencing the distribution of mosquito species (Culicidae), affecting the composition of their communities and the emergence or re-emergence of infectious diseases (Morse 1995; Abella-Medrano *et al.* 2015). A notable effect of anthropogenic disturbance is the transformation of natural water bodies into urban runoff channels, open sewage canals, or drinking water ponds for livestock (Environmental Protection Agency 1993). Anthropogenic alterations can create new breeding habitats (for some species), leading to ecosystem distortion and loss of endemic biodiversity (Balvanera *et al.* 2014). The presence of successful invasive species can cause the loss of endemic species and the presence of vector-borne diseases (in addition to endemic dengue, Zika, and Chikungunya diseases).



Subject editor: Katie Marshall

[©] The Author(s), 2023. Published by Cambridge University Press on behalf of The Entomological Society of Canada.

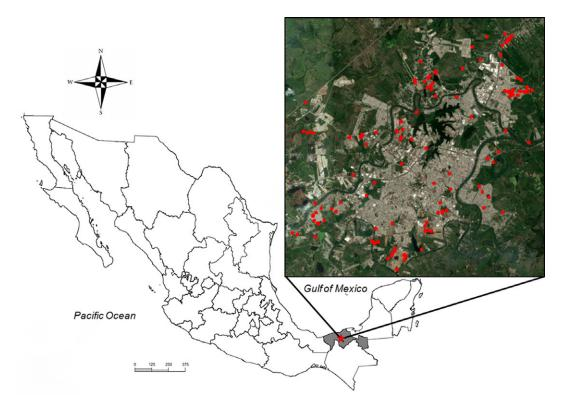


Fig. 1. Map of the collecting sites in Villahermosa, Tabasco, Mexico.

Endemic mosquito larvae play a significant role in ecosystem processes, such as regulating the populations and spatial distributions of other species (Adler and Courtney 2019). The potential impact of ongoing urbanisation on mosquito larvae habitats and diversity is unknown. At many periurban interfaces, larval breeding sites are now mixtures of natural, modified, and artificial water bodies; therefore, biodiversity conservation will also play a crucial role in improving mosquito management.

Mexico has been experiencing rapid legal and illegal urbanisation, resulting in the loss of about 1.1% per year of its lowland tropical forest area and associated water bodies (Food and Agriculture Organisation of the United Nations 2015), while the remaining water bodies in close proximity to urban areas have been severely disturbed. However, studies of larval diversity and measures of ecological, chemical, and physical attributes in these disturbed breeding sites are limited. In this study, larvae were collected to analyse the number of species present in the habitats of the urban and periurban interface area of the city of Villahermosa, Tabasco, southeastern Mexico, the state's capital and most populous municipality, which is located in the region's centre (Fig. 1). The ecophysicochemical features of each collection site were also measured to assess the relationship between larval species and habitats.

Over recent decades, the city has experienced significant landscape modification, loss of forest cover, and sediment transport due to increased watershed erosion (Perevochtchikova and Lezama de la Torre 2010). These factors have caused constant flooding near rivers (Areu-Rangel *et al.* 2019). It is important to consider how urbanisation and pollution might affect the physicochemical parameters of water bodies, affecting their associated fauna and ecological processes. Tabasco has the second-highest mosquito richness of all Mexican states (105 species; Rodríguez-Martínez *et al.* 2020). In its central region, where Villahermosa is located, adults of

15 species belonging to seven genera (*Aedeomyia, Aedes, Anopheles, Coquillettidia, Culex, Mansonia*, and *Uranotaenia*) have been reported in home environments (Torres-Chable *et al.* 2017); however, little is known about the diversity of species occurrence in aquatic habitats that are in or close to urban areas. Our study serves as a starting point for ongoing research to track changes in the species composition in the city's water bodies and contribute to determining the risk of vector-borne diseases transmission beyond dengue.

Methods

Study area

The study was conducted from July to September 2019 (rainy season) in the City of Villahermosa (17° 59′ 16″ N, 92° 55′ 09″ W; Fig. 1). The city is 10 m above sea level, between the Carrizal and De La Sierra Rivers, within the hydrological region of the Grijalva–Usumacinta river basin. A tropical monsoon and a trade-wind littoral climate dominate the area. The mean annual temperature is 27.1 °C, with a range of 28.2 °C in summer to 26.3 °C in winter (Instituto Nacional de Estadística y Geografía 2017). Villahermosa has a high prevalence of *Aedes* (Stegomyia) *aegypti* mosquitoes Linnaeus, 1762 and dengue fever. New and recurrent cases of dengue have been observed in flooded areas of Villahermosa (Jiménez-Sastré *et al.* 2012).

Larval collection

Larval habitats were sampled using a standard dipper (350-mL capacity) according to World Health Organisation (2013) procedures. A total of 30–100 dips were taken at intervals along the edge, depending on the size of each water body. The collected larvae for each breeding site were placed separately in plastic containers, labelled, and transported to the laboratory. Larvae were counted, and third- and fourth-instar larvae were identified to species using a stereomicroscope. Due to lack of human resources, a random subset of the larvae from each collection site was identified using published taxonomic morphological identification keys (Ibañez-Bernal and Martínez-Campo 1994). The collected material was deposited at the Bioassays and Entomological Research Unit (Unidad de Bioensayos e Investigación Entomológica) in Tabasco, México.

Eco-physicochemical analysis

Water body surface area was calculated in square metres. A water chemistry meter (HI–98130, Hanna Instruments, Woonsocket, Rhode Island, United States of America) was used to measure pH, temperature, electrical conductivity, and total dissolved solids. The sum of predator occurrence (0 = none, 1 = birds, 2 = amphibians, 3 = fishes, 4 = crustaceans, and 5 = predatory insect) and shade (none = 0, low = 1, medium = 2, high = 3), water turbidity (turbid/clear), water flow (none/low/moderate/fast), and permanence of the habitat (permanent/temporary) were considered as ordinal variables. Permanency was determined based on water body size and previous experience. Habitats were georeferenced with a handheld GPS.

Breeding sites analysis

A Kruskal–Wallis nonparametric test was performed to determine differences in continuous/ ordinal eco-physicochemical parameters (area, pH, electrical conductivity, total dissolved solids, predators, shade, number of larvae collected, and larvae density) among breeding habitats. Larval densities (regardless of species) were calculated as mean number of larvae per dip. A chi-square analysis was conducted to determine whether proportions of qualitative parameters (turbidity, flow, and permanence) differed among type of habitats. Pearson correlations were used to assess the association among parameters (pH, temperature, electrical conductivity, total dissolved solids, area, predators, shade) and total larvae and density. Data were analysed using Statistica, version 13.0 (TIBCO Software Inc., Palo Alto, California, United States of America; https://www.tibco. com/), and JMP, version 6.0 (SAS Institute Inc., Cary, North Carolina, United States of America; https://www.jmp.com). Values were considered significantly different if $P \le 0.05$.

Species analysis

Species frequency was determined as the number of species sites divided by the number of all sampling sites where a species was observed, expressed as a percentage. Species density was calculated as the number of specimens of each mosquito species collected divided by the total number of all specimens collected, expressed as a percentage. The density classes were satellite species (SD < 1%), subdominant species, (1 < SD < 5%), and dominant species (SD > 5%; Bashar *et al.* 2016). We used a chi-square analysis to determine if the proportions of species among habitat types differed significantly. Data were analysed using JMP, version 6.0 (SAS Institute Inc.). Values were considered significantly different if $P \le 0.05$.

Multivariate analysis of species

A redundancy discriminant analysis with forward selection was used to examine the relationship between the mosquitoes and eco-physicochemical parameters. We first performed an indirect gradient analysis to carry out the detrended correspondence analysis. The axis lengths of the detrended correspondence analysis were less than 3; therefore, the redundancy discriminant analysis was more suitable with a short gradient. The statistical significance of eigenvalues and species–environment correlations generated by the redundancy discriminant analysis were tested by Monte Carlo permutations tests (1000 permutations). The analysis was performed with the Canoco, version 4.5, software package (http://www.canoco5.com); graphics were generated in CanoDraw for Windows, version 4.1 (Ter Braak and Smilauer 2002).

Results

Breeding sites

A total of 138 water bodies were surveyed: lakes (N = 42), waste/rain streams (N = 38), ponds (N=27), pools (N=12), urban watersheds (N=11), streams (N=4), rainwater-harvesting ponds (N=3), and a water runoff channel (N=1). Most of the eco-physiochemical parameters differed significantly among sites. Lakes and streams had the largest surface areas (comparison among type of water bodies: H = 94.9, P < 0.001; Table 1). Lakes, pools, pond, and urban watersheds showed the highest number of no-flow sites, whereas streams and waste/rainwater streams exhibited fast and moderate water flow (comparison among type of breeding sites: $\chi^2 = 102.7, P < 0.001$). Compared to other sites, ponds, pools, and urban watersheds were mainly temporary ($\chi^2 = 78.8$, P < 0.001). The runoff channel and waste/rainwater streams showed the higher number of sites with turbid water (comparison among type of breeding sites: $\chi^2 = 35.4$, P < 0.001; Table 1). Compared to other habitats, lakes, ponds, and waste/rain water streams showed the highest number of predators (comparison among type of breeding sites: H = 21.7, P = 0.0029). Pools and urban watersheds had the higher temperatures (comparison among type of breeding sites: H = 20.95, P = 0.003), whereas rainwater-harvesting ponds and streams had the highest electric conductivity (comparison among type of breeding sites: H = 17.24, P = 0.01). The waste/rainwater streams and water runoff channel contained the highest total dissolved solids; nonetheless, no differences were detected (comparison among type of breeding sites: H = 13.14, P = 0.06; Table 1). Urban watersheds, ponds, and pools showed the highest number of unshaded sites; waste/rainwater streams and lakes showed the highest number of sites with medium and large shaded areas (comparison among type of breeding sites: H = 56.22, P < 0.001). Lakes,

Site	No flow	Low flow	Moderate flow	Rapid flow	Permanent	Temporal	Clean	Turbid	Light	Shade	Predators	Collected larvae
Lakes	41	0	1	0	41	1	37	5	2	40	136	13 489
Ponds	26	0	1	0	4	23	19	8	22	5	51	8764
Pools	12	0	0	0	4	8	10	2	9	3	26	284
Rainwater-harvesting ponds	3	0	0	0	3	0	3	0	3	0	4	600
Streams	0	2	1	0	4	0	2	2	0	4	9	9290
Urban watersheds	9	0	2	0	5	6	9	2	9	0	17	1853
Waste/rainwater streams	13	13	9	3	35	3	12	26	5	33	22	33 222
Runoff channel	0	0	0	1	0	1	1	0	1	0	1	26
		рН	°C	2	EC		TDS			Total area	a	Larvae density
Lakes		7.14 (5.92–8.3)	31. (27.1–		711 (256–1602)		386.5 (120–82	2)	(60	305 000 0-1 000 0	000)	1.43 (0.71–199.67)
Ponds		7.27 (6.69–9.94)	30. (26.6–		850 (456–3999)		428 (233–200	10)		20 (2–10 000)	2.21 (1–194.84)
Pools		7.47 (6.77–9.74)	35. (31.3-		629.5 (163–2053)		320 (83–104	3)		400 (15–3000)		1.83 (1-9.7)
Rainwater-harvesting ponds		6.95 (6.94–8)	28. (28.4–		1006 (666–1316)		511 (344–64	5)		200 (150–300)		3.71 (2.6–18.27)
Streams		7.12 (7.04–7.38)	29 (29.1–		1103 (987–3210)		511 (485–163	5)	(6	8500 500–40 00	0)	14.88 (5–288.5)
Urban watersheds		7.19 (6.62–8.18)	32 (30–3		635 (449–1719)		320 (237–76	0)	(-	160 40-18 000))	2 (0.3–17.67)
Waste/rainwater streams		7.1 (6.47–8.88)	31. (26.9–		904 (216–3999)		440 (109–200	0)	(2750 70–30 000))	5.27 (0.31–259.5)
Runoff channel		7.09	32	2	993		492			250		1.73

Table 1. Eco-physicochemical variables of each type of water body in Villahermosa, Tabasco, Mexico. For pH, °C, electric conductivity (EC), total dissolved solids (TDS), and total area (m²), the median and mínimum–maximum values (in parenthesis) were used.

waste/rainwater streams, and streams showed the higher number of larvae, but no differences among breeding sites were detected (H = 12.06, P = 0.09). Among sites, no significant differences for pH (H = 9.49, P = 0.21) or larva density (H = 9.68, P = 0.20; Table 1; Supplementary material, Fig. S1) were detected.

Habitat parameters and larvae densities correlations

For each type of habitat, the analyses demonstrate the existence of positive correlations, suggesting that some of the variables examined were dependent. Total dissolved solids, temperature, electric conductivity, pH, larvae density, and collected larvae were the only parameters that presented significant correlations among themselves, always showing positive coefficients. The parameter "total dissolved solids" showed the most correlations. However, the number of correlations varied among type of breeding sites (Table 2). Pools, ponds, and urban watersheds had the lowest number of correlations, whereas rainwater-harvesting ponds and lakes showed the highest number of significant correlations.

Larvae species

A total of 67 528 mosquito larvae were collected (1366 larvae were identified to species level), and 15 species from 7 genera were detected. The dominant species were *Culex* (*Culex*) interrogator Dyar and Knab, 1906 (density: 32.8%), *Cx.* (*Cx.*) nigripalpus Theobald, 1901 (17.79%), *Cx.* (*Melanoconion*) erraticus Dyar and Knab, 1906 (16.54%), *Cx.* (*Cx.*) quinquefasciatus Say, 1826 (11.35%), and Anopheles (Nyssorhynchus) albimanus Wiedemann, 1820 (8.35%). The subdominant species were Mansonia (Mansonia) indubitans Dyar and Shannon, 1925 (3.59%), Uranotaenia (Uranotaenia) lowii Theobald, 1901 (2.49%), *Cx.* (*Phenacomyia*) lactator Dyar and Knab, 1906 (1.67%), and *Cx.* (*Cx.*) coronator Dyar and Knab, 1906 (1.61%). *Culex* (*Phe.*) corniger Theobald, 1903 (0.95%), *Ma.* (*Ma.*) titillans Walker, 1848 (0.88%), Aedeomyia (Aedeomyia.) squamipennis Lynch-Arribalzaga, 1878 (0.81%), Aedes (Ochlerotatus) taeniorhynchus Wiedemann, 1821 (0.81%), *Ur.* (*Ur.*) sapphirina Osten-Sacken, 1868 (0.22%), and Psorophora (Crabhamia) confinnis Lynch-Arribalzaga, 1891 (0.07%) were satellite species. Fourteen of the species collected have been identified as possible carriers of parasitic and viral infections (Table 3).

Species composition at each habitat

Differences in species composition among habitats were detected ($\chi^2 = 130.75$, P = 0.015; Table 4). Although lakes presented the largest areas, waste/rainwater streams showed the highest number of species. Waste/rainwater streams were the only habitat type containing all 15 species, followed by lakes and ponds, with 13 and 12 species, respectively. The rainwaterharvesting ponds, urban watersheds, and runoff channel showed the lowest number of species (three, five, and five species, respectively). Although *An. albimanus* was not the most collected species, it was the only species present in all breeding site types. *Culex erraticus* showed the highest number of individuals (Table 4) and was collected in all types of water bodies except streams. *Culex nigripalpus* was found in all breeding site types except rainwater-harvesting ponds. *Culex interrogator* was found in all types of breeding sites except rainwater-harvesting ponds and the runoff channel. Meanwhile, *Ur. sapphirina* was collected only from lakes and waste/rain streams, and *Ae. taeniorhynchus* was collected in ponds and waste/rainwater streams. *Psorophora confinnis* was the least common species collected; it was collected only from waste/rainwater streams (Supplementary materials, Table S1; Fig. 2).

Table 2. Correlation coefficients among eco-physicochemical parameters, density and total larvae in eight types of water bodies in Villahermosa, Tabasco, Mexico. Only significant correlations are shown. Temp, temperature; TDS, total dissolved solids; EC, electric conductivity; total larvae, total collected larvae; LD, larvae density.

Rainwater-harvesting pond (N = 3)	r	Р
Temp × pH	1.00	0.02
$TDS \times EC$	1.00	0.02
Total larvae × pH	1.00	0.01
Total larvae × temp	1.00	0.01
LD × pH	1.00	0.04
$LD \times total larvae$	1.00	0.04
Lake (<i>N</i> = 42)		
Temp × pH	0.44	< 0.01
EC ×pH	-0.32	0.04
TDS × pH	-0.34	0.03
TDS × EC	0.94	< 0.001
LD \times total larvae	0.99	< 0.001
Pond (<i>N</i> = 27)		
TDS × EC	0.99	< 0.001
$LD \times temp$	-0.38	0.05
LD \times total larvae	0.99	< 0.001
Pool (<i>N</i> = 12)		
TDS × EC	1.00	< 0.001
LD \times total larvae	0.91	< 0.001
Stream (<i>N</i> = 4)		
EC × temp	0.99	0.01
TDS × temp	0.98	0.02
TDS × EC	0.99	0.01
LD \times total larvae	1.00	< 0.01
Urban watershed (N = 11)		
Temp × pH	0.70	0.02
TDS × EC	0.99	< 0.001
LD \times total larvae	1.00	< 0.001
Waste/rainwater stream (N = 38)		
EC × temp	0.49	< 0.01
TDS × temp	0.48	< 0.01
TDS × EC	0.99	< 0.001
LD $ imes$ total larvae	0.97	< 0.001

8 Rodríguez-Mártínez et al.

Table 3. Mosquito species collected in water bodies in Villahermosa City and associated pathogens of human medical importance.

Species	Pathogens
Aedeomyia squamipennis	Plasmodium sp., VEEV, GAMV
Aedes taeniorhynchus	VEEV, WEEV, ITQV, CCV
Anopheles albimanus	Plasmodium sp.
Culex coronator	ZIKV, SLEV, VEEV, WNV
Culex interrogator	CxFV, WNV
Culex nigripalpus	CuniNPV, SLEV, VEEV, WNV
Culex quinquefasciatus	WNV, SLEV, NPV, CPV, ZIKV
Culex erraticus	WNV, VEEV
Culex corniger	VEEV
Culex lactator	Unknown
Mansonia indubitans	VEEV
Mansonia titillans	VEEV, WNV
Psorophora confinnis	WEEV, VEEV
Uranotaenia lowii	WNV
Uranotaenia sapphirina	EEE, WNV

CPV, Cytoplasmic polyhedrosis virus; CuniNPV, *Cx. nigripalpus* nucleopolyhedrovirus; CVV, Cache Valley virus; CxFV, *Culex* flavivirus; GAMV, Gamboa virus; ITQV, Itaqui virus; NPV, nucleopolyhedrovirus; SLEV, Saint Louis encephalitis virus; VEEV, Venezuelan equine encephalitis virus; WEEV, western equine encephalomyelitis virus; WNV, West Nile virus; ZIKV, Zika virus.

Multivariate analysis of species and habitat variables

A redundancy discriminant analysis triplot of larval habitats, mosquito species, and ecophysicochemical parameters showed that the first-, second-, third-, and fourth-axis eigenvalues were 0.749, 0.104, 0.086, and 0.031, respectively. However, the Monte Carlo permutations test indicated that none of the canonical axes were significant (P > 0.05). Presence of species was associated with turbidity, predators, shade, and area (Fig. 3). *Mansonia indubitans* was more likely to be affected by the permanency of water bodies. Interestingly, a low effect of parameters such as total dissolved solids, pH, temperature, electric conductivity, and water flow on the presence of species was observed. The forward redundancy discriminant analysis showed that *predators* was the only significant variable (Monte Carlo test checking: P = 0.007; Fig. 3). The pools, watersheds, runoff channel, and streams could be characterised by temperature, pH, electrical conductivity, total dissolved solids, and water flow, whereas rain harvesting pond did not appear to be significantly affected by any eco-physicochemical parameter (showing the lowest number of species).

Discussion

Our results indicated that ponds, rainwater collection ponds, runoff channels, and watersheds appear to be unsuitable breeding sites for sustaining large numbers of larvae. In contrast, water bodies such as lakes, waste/rainwater streams, and ponds were the most common and important breeding habitats for maintaining mosquito species diversity and abundance. Their large size, number of shaded areas, water cleanness, and water flow may favour the presence of several species and the maintenance of ecological processes. For example, the number of predators has an effect on community structure, controlling the relative proportions of prey species at each site

	No. obs.	N. identified		No. obs.	N. identified
Lakes			Streams		
Cx. erraticus	23	88	Cx. interrogator	4	36
Cx. interrogator	15	146	Cx. lactator	3	3
An. albimanus	12	37	Cx. nigripalpus	2	8
Cx. nigripalpus	8	25	Cx. quinquefasciatus	2	13
Cx. quinquefasciatus	7	18	An. albimanus	1	5
Ur. lowii	4	5	Cx. corniger	1	1
Ma. indubitans	3	14	Ma. titillans	1	2
Ad. squamipennis	2	3			
Cx. corniger	2	2	Urban watersheds		
Ma. titillans	2	4	Cx. nigripalpus	7	26
Cx. coronator	1	8	Cx. erraticus	5	13
Cx. lactator	1	4	Cx. interrogator	4	8
Ur. sapphirina	1	1	An. albimanus	2	3
			Cx. quinquefasciatus	1	9
Ponds					
Cx. nigripalpus	12	83	Waste/rainwater strea	ms	
Cx. erraticus	10	28	Cx. interrogator	21	221
Cx. interrogator	9	34	Cx. quinquefasciatus	14	82
An. albimanus	8	26	Cx. erraticus	11	62
Ur. lowii	6	7	Cx. nigripalpus	8	60
Cx. lactator	4	7	Ur. lowii	7	20
Cx. quinquefasciatus	3	33	An. albimanus	6	11
Cx. corniger	2	2	Ma. indubitans	5	15
Ae. taeniorhynchus	1	10	Cx. coronator	3	11
Cx. coronator	1	2	Ad. squamipennis	2	6
Ma. indubitans	1	1	Cx. lactator	2	10
Ma. titillans	1	3	Ae. taeniorhynchus	1	1
			Cx. corniger	1	8
Pools			Ma. titillans	1	3
An. albimanus	8	20	Ps. confinnis	1	1
Cx. erraticus	7	26	Ur. sapphirina	1	2
Cx. nigripalpus	3	31			
Ad. squamipennis	2	2	Runoff channel		
Cx. interrogator	1	3	An. albimanus	1	10
Ur. lowii	1	1	Cx. coronator	1	1

Table 4. Species distribution in each water body. The number of observations (No. obs.) of each species per site and the number of larvae identified (N. identified) per species at each site are shown.

(Continued)

10 Rodríguez-Mártínez et al.

Table 4.	(Continued)
----------	-------------

	No. obs.	N. identified		No. obs.	N. identified
			Cx. erraticus	1	2
Rainwater-harvestin	g ponds		Cx. nigripalpus	1	10
Ma. indubitans	2	19	Ur. lowii	1	1
An. albimanus	1	2			
Cx. erraticus	1	7			

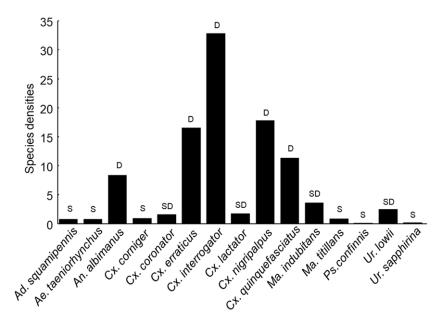


Fig. 2. Species densities. Classified as: satellite species (S < 1%), subdominant species (1 < SD < 5%), and dominant species (D > 5%).

(Peckarsky *et al.* 1993; Culler and Lamp 2009; Collins *et al.* 2019). However, chemical pollution, habitat reduction, and other anthropogenic disturbances could create unfavourable environments for predators (Sergio *et al.*2008; Ortega-Morales *et al.* 2019).

A large variation of each eco-physicochemical parameter within water bodies was observed. Interestingly, total dissolved solids, temperature, electrical conductivity, pH, and larvae density were often associated with each other and occasionally with the number of larvae and other parameters (flow, predators, permanency, cleanness). Due to anthropogenic factors such as inadequate drainage planning, changes in land use and constant flooding have been reported (Areu-Rangel *et al.* 2019). It could be expected that chemical parameters would change continuously, resulting in the observed variability; therefore, the association of eco-physicochemical parameters and larval number may also change. All sites surveyed are located in or near disturbed areas, where changes in water quality due to organic and nutrient pollution can affect the replacement of native mosquito species or their adaptation to polluted breeding habitats (Huzortey *et al.* 2022).

The most dominant and common genera in all breeding sites was *Culex*. Some *Culex* species have been recognised as adaptable—capable of developing within a variety of habitat types.

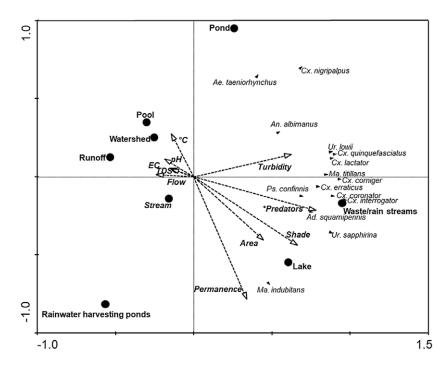


Fig. 3. Ordination plot of mosquito larvae and breeding site parameters (environmental, physicochemical, and ecological) based on redundancy analysis. Breeding sites variables are represented by circles. Triangles indicate larva species (with abbreviated names).

Pollution could be a major factor in habitat suitability for certain *Culex* species. The genus often breeds in turbid waters, where it feeds on fine organic matter (Becker *et al.* 2010; Ortega-Morales *et al.* 2019). For example, *Cx. interrogator* and *Cx. quinquefasciatus*, the most common species in this study, have been found in nonnatural breeding sites such as stormwater drains, ground pools, septic tanks, flooded basements under buildings, and oxidation ponds (Manrique-Saide *et al.* 2012; Baak-Baak *et al.* 2014; Shin *et al.* 2016; Pérez-Menzies *et al.* 2018). This could explain the great productivity of species in this study region's waste/rainwater streams. However, the present study also revealed species – *e.g., Cx. lactator, Cx. coronator*, and *Cx. Corniger* – with lower numbers of individuals, suggesting breeding restrictions in some habitats.

An interesting finding was the presence of *An. albimanus* in all types of water bodies. Previous reports have indicated that anopheline species are usually collected in natural habitats with still and clear water. However, *An. albimanus* appears to be a more generalist species in terms of breeding-site preferences (Villarreal-Treviño *et al.* 2020). The species may have a greater tolerance to environmental change and pollution. Conversely, habitat disturbance could explain the low occurrence of species such as *Ur. sapphirina* and *Ps. confinnis*. Further studies to investigate the influences of pollution and habitat disturbance on each species' population densities are needed.

Redundancy discriminant analysis revealed a weak association between water bodies' characteristics, especially in terms of chemical variables and larvae species. This could be related to the variation observed within water bodies. Although turbidity, shade, permanence, and surface area could have an association, *predators* was the only variable that correlated significantly with *presence of species* and *habitat type*. From a public health perspective, we emphasise the role of vertebrate predators in larvae abundance. Predators may also be a major source of blood for adult mosquitoes; a reduction in vertebrate predators could change mosquito food preferences. For instance, *Cx. quinquefasciatus* usually feeds on mammals and birds, but a fraction of its meals

come from humans (Farajollahi *et al.* 2011); consequently, a reduction in the preferred source of blood would increase the frequency of humans being bitten. Constant biological surveys of mosquitoes and their related fauna should be conducted for each water body type as part of ecological risk assessments (Suter 2007).

The association between water bodies' characteristics and species seems to be time and region dependent. Although some studies have detected correlation between physicochemical attributes and the presence of species (Tadesse *et al.* 2011; Adebote *et al.* 2019), others have shown specific or insignificant correlations between them (*e.g.*, Kengluecha *et al.* 2005; Bashar *et al.* 2016). The relationship between physicochemical factors and the presence of mosquito larvae in water bodies in and around Villahermosa City seems to depend on the current ecosystem characteristics that may be associated with urban development.

We did not collect larvae during the dry season and could not identify all collected organisms; therefore, other species may be present. Consequently, we do not have comprehensive evidence of seasonal changes in population densities and species diversity. However, the presence of 14 species previously reported as possible carriers of parasites and viruses (Torres-Chable *et al.* 2017; Ortega-Morales *et al.* 2019) and the species' abundances provide information regarding the transmission risk for the city during the rainy season. The larvae collected in the present study did not represent the entire diversity of species found in the region. However, our data and previous records (Torres-Chable *et al.* 2017) of *Ae.* (*Och.) angustivittatus* Dyar and Knab, 1907, *Ae.* (*Stegomyia*) *aegypti* Linnaeus, 1762, *An.* (*An.*) *pseudopunctipennis* Theobald, 1901, *An.* (*An.*) *quadrimaculatus* Say, 1824, *Cx.* (*Mel.*) *pilosus* Dyar and Knab, 1906, *Coquillettidia* (*Coq.*) *perturbans* Walker, 1856, *Ma.* (*Ma.*) *dyari* Belkin *et al.*, 1970 indicate that at least 22 species occur in the region. Little is known about how urban expansion caused by a growing human population impacts water bodies and mosquito larvae. This knowledge would improve understanding of how changing landscape variables influence mosquito diversity and the risk of vector-borne diseases, better informing policies to address urban disease-vector controls.

Acknowledgements. This article is dedicated to the memory of Professor Américo D. Rodríguez. Professor Américo was an inspiring researcher, a committed and encouraging colleague, and a beloved friend. The authors thank the staff of the Unidad de Investigación Entomológica y Bioensayos in Villahermosa, Tabasco, Mexico for assisting with larval collection. This research did not receive any specific grants from public, commercial, or nonprofit sector funding agencies.

Supplementary material. To view supplementary material for this article, please visit https://doi.org/10.4039/tce.2023.9.

References

- Abella-Medrano, C.A., Ibáñez-Bernal, S., MacGregor-Fors, I., and Santiago-Alarcon, D. 2015. Spatiotemporal variation of mosquito diversity (Diptera: Culicidae) at places with different land-use types within a Neotropical montane cloud forest matrix. Parasites & Vectors, 8: 487.
- Adebote, D.A., Oniye, S.J., and Muhammed, Y.A. 2019. Studies on mosquitoes breeding in rock pools on inselbergs around Zaria, northern Nigeria. Journal of Vector-Borne Diseases, **45**: 21–28.
- Adler, P.H., and Courtney, G.W. 2019. Ecological and societal services of aquatic Diptera. Insects, **10**: 70.
- Areu-Rangel, O.S., Cea, L., Bonasia, R., and Espinosa-Echavarria, V.J. 2019. Impact of urban growth and changes in land use on river flood hazard in Villahermosa, Tabasco (Mexico). Water, **11**: 304.

- Baak-Baak, C.M., Arana-Guardia, R., Cigarroa-Toledo, N., Lorono-Pino, M.A., Reyes-Solis, G., Machain-Williams, C., et al. 2014. Vacant lots: productive sites for Aedes (Stegomyia) aegypti (Diptera: Culicidae) in Merida City, Mexico. Journal of Medical Entomology, 51: 475–483.
- Balvanera, P., Siddique, I., Dee, L., Paquette, A., Isbell, F., Gonzalez, A., *et al.* 2014. Linking biodiversity and ecosystem services: current uncertainties and the necessary next steps. BioScience, **64**: 49–57.
- Bashar, K., Rahman, M.S., Nodi, I.J., and Howlader, A.J. 2016. Species composition and habitat characterization of mosquito (Diptera: Culicidae) larvae in semi-urban areas of Dhaka, Bangladesh. Pathogens and Global Heath, **110**: 48–61.
- Becker, N., Petrić, D., Zgomba, M., Boase, C., Madon, M., Dahl, C., and Kaiser, A. 2010. Mosquitoes and their control, 2nd edition. Springer, Heidelberg, Germany.
- Collins, C.M., Bonds, J.A.S., Quinlan, M.M., and Mumford, J.D. 2019. Effects of the removal or reduction in density of the malaria mosquito, *Anopheles gambiae s.l.*, on interacting predators and competitors in local ecosystems. Medical and Veterinary Entomology, **33**: 1–15.
- Culler, L.E. and Lamp, W.O. 2009. Selective predation by larval *Agabus* (Coleoptera: Dytiscidae) on mosquitoes: support for conservation-based mosquito suppression in constructed wetlands. Freshwater Biology, **54**: 2003–2014.
- Environmental Protection Agency. 1993. Natural wetlands and urban stormwater: potential impacts and management. Office of Wetlands, Oceans and Watersheds Wetlands Division, Environmental Protection Agency, Washington, D.C., United States of America.
- Farajollahi, A., Fonseca, D.M., Kramer, L.D., and Marm-Kilpatrick, A. 2011. "Bird biting" mosquitoes and human disease: a review of the role of *Culex pipiens* complex mosquitoes in epidemiology. Infection Genetics and Evolution, **11**: 1577–1585.
- Food and Agriculture Organisation of the United Nations. 2015. Global Forest Resources Assessment 2015. How are the world's forests changing? Second edition. Food and Agriculture Organisation of the United Nations, Rome, Italy.
- Huzortey, A.A., Kudom, A.A., Mensah, B.A., Sefa-Ntiri, B., Anderson, B., and Akyea, A. 2022. Water quality assessment in mosquito breeding habitats based on dissolved organic matter and chlorophyll measurements by laser-induced fluorescence spectroscopy. PLOS One, 17: e0252248.
- Ibañez-Bernal, S. and Martínez-Campos, C. 1994. Identification key of common mosquito larvae in urban and suburban areas of the Mexican Republic (Diptera: Culicidae) [in Spanish]. Folia Entomológica Mexicana, **92**: 43–73.
- Instituto Nacional de Estadística y Geografía. 2017. Statistical and geographic yearbook of Tabasco [in Spanish]. Instituto Nacional de Estadística y Geografía Aguascalientes, Mexico.
- Jiménez-Sastré, A., Boldo-León, X., Priego-Álvarez, H., Quevedo-Tejero, E., and Zavala-González, M.A. 2012. Geographic distribution of dengue fever cases in flooded zones from Villahermosa, Tabasco [in Spanish]. Revista Chilena de Infectologia, **29**: 32–36.
- Kengluecha, A., Singhasivanon, P., Tiensuwan, M., Jones, J.W., and Sithiprasasna, R. 2005. Water quality and breeding habitats of anopheline mosquito in northwestern Thailand. Southeast Asian Journal of Tropical Medicine and Public Health, 36: 46–53.
- Manrique-Saide, P., Uc, V., Prado, C., Carmona, C., Vadillo, J., Chan, R., *et al.* 2012. Storm sewers as larval habitats for *Aedes aegypti* and *Culex* spp. in a neighborhood of Merida, Mexico. Journal of the American Mosquito Control Association, **28**: 255–257.
- Morse, S.S. 1995. Factors in the emergence of infectious diseases. Emerging Infectious Diseases, 1: 7–15.
- Ortega-Morales, A.I., Méndez-López, R., Garza-Hernández, J.A., González-Álvarez, V.H., Ruiz-Arrondo, I., Huerta-Jiménez, H., *et al.* 2019. The mosquitoes (Diptera: Culicidae) of Tabasco, Mexico. Journal of Vector Ecology, **44**: 57–67.
- Peckarsky, B.L., Cowan, C.A., Penton, M.A., and Anderson, C. 1993. Sublethal consequences of stream-dwelling predatory stoneflies on mayfly growth and fecundity. Ecology, 74: 1836–1846.

- Perevochtchikova, M. and Lezema de la Torre, J.L. 2010. Causes of a disaster: 2007 floods in Tabasco, Mexico [in Spanish]. Journal of Latin American Geography, **9**: 73–98.
- Pérez-Menzies, M., Cutiño-Alba, Y., Cid-Acosta, Y., Torres-Guayanes, G., Castillo-Quesada, R.M., Alfonso-Herrera, Y., *et al.* 2018. Presencia larval de *Culex* (*Culex*) interrogator (Dyar and Knab) (Diptera: Culicidae) en Cuba [Larval presence of *Culex* (*Culex*) interrogator (Dyar and Knab) (Diptera: Culicidae) in Cuba]. Revista Cubana de Medicina Tropical, **70**: 1–8.
- Rodríguez-Martínez, L.M., Yzquierdo-Gómez, P., González-Acosta, C., and Correa-Morales, F. 2020. First record of *Aedes* (*Ochlerotatus*) *fulvus* in Tabasco and distribution notes of other *Aedes* in Mexico [in Spanish]. Southwestern Entomologist, **45**: 263–268.
- Sergio, F., Caro, T., Brown, D., Clucas, B., Hunter, J., Ketchum, J., *et al.* 2008. Top predators as conservation tools: ecological rationale, assumptions, and efficacy. Annual Review of Ecology, Evolution, and Systematics, **39**: 1–19.
- Shin, D., O'Meara, G.F., Civana, A., Shroyer, D.A., and Miqueli, E. 2016. *Culex interrogator* (Diptera: Culicidae), a mosquito species new to Florida. Journal of Vector Ecology, **41**: 316–319.
- Suter, G.W., II. 2007. Ecological risk assessment. Second edition. CRC Press, Boca Raton, Florida, United States of America.
- Tadesse, D., Yohannes, M., and Assmelash, T. 2011. Characterization of mosquito breeding sites in and in the vicinity of *Tigray microdams*. Ethiopian Journal of Health Sciences, **21**: 57–66.
- Ter Braak, C.J.F. and Smilauer, P. 2002. CANOCO reference manual and user's guide to Canoco for Windows: software for canonical community ordination. Version 4.5. Microcomputer Power, New York, New York, United States of America.
- Torres-Chable, O., Baak-Baak, C., Cigarroa-Toledo, N., Zaragoza, C., Arjona-Jiménez, G., Moreno-Perez, G., *et al.* 2017. Mosquito fauna in home environments of Tabasco, Mexico. Southwestern Entomology, **42**: 969–982.
- Villarreal-Treviño, C., Ríos-Delgado, J.C., Penilla-Navarro, R.P., Rodríguez, A.D., López, J.H., Nettel-Cruz, J.A., *et al.* 2020. Composition and abundance of anopheline species according to habitat diversity in Mexico. Salud Publica de Mexico, **62**: 388–401.
- World Health Organisation. 2013. Larval source management: a supplementary measure for malaria vector control: an operational manual. World Health Organisation, Geneva, Switzerland.

Cite this article: Rodríguez-Mártínez, L.M., Correa-Morales, F., González-Acosta, C., and Moreno-García, M. 2023. Study of mosquito (Culicidae) larvae and characterisation of water bodies in urban and periurban areas. The Canadian Entomologist. https://doi.org/10.4039/tce.2023.9.