# Impact of the COVID-19 Pandemic on the Profile of Patients in SAMU-Asturias EMS (Spain): A Two-Year Retrospective Analysis of Advanced Life Support Unit Data

Lucia Diaz Villanueva;<sup>1</sup> Barbara Lada Colunga;<sup>1</sup> Maria José Villanueva Ordóñez;<sup>1</sup> Tatiana Cuartas Álvarez;<sup>2,3</sup> Jose Antonio Cernuda Martinez;<sup>4</sup> Rafael Castro Delgado<sup>1,2,3</sup>

- 1. Department of Medicine, Oviedo University, Oviedo, Asturias, Spain
- 2. Health Service of the Principality of Asturias (SAMU-Asturias), Health Research Institute of the Principality of Asturias (Research Group on Prehospital Care and Disasters, GIAPREDE), Oviedo, Asturias, Spain
- RINVEMER-SEMES (Research Network on Prehospital Care-Spanish Society of Emergency Medicine), Spain
- Faculty of Nursing of Gijón, Health Service of the Principality of Asturias, Gijón, Asturias, Spain

## Correspondence:

Dr. Rafael Castro Delgado Faculty of Medicine and Health Sciences Department of Medicine Julián Clavería, 33006 Oviedo, Spain E-mail: castrorafael@uniovi.es

**Conflicts of interest/funding:** None declared. The authors have no financial or other interest that should be known by readers related to this document.

Keywords: COVID-19; Emergency Medical Services; pandemic

### Abbreviations:

ALS: Advanced Life Support BLS: Basic Life Support COVID-19: coronavirus disease 2019 ECC: Emergency Call Center EMS: Emergency Medical Service PPE: personal protective equipment SAMU: Servicio de Asistencia Médica Urgente ("Emergency Medical Service")

Received: April 26, 2023 Revised: May 25, 2023 Accepted: June 3, 2023

## Abstract

**Introduction:** The coronavirus disease 2019 (COVID-19) pandemic had important consequences on the health system. Emergency Medical Services (EMS) were a key element in the response and were forced to modify their daily procedures. The main objective of this study was to find out if there were differences in response times and in the profile of patients treated by the Advanced Life Support (ALS) units of Servicio de Asistencia Médica Urgente (SAMU)-Asturias, the EMS of the Principality of Asturias, between the pre-pandemic period and the pandemic period.

**Methodology:** This was a descriptive, cross-sectional, observational, and retrospective study that included all patients treated by SAMU-Asturias ALS from January 1, 2019 through December 31, 2020.

**Results:** The pandemic has had an impact on daily activity of SAMU-Asturias, with a 9.2% decrease in daily ALS services during the pandemic, longer prehospital times during the pandemic period (mean = 54'35''; SD = 0'48''; P = 0.00) mainly due to an increase in scene time (mean = 28'01''; SD = 12'57''; P = 0.00), and a slight increase in the average age of patients during the pandemic in relation to the pre-pandemic period. No differences were found between the types of incidents for ALS or between the resolution of the patients. **Conclusions:** The COVID-19 pandemic mainly affects prehospital times in an emergency service, with no differences being observed in types of incidents; in EMS future pandemic planning, this should be taken into consideration.

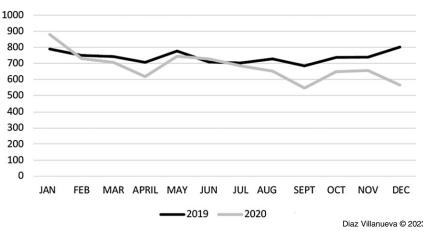
Diaz Villanueva L, Lada Colunga B, Villanueva Ordóñez MJ, Cuartas Álvarez T, Cernuda Martinez JA, Castro Delgado R. Impact of the COVID-19 pandemic on the profile of patients in SAMU-Asturias EMS (Spain): a two-year retrospective analysis of Advanced Life Support unit data. *Prehosp Disaster Med.* 2023;38(4):430–435.

## Introduction

Emergency Medical Services (EMS), through the Emergency Call Centers (ECCs), have been one of the main entrance points for patients into the health system during the coronavirus disease 2019 (COVID-19) pandemic, affecting their activity<sup>1</sup> and patient outcomes.<sup>2</sup> Since the start of the COVID-19 pandemic, EMS in Spain through telephone numbers 112/061, in addition to daily emergency calls, received calls from citizens who required urgent health care due to COVID-19 compatible symptoms or requesting information in relation to the pandemic. This situation overwhelmed ECCs with the potential risk of delay in daily care and response to emergencies, so that in the EMS, parallel flows of calls were created using new telephone numbers for requests for specific information due to COVID-19.<sup>3</sup> These health information telephone numbers have also been useful in

## doi:10.1017/S1049023X23006015

© The Author(s), 2023. Published by Cambridge University Press on behalf of the World Association for Disaster and Emergency Medicine. This is an Open Access article, distributed under the terms of the Creative Commons Attribution licence (http://creativecommons.org/licenses/by/4.0/), which permits unrestricted re-use, distribution, and reproduction in any medium, provided the original work is properly cited.



#### MONTHLY SERVICES

Diaz Villanueva © 2023 Prehospital and Disaster Medicine

Figure 1. Distribution of SAMU-Asturias ALS Services by Year and Month. Abbreviations: ALS, Advanced Life Support; SAMU, Servicio de Asistencia Médica Urgente.

early identification of a disease outbreak, over-riding other surveillance systems.<sup>4</sup> In this way, EMS tasks may not be limited to providing a specific health response,<sup>5</sup> but also to complement the epidemiological surveillance systems and act as a predictor for other levels of care.<sup>6–8</sup>

The pandemic scenario in the field of prehospital care was affected by several circumstances. The high demand for calls to the ECC in relation to COVID-19 (both informative and care), and the fact that emergency and prehospital providers had an increase of sick leave that caused delays in the initial telephone service,<sup>9</sup> caused a special impact on those patients who required emergency medical care.<sup>10</sup> In addition, the uncertainty generated fears by citizens of a possible contagion when going to health centers.<sup>11</sup> For this reason, it is necessary to know the impact of the pandemic on EMS activity to improve EMS planning for future pandemics.<sup>12</sup> In addition, knowing if there is any change in patient profile before and during the pandemic can show its indirect consequences, given that many patients have delayed or missed different medical appointments at different levels of care, which could cause a change in the type of treatment and EMS activity.

The main objective of this study was to find out if there were differences in the profile of patients treated by the Servicio de Asistencia Médica Urgente (SAMU)-Asturias Advanced Life Support (ALS) units, the EMS of the Principality of Asturias, between the pre-pandemic period (2019 – prior to the start of the pandemic) and the pandemic period (2020 – onset of the COVID-19 pandemic).

#### Methodology

This was a descriptive, cross-sectional, observational, and retrospective study that included all patients treated by ALS units of SAMU-Asturias in the period of time between January 1, 2019 and December 31, 2020, both days inclusive. Patients not treated by ALS units were excluded from the study, as well as interhospital transport. Data were obtained from the electronic clinical record of SAMU-Asturias, where all patients have to be registered by law. No sample size was calculated as all patients were extracted in the period of time. Data were extracted by software responsible of the health services following appropriate internal procedures. No missing data were reported. Since the pandemic in Spain began in March 2020, the months of January and February 2020 were considered in the pre-pandemic period. Asturias is located in the northern part of Spain with nearly one million people, 90% of them covered by ALS units belonging to the public health system during the study period. All patients were treated by SAMU-Asturias ALS. Interhospital transport was excluded from this study. The variables studied have been: number of patients, type of activation, prehospital times, and patient resolution. Activation codes, patient resolution, the demographic characteristics of the patients, and prehospital times were analyzed.

Quantitative variables were presented as means (standard deviations [SD]). Qualitative variables were presented in absolute numbers and percentages. Student's t-test was used to compare means. The  $X^2$  test was used to assess the association of qualitative variables and the odds ratio (OR) with its 95% confidence interval (CI) was used to assess the magnitude of the association. Data analysis was performed using the SPSS Statistics (Version 27.0.1.09; IBM statistical program; Armonk, New York USA). The study was approved by the Research Ethics Committee of the Principality of Asturias, Spain (ref.: 2021.597).

### Results

During the years 2019 and 2020, a total of 17,032 patients were treated by ALS units in the study area. In the pandemic period (from March 15, 2020 through December 31, 2020), a total of 5,563 patients were treated, and in the pre-pandemic period (from January 1, 2019 through March 14, 2020), a total of 11,469 patients were treated. Average age of the population studied was 58.98 years (SD = 26.7). The activation code "common disease" was the most frequent in both periods (81.5% pre-pandemic and 81.46% in pandemic), and in terms of patient resolution, the code "transfer arrival alive" was the most frequent (75.16% prepandemic and 72.29% in pandemic). The daily average number of services was 23.3 (SD = 5.5). During the pre-pandemic period, the daily average number of services was 24.7 (SD = 5.3), and in the pandemic period, the average was 21.2 (SD = 5.2) with a reduction of 14.2% (P <.000). Figure 1 and Table 1 show the distribution in the number of services by month in 2019 and 2020. They show a reduction in the number of services in the pandemic months (with the exception of the month of June) compared to the

	YE		
MONTH	2019	2020	Difference
Jan	790	880	+90
Feb	750	731	-19
March	742	706	-36
April	706	618	-88
Мау	777	745	-32
June	709	729	+20
<b>July</b> 703		685	-18
Aug	729	652	-77
Sept	685	547	-138
Oct	737	648	-89
Nov	740	656	-84
Dec	802	565	-237
Total	8,870	8,162	

Diaz Villanueva © 2023 Prehospital and Disaster Medicine Table 1. Distribution of Patients Treated by ALS of SAMU-

Asturias by Year and Month Abbreviations: ALS, Advanced Life Support; SAMU, Servicio de Asistencia Médica Urgente.

		Pre- Pandemic	Pandemic	P Value
Gender	Male	67.48%	32.52%	.645
	Female	67.14%	32.86%	
Age	Average	58.68	59.63	.03

Diaz Villanueva  $\textcircled{\sc 0}$  2023 Prehospital and Disaster Medicine Table 2. Gender and Age Differences

same months of 2019. Regarding gender, no statistically significant differences had been observed in the pre-pandemic period in relation to the pandemic. Statistically significant differences (P = .03) were found in age between the different study periods, although with a minimal difference (pre-pandemic the average age was 59 years, and in the pandemic, the average age was 60 years); Table 2. Regarding the analysis of the activation code, no significant individual differences were found between the pandemic and the previous situation (Table 3). Analyzing the resolution codes (Table 4), transfer by own means increased from 0.5% in pre-pandemic to 1.0% in pandemic (P = .008). In the rest of the causes of resolution, no significant differences were found. Regarding prehospital times, an increased on-scene time and total prehospital time were observed (Figure 2 and Table 5).

### Discussion

According to studies published to date, in general terms, the number of interventions by the EMS since the start of the pandemic compared to the year 2019 was lower,<sup>4,13,14</sup> similar to these results. These data could be justified by the fact that a state of alarm was established in Spain for approximately the first two months after the declaration of the pandemic, followed by different types of restrictions such as county closures that led to a decrease in social life and activities at all levels. Regarding the data collected in this study, in relation to the number of services per month, a decrease was found in these if each month was individually compared with the corresponding month of the previous year, with the exception of the months of January and June. Given that the

pandemic became official in March and the restrictions also began this month, it is quite coherent to think, and this is reflected in these data, that January would not be affected by the trend of the rest of the year, which probably is not the case in February because, although the pandemic had not been made official, media was already informing people about a viral pneumonia of Chinese origin. With respect to June, it should be noted that it meant a month with daily life practically the same as the pre-pandemic period since the confinement had meant a significant reduction in all the epidemiological parameters on which the restrictions were active; therefore, during this month, these were very lax or nonexistent, which is why EMS activity recovered. Months in which this drop in the number of services is most evident is in April and September. The first month coincides with the full confinement of the entire Spanish population, which reflect, as mentioned above, a restriction of activity at all levels. On the other hand, in September, new restriction measures were implemented, which again generates less social activity.

In this study, it was observed that the average age of the patients treated by the SAMU-Asturias ALS units had increased by one year in the pandemic period with respect to the pre-pandemic period, a fact that was assumed to be related to the results of other studies that described the relationship between the increase in age and the greater morbidity of COVID-19.<sup>15</sup> Regarding gender, no differences were found between the different study periods.

During the first months of the pandemic, previous published studies show some striking changes compared to the previous year. Risk factors for the deterioration of mental health have increased in parallel with the decrease in protective factors, generating changes in population mental health.<sup>16</sup> In addition, there was an increase in the sales of alcoholic beverages in 2020 compared to 2019, mainly in susceptible populations (eg, middle age, low socioeconomic level, or mental disorders), as well as a change in the places of consumption, given the restrictions taken by the respective authorities.<sup>17</sup>

It would also make sense to consider that the number of accidents, both at work and road traffic, as well as in sports or at school, would have been significantly reduced, since a very large part of the population was at home most of the time. Although one might think that domestic accidents would rise, it seems unlikely that they could equal those mentioned above. It was expected that similar results to those described would be obtained. However, no significant differences were found between the two periods in the reasons for the activation of the SAMU-Asturias ALS units. These discrepancies could be attributed to the fact that the database only includes calls for ALS units. However, the rest would be transported by Type B ambulances (Basic Life Support [BLS] and primary health care). Therefore, it is likely that the variability in the rest of the activation codes was evident in non-urgent care and not in that included in the object of this study. This coincides with the results of previously published studies, in which a marked reduction was observed in the non-urgent category, in contrast to the immediate care category, which remained at similar levels. In fact, according to some studies, the odds that a call handled by EMS would be prioritized as severe doubled during the pandemic period.<sup>18</sup> Focusing on the context of mental health and substance abuse and the contrast between these results and those of other studies, the most probable explanation is that, although alcohol consumption could have increased, this would not be the case in youth recreational consumption, an important cause of acute alcohol intoxication, and it would be in the chronic drinker/

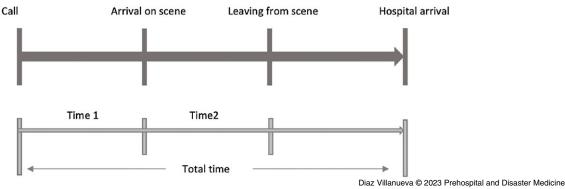
	Pandemic	Pre-Pandemic	<b>X2</b> –	OR (95% CI)	P Value
Fortuitous Accident	5.1%	4.7%	0.74	1.07 (0.92-1.24)	.357
Work Accident	1.2%	1.3%	1.53	0.86 (0.65-1.24)	.505
Traffic Accident	4.2%	3.9%	8.87	0.99 (0.80-1.23)	.945
Sports Accident	0.3%	0.3%	0.24	0.99 (0.55-1.78)	.974
Assault	0.3%	0.3%	0.37	1.36 (0.40-4.32)	.541
Knife Aggression	0.2%	0.1%	0.31	1.04 (0.64-1.70)	.876
Run Over	0.7%	0.8%	0.90	0.77 (0.53-1.09)	.132
Self-Intoxication	3.2%	3.2%	5.52	0.94 (0.74-1.18)	.574
Self-Harm	1.1%	0.9%	0.52	0.76 (0.54-1.09)	.132
Common Disease	81.5%	81.6%	6.32	0.93 (0.80-1.08)	.357
Poisoning	1.2%	1.5%	0.41	0.77 (0.56-1.06)	.103
Other Causes	1.2%	1.1%	0.37	1.05 (0.76-1.45)	.787

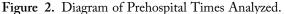
**Table 3.** ALS Activation "Codes" (Reason for Activation)Abbreviation: ALS, Advanced Life Support.

	Pandemic	Pre-Pandemic	<b>X2</b> –	OR (95% CI)	P Value
Death	5.5%	5%	0.01	0.96 (0.78-1.24)	.814
Death "In Itinere"	0.3%	0.3%	0.25	0.94 (0.50-1.77)	.843
Refuse Treatment	0.2%	0.2%	0.85	1.07 (0.52-2.21)	.851
Refuse Transport	1.4%	1.1%	0.11	1.12 (0.83-1.54)	.460
Non-Convenience	9.9%	8.7%	12.66	1.04 (0.87-1.23)	.689
Transported to Hospital in Another Resource	9.4%	9%	3.21	0.95 (0.80-1.13)	.553
Transported to Hospital Alive	72.3%	75.2%	12.16	0.87 (0.76-1.01) .069	
Transfer by His/Her Own Means	1%	0.5%	0.75	1.69 (1.15-2.49)	*800.

Table 4. Patient Resolution of SAMU-Asturias ALS

Abbreviations: ALS, Advanced Life Support; SAMU, Servicio de Asistencia Médica Urgente.





alcoholic profile, which would probably lead to health complications in the medium-long term. In addition, although patients susceptible to pharmacological poisoning continued to be able to purchase medications, the rest of the main substances causing overdose/poisoning (eg, cocaine and amphetamines) probably suffered a decrease in their consumption, secondary to the absence of ludic activity and the difficulty in obtaining it due to mobility restrictions. All cases would be grouped either within the category "intoxication" or alternatively in "self-intoxication" and at the time of prehospital care, it could be difficult to distinguish between both. Finally, it was expected to be observed an increase during the pandemic period in the activation code called "common disease,"

Diaz Villanueva © 2023 Prehospital and Disaster Medicine

Diaz Villanueva © 2023 Prehospital and Disaster Medicine

	Total		Pre-Pandemic		Pandemic		
	Average	SD	Average	SD	Average	SD	P Value
Time 1	14'11"	20'11"	14'3"	23'30"	14'29"	9'51"	.4
Time 2	26'22"	12'33"	25'35"	12'18"	28'1"	12'57"	.010*
Total Time	52'13"	28'1"	51'6"	30'6"	54'35"	0'48"	<.000*

Table 5. Prehospital Times Pre- and In-Pandemic

since it was believed that this was where all patients treated as a result of COVID-19 would be included, but this increase was not observed.

Regarding the resolution of the services, an increase was observed in the category "transfer by your own means." This could be due, on the one hand, to the promotion by EMS staff of this type of transfer in mild patients to avoid possible contamination of the ambulance in case of being positive, or to a refusal of the patient to be transferred in an ambulance for fear of contagion. Initially, the idea was to find an increase in non-convenience patients, since the hospital collapse at certain times could force the EMS to carry out a more exhaustive selection of patients who were candidates for hospital transfer, leaving patients at home who, in other circumstances, would have been referred to a hospital. However, this category did not undergo significant changes. Otherwise, different reviewed studies revealed an increase in the number of deaths attended by EMS and attributed it to the generalized fear on part of the population to COVID-19 infection, which generated a delay in the demand for health care. Some studies have shown a decrease in the proportion of patients who required care for acute myocardial infarction,<sup>19</sup> as well as in other situations, such as: decompensated heart failure, renal failure, and exacerbations in patient's lung diseases,<sup>20</sup> which could cause a serious exacerbation of chronic disease that resulted in death. Likewise, these studies have observed an increase in the percentage of patients who refused to be transferred to the hospital, not only because of the fear described above, but also due to the fact that being admitted to a hospital meant being isolated from family members given the protocols established in that moment, which is why many people would make

Diaz Villanueva © 2023 Prehospital and Disaster Medicine

such a decision. For this same reason, it was expected to be found in the analysis of the variable under study "resolution" an increase in the category "rejects transfer" that was not finally verified.

Lastly, and as a noteworthy piece of information, prehospital times increased in the pandemic period due to longer on-scene time. This may be due to two factors: on the one hand, the use of the personal protective equipment (PPE), and on the other hand, the fact that the assessment of the patient and the performance of certain techniques with PPE was more laborious and could thus increase on-scene treatment time.

#### Limitations

These results may help EMS policy makers to develop strategic response plans to future pandemics and improve EMS surge capacity to adapt to needs. The main limitation of this study is that it included ALS calls, and results must be interpretated in this way. Total calls or total BLS activations were not analyzed, as these were not the objective.

#### Conclusion

In this study, it was observed that the pandemic has had an impact on the activity of SAMU-Asturias, which has been observed in a 9.2% decrease in daily ALS services during the pandemic, an increase in prehospital times during the pandemic period, and a slight increase in the mean age of patients seen during the pandemic in relation to pre-pandemic. No differences were found between the reasons for activation or between the resolution of the patients.

#### References

- Castro Delgado R, Cernuda Martínez JA, Romero Pareja R, Cuartas Álvarez T, Arcos González P. Management of the COVID-19 pandemic: analysis of the perception of professionals of Emergency Medical Systems in Spain after the first wave. *Prebosp Disaster Med.* 2022;37(3):314–320.
- Kurosaki H, Okumura K, Nunokawa C, Yao S, Murasaka K, Inaba H. Effects of the 2020 COVID-19 pandemic on outcomes of out-of-hospital cardiac arrest and bystander resuscitation efforts: a nationwide cohort study in Japan. *Eur J Emerg Med.* 2023;30(3):171–178.
- Al-Wathinani A, Hertelendy AJ, Alhurishi S, et al. Increased emergency calls during the COVID-19 pandemic in Saudi Arabia: a national retrospective study. *Healthcare*. 2021;9(1):14.
- Handberry M, Bull-Otterson L, Dai M, et al. Changes in Emergency Medical Services before and during the COVID-19 pandemic in the United States, January 2018– December 2020. *Clin Infect Dis. 2021*;73(Suppl 1):S84–91.
- Cabañas JG, Williams JG, Gallagher JM, Brice JH. COVID-19 pandemic: the role of EMS physicians in a community response effort. *Prehosp Emerg Care*. 2021;25(1):8–15.
- 6. Castro Delgado R, Delgado Sánchez R, Duque del Río MC, Arcos González P. Capacidad potencial de un centro coordinador de urgencias/emergencias para predecir ingresos hospitalarios y en unidades de cuidados intensivos por COVID-19 [Potential capacity of an urgent care/emergency coordinating center to ptredict hospital admissions and intensive care units due to COVID-19]. Emergencias. 2021;33:369-3743.

- Baker M, Smith GE, Cooper D, et al. Early warning and NHS Direct: a role in community surveillance? J Public Health Med. 2003;25(4):362–368.
- Arcos González P, Pérez García S, Castro Delgado R. Potential role of Emergency Medical System call centers in epidemiological surveillance of seasonal influenza. *Cent Eur J Public Health.* 2019;27(1):64–67.
- Rubí-Alzugaray I, Rubio-Roca P, Álvarez-Franco JM. Organization and epidemiologic analysis of 061 calls to the medical emergency coordination center of the Balearic Islands during the coronavirus crisis. *Emergencias: Revista de la Sociedad Espanola de Medicina de Emergencias.* 2021;33(5):397–399.
- Yu J, Liu C, Chen W, et al. Impact of the COVID-19 pandemic on emergency medical service response to out-of-hospital cardiac arrests in Taiwan: a retrospective observational study. *Emerg Med J.* 2021;38(9):679–684.
- Galmiche S, Rahbe E, Fontanet A, et al. Implementation of a self-triage web application for suspected COVID-19 and its impact on emergency call centers: observational study. J Med Internet Res. 2020;22(11):e22924.
- Lerner EB, Newgard CD, Mann NC. Effect of the coronavirus disease 2019 (COVID-19) pandemic on the US Emergency Medical Services system: a preliminary report. *Acad Emerg Med.* 2020;27(8):693–699.
- Hughes HE, Hughes TC, Morbey R, et al. Emergency department use during COVID-19 as described by syndromic surveillance. *Emerg Med J.* 2020; 37(10):600.
- Penverne Y, Jenvrin J, Montassier E. EMS dispatch center activity during the COVID-19 containment. Am J Emerg Med. 2021;46:654–655.

- Mitchell RD, O'Reilly GM, Mitra B, Smit DV, Miller JP, Cameron PA. Impact of COVID-19 state of emergency restrictions on presentations to two Victorian emergency departments. *Emerg Med Australas.* 2020;32(6):1027–1033.
- Petersen MW, Dantoft TM, Jensen JS, et al. The impact of the covid-19 pandemic on mental and physical health in Denmark – a longitudinal population-based study before and during the first wave. *BMC Public Health* 2021;21(1):1418.
- Ogeil RP, Scott D, Faulkner A, et al. Changes in alcohol intoxication-related ambulance attendances during COVID-19: how have government announcements and policies affected ambulance call outs? *Lancet Reg Health West Pac.* 2021;14:100222.
- O'Connor AW, Hannah HA, Burnor EA, et al. Emergency Medical Service utilization and response following COVID-19 emergency and stay-at-home policies: an interrupted time-series analysis. *Cureus*. 2021;13(11):e19794.
- Sung HK, Paik JH, Lee YJ, Kang S. Impact of the COVID-19 outbreak on emergency care utilization in patients with acute myocardial infarction: a nationwide populationbased study. *J Korean Med Sci.* 2021;36(16):e111.
- Gulen M, Satar S, Acehan S, et al. Have the diagnoses of patients transported by ambulances changed in the early stage of the COVID-19 pandemic? *Prehosp Disaster Med.* 2022;37(1):4–11.