October 1958

Vol. LXXII No. 10

The Journal of Laryngology and Otology

EDITED BY WALTER HOWARTH

> ASSISTANT EDITOR G. H. BATEMAN

Contents

SOME POST-OPERATIVE HAZARDS IN TRACHEOSTOMY PHILIP READING ON INFANTS MUCOUS MEMBRANE PEMPHIGUS . . . A, G. GIBB THE TREATMENT OF OTOSCLEROSIS BY MOBILIZATION OF THE STAPES N. W. GILL ORAL PREDNISONE IN NASAL ALLERGY H. J. SHAW and B. P. SCRIVENER CLINICAL RECORDS-CARCINOMA OF THE CERVICAL (ESOPHAGUS TREATED BY END-TO-END ANASTOMOSIS . LENNART GISSELSSON A CASE OF OSTEOMA OF THE FRONTO-ETHMOIDAL REGION . . . A. B. N. RAO CLINICAL NOTES-NEW OPERATIVE TECHNIQUE FOR PERMANENT TRACHEOSTOMY SERO-MUCINOUS MIDDLE-EAR CATARRH B. H. COLMAN SOCIETIES' PROCEEDINGS-

THE SCOTTISH OTOLARYNGOLOGICAL SOCIETY

IDIOPATHIC HEMOTYMPANUM

OBITUARY. DR. CHEVALIER JACKSON GENERAL NOTES

ROBERT EVANS

J. F. BIRRELL

Headley Brothers Ltd

London

109 Kingsway WC2

Annual Subscription £3/3/0 net, U.S.A. \$10

Monthly, 7/6 net post free

ADVERTISEMENTS

The Journal of Laryngology and Otology

(FOUNDED in 1887 by MORELL MACKENZIE and NORRIS WOLFENDEN)

EDITED BY WALTER HOWARTH

ASSISTANT EDITOR G. H. BATEMAN

1. Original Articles are accepted on the condition that they have not been published elsewhere, 2. Manuscripts should be typewritten, on one side only of the paper, and

well spaced. Captions to illustrations should be typed on a separate sheet and sent at the same time as original photographs etc.

The Harvard system of recording references should be used, e.g. GREEN, C., and BROWN, D. (1951) J. Laryng., 65, 33. Abbreviations of Journals should follow the style recommended in World Medical Periodicals, published by World Health Organization 1952. It is most important that authors should verify personally the accuracy of

every reference before submitting a paper for publication. 3. Galley proofs and engraver's proofs of illustrations are sent to the author.

Corrections, which should be kept to a minimum, must be clearly marked, and

no extra matter added. Proofs should be returned within 5 days. 4. Illustration blocks are provided free up to the limit of £10 per article; beyond this authors are expected to pay half the cost. Coloured illustrations will be charged in full to authors.

Blocks will normally be held by the Printers for three years after which they will be destroyed. Any author who has borne a part of the cost of his blocks is will be destroyed. Any author who has borne a part of the cost of his blocks is entitled to have these returned to him, but a request for this must be sent within three years of the appearance of the article, to HEADLEY BROTHERS LTD., 109 Kingsway London, WC2. 5. Orders for reprints should be sent when returning galley proofs, and for this purpose special forms are supplied

6. Authors of original communications on Oto-Laryngology in other 6. Authors of original communications on Oto-Laryngology in other journals are invited to send a copy, or two reprints, to the *Journal of Laryngology*. If they are willing, at the same time, to submit their own abstract (in English, French, Italian, or German) it will be welcomed. 7. Editorial communications may be addressed to THE EDITOR, *Journal of Laryngology*, c/o HEADLEY BROTHERS LTD., tog Kingsway London, WC2.

8. The annual subscription is three guineas sterling (U.S.A. \$10) post free, and is payable in advance.

9. Single copies will be on sale at 75. 6d. each; copies of parts up to Vol.

LXIII may be purchased at 4s. each. 10. All subscriptions, advertising and business communications should be sent to the publishers, HEADLEY BROTHERS LTD., 109 KINGSWAY LONDON, WC2.

United States of America

Orders for this Journal may be sent through local bookseller, or to STECHERT-HAFNER, INC., 31-33 East 10th Street, New York, or direct to the publishers, HEADLEY BROTHERS LTD., 109 KINGSWAY LONDON, WCz, England.

The deaf child

For 23 years we've specialised in making group hearing-aid equipment and individual hearing aids with a range of characteristics wide enough to help any child who *can* be helped by sound amplification.

Particulars of the latest Range of Individual and Group Aids—believed to be the largest in existence —will be gladly sent to Medical Officers of Health, Educational Authorities and Schools.


multitone HEARING AIDS

MULTITONE ELECTRIC COMPANY LIMITED 25 Dover Street, London, w.1. Telephone: Hype Park 9977

Signatories to the National Institute for the Deaf Agreement

CRC 5 M

ADVERTISEMENTS



DIAGNOSIS

-

The excellent optical performance of the Hallpike Ear Microscope gives the user greatly increased confidence in the diagnosis of abnormal conditions; and many disorders may be recognized at an earlier stage than has hitherto been possible with "headlamp and speculum" techniques. Thus slight pulsation of swellings and vascular tumours—of high diagnostic significance and almost impossible to detect by conventional methods—can readily be detected under this microscope.

Use of the Siegle attachment permits observation of small bubbles present in fluid collections within the tympanum; it is also invaluable for demonstrating minute perforations. Where defects of the tympanic membrane are present, the middle-ear cavity can be scrutinized minutely; the detailed structure of the stapes, stapedius tendon, round window and Eustachian orifice—not normally visible by ordinary methods of examination—are seen with quite remarkable clarity when the Ear Microscope is used.

TREATMENT

Manipulative procedures may be undertaken with greater confidence and precision if the Ear Microscope and its special instruments are used.

The curettes enable adherent wax and debris to be removed with the greatest precision from the walls of the deep meatus or from the tympanic membrane itself. Cholesteatomatous masses or neoplasms may be examined critically and biopsy specimens obtained by means of the curettes. These may also be used as delicate probes for palpation of the incus and head of the stapes in certain cases of otosclerosis with retraction and atrophy of the tympanic membrane; in this way unmistakable evidence may be obtained of bony fixation of the footplate. Or again, it is sometimes possible to identify by palpation.

Myringotomy or removal of foreign bodies can be undertaken with surprisingly high precision because the optics of the Ear Microscope and the specially angled myringotome blade eliminate all shadows so that the surgeon can see clearly where and what he is cutting. The outfit is invaluable also for postoperative examinations and treatment of mastoid cavities. Granulations can be cauterized and exposed areas of dura mater carefully palpated.

*J. Laryng. (1953) 67, 108.

39 WIGMORE STREET LONDON W.1



5241 WHITBY AVENUE PHILADELPHIA 43, Pa, U.S.A.

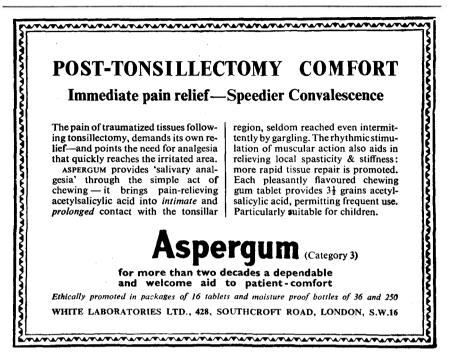
When a hearing aid is advised...


you may confidently recommend your patients
to S. C. INGRAM

- They can try the different makes of hearing aids
- They get impartial advice on all makes of hearing aids
- Their personal needs are given individual and continued attention
- A full report on each fitting recommended is sent to the patient's ear specialist
- ★ They can compare at one consultation the different makes one with another

S. C. INGRAM Independent Hearing Aid Consultant On the approved List of the National Institute for the Deaf

> 2 SHEPHERD STREET, SHEPHERD MARKET, LONDON, W.I Hyde Park 9042





An outstanding accomplishment

in hearing aid design





FACILITIES

Individual fitting related to the Audiogram by means of selective compensation. Tone control giving low frequency attenuation combined with an overall response extending to 4000 c/s provides excellent speech discrimination in cases of perceptive deafness.

SPECIFICATION

4 stage transistor circuit. Stable operation from 0° to 40°C. Miniature earphone with extended response. Magnetic microphone. Telephone inductor. Mercury cell battery -life 100 hours. Size $2\frac{1}{8}'' \times 1\frac{1}{16}'' \times \frac{15}{32}''$ Weight 1 oz. Mirror gold finish.

Two-stage adjustable automatic volume compression.

AMPLIVOX LTD . LONDON . ENGLAND 47/48 New Bond Street, London, W.1. Hyde Park 9888

WORLD-WIDE DISTRIBUTION AND SERVICE

ADVERTISEMENTS

CONTENTS

PAGE

IDIOPATHIC HÆMOTYMPANUM. J. F. Birrell (Edinburgh) . 7	769
Some Post-Operative Hazards in Tracheostomy on Infants.	
Philip Reading (London)	785
MUCOUS MEMBRANE PEMPHIGUS. A. G. Gibb (Dundee) 7	799
THE TREATMENT OF OTOSCLEROSIS BY MOBILIZATION OF THE STAPES.	
N. W. Gill (Manchester)	807
ORAL PREDNISONE IN NASAL ALLERGY. H. J. Shaw and B. P. Scrivener	
(London) 8	819
Clinical Records-	
Carcinoma of the Cervical Œsophagus Treated by End-to-End	
Anastomosis. Lennart Gisselsson (Sweden) 8	827
A Case of Osteoma of the Fronto-Ethmoidal Region. A. B. N.	'
Rao (Hyderabad (Dn) India)	830
	U
CLINICAL NOTES-	
New Operative Technique for Permanent Tracheostomy.	
	835
Sero-Mucinous Middle-Ear Catarrh. B. H. Colman (Edinburgh) 8	
bere internete interne bar entarini "Di tri connan (Bamburgh) e	-30
Societies' Proceedings-	
The Scottish Otolaryngological Society	841
OBITUARY, Dr. Chevalier Jackson	843
	845

For Advertisement space in this Journal apply to: HEADLEY BROTHERS Ltd, 109 Kingsway London WC 2