Visit the meeting website often for details on Symposia, Exhibits, Biological and Physical Sciences Tutorials, In-Week Intensive Workshops, Posters, Sunday Short Courses and Pre-Meeting Congresses



Monocytes (White Blood Cells) Adhering to the Inside Surface of an Artery as Part of an Inflammatory Reaction. W. Gray (Jay) Jerome. Vanderbilt University

Cast A347 Alloy Made by Semi-solid Melting (Mert Fleming's Development)

High Density Lipoprotein (HDL; the good cholesterol carrier) Stacking



July 24-28, 2016 • Columbus, Ohio


http://microscopy.org/MandM/2016

Program Information | Information for Students | Meeting Awards | Exhibitor List & Floor Plan Registration (opens February 2016) | Columbus Hotel Information (reservations available February 2016)









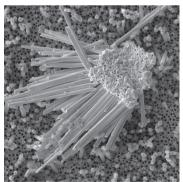


A WIDE VARIETY OF LEADING TECHNOLOGIES IN FIB-SEM WORKSTATIONS

GAIA3



Low beam energies imaging









765 Commonwealth Dr., Suite 101, Warrendale, PA 15086 Tel: (724) 772 - 7433

www.tescan-usa.com





Precision, Speed, Stability

NANO-POSITIONING FOR MICROSCOPY & IMAGING



UHV Piezo Stage 0.1nm Resolution, XYZ



Manual Stage 25x25mm Travel



High-Speed Nanofocus <1nm Resolution



Ultra Stability XY Piezo Motor Stage

















XYZ Flexure Stage

<1nm Resolution

Learn more ▶ www.pi-usa.us 508.832.3456 PI (Physik Instrumente)

Vacuum Stages

Piezo Mechanics

Air Bearings

Fiber Alignment

Hexapods

Beam Steering

| INDEX TO ADVERTISERS | |
|---|--------------|
| Bruker Nano GmbH | A7 |
| Denton Vacuum | A5b |
| Diatome | Cover 3 |
| Electron Microscopy Sciences, EMS | Cover 2, A1 |
| FEI Company | A8 |
| Hitachi | A11 |
| JEOL | Cover 4, A12 |
| PI (Physik Instrumente) | A15a |
| Scientific Instruments & Applications (SIA) | A5a |
| TESCAN | A14 |
| ZEISS | A2 |



DiATOME diamond knives

ultra 45° • cryo • histo ultra 35° • histo jumbo cryo immuno • ultra sonic ultra AFM & cryo AFM trimtool 20 • trimtool 45 trimtool 90

Over 40 years of development, manufacturing, and customer service

DiATOME U.S.

P.O. Box 550 • 1560 Industry Rd. • Hatfield, Pa 19440 Tel: (215) 412-8390 • Fax: (215) 412-8450 email: sgkcck@aol.com • www.emsdiasum.com

Free customer service

Sectioning tests with biological and material research specimens of all kinds. We send you the sections along with the surfaced sample, a report on the results obtained and a recommendation of a suitable knife. Complete discretion when working with proprietary samples.

Re-sharpening and reworking service

A re-sharpened Diatome diamond knife demonstrates the same high quality as a new knife. Even knives purchased in previous years can continue to be re-sharpened. The knives can be reworked into another type of knife for no extra charge, e.g. ultra to cryo or 45° to 35°.

Exchange service

Whenever you exchange a knife we offer you a new DiATOME knife at an advantageous price.

trimtool 90

Many requests from customers doing FIB cutting of biological and technical sample blocks have motivated us to relaunch the trim 90 blade:

Please contact us for more information.

DIATOME manip

Our new tool for an easy handling and mounting of section ribbons!



NO COMPROMISE

ATOMIC RESOLUTION + FAST ANALYSIS



*STEM-HAADF image of Quasicrystal • Courtesy of Professor Emeritus K. Hiraga - Tohoku University