The Journal of Laryngology and Otology

EDITED BY
WALTER HOWARTH

WITH THE ASSISTANCE OF W. M. MOLLISON

Contents

THE VALUE OF BRONCHOSCOPY AS AN AID IN THE DIAGNOSIS AND TREATMENT OF BRONCHIAL CARCINOMA

DAVID H. BALLON and HARRY C. BALLON

Bronchoscopy in Hæmoptysis

P. G. GERLINGS

THE TREATMENT OF PAROXYSMAL SNEEZING

BRONCHOSCOPY, REMOVAL

FRANK COKE

CLINICAL RECORDS-

A Test for Functional Aphonia and for the Detection of Complete Unilateral Feigned Nerve Deafness . . .
Tenaculum Retraction at Laryngofissure Dental Prosthesis in the Left Bronchus:

N. ASHERSON CHEVALIER JACKSON

Prof. J. N. Roy

Societies' Proceedings-

ROYAL SOCIETY OF MEDICINE—SECTION OF OTOLOGY

ABSTRACTS-

THE EAR
THE NOSE AND ACCESSORY
SINUSES
THE LARYNX

THE PHARYNX
THE ŒSOPHAGUS AND ENDOSCOPY
THE BRONCHUS

MISCELLANEOUS

LETTER TO THE EDITOR

GENERAL NOTES

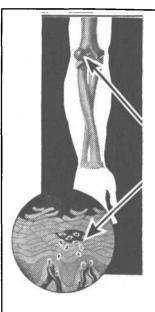
London

Headley Brothers

109 Kingsway, W.C.2

Monthly, 4/- net post free

Annual Subscription, 40/- net



Chronic Arthritis

Physicians and surgeons stress the importance of physical treatment in the management of chronic arthritis.

In this branch of therapy Antiphlogistine Brand Dressing stands out prominently among the topical

applications because of its potentialities for effecting striking amelioration of the arthritic process.

It has an undoubted effect on the local metabolism, increasing the anabolic and catabolic processes and encouraging the absorption of joint effusions and toxic end-products.

It is one of the simplest and yet one of the most effective methods of applying topical heat.

ANTIPHLOGISTINE

BRAND DRESSING

Sample on request

MADE IN ENGLAND


THE DENVER CHEMICAL MAN'F'G COMPANY

12 CARLISLE ROAD LONDON, N.W.9

GUY'S SILENT SUCTION APPARATUS

as made for

WM. MAYHEW MOLLISON, C.B.E., F.R.C.S.




"An efficient silent suction apparatus is essential in many throat investigations and operations and indeed is used for many operations on other parts of the body.

"The above illustration shows an Electric Suction Apparatus which can rightly claim to be more efficient than the apparatus generally in use. The suction is continuous and so powerful that clots of blood and the most tenacious mucus are quickly removed. The apparatus is quiet and can easily be moved about the operation theatre and from one theatre to another. It is possible to use it for intra-tracheal

insufflation at the same time as suction since the pump delivers sixty litres of air per minute. The valves in the cylinder head are strong and specially designed for silence in operation and the sump of the machine carries enough oil for six months' continuous use; this ensures efficiency with the minimum of attention. The entire unit is mounted in a robust mahogany case which is fitted with four rubber-tyred castors. On the side of the case two large screw necked bottles are mounted. These bottles are the commercial "Kilner"

type and can therefore be replaced with the minimum of expense. Blood and other fluids are removed from the operating field by the suction plant and find their way into the big bottle. The second bottle is a safety trap in the unlikely event of the first bottle becoming full at a moment when it is inconvenient to change it.

"There are no resistances to regulate the speed and in order to use the apparatus it is only necessary to connect it to the main electrical supply." The makers are Down Bros., Ltd., London.



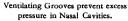
DOWN BROS., LTD.

21 & 23 ST. THOMAS'S STREET, LONDON, S.E.1
(Opposite Guy's Hospital)

and at 22a CAVENDISH SQUARE, LONDON, W.

Telephone: MAYFAIR 0406

PRESCRIBE





Adjustable gold





No. 15 ATOMIZER

For more than 45 years the medical profession has recognized the value of the DeVilbiss No. 15 Atomizer for applying sprayed solutions in prescribed self-treat-

ment. The adjustable gold tip permits spraying in any direction, the vented nasal guard prevents excess pressure in the nasal cavities and the atomizer may be sterilized easily and rapidly by boiling or passing the tip through a flame. Dependable and certain in the hands of the patient, the DeVilbiss No. 15 applies the treatment you want gently and thoroughly—may we suggest that you mark "DeVilbiss Atomizer No. 15" on your prescription where its use is indicated.

AEROGRAPH Co., Ltd., 43 Holborn Viaduct, London, E.C.1. Sole distributors of DEVILBISS products in the United Kingdom. Telephone: Holborn 1257 and 1258

CVS-84

FOURTH EDITION.

FULLY REVISED.

Demy 8vo, 473 pp. 243 Text Illustrations and 21 plates (of which 8 are in colour). 20s. net, postage 6d.

DISEASES OF THE

NOSE. AND

For Practitioners and Students

Edited by A. LOGAN TURNER, M.D., LL.D., F.R.C.S.E. Consulting Surgeon, Ear and Throat Department, Royal Infirmary, Edinburgh

With the collaboration of
J. S. Fraser, M.B., F.R.C.S.E., J. D. Lithcow, M.B., F.R.C.S.E., G. Ewart Martin, M.B., F.R.C.S.E.,
Douglas Guthrie, M.D., F.R.C.S.E., Charles E. Scott, M.B., F.R.C.S.E., and JOHN P. STEWART, M.D., F.R.C.S.E.

"There is no other book which includes laryngology and otology with such success. present edition should surpass the previous issues in popularity,"—British Medical Journal. The

Bristol: John Wright & Sons Ltd. New Illustrated Catalogue free. London: Simpkin Marshall Ltd.

Urgently Needed

BACK VOLUMES OF THIS JOURNAL

Vol. I (1887) and Vol. II (1888)

Full price refunded if sent to the Publishers

HEADLEY BROTHERS, 109 Kingsway, London, W.C.2

THE GOLDEN SQUARE THROAT, NOSE AND EAR HOSPITAL

Near Piccadilly Circus LONDON, W.1

HONORARY MEDICAL STAFF

SURGEONS: Mr. Lionel Colledge; Mr. Gilbert Chubb; Mr. F. Cunliffe Ormerod; Mr. A. R. Dingley Mr. Gilbert H. Howells; Mr. J. F. Simpson.

ASSISTANT SURGEONS: Mr. J. C. Hogg; Mr. J. Roydon Peacock; Mr. J. P. Monkhouse.

Physician: Dr. C. E. Lakin. Neurologist: Dr. L. R. Yealland.

OPHTHALMOLOGIST: Mr. F. A. Williamson-Noble.

GENERAL SURGEON: Mr. J. B. Hunter.

DENTAL SURGEON: Mr. B. Mendleson.

RADIOLOGIST: Dr. Edith Hope.

ANÆSTHETISTS: Dr. G. I. Moriarty; Dr. A. W. Matthew; Dr. S. Coffin; Dr. J. H. T. Challis; Dr. F. Longhurst: Dr. D. Lewis; Dr. G. Hochschild; Dr. G. Edwards; Dr. Blair Gould.

The Hospital has 101 Beds for In-patients and an annual Out-patient attendance of over 50,000.

CLINICAL INSTRUCTION

Clinical instruction in the Diagnosis and Treatment of Diseases of the Ear, Nose and Throat is given in the Out-patient Department from 2 to 5 p.m. daily, and on Tuesdays and Thursdays from 6 to 9 p.m. also. Major operations are performed every morning and afternoon, except Saturdays, in the In-patient Operating Theatres. Minor operations are performed in the Out-patient Operating Theatre on three mornings a

week.
Practitioners and Medical Students are admitted to the practice of the Hospital as Post-Graduates. Clinical Assistants, whose duty it is to assist the staff, are appointed as vacancies occur

For further information apply to the Dean: GILBERT H. HOWELLS.

In addition to the General Wards, there are Semi-private Wards and 1x Private Rooms. The charge for a Private Room is 7 guineas a week, plus a fee for the surgeon.

Further particulars may be obtained from F. P. CARROLL, Secretary-Superintendent.

CENTRAL LONDON THROAT, NOSE AND EAR HOSPITAL GRAY'S INN ROAD

(Near King's Cross Stations)

DAILY CLINICS. LECTURES ON FRIDAYS, 4 p.m.

OVER 11,000 NEW PATIENTS YEARLY. 50,000 ATTENDANCES.

IN-PATIENT DEPARTMENT (Hospital and Recovery Home), 104 BEDS.

COURSES IN ANATOMY AND PHYSIOLOGY by a Teacher in Anatomy for Part I of the D.L.O. Examination, and CLINICAL COURSES by the Honorary Medical Staff for Part II of the Examination are given twice yearly.

COURSES IN METHODS OF EXAMINATION AND DIAGNOSIS at frequent intervals.

SURGEONS

Mr. HAROLD KISCH

Mr. C. GILL-CAREY

Mr. Archer Ryland

Mr. J. D. McLaggan

Mr. F. W. WATKYN-THOMAS

Mr. W. A. MILL

ASSISTANT SURGEONS

Mr. A. LOWNDES YATES, Mr. N. ASHERSON, Mr. W. G. SCOTT-BROWN

CLINICAL ASSISTANTS

Are appointed from among those duly qualified gentlemen who have been enrolled as Post-Graduate Students of the Hospital.

Further particulars on application to

J. D. McLAGGAN, M.A., F.R.C.S., Dean.

JOHN H. YOUNG, Secretary-Superintendent.

THE INTRA-NASAL IONIZER

FOR HAY FEVER AND NON-SUPPURATIVE RHINITIS

Pat. No. 373802

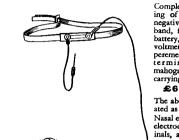
This apparatus is designed for the application of current to the nasal tissues for the treatment of Hay Fever and Paroxysmal Rhinitis by Ionization. It consists of positive and negative electrodes through which is conveyed a galvanic current from a battery as shown in the illustration, and was described by Mr. Philip Franklin, F.R.C.S., in the British Medical Journal, June 27th, 1931.

Send for Booklet

THEODORE HAMBLIN

Patentees and Manufacturers

15 WIGMORE STREET LONDON, W.1



Complete Outfit, consisting of nasal electrodes,

PRICES:

ning of nasal electrodes, negative electrode, head-band, flexes, 18-cell dry battery, two resistances, voltmeter and milliam-peremeter, switches and terminals. In solid mahogany case carrying handle.

£6 18s. 6d.

The above may be separated as follows: Nasal electrodes, negative electrode, headband, terminals, and flexes only

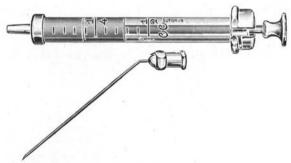
£1 8s. 6d.

18-cell battery, with two resistances, voltmeter and milliamperemeter, switches and terminals

£5 10s. 0d.



Gray's Intra-Tympanic Needle and Special Syringe



The illustration depicts a special needle and syringe for the injection of Thyroxine through the tympanic membrane for the treatment of otosclerosis, as designed by the late Dr. A. A. Gray.

dr.c.m. Record Syringes, with Pyrex glass barrels, 6/6 each. Angled Stainless Steel Needles, 2/- each.

Products of

THE SURGICAL MANUFACTURING CO., LTD. 83-85 MORTIMER STREET, LONDON, W.1

who will welcome the opportunity of making new instruments for all special requirements. Telephone: MUSEUM 6473-4-5-6 Telegrams: SURGMAN, LONDON

Mail Your Order Now!

PROBLEMS OF THE DEAF

By MAX A. GOLDSTEIN, M.D., F.A.C.S.

610 Pages—273 Illustrations—Leather Bound \$6.00 Postage prepaid

An unusual, authoritative and comprehensive volume of XIX chapters, covering every phase of work with the Deaf, Deafened and Speech Defective, by an otologist and teacher of 40 years' experience, including:

Chronological History of Deafness-Anatomy and Physiology-Mechanics of Speech — Speech Defects — Cerebral Localization — Hearing Tests — Methods of Instruction—The Acoustic Method—Training of Teachers—The Deaf Child—Hardof-Hearing Child-Physician and Deaf Child-Parent of Deaf Child-Deafened Adult—Hearing Aids—Schools for the Deaf—Quacks and Quackeries—Research.

Published by THE LARYNGOSCOPE PRESS 4574 West Papin Street ST. LOUIS, MO.

= RECENT ADVANCES IN=

LARYNGOLOGY & OTOLOGY

By R. SCOTT STEVENSON, M.D., F.R.C.S.E. Surgeon, Metropolitan Ear, Nose and Throat Hospital, London.

With 128 Illustrations, including 13 Plates. Price 15s.

- "The idea of the book is excellent, and the work has been carried out in a scholarly fashion."
- "The material is well selected, well digested, and most important, is accurate in detail."

 Annals of Otology, Rhinology and Laryngology. "It is a help to find the separate contributions of many research workers so ably sifted."-Lanest.
- "The book will be of the greatest help to the specialist.....who wishes to refresh his memory."

 British Medical Journal.

I. & A. CHURCHILL LTD., 104 Gloucester Place, London W.1=

ADVERTISEMENTS

For information regarding rates for Advertisements in this Journal and space available, apply to

HEADLEY BROTHERS, 109 KINGSWAY, LONDON, W.C.2

to whom also all communications with regard to Subscriptions should be addressed.

The Journal of Laryngology and Otology

(Founded in 1887 by Morell Mackenzie and Norris Wolfenden)

EDITED BY WALTER HOWARTH

assisted by W. M. MOLLISON

- 1. Original Articles are accepted on the condition that they have not been published elsewhere.
- 2. Manuscripts should be typewritten, on one side only of the paper, and well spaced.
- 3. Galley proofs and engraver's proofs of illustrations are sent to the author. Corrections, which should be kept to a minimum, must be clearly marked and no additional matter added.
- 4. Orders for reprints should be sent when returning galley proofs, and for this purpose special forms are supplied, on which the price of the reprints is stated.
- 5. Authors of Original Communications on Oto-Laryngology in other Journals are invited to send a copy, or two reprints, to the *Journal of Laryngology*. If they are willing, at the same time, to submit their own abstract (in English, French, Italian, or German) it will be welcomed.
- 6. Editorial Communications may be addressed to THE EDITOR, Journal of Laryngology, c/o HEADLEY BROTHERS, 109 Kingsway, London, W.C.2.
- 7. The Annual Subscription commencing with the January issue is Two Pounds sterling, post free, and is payable in advance.
- 8. Single copies, both of the present and the previous series, are on sale at Four Shillings each.
- 9. All Subscriptions, advertising and business communications should be sent to the Publishers, Headley Brothers, 109 Kingsway, London, W.C.2.

United States of America

Orders for this Journal may be sent either through a local bookseller, or to Messrs. G. E. Stechert & Co., 31-33 East 10th Street, New York, or direct to the Publishers, HEADLEY BROTHERS, 109 Kingsway, London, W.C.2, England.

CONTENTS

	PAGE
The Value of Bronchoscopy as an Aid in the Diagnosis and Treatment of Bronchial Carcinoma. David H. Ballon and Harry C. Ballon (Montreal)	499
Bronchoscopy in Hæmoptysis. P. G. Gerlings (Amsterdam) .	508
THE TREATMENT OF PAROXYSMAL SNEEZING. Frank Coke (London)	522
CLINICAL RECORDS—	
A Test for Functional Aphonia and for the Detection of Complete Unilateral Feigned Nerve Deafness. N. Asherson (London).	527
Tenaculum Retraction at Laryngofissure. Chevalier Jackson (Philadelphia)	530
Dental Prosthesis in the Left Bronchus: Bronchoscopy, Removal. Prof. J. N. Roy (Montreal) .	532
Societies' Proceedings—	
Royal Society of Medicine—Section of Otology	534
Abstracts—	
The Ear	549
The Nose and Accessory Sinuses Intranasal Exploratory Opening of the Frontal Sinus Floor. E. I. Matis; My Experiences of the Radical Treatment of Frontal Sinus Suppuration. M. Hajek; A Review of the Inter-relationship of Paranasal Sinus Disease and Certain Chest Conditions, with especial consideration of Bronchiectasis and Asthma. John G. McFaurin.	550
The Larynx	552
Chronic Laryngeal Stenosis. Francis LeJeune and Neal Owens. The Pharynx	
Combined One Stage Closed Method for the Treatment of Pharyngeal Diverticula. T. A. Shallow.	553
The Œsophagus and Endoscopy	554
The Bronchus Subcutaneous Emphysema as a Complication of Foreign Body in a Bronchus. Louis H. Clerf.	555
Miscellaneous	556
Malignancy of the Upper Respiratory Tract and adjacent structures. Selection of Treatment. Frederick A. Figi; Disappointing Results from the Ionization Treatment for Hay Fever. Maximilian A. Ramirez; A Study in the Act of Swallowing. K. Hegner; Tonsillitis and Albuminuria. O. de Wesselow, H. K. Goadby and D. C. L. Derry; Movements of the Soft Palate. W. E. M. Wardill and James Whillis.	
LETTER TO THE EDITOR	559
General Notes	561