cambridge.org/par

Review

*Imperial College London, St Mary's Campus, Praed Street, London W2 1NY.

†The University of Cambridge, The Old Schools, Trinity Lane, Cambridge CB2 1TN.

Cite this article: Lampard-Scotford AR, McCauley A, Kuebel JA, Ibbott R, Mutapi F (2022). Impact of parasitic infection on mental health and illness in humans in Africa: a systematic review. *Parasitology* **149**, 1003–1018. https://doi.org/10.1017/ S0031182022000166

Received: 30 July 2021 Revised: 26 January 2022 Accepted: 4 February 2022 First published online: 14 February 2022

Key words:

Africa; helminth infection; immunology; mental illness; parasite infection; parasitology; protozoa infection; psychology; psychopathology

Author for correspondence:

Alexandra Lampard-Scotford, E-mail: Alexandra.LampardScotford@ed.ac.uk

© The Author(s), 2022. Published by Cambridge University Press



Impact of parasitic infection on mental health and illness in humans in Africa: a systematic review

CrossMark

Alexandra R. Lampard-Scotford^{1,2} , Angela McCauley^{1,2}, Julius Arthur Kuebel^{1,2,*}, Rachel Ibbott^{1,2,†} and Francisca Mutapi^{1,2}

¹Ashworth Laboratories, Institute of Immunology & Infection Research, University of Edinburgh, King's Buildings, Charlotte Auerbach Road, Edinburgh EH9 3FL, UK and ²Ashworth Laboratories, NIHR Global Health Research Unit Tackling Infections to Benefit Africa (TIBA), University of Edinburgh, King's Buildings, Charlotte Auerbach Road, Edinburgh EH9 3FL, UK

Abstract

A growing body of research implicates inflammation as a potential pathway in the aetiology and pathophysiology of some mental illnesses. A systematic review was conducted to determine the association between parasitic infection and mental illnesses in humans in Africa and reviewed the state of the evidence available. The search focused on publications from Africa documenting the relationship between parasites from two parasite groups, helminths and protozoans, and four classifications of mental illness: mood affective disorders, neurotic and stress-related disorders, schizotypal disorders and unspecified mental illnesses. In the 26 reviewed papers, the prevalence of mental illness was significantly higher in people with parasitic infection compared to those without infection, i.e., 58.2% vs 41.8% (P < 0.001). An overall odds ratio found that the association of having a mental illness when testing positive for a parasitic infection was four times that of people without infection. Whilst the study showed significant associations between parasite infection and mental illness, it also highlights gaps in the present literature on the pathophysiology of mental illness in people exposed to parasite infection. This study highlighted the importance of an integrated intervention for parasitic infection and mental illness.

Introduction

The burden of mental illness is a growing problem globally, with approximately 80% of people in low- to middle-income countries (LMIC) likely to experience a mental disorder within their lifetime (Wilson, 2016). Psychiatric disorders (also referred to as mental illnesses) are psychological and behavioural patterns or syndromes that cause significant distress, impairment of personal functioning, involving abnormal emotions, thoughts and behaviours (Parekh, 2018). Psychiatric disorders make up 30% of the global disease burden; however, only 3% of global health investment is directed towards them, which drops to 1% in Africa (Vigo *et al.*, 2016). Half of the individuals living with a mental illness in high-income countries receive insufficient care, and this figure rises to nearly 90% in low-income countries (WHO and DO, 2017). The standard of care for mental illnesses in low-income countries has declined further during the global coronavirus disease 2019 (COVID-19) pandemic due to breakdown or health services provision as well as the socioeconomic impacts of COVID-19 mitigation strategies such as lockdown (Sodi *et al.*, 2021).

The aetiology and therefore treatment of mental illness is complex. Various systemic infections can lead to a syndrome known as sickness behaviour, which is a behavioural complex induced by infections and immune trauma, mediated by pro-inflammatory cytokines (Kelley and Kent, 2020). The term 'sickness behaviour' is theorized to be, in part, orchestrated by inflammatory responses, which can trigger changes including increased hypervigilance and decreased motivation. The hypothesis postulates that these behaviours are thought to be evolutionarily advantageous in aiding survival by allocating more energy to the healing process (Miller and Raison, 2016).

Humans are host to nearly 300 species of parasitic worms and over 70 species of protozoa, with over a billion people affected by helminth infections, causing chronic inflammation (WHO, 2020). Many socioeconomic, emotional and psychological factors have long been associated with contributing to and facilitating depression. However, recent empirical work has found that biological factors, such as higher baseline inflammation due to high pathogen environments, as being potential contributors to the development of depression (Zunszain *et al.*, 2012; Stieglitz *et al.*, 2015; Felger, 2019; Lee and Giuliani, 2019). A higher prevalence of psychiatric disorders in countries where parasite infections are more prevalent suggests that parasitic infections may play a role in psychiatric disorders. An increased parasitic load is associated with changes in mental health status; and the notion that treating psychiatric patients for chronic inflammation, caused by pathogens such as parasites, can improve mental health outcomes has gained momentum (Fond *et al.*, 2014; Na *et al.*, 2014; Pariante, 2016).

It has been proposed that in addition to suppressing the immune system, pathogens also induce the release of neuromodulators that regulate mental states (Adamo, 2002), some of which appear to be induced by endogenous opiates (Kavaliers et al., 1999). For example, the parasite Schistosoma mansoni produces opioid peptides, which are thought to suppress the immune system (Pryor and Elizee, 2000). However, whether parasite-produced opioids have a direct effect on the CNS and behaviour is unknown. It has been theorized that as opioids are both immune and neuromodulators, the parasite could potentially use the same compound to suppress the host's immune system and alter neural function (Salzet, 2000). Or, through more indirect means, the parasite could manipulate immune-neural connections in the host to alter neural functions and change behaviour (Thompson and Kavaliers, 1994; Kavaliers et al., 1999). Genes coding for an increased anti-pathogen immune response have been selected for as they were beneficial to host survival, leading to the 'inflammation bias' in the human genome (Miller and Raison, 2016). Whilst this inflammatory bias has aided mankind well, in protecting against pathogens and ensuring the survival and propagation of humans as a species, it is important to recognize that successful defence against pathogens is reliant on both immunologic and behavioural responses. Considering the intimate relationship existing between the brain and the immune system, it has been suggested that a consequence of the inflammatory bias is susceptibility to behavioural and mental disorders, including reduced exploratory behaviour manifesting in the form of depression and hypervigilance in the form of anxiety (Raison and Miller, 2013). Supporting this notion is empirical work suggesting that depression risk alleles are regularly associated with immune responses to infection that were likely to enhance survival in ancestral environments (Raison et al., 2013; Raison and Miller, 2013).

Depressive symptoms are consistently associated with inflammation in both human and animal models (van den Biggelaar et al., 2007; Dantzer et al., 2008). Risk alleles for depression are high in the general population and they are thought to have been retained to promote defence against pathogens through a range of immunological and behavioural responses (Raison and Miller, 2017). The genes involved with such responses to pathogens have been shown to be altered in schizophrenic (Sainz et al., 2013) and anxiety disorders (Luciano et al., 2010). Furthermore, it has been observed in empirical work that inflammation in otherwise healthy individuals, can work as a potential predictor of future development of psychopathology over the subsequent months or years (Valkanova et al., 2013). In addition, reducing inflammation therapeutically improves conditions such as depression in some patients (Raison et al., 2013). Whilst such work does provide support to the hypothesis that a causational pathway exists between inflammation and some mental illnesses, more evidence is required to determine the exact nature of this association.

There are now concerted efforts to understand the mechanisms underlying the aetiology of mental illness. Nonetheless, these efforts are slow in relation to the increase of the burden of mental illness and the contribution of pathogens remains poorly understood as there are many other contributing and potentially confounding proximal pathways that blur the lines of pathogenic and inflammatory contributions to the development of mental illness. Over one billion people are affected by helminth infections and most of these are chronic inflammation, physiological processes become compromised through prolonged cytokine release. This can cause alterations to metabolism and homoeostatic set points. Inflammatory mediators such as tumour necrosis factor alpha (TNF- α), interleukin-6 (IL6) and prostaglandins are involved in hypothalamic–pituitary–adrenal (HPA) regulation. The HPA axis dysfunction is implicated in psychiatric conditions such as bipolar disorder and schizophrenia (Tsigos and Chrousos, 1994; Pariante and Lightman, 2008).

Africa carries the highest burden of infectious diseases, with a particularly large burden of helminth and protozoan infections (Orish, 2015). To date, there has been no analysis of the association between parasitic infection and mental illness in Africa. This knowledge would inform prioritization and integrated health interventions within health systems often working with limited budgets. In this systematic review, the primary aim was to investigate the prevalence of mental illness associated with parasitic infections in human populations in Africa. We further investigated if individuals infected with protozoan or helminth infection were more likely than uninfected individuals to present with a mental illness.

Materials and methods

Search methods

This study approach was a systematic review of published literature. A PRISMA (Page *et al.*, 2021) compliant systematic search of published data was performed in Embase, Global Health, Medline, PsycInfo, Pubmed and Web of Science (see Fig. 1). The search was conducted by four independent reviewers and includes studies published from 2000 to 2020. The search terms were as inclusive as possible and included those indicated in Fig. 2.

Selection criteria

Abstracts were screened for selection if they included data on both parasite infections and mental illnesses in human populations. Data extracted included participants of any ethnicity, sex and age; educational attainment or sociodemographic factors were not controlled for as not all publications gave this information. The studies included are all based in African countries. Following the primary exclusion criteria 63 selected papers were saved to a bibliography in EndNote and were then reviewed using the secondary inclusion and exclusion criteria (see Fig. 2), leaving 26 papers for final analysis. Only papers published in English were considered. There were eight study types included in this review: cross-sectional, case controls, case series, case studies, systematic reviews, qualitative, observational/exploratory and pilot studies. This information was included in the data extracted.

Parasite, Parasitic, Parasite disease, Parasitation, Parasitism, Parasites, Parasitic infestation, Helminthiases, Helminth, Helminthic, Helminthic infection, Parasitology, Mental, Health, Illness, Mental health, Mentally ill, Mental illness, Mental illnesses, Disorder, Disorders, Mental disorder, Mental disorders, Psychiatric, Disease Psychiatric diseases, Psychiatric disease, Psychiatric illness, Psychaitric illnesses, Psychiatric diagnosis, Psychiatric diagnoses, Psychiatric disorder, Psychiatric disorders, Behaviour, Behavior, Behaviour disorder, Behavior disorder, Behaviour disorders, Behavior disorders, Severe, Severe mental disorder, Severe mental illness, Severe psychiatric illness, Anxiety disorder, Anxiety disorders, Anxiety Bipolar and related disorders, Bipolar, Schizophrenia, Schizophrenias Schizophrenic, Schizophrenic disorder, Schizophrenic disorders, Schizophrenic illness, Schizoaffective, Schizoaffective disorder, Mood disorder, Mania, Affective disorder, Mood (affective) disorder, mood disorders, Affective disorders, Bipolar disorder, Bipolar affective disorder, Bipolar disorders, Bipolar affective disorders, Psychosis, Depressive, Depressive episode, Depression, Depressions, Recurrent depressive disorder, Recurrent depressive disorders, Anxiety, Anxiety disorder, Anxiety disorders, Anxiety neuroses, Phobic anxiety disorder, Phobic anxiety disorders

Fig. 1. Search terms used to find papers on parasite infection and mental illness.

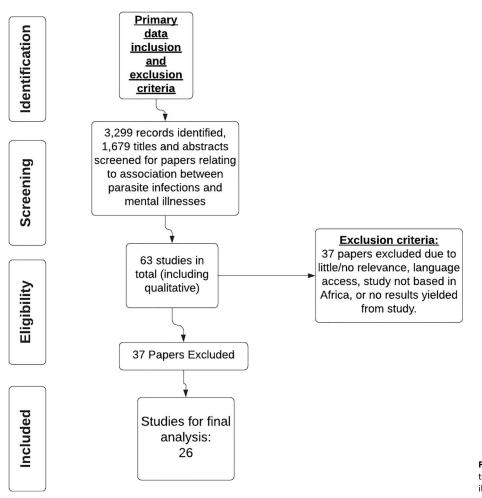


Fig. 2. PRISMA chart for inclusion and exclusion criteria on studies on parasite infection and mental illness.

The International Classification of Diseases 10 of Mental and Behavioural Disorders for researchers (ICD-10) (WHO, 1992) was used to classify the mental illnesses included in this review. Mood affective disorders (MAD) (ICD-10 codes F30-39) including all types of depression (mild, moderate, severe, recurrent and major depressive disorder) and bipolar disorder were included. Neurotic, stress-related disorders (NSRD) (ICD-10 codes F40-48), including anxiety (mild, moderate, severe, general and social), obsessive-compulsive disorder and post-traumatic stress disorder were included. Schizotypal disorders (s.D.) (ICD-10 codes F20-29) including schizophrenia, delusions, hallucinations and psychosis were also included. Unspecified mental illnesses (UMI), including stigmatization, low self-esteem, low quality of life (QoL) and health related QoL (HRQoL) were included, as most papers list such illnesses as afflicting the sample populations. All other types of mental illness were excluded. As the focus of this review was on mental illness, neurological disorders were excluded. Suicidal ideation was included under MAD, but suicide mortality was excluded.

The following protozoa parasite infections were considered: leishmaniasis caused by *Leishmania donovani*, *L. infantum*, or *L. major*, human African trypanosomiasis caused by *Trypanosoma brucei gambiense* and *T. brucei rhodesiense*, malaria caused by *Plasmodium falciparum*, *P. malariae*, *P. vivax*, *P. ovale* or *P. knowlesi*, toxoplasmosis caused by *Toxoplasma gondii*, and Chagas disease caused by *Trypanosoma cruzi*.

The following helminth parasite infection types were considered: helminthiasis caused by Ascaris lumbricoides, Trichuris trichiura, Ancylostoma duodenale or Necator americanus, schistosomiasis caused by Schistosoma mansoni or S. haematobium, lymphatic filariasis caused by Wuchereria bancrofti, Brugia malayi and B. timori, toxocariasis caused by Toxocara, nodding syndrome caused Onchocerca volvulus, dracontiasis caused by Dracunculus medinensis, onchocerciasis caused by Onchocerca volvulus and cysticercosis caused by Taenia solium.

Data extraction

Data was extracted from all papers meeting the inclusion criteria and inputted into an Excel MS table. This process was repeated by the independent reviewers and the final datasheets compared and merged before analysis (see Table 5). The columns were organized as follows: Reference title; Reference number; Country and continent; Year of publication; Study design; Sex; Sample size; Type of parasitic infection; Percentage of participants with parasite infection; ICD-10 mental illness classification code; Percentage of participants with mental illness; Percentage of participants that have both a mental illness and parasitic infection; Number of participants with a parasitic infection and mental illness; Number of participants with a parasite infection but no mental illness; Odds ratio.

The type of parasite infection and mental illness of each study was inputted into the data extraction table. The number and percentage of association of those with both a parasite infection and mental illness were calculated for each study, giving one output detailing the overall prevalence of mental illness and parasite infection in each reviewed study.

Grading of studies (GRADE)

Papers presenting incidence or prevalence of any parasite infection and associated mental illness were evaluated using an adapted GRADE score (Guyatt et al., 2008) (see Table 1) based on the following features: the type of diagnostic tool of parasite infection used, the type of diagnostic tool of mental illness used, sample size, year of study, type of publication (i.e. research paper, review paper or case study), methodology and the presence/ absence of control group. Laboratory, clinical and/or imaging diagnostic tools score the highest as they are the gold standard and most reliable tool with the greatest assurance of validity in the results. Furthermore, studies that were published in the last 5 years score higher than those which were published in the last twenty-plus years, as results can differ with time, through changes to cultural/societal any of attitudes and diagnostic advances. Papers/ studies with a GRADE score of >7 out of a total of 16 were deemed to meet the minimal quality of information presented and were included in the analysis. Papers with a score of <7 were excluded. See Table 2 for the Modified GRADE score table for all studies included in this review.

Data synthesis

A descriptive analysis on the extracted data was performed on IBM SPSS v.24 and GraphPad Prism v.8.0. Descriptive statistics summarized the prevalence of parasite infection and any type of mental illness. Chi-square and Fisher's exact tests were utilized to determine if the frequency of mental illness differed significantly between people co-infected with a parasite and those free of parasitic infection across all papers. Odds ratios for each paper were calculated to ascertain the risk of developing a mental illness when testing positive for a parasite infection.

Non-parametric tests were utilized in the analysis of the data. The Kruskal–Wallis and the Mann–Whitney-U tests were performed to compare the differences in the prevalence of association for mental illness and parasite infection. This was conducted both for all parasites and all mental illnesses combined and then broken down by parasite infection type (protozoan and helminth) and by mental illness.

For papers not suitable for inclusion in statistical data analysis, Textual Narrative Synthesis (TNS) (Barnett-Page and Thomas, 2009) was utilized. TNS results were presented as a table summarizing the study characteristics, study design, methods, the diagnostic tools utilized to assess the presence of both parasite infection and mental illness, the prevalence of parasite infection and mental illness, the prevalence with an association of parasite infection and mental illness, the prevalence of association of parasite infection and no mental illness and the overall perceptions, understanding and expectations of mental illnesses associated with parasite infections and the main findings of the papers. These findings are reported to identify commonalities, themes and differences reported across the papers (Table 4).

Results

Systematic review

A total of 139 full-text papers were selected for a full review of which 63 passed the inclusion and exclusion criteria. Following the secondary inclusion and exclusion process, the 37 excluded papers were omitted due to little or no relevance to the aims of the review, no access to the papers due to language barriers, no results had been yielded from the paper as of yet, because the study was not based in Africa or due to a low-GRADE score (Wise *et al.*, 2012; Goldner-Vukov *et al.*, 2014), leaving 26 papers for final analysis. Figure 2 depicts the review process. The papers that met the inclusion criteria are detailed in Table 4. A full reference list is given in the bibliography.

The total population of persons included in all papers examined in this review was 14 856. The types of the study included were cross-sectional (15), case-control (1), case-series (1), a systematic review (4), qualitative (2), observational/exploratory (1) and pilot studies (2) (see Fig. 3a). The sample sizes ranged from 22 (Idro *et al.*, 2013) to 3927 individuals (Lasebikan and Azegbeobor, 2017) (see Fig. 3c). The mean age was 29.55 (s.D. \pm 16.19). The majority of papers investigated populations with both sexes; but three papers looked at male-only populations (Gyapong *et al.*, 2000; Okoye and Onwuliri, 2007; Dienye *et al.*, 2011) and three papers looked at female-only populations (Nwoke and Nwagbo, 2005; Downs *et al.*, 2011; Chahed *et al.*, 2016).

Comparison of mental illness prevalence

The χ^2 test showed that the prevalence of mental illness among parasite-infected individuals, 58.2%, was significantly higher than those without parasitic infection 41.8%, (χ^2 (1) = 684.1, *P* < 0.001 (one-tailed)). The odds of individuals with a parasite infection subsequently developing a mental illness were found to have a likelihood of 4.11 [95% CI (1.916–4.406)].

Looking at specific mental illness, neurotic stress-related disorder [Median = 44.90%, CI 95% (19.23–65.85), n = 9] was the most prevalent disorder among individuals carrying a parasite infection, followed jointly by mood affective disorder [Median = 44.64%, CI 95% (16.74–70.00), n = 16] and schizotypal disorder [Median = 44.64% (CI 95% 12.44–100), n = 6], then unspecified mental illness [Median = 39.45% (CI 95% 18.60–53.30), n = 18]. Nonetheless, there was no significant association between specific mental illnesses classifications and the presence of parasite infection [H (3) = 0.615, P = 0.96, see Fig. 4].

From the papers that could not be analysed through statistical data analyses, using the TNS, mental illness was found to be highly associated with parasite infection in those afflicted. TNS observed high levels of stigmatization across the synthesized papers, which worked to aggravate the pre-existing mental illnesses and isolate persons afflicted with parasite infections. The key themes and commonalities relating to the stigmatization of parasite infection across the analysed papers were found to be fear of contagion, physical appearance, becoming a burden to family, becoming ostracized or shunned, loss of employment and inability to fulfil particular gender roles due to illness. A clear overlap in consequences related to parasite infections was also seen, in terms of social, economic, health-related and emotional concerns. Furthermore, lower QoL and HRQoL related to socioeconomic and emotional consequences of parasite infection, was often reported across the synthesized papers, as not only perpetuating the development of mental illness in the afflicted, but also increasing the global health burden of parasite infections overall (Table 4).

Comparison of mental illness prevalence of specific parasite infections with specific mental illnesses

There was no significant association observed from the Kruskal– Wallis test between specific parasite infection classes and the presence of any mental illness [H (3) = 3.42, P = 0.33, see Fig. 5a]. Nor was there a significant result yielded from the Kruskal–Wallis test examining specific parasitic infection type and specific mental illness classification [H (7) = 7.62, P = 0.367, see Fig. 5e]. There was insufficient data to compare the protozoa and schizotypal disorder (n = 1) and helminth and schizotypal disorder (n = 4). Conversely, there were no significant differences in the association between specific parasite infections and specific mental illnesses. However, there was a greater prevalence of UMI in individuals with protozoal infections compared to helminth infections (U =

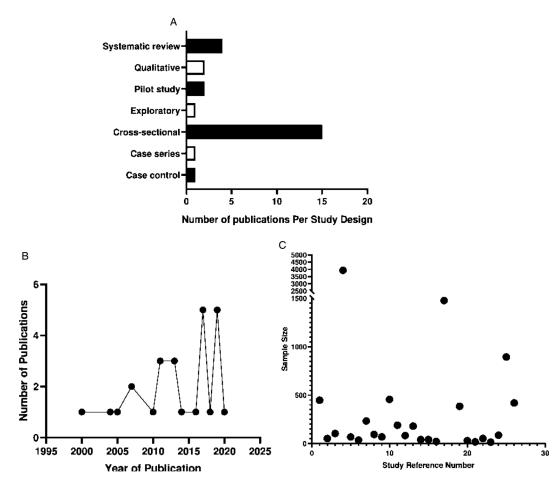


Fig. 3. Descriptive statistics of included studies (A) Number of publications as per study design (B) Number of publications per year (C) Spread of sample sizes of the reviewed papers.

12, P < 0.05, see Fig. 5b), although the small sample size of the protozoa group must be noted.

Discussion

The primary purpose of this meta-analysis was to determine if the prevalence of mental illness was higher in people presenting with a parasite infection. From a systematic literature search, the 26 included studies revealed evidence of associations between parasitic infections and mental illness. Among people with parasitic infection, 58.2% had a mental illness compared to 41.8% of uninfected people with mental illnesses and the risk of an individual developing a mental illness was found to increase 4-fold when presenting with a parasitic infection. Helminth parasite infection types were separated from protozoan infection types as their mode of infection, physiology, niches and pathophysiology are different. These differences can potentially lead to different mechanistic pathways affecting the host's mental health. While protozoans are neurotropic, this is not a common phenomenon in helminths (with the exception of tapeworms causing cysticercosis). There are also secondary effects resulting from these biological differences between protozoa and helminths. For example, it has been previously shown that schistosome infections impact on the host's gut microbiome (Osakunor et al., 2020) and there have been studies relating the gut microbiome structure to mental health via the gut-brain axis (Clapp et al., 2017; Järbrink-Sehgal and Andreasson, 2020).

The present findings are consistent with research showing direct and indirect associations between parasitic infection and mental illness. For example, *T. gondii* has been shown to play a role in several psychiatric disorders such as schizophrenia, bipolar disorder and MAD (Webster *et al.*, 2006; Arling *et al.*, 2009; de Barros *et al.*, 2017).

Mechanistic pathways include the involvement of the host's immune response to the parasitic infections, particularly inflammatory responses in the potential development of psychiatric illnesses (Miller and Cohen, 2001; Raison et al., 2006; Capuron, and Miller, 2004; Borsini et al., 2015; Maizels and McSorley, 2016; Miller and Raison, 2016). Peripheral inflammation can affect the CNS via three mechanisms (Miller and Raison, 2016). Firstly, the humoral pathway where cytokines in the blood pass through permeable regions such as the circumventricular of the blood-brain barrier. Secondly, direct activation of the vagus nerve activates ascending catecholamine pathways in the brain, resulting in central cytokine signalling. A third pathway involving the production and trafficking of neurotoxic metabolites of the tryptophan cascade, activated in both the brain and the liver has been identified from post-mortem studies (Dantzer et al., 2008; Torres-Platas et al., 2014). Such alterations to the immune system caused by parasitic infection and the loss of key immune cells such as T lymphocytes have been documented as having a negative impact on emotional well-being and cognition (Pariante, 2016).

Host genetics plays an important role in susceptibility to both parasitic infection (Alcaïs *et al.*, 2009) and in the prediction and regulation of depression (Bull *et al.*, 2009). Parasite infections are well-known to cause increased immune activation, in which certain gene variants are associated with an increased risk of psychopathology; with immune genes being observed to have greater effects on behavioural outcomes than the so-called 'psychiatry genes' (Bufalino *et al.*, 2013). This makes it difficult to determine

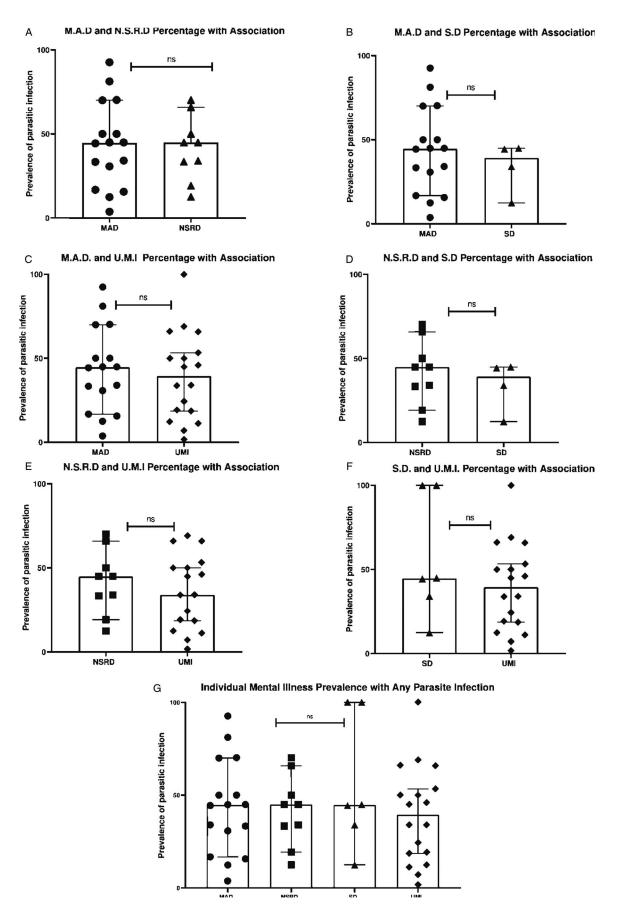
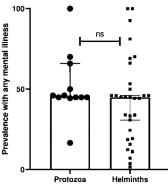
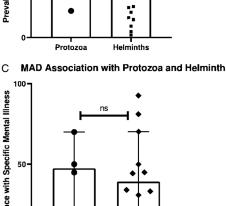
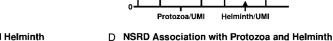


Fig. 4. Comparison of association between mental illness prevalence and parasite infection. (A) Mood affective disorders vs neurotic stress-related disorders (B) Mood affective disorders vs schizotypal disorders (C) Mood affective disorders vs unspecified mental illnesses (D) Neurotic stress-related disorders vs unspecified mental illnesses (E) schizotypal disorders vs unspecified mental illnesses (G) Specific mental illness prevalence of association with any parasite infection. Error bars represent 95% Confidence Intervals. Each data point represents the prevalence of parasitic infection in that mental illness group. Significance levels as displayed on graphs are abbreviated; abbreviations are as follows: 'ns' for not significant; for *P* levels (**P* < 0.05).





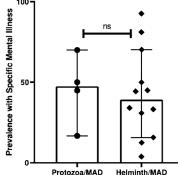


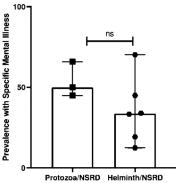


Prevalence with Specific Mental Illness

50

в





UMI Association with Protozoa and Helminth

E Specific Parasite Infection Association with Specific Mental Illness

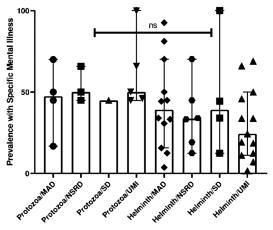


Fig. 5. Comparison of association between specific parasite infection and mental illness. (A) Comparison of association specific parasite infection classification and any mental illness. (B) Protozoa and unspecified mental illness vs Helminth and unspecified mental illness. (C) Protozoa and mood affective disorders vs Helminth and mood affective disorders. (D) Protozoa and neurotic stress-related disorder vs Helminth and neurotic stress-related disorder. (E) Comparison of association between specific parasite infection class and specific mental illness classifications. Error bars represent 95% Confidence Intervals. Each data point represents the prevalence of the specific parasitic infection and mental illness. Significance levels as displayed on graphs are abbreviated; abbreviations are as follows: 'ns' for not significant; for P levels (*P < 0.05).

the specific links between parasitic infection and mental illness for therapeutic intervention. As such, there is a need for more mechanistic studies in wider populations. It has been hypothesized and to an extent tested, that by treating disorders of the immune system, it is also possible to treat comorbid psychiatric disorders (Capuron and Miller, 2004; Harrison et al., 2009; Pariante, 2016; Baumeister et al., 2016b). Adding anti-inflammatory medications alongside anti-depressants or anti-psychotics in patients with a psychiatric disorder, increases the efficacy of these medications (Fond et al., 2014; Na et al., 2014).

Regardless of the paucity of mechanistic studies, our review did highlight the public health and individual health impact of the co-morbidity between parasitic infection and mental illness. The social and health consequences of stigma related to parasite infections were strongly evidenced throughout the reviewed papers as contributing factors to the development of psychological disorders, primarily anxiety and depression. The studies reviewed and analysed in this meta-analysis indicated various factors that affect and predispose to both parasitic infections and mental health disorders. While increased immune activation and risk of developing a psychiatric disorder can be caused by genetic predispositions; environmental influences such as exposure to trauma, social inequities, stigmatization, urbanicity, deprivation and poor nutrition also play a key role in the

 Table 1. Scoring system for modified GRADE criteria

Diagnostic of parasitic infection	Score
Laboratory + clinical + imaging	2
Culture, smear, histology, interviews, presence of scarring from PI	1
Clinical suspicion only/self-report	0
Diagnostic of Mental Illness	Score
Clinical diagnosis	2
Ascertained by interview and/or FGD	1
Self-report/suspicion of	0
Patient sample size	Score
≥30	2
≥20	1
<20	0
Year of study	Score
<5 years	3
5–10 years	2
10-20 years	1
>20 years	0
Presence/Absence of Control Group	Score
Equal and matched controls	3
Presence of any controls (not equal/matched)	2
No established control group (e.g., in group of participants there are those who test positive for MI/PI and those who test negative)	1
No controls	0
Methodology (well designed)	Score
Well-designed	2
Adequately designed (passable but flawed)	1
Poorly designed	0
Type of publication	Score
Research paper	2
Review paper (SR/meta-analyses)	1
Case study/report	0
Possible total score	16

development of psychopathologies, all of which tend to be highly prevalent in parasite endemic nations (Pariante, 2016). Exposure to trauma early in life is one of the most prolific causes of developing a psychiatric disorder, and it has been evidenced that early life trauma activates the immune system in young adults, even in the absence of psychopathology (Danese et al., 2007). Individuals with increased immune activation and exposure to personal maltreatment, socioeconomic disadvantage, isolation and other forms of chronic stress have an increased likelihood of developing a psychiatric disorder in the future (Miller et al., 2008; Danese et al., 2009; Miller et al., 2009; Baumeister et al., 2016a, 2016b). Results from this review and that of empirical work suggest that there is a causational relationship between genetics/social factors and mental illnesses through immune-related mechanisms; that the relationship between inflammation caused by infection and mental illnesses is a blend of biological and environmental factors.

Across all studies included in this review, the stigma and general lack of understanding and acceptance of parasite infections was highly prevalent and reported across nearly all of the papers reviewed. The stigmatization of afflicted persons was seen to be a direct contributor of the development of psychological disorders, namely anxiety and depression (Hofstraat and van Brakel, 2016). Perhaps unsurprisingly, studies looking at parasite infections with highly visible characteristics, such as leishmaniosis scarring, leprosy, lymphatic filariasis and onchocerciasis, reported extremely high levels of stigma among their populations, with the reported effects of stigma being severe to the sufferer's mental wellbeing, with fears of social and familial rejection and socioeconomic strain exacerbating the toll of mental illness (Mbanefo et al., 2010; Martindale et al., 2014; Bennis et al., 2017; Obindo et al., 2017; Bailey et al., 2019; Eneanya et al., 2019; Pires et al., 2019; van't Noordende et al., 2020).

There were also some gender differences in the reporting of stigma across the reviewed papers. The majority of the studies included both genders, but those that examined men or women only yielded interesting results with regards to the differences and similarities faced by either gender when afflicted with a parasitic infection. Both men and women affected by parasite infection, were found to be less likely to marry or had higher rates of divorce. Mental illness, particularly depression, was found to be particularly prevalent across both men and women, often reported as a result of the severe stigmatization afflicted men and women experienced due to the physical manifestations of the parasite infection (e.g., hydrocele in men, and leishmaniasis in women). However, differences were also observed between men and women, with women reporting to experience higher levels of rejection and avoidance of stress and were less likely than men to promptly seek treatment (Chahed et al., 2016; Al-Kamel, 2017).

The papers focusing on male-only populations were focused on the psychological and social effects of hydrocele (Gyapong *et al.*, 2000; Okoye and Onwuliri, 2007; Dienye *et al.*, 2011) which revealed similar results, in that stigmatization of men with certain parasite infections was often debilitating and resulted in the development of depression. Furthermore, such men were less likely to wed and those already with a spouse were often divorced shortly thereafter. Overall, rates of depression were much more prevalent in men with conditions such as hydrocele and onchocerciasis compared to non-afflicted persons, with shame, low self-esteem, embarrassment and isolation as a result of their condition, being frequently reported. Such fears combined with perceived and actuated consequences of parasitic infection, are not only stigmatizing but are also conducive to developing a mental illness.

Similarly, studies examining the psychological and social effects of parasite infections on women only, reported similar effects (Downs et al., 2011; Chahed et al., 2016). The scarring often caused by leishmaniasis has a particularly derogatory effect on young girls and women, who similarly to men, if they are unwed are much less likely to ever marry due to stigma (Yanik et al., 2004; Pires et al., 2019), rejection and shunning from their community. The stigma experienced due to the dermatological aspects of leishmaniasis can hinder health-seeking behaviours in the afflicted, further exacerbating public health consequences (Al-Kamel, 2017). Rates of depression tended to be very high in women afflicted by both leishmaniasis, as well as female urogenital schistosomiasis, with depression and any other psychological disorders experienced, often being accredited to the stigma anticipated and experienced by such women (Grifferty et al., 2021). However, the psychological effects of leishmaniasis were reported to reduce as women got older, with the greatest psychosocial burden seen to be on younger women

Table 2. Modified GRADE score for the papers in SR

Study	Diagnostic accuracy (PI)	Diagnostic accuracy (MI)	Patient sample size	Year of study	Type of publication	Methodology	Presence/ absence of control group	Overall score	Ref no.
Bennis	1	1	2	3	2	1	1	11	1
Dienye	2	2	2	1	2	2	3	14	2
Eneanya	2	1	2	3	2	2	3	15	3
Lasebikan	1	2	2	2	2	2	2	13	4
Martindale	1	1	2	2	2	1	0	9	5
Musuva	2	2	2	3	2	2	3	16	6
Nyundo	2	2	2	3	2	1	1	13	7
Obindo	2	2	2	3	2	1	0	12	8
Abdulmalik	2	1	2	3	2	1	0	11	9
Downs	2	2	2	1	2	2	1	12	10
Richard	2	2	2	1	2	2	0	11	11
Semrau	2	2	2	3	2	2	1	14	12
Akogun	1	1	2	1	2	1	1	9	13
Chahed	2	2	2	2	2	1	0	11	14
Gyapong	2	1	2	0	2	1	0	8	15
Idro	2	1	1	2	0	2	0	8	16
Okoye	2	1	2	1	2	2	1	11	17
Terer	2	0	2	2	2	1	3	12	18
Wagbatsoma	0	0	2	1	2	2	1	8	19
Bailey	2	2	1	3	1	1	2	12	20
Dare	2	2	1	3	1	2	2	13	21
Hofstraat	2	2	2	2	1	2	2	13	22
Pires	2	2	1	3	1	2	2	13	23
Goldner-Vukov	2	2	0	2	0	1	0	7	24
Wise	2	2	0	2	0	1	0	7	25
Vant Noordende	2	1	2	3	2	1	1	12	26
Srivastava	2	2	2	2	2	2	2	14	27
Mbanefo	2	1	2	1	2	1	1	10	28
Person	2	1	2	1	2	1	0	9	29
Nwoke	2	1	2	1	2	1	0	9	30

Table 3. Data table for chi-square and Fisher's exact test

	Number with mental illness	Number without mental illness	Row total
Number with parasitic infection	4478	3217	7695
Number without parasitic infection	1812	5349	7161
Column total	6290	8566	14 856

reporting to experience stigma more frequently than older women (Chahed *et al.*, 2016; Bennis *et al.*, 2017). Furthermore, the more educated an individual is on their disease, the greater their cognitive (perception of consequences) and emotional (emotional representation) sensitivity is (Pires *et al.*, 2019), thus reducing the effects of stigma on depression and anxiety for afflicted women due to improved education and understanding.

Limitations

The studies included in the analysis were heterogeneous in terms of study design, parasite types and mental illness and the sample size meant these factors and potential confounders could not be allowed for in the analyses. Similarly small sample sizes for some of the mental illnesses and parasites reduced the statistical https://doi.org/10.1017/S0031182022000166 Published online by Cambridge University Press

Reference	Continent	Study characteristics	Diagnostic tools used to identify parasite infection	Diagnostic tools used to identify mental illness	Prevalence of mental illness	Prevalence of association between mental illness and parasite infection	Prevalence of parasite infection	Perceptions, understanding and expectations of mental illness
Bailey <i>et al.</i> (2019)	Africa, Asia, South America	A systematic review of 29 studies examining the psychosocial impact of active (aCL) and inactive cutaneous leishmaniasis (iCL). Major depressive disorder (MDD) associated with chronic NTDs has been identified as a significant and overlooked contributor of overall disease burden. Upon the inclusion of co-morbid MDD alone in both aCL and iCL, the disability adjusted life years (DALY) burden was 7 times higher than previously estimated. Modified DALY Model was used to calculate the burden of co-morbid conditions; where the prevalence of aCL and iCL was multiplied with co-morbid MDD by the disability weight for MDD at 3 levels (mild, moderate, severe).	The diagnostic tools vary with each of the papers included; however, the tools used across the papers were laboratory and clinical diagnosis, histology, interviews and self-report	The diagnostic tools vary with each of the papers included; however the tools used across the papers were clinical diagnosis, self-report and interviews.	70% prevalence across all papers	Across all papers approximately 70% of individuals report high co-morbidity with CL and psychosocial issues	CL was prevalent in all papers reviewed	In countries where CL is more stigmatized, MDD and depression has a higher association in CL patients. CL and co-morbid MDD has substantial weight in the global health burden. iCL also has a significant impact on Quality of Life (QoL) and has high co-morbidity with MDD; increasing the global health burden of CL overall.
Daré <i>et al.</i> (2019)	Africa, Asia, South America	18 papers included in this systematic review and meta-analyses: including 16 analytical studies and 2 prevalence studies. 1:1 female to male ratio with mean age of 43.9 years. High prevalence of mental illness amongst parasite afflicted individuals, with some causational associations made between parasite infections and specific mental illnesses.	The diagnostic tools vary with each of the papers included; however, the tools used across the papers were laboratory and clinical diagnosis, histology, interviews and self-report	The diagnostic tools vary with each of the papers included; however the tools used across the papers were clinical diagnosis, self-report and interviews.	All included studies reported mental illness. The percentage varies between 40-60% prevalence of mental illness.	All studies reported an association between mental illness and parasite infection. The meta-analysis yielded an odds ratio of 2.1 with 95% CI (1.7-3.4). The review conservatively estimated that approximately 50% of individuals with a parasite infection also had a mental illness. There was an especially high prevalence of schizophrenia and bipolar disorder and patients presenting with toxoplasmosis, with strong causational links implied through the meta-analyses.	Parasite infections prevalent in all 18 papers reviewed.	The general perception of mental illness was highly stigmatizing; with individuals with parasite infections often being shunned and isolated, with a lower QoL and HRQoL reported.

Hofstraat and van Brakel (2016)	Africa, Asia, North/ South America, Europe	A systematic review of 52 papers on a multitude of NTDs, primarily parasites, but other non-parasitic diseases were included also. Relationship between individuals with NTDs and the levels of stigma they experience was examined. The results found that similarities predominated in the stigma related to NTDs and only minimal differences between stigma reasons and measures were found.	Diagnostic tools vary with each paper, however the tools utilized across the paper were interviews, signs of scarring, smear tests and laboratory/clinical tests	Diagnostic tools vary with each paper, however the tools utilized across the papers are clinical diagnosis, interviews, focus group discussion (FGD) and self-reporting measures	75.75% of the 63% (25/33 papers on parasite infection) of parasite papers report psychological consequences	25 out of the 33 papers on parasite infection report a notable co-morbidity between parasite infection and mental illness	63% (33/52 papers) of the papers included were on parasite infections	This review found evidence for stigma attached to NTDs (including parasite infections). For NTDs with physical manifestations (e.g. scars, ulcers etc.), stigmatization was greatly anticipated, as opposed to NTDs with less physically obvious manifestations. However, despite the expectations of stigma being high, it was also indicated in several studies, that there was a strong community support and acceptance for the affected persons.
Pires <i>et al.</i> (2019)	Africa, Asia, South America	Systematic review of 14 studies on the impact of leishmaniasis on mental health and psychosocial wellbeing. Cross-sectional cohort, case-control, qualitative papers and other systematic reviews were examined. Narrative synthesis was carried out as data was too heterogeneous for meta-analysis. Results found evidence that leishmaniasis has a significant impact on the mental health and QoL of sufferers and their families.	Clinical diagnosis, histology and interviews used to ascertain leishmaniasis diagnosis	Clinical diagnosis, interviews and self-reporting used	All included studies reported a prevalence of mental illness and lower QoL consequences	All 14 studies reported an association between leishmaniasis and mental illness and psychosocial consequences	All included studies reported leishmaniasis	Scarring from leishmaniasis was found to have an association with social and family rejection, with high prevalence of stigma reported across all papers. Decreased QoL, isolation and shunning were also widely reported, with this often and consequentially leading onto afflicted persons developing a mental illness. Scarring from leishmaniasis was also associated with a decreased chance of ever marrying, which was especially prevalent in girls and women. Leishmaniasis was also associated with a negative impact on sufferers' social and economic livelihoods.

Table 5. Final Data Extraction Table by ALS

Reference title	Country	Year of publication	Study design	Sex	Sample size	Type of parasite infection	Prevalence of P.I. (%)	Mental illness Classification	Prevalence of MI (%)	Percentage with association	Number with association (no. of people with PI &MI)	Prevalence of PI but no MI	Odds Ratio (95% Cl)
Bennis <i>et al</i> . (2017)	Morocco	2017	1	3	448	1	20%	F30-39	86	16.74	75	14	0.88 (0.13-0.20)
Dienye <i>et al</i> . (2011)	Nigeria	2011	2	1	52	8	50%	F30-39	61.54	30.76	16	10	8.99 (0.47-0.74)
Eneanya <i>et al.</i> (2019)	Nigeria	2019	1	3	104	8	50%	F40-48; UMI	40	19.23	20	32	2.33 (0.12-0.28)
Lasebikan and Azegbeobor, (2017)	Nigeria	2017	8	3	3927	7,113	75%	F30-39; F20-29	64.17	44.38	1743	732	1.57 (0.42–0.45)
Martindale <i>et al</i> . (2014)	Malawi	2014	1	3	69	8	100%	F30-39; F40-48	45	44.93	31	38	0.82 (0.32–0.57)
Musuva <i>et al</i> . (2017)	Kenya	2017	8	3	36	7	50%	F30-39; F40-48	65	33.33	12	6	4 (0.18–0.50)
Nyundo <i>et al.</i> (2017)	Tanzania	2017	1	3	233	6	12.45%	F30-39; F40-49; F20-29; UMI	100	12.44	29	0	0.14 (0.08-0.17)
Obindo <i>et al.</i> (2017)	Nigeria	2017	1	3	94	8	100%	F30-39	93.29	92.55	87	7	0.20 (0.85–0.96)
Abdulmalik <i>et al.</i> (2018)	Nigeria	2018	6	3	69	8	100%	F30-39	81	81.16	56	13	4.31 (0.69–0.89)
Downs <i>et al.</i> (2011)	Tanzania	2011	1	2	457	9	5%	F30-39	77	3.72	17	6	0.85 (0.72–0.80)
Richard <i>et al</i> . (2007)	Тодо	2007	1	3	188	8	100%	F30-39; F40-48	70	70.21	132	56	2.36 (0.62–0.76)
Semrau <i>et al.</i> (2019)	Cameroon	2013	1	3	83	8	37%	F40-39	41.93	15.66	31	18	1.26 (0.26-0.48)
Akogun <i>et al.</i> (2011)	Nigeria	2011	6	3	182	8	100%	UMI	53.80	53.3	97	84	1.67 (0.45–0.60)
Chahed <i>et al.</i> (2016)	Tunisia	2019	7	2	41	1	100%	F40-48; UMI	73	65.85	27	14	1.93 (0.54)
Gyapong <i>et al.</i> (2000)	Ghana	2000	1,6	1	41	8	100%	UMI	50	24.39	10	10	0.05 (0.12-0.40)
Idro et al. (2013)	Uganda	2013	3	3	22	10	100%	F30-39; UMI	50	50	11	11	1 (0.28-0.71)
Okoye and Onwuliri (2007)	Nigeria	2007	1	1	1479	12	62.80%	UMI	54.00	33.87	501	427	1.17 (0.60-0.65)
Terer <i>et al</i> . (2013)	Kenya	2013	1	3	1580	7	42.20%	UMI	4	1.71	27	639	4 (0.01–0.02)

Wagbatsoma and Okojie (2004)	Nigeria	2004	1	3	385	12	3.37%	UMI	33	11.17	127	88	0.49 (0.28–0.37)
Bailey <i>et al</i> . (2019)	Eastern Mediterranean & the Americas	2019	5	3	29 studies	1	100%	F30-39	70	70	70%	30%	N/A
Daré <i>et al</i> . (2019)	Africa, Asia, America	2019	5	3	18 studies	3,13,4,2,5,1	100%	F30-39; F40-48; F20-29; UMI	44.90	44.9	18	1776	2.1 (1.7–3.4)
Hofstraat and van Brakel (2016)	Africa, Asia, North America, South America, Europe	2016	5	3	52 studies	8,12,7,1,5,6	63%	UMI	46	46	25	8	N/A
Pires <i>et al</i> . (2019)	Africa, Asia, South America, Middle East	2019	5	3	14 studies	1	100%	F30-39; F40-498; UMI	50	50	7	7	N/A
Vant Noordende <i>et al</i> . (2013)	Ethiopa	2020	1		86	8	29%	UMI	18.60	18.6	16	9	1.91 (0.10-0.27)
Mbanefo <i>et al.</i> (2010)	Nigeria	2010	1		894	12	20.80%	UMI	34.30	7.16	64	122	0.52 (0.69–0.82)
Nwoke and Nwagbo (2005)	Nigeria	2005	1	2	420	12	100.00%	UMI	69.00	69	290	130	2.23 (0.64–0.73)

 ØErber (2018) Little/no relevance to the research question and aims (23): ØWatts (1989) ØStillwaggon (2018) ØMusisi (2013) ØTchounkeu (2012) ØStocks (2015) ØO'Neill (2019) ØHotterbeekx (2019) ØHotterbeekx (2019) ØBrut (1999) [qualitative paper] ØWinkler (1994) [qualitative paper] ØSan Juano Orta (2009) ØLelo (1994) ØHotez (2014) ØKim (2014) ØOvuga (1995) ØTapsoba (2019) ØPollach (2014) ØMackenzie (2009) [qualitative paper] ØBast (2015) [qualitative paper] ØBast (2015) [qualitative paper] ØMas Coma (2014) [qualitative paper] ØFicado (2019) [qualitative paper] ØKelly Hope (2017) Language barrier (1): ØKirschbaum (1931) [qualitative paper] ØHart (2004)San Juano Orta 	•No results yielded from the study as of yet (1):
aims (23): ØWatts (1989) ØStillwaggon (2018) ØMusisi (2013) ØTchounkeu (2012) ØStocks (2015) ØO'Neill (2019) ØHotterbeekx (2019) ØHotterbeekx (2019) ØBrut (1999) [qualitative paper] ØWinkler (1994) [qualitative paper] ØSan Juano Orta (2009) ØLelo (1994) ØHotez (2014) ØHotez (2014) ØKim (2014) ØOvuga (1995) ØTapsoba (2019) ØPollach (2014) ØMackenzie (2009) [qualitative paper] ØBast (2015) [qualitative paper] ØBast (2017) [qualitative paper] ØMas Coma (2014) [qualitative paper] ØKelly Hope (2017) •Language barrier (1): ØKirschbaum (1931) [qualitative paper]	ØErber (2018)
ØWatts (1989) ØStillwaggon (2018) ØMusisi (2013) ØTchounkeu (2012) ØStocks (2015) ØO'Neill (2019) ØHotterbeekx (2019) ØBrut (1999) [qualitative paper] ØWinkler (1994) [qualitative paper] ØWinkler (1994) [qualitative paper] ØSan Juano Orta (2009) ØLelo (1994) ØHotez (2014) ØKim (2014) ØOvuga (1995) ØTapsoba (2019) ØPollach (2014) ØMackenzie (2009) [qualitative paper] ØBast (2015) [qualitative paper] ØDzikoweil (2017) [qualitative paper] ØMas Coma (2014) [qualitative paper] ØFicado (2019) [qualitative paper] ØKelly Hope (2017) •Language barrier (1): ØKirschbaum (1931) [qualitative paper]	·Little/no relevance to the research question and
 ØStillwagon (2018) ØMusisi (2013) ØTchounkeu (2012) ØStocks (2015) ØO'Neill (2019) ØHotterbeekx (2019) ØBrut (1999) [qualitative paper] ØWinkler (1994) [qualitative paper] ØSan Juano Orta (2009) ØLelo (1994) ØHotez (2014) ØKim (2014) ØOvuga (1995) ØTapsoba (2019) ØPollach (2014) ØMackenzie (2009) [qualitative paper] ØBast (2015) [qualitative paper] ØDzikoweil (2017) [qualitative paper] ØFicado (2019) [qualitative paper] ØKelly Hope (2017) Language barrier (1): ØKirschbaum (1931) [qualitative paper] 	
ØMusisi (2013) ØTchounkeu (2012) ØStocks (2015) ØO'Neill (2019) ØHotterbeekx (2019) ØBrut (1999) [qualitative paper] ØWinkler (1994) [qualitative paper] ØSan Juano Orta (2009) ØLelo (1994) ØHotez (2014) ØKim (2014) ØOvuga (1995) ØTapsoba (2019) ØPollach (2014) ØMackenzie (2009) [qualitative paper] ØBast (2015) [qualitative paper] ØDzikoweil (2017) [qualitative paper] ØMas Coma (2014) [qualitative paper] ØFicado (2019) [qualitative paper] ØKelly Hope (2017) •Language barrier (1): ØKirschbaum (1931) [qualitative paper]	
 ØTchounkeu (2012) ØStocks (2015) ØO'Neill (2019) ØHotterbeekx (2019) ØNau (2018) ØBrut (1999) [qualitative paper] ØWinkler (1994) [qualitative paper] ØSan Juano Orta (2009) ØLelo (1994) ØHotez (2014) ØHotez (2014) ØOvuga (1995) ØTapsoba (2019) ØPollach (2014) ØMackenzie (2009) [qualitative paper] ØBast (2015) [qualitative paper] ØDzikoweil (2017) [qualitative paper] ØFicado (2019) [qualitative paper] ØKelly Hope (2017) Language barrier (1): ØKirschbaum (1931) [qualitative paper] 	
ØStocks (2015) ØO'Neill (2019) ØHotterbeekx (2019) ØNau (2018) ØBrut (1999) [qualitative paper] ØWinkler (1994) [qualitative paper] ØSan Juano Orta (2009) ØLelo (1994) ØHotez (2014) ØKim (2014) ØOvuga (1995) ØTapsoba (2019) ØPollach (2014) ØMackenzie (2009) [qualitative paper] ØBast (2015) [qualitative paper] ØDzikoweil (2017) [qualitative paper] ØMas Coma (2014) [qualitative paper] ØFicado (2019) [qualitative paper] ØKelly Hope (2017) •Language barrier (1): ØKirschbaum (1931) [qualitative paper]	
 ØO'Neill (2019) ØHotterbeekx (2019) ØNau (2018) ØBrut (1999) [qualitative paper] ØWinkler (1994) [qualitative paper] ØSan Juano Orta (2009) ØLelo (1994) ØHotez (2014) ØHotez (2014) ØOvuga (1995) ØTapsoba (2019) ØPollach (2014) ØMackenzie (2009) [qualitative paper] ØBast (2015) [qualitative paper] ØBast (2017) [qualitative paper] ØMas Coma (2014) [qualitative paper] ØKelly Hope (2017) Language barrier (1): ØKirschbaum (1931) [qualitative paper] 	
 ØHotterbeekx (2019) ØNau (2018) ØBrut (1999) [qualitative paper] ØWinkler (1994) [qualitative paper] ØSan Juano Orta (2009) ØLelo (1994) ØHotez (2014) ØKim (2014) ØOvuga (1995) ØTapsoba (2019) ØPollach (2014) ØMackenzie (2009) [qualitative paper] ØBast (2015) [qualitative paper] ØDzikoweil (2017) [qualitative paper] ØFicado (2019) [qualitative paper] ØKelly Hope (2017) Language barrier (1): ØKirschbaum (1931) [qualitative paper] 	
ØNau (2018) ØBrut (1999) [qualitative paper] ØWinkler (1994) [qualitative paper] ØSan Juano Orta (2009) ØLelo (1994) ØHotez (2014) ØKim (2014) ØOvuga (1995) ØTapsoba (2019) ØPollach (2014) ØMackenzie (2009) [qualitative paper] ØBast (2015) [qualitative paper] ØDzikoweil (2017) [qualitative paper] ØMas Coma (2014) [qualitative paper] ØFicado (2019) [qualitative paper] ØKelly Hope (2017) •Language barrier (1): ØKirschbaum (1931) [qualitative paper]	
 ØBrut (1999) [qualitative paper] ØWinkler (1994) [qualitative paper] ØSan Juano Orta (2009) ØLelo (1994) ØHotez (2014) ØKim (2014) ØOvuga (1995) ØTapsoba (2019) ØPollach (2014) ØMackenzie (2009) [qualitative paper] ØBast (2015) [qualitative paper] ØDzikoweil (2017) [qualitative paper] ØMas Coma (2014) [qualitative paper] ØFicado (2019) [qualitative paper] ØKelly Hope (2017) Language barrier (1): ØKirschbaum (1931) [qualitative paper] 	
 ØWinkler (1994) [qualitative paper] ØSan Juano Orta (2009) ØLelo (1994) ØHotez (2014) ØKim (2014) ØOvuga (1995) ØTapsoba (2019) ØPollach (2014) ØMackenzie (2009) [qualitative paper] ØBast (2015) [qualitative paper] ØDzikoweil (2017) [qualitative paper] ØMas Coma (2014) [qualitative paper] ØFicado (2019) [qualitative paper] ØKelly Hope (2017) Language barrier (1): ØKirschbaum (1931) [qualitative paper] 	
 ØSan Juano Orta (2009) ØLelo (1994) ØHotez (2014) ØKim (2014) ØOvuga (1995) ØTapsoba (2019) ØPollach (2014) ØMackenzie (2009) [qualitative paper] ØBast (2015) [qualitative paper] ØDzikoweil (2017) [qualitative paper] ØMas Coma (2014) [qualitative paper] ØPicado (2019) [qualitative paper] ØKelly Hope (2017) Language barrier (1): ØKirschbaum (1931) [qualitative paper] 	
ØLelo (1994) ØHotez (2014) ØKim (2014) ØOvuga (1995) ØTapsoba (2019) ØPollach (2014) ØMackenzie (2009) [qualitative paper] ØBast (2015) [qualitative paper] ØDzikoweil (2017) [qualitative paper] ØMas Coma (2014) [qualitative paper] ØPicado (2019) [qualitative paper] ØKelly Hope (2017) •Language barrier (1): ØKirschbaum (1931) [qualitative paper]	
ØHotez (2014) ØKim (2014) ØOvuga (1995) ØTapsoba (2019) ØPollach (2014) ØMackenzie (2009) [qualitative paper] ØBast (2015) [qualitative paper] ØDzikoweil (2017) [qualitative paper] ØMas Coma (2014) [qualitative paper] ØPicado (2019) [qualitative paper] ØKelly Hope (2017) •Language barrier (1): ØKirschbaum (1931) [qualitative paper]	
ØKim (2014) ØOvuga (1995) ØTapsoba (2019) ØPollach (2014) ØMackenzie (2009) [qualitative paper] ØBast (2015) [qualitative paper] ØDzikoweil (2017) [qualitative paper] ØMas Coma (2014) [qualitative paper] ØPicado (2019) [qualitative paper] ØKelly Hope (2017) •Language barrier (1): ØKirschbaum (1931) [qualitative paper]	
ØOvuga (1995) ØTapsoba (2019) ØPollach (2014) ØMackenzie (2009) [qualitative paper] ØBast (2015) [qualitative paper] ØDzikoweil (2017) [qualitative paper] ØMas Coma (2014) [qualitative paper] ØPicado (2019) [qualitative paper] ØKelly Hope (2017) •Language barrier (1): ØKirschbaum (1931) [qualitative paper]	
ØTapsoba (2019) ØPollach (2014) ØMackenzie (2009) [qualitative paper] ØBast (2015) [qualitative paper] ØDzikoweil (2017) [qualitative paper] ØMas Coma (2014) [qualitative paper] ØPicado (2019) [qualitative paper] ØKelly Hope (2017) •Language barrier (1): ØKirschbaum (1931) [qualitative paper]	
ØPollach (2014) ØMackenzie (2009) [qualitative paper] ØBast (2015) [qualitative paper] ØDzikoweil (2017) [qualitative paper] ØMas Coma (2014) [qualitative paper] ØPicado (2019) [qualitative paper] ØKelly Hope (2017) •Language barrier (1): ØKirschbaum (1931) [qualitative paper]	
 ØMackenzie (2009) [qualitative paper] ØBast (2015) [qualitative paper] ØDzikoweil (2017) [qualitative paper] ØMas Coma (2014) [qualitative paper] ØPicado (2019) [qualitative paper] ØKelly Hope (2017) Language barrier (1): ØKirschbaum (1931) [qualitative paper] 	
ØBast (2015) [qualitative paper] ØDzikoweil (2017) [qualitative paper] ØMas Coma (2014) [qualitative paper] ØPicado (2019) [qualitative paper] ØKelly Hope (2017) •Language barrier (1): ØKirschbaum (1931) [qualitative paper]	
ØDzikoweil (2017) [qualitative paper] ØMas Coma (2014) [qualitative paper] ØPicado (2019) [qualitative paper] ØKelly Hope (2017) •Language barrier (1): ØKirschbaum (1931) [qualitative paper]	
ØMas Coma (2014) [qualitative paper] ØPicado (2019) [qualitative paper] ØKelly Hope (2017) • Language barrier (1): ØKirschbaum (1931) [qualitative paper]	
ØPicado (2019) [qualitative paper] ØKelly Hope (2017) • Language barrier (1): ØKirschbaum (1931) [qualitative paper]	
ØKelly Hope (2017) • Language barrier (1): ØKirschbaum (1931) [qualitative paper]	
Language barrier (1): ØKirschbaum (1931) [qualitative paper]	
ØKirschbaum (1931) [qualitative paper]	
ØHart (2004)San Juano Orta	
	ØHart (2004)San Juano Orta

Fig. 6. Studies excluded from the final analysis based on secondary exclusion criteria.

power to detect any significant differences. As many studies as possible were included through TNS.

Conclusions/future directions

The results from this review suggest that there is a significantly increased risk of developing a mental illness when testing positive for a parasitic infection, however little evidence was found to imply that specific parasitic infections have a greater likelihood of leading to the development of specific mental illnesses. Taking together the results of this review and that of empirical work, it can be inferred that there is a potentially causational relationship between parasite infection and mental illness, through a blend of biological and environmental factors borne of an interplay between genetic, immunological, environmental and social influences. Whilst inflammation poses as a potential contributor and offers a prospective explanation for the development of mental illness, mental illnesses are complex conditions which ultimately do not have one single cause, aetiology or treatment. Questions remain to be answered in future investigations, and further research is required to ascertain the exact nature of the association between parasitic infection and mental illness with greater clarification on the proportion of mental illnesses that can be attributed to inflammation caused by parasite infection. The study highlights the public health importance of addressing both health challenges simultaneously for improved human health.

Data

The GRADE classification system and the PRISMA checklist and flow diagrams were used to improve the reporting of this systematic review to ensure validity in data extraction and analyses. The International Classifications of Diseases 10 of Mental and Behavioural Disorders for researchers was used to classify the mental disorders included in this review.

See Table 1 for the GRADE scoring system, Table 2 for the reviewed papers GRADE scores, Table 3 for the data table used for the Chi-Square test and PAF, Table 4 for the TNS results and Table 5 for the final data extraction table. See Fig. 6 for the PRISMA chart and for the studies excluded from the final analysis based on secondary exclusion criteria.

Acknowledgements. We thank the Parasite Immunoepidemiology Group at the University of Edinburgh and their feedback on early drafts of the manuscript.

Author contribution. ALS- conducted the literature review, data extraction, data analysis and prepared the first draft of the manuscript. JK, RI, AM all conducted independent literature reviews, data extraction and preliminary data analyses. FM conceived of the idea, supervised the work and co-wrote the first draft of the manuscript. All co-authors read and approved the final manuscript before submission.

Financial support. This research was commissioned by the National Institute for Health Research (NIHR) Global Health Research programme (16/136/33) using UK aid from the UK Government. The views expressed in this publication are those of the author(s) and not necessarily those of the NIHR or the Department of Health and Social Care.

Conflicts of interest. The authors declare no conflict of interest.

References

- Adamo S (2002) Modulating the modulators: parasites, neuromodulators and host behavioral change. *Brain, Behavior and Evolution* **60**, 370–377.
- Alcaïs A, Abel L and Casanova J-L (2009) Human genetics of infectious diseases: between proof of principle and paradigm. *The Journal of Clinical Investigation* 119, 2506–2514.
- Al-Kamel M (2017) Stigmata in cutaneous leishmaniasis: historical and new evidence-based concepts. *Our Dermatology Online* **8**, 81–90.
- Arling TA, Yolken RH, Lapidus M, Langenberg P, Dickerson FB, Zimmerman SA, Ballis T, Cabassa JA, Scrandis DA, Tonelli LH and Postolache TT (2009) Toxoplasma gondii antibody titers and history of suicide attempts in patients with recurrent mood disorders. The Journal of Nervous and Mental Disease 197, 905–908.
- Barnett-Page E and Thomas J (2009) Methods for the synthesis of qualitative research: a critical review. BMC Medical Research Methodology 9(1), 1–11.
- Baumeister D, Akhtar R, Ciufolini S, Pariante CM and Mondelli V (2016*a*) Childhood trauma and adulthood inflammation: a meta-analysis of peripheral C-reactive protein, interleukin-6 and tumour necrosis factor- α . *Molecular Psychiatry* **21**, 642–649.
- Baumeister D, Ciufolini S and Mondelli V (2016b) Effects of psychotropic drugs on inflammation: consequence or mediator of therapeutic effects in psychiatric treatment? *Psychopharmacology* 233, 1575–1589.
- Borsini A, Zunszain PA, Thuret S and Pariante CM (2015) The role of inflammatory cytokines as key modulators of neurogenesis. *Trends in Neurosciences* 38, 145–157.
- Bufalino C, Hepgul N, Aguglia E and Pariante CM (2013) The role of immune genes in the association between depression and inflammation: a review of recent clinical studies. *Brain, Behavior, and Immunity* 31, 31–47.
- Bull S, Huezo-Diaz P, Binder E, Cubells J, Ranjith G, Maddock C, Miyazaki C, Alexander N, Hotopf M and Cleare A (2009) Functional polymorphisms in the interleukin-6 and serotonin transporter genes, and depression and fatigue induced by interferon- α and ribavirin treatment. *Molecular Psychiatry* **14**, 1095–1104.
- Capuron L and Miller AH (2004) Cytokines and psychopathology: lessons from interferon-α. Biological Psychiatry 56, 819–824.
- Clapp M, Aurora N, Herrera L, Bhatia M, Wilen E and Wakefield S (2017) Gut microbiota's effect on mental health: the gut-brain axis. *Clinics and Practice* 7, 987–987.
- Danese A, Pariante CM, Caspi A, Taylor A and Poulton R (2007) Childhood maltreatment predicts adult inflammation in a life-course study. *Proceedings of the National Academy of Sciences* 104, 1319–1324.

- Danese A, Moffitt TE, Harrington H, Milne BJ, Polanczyk G, Pariante CM, Poulton R and Caspi A (2009) Adverse childhood experiences and adult risk factors for age-related disease: depression, inflammation, and clustering of metabolic risk markers. *Archives of Pediatrics & Adolescent Medicine* 163, 1135–1143.
- Dantzer R, O'Connor JC, Freund GG, Johnson RW and Kelley KW (2008) From inflammation to sickness and depression: when the immune system subjugates the brain. *Nature Reviews Neuroscience* **9**, 46–56.
- de Barros JLVM, Barbosa IG, Salem H, Rocha NP, Kummer A, Okusaga OO and Teixeira AL (2017) Is there any association between *Toxoplasma* gondii infection and bipolar disorder? A systematic review and meta-analysis. Journal of Affective Disorders 209, 59–65.
- Felger JC (2019) Role of inflammation in depression and treatment implications. In Macaluso M and Preskorn SH (eds), Antidepressants: From Biogenic Amines to New Mechanisms of Action. Cham: Springer International Publishing, pp. 255–286.
- Fond G, Hamdani N, Kapczinski F, Boukouaci W, Drancourt N, Dargel A, Oliveira J, Le Guen E, Marlinge E, Tamouza R and Leboyer M (2014) Effectiveness and tolerance of anti-inflammatory drugs' add-on therapy in major mental disorders: a systematic qualitative review. *Acta Psychiatrica Scandinavica* **129**, 163–179.
- Goldner-Vukov M, Moore LJ, Bayley J, Abeysundera H and Arunachalam A (2014) Neurocysticercosis and psycho-social trauma. British Journal of Medicine and Medical Research 4, 304–313.
- Grifferty G, Shirley H, McGloin J, Kahn J, Orriols A and Wamai R (2021) Vulnerabilities to and the socioeconomic and psychosocial impacts of the leishmaniases: a review. *Research and Reports in Tropical Medicine* 12, 135–151. https://doi.org/10.2147/RRTM.S278138
- Guyatt GH, Oxman AD, Vist GE, Kunz R, Falck-Ytter Y, Alonso-Coello P and Schünemann HJ (2008) GRADE: an emerging consensus on rating quality of evidence and strength of recommendations. *BMJ* 336, 924–926.
- Harrison NA, Brydon L, Walker C, Gray MA, Steptoe A, Dolan RJ and Critchley HD (2009) Neural origins of human sickness in interoceptive responses to inflammation. *Biological Psychiatry* **66**, 415–422.
- Järbrink-Sehgal E and Andreasson A (2020) The gut microbiota and mental health in adults. *Current Opinion in Neurobiology* **62**, 102–114.
- Kavaliers M, Colwell D and Choleris E (1999) Parasites and behavior: an ethopharmacological analysis and biomedical implications. *Neuroscience* & *Biobehavioral Reviews* 23, 1037–1045.
- Kelley KW and Kent S (2020) The legacy of sickness behaviors. *Frontiers in Psychiatry* 11, 1382, doi: 10.3389/fpsyt.2020.607269
- Lee C-H and Giuliani F (2019) The role of inflammation in depression and fatigue. *Frontiers in immunology* **10**, 1696–1696.
- Luciano M, Houlihan LM, Harris SE, Gow AJ, Hayward C, Starr JM and Deary IJ (2010) Association of existing and new candidate genes for anxiety, depression and personality traits in older people. *Behavior Genetics* 40, 518–532.
- Maizels RM and McSorley HJ (2016) Regulation of the host immune system by helminth parasites. *Journal of Allergy and Clinical Immunology* 138, 666–675.
- Miller GE and Cohen S (2001) Psychological interventions and the immune system: a meta-analytic review and critique. *Health Psychology* 20, 47.
- Miller AH and Raison CL (2016) The role of inflammation in depression: from evolutionary imperative to modern treatment target. *Nature Reviews Immunology* 16, 22–34.
- Miller GE, Chen E, Sze J, Marin T, Arevalo JM, Doll R, Ma R and Cole SW (2008) A functional genomic fingerprint of chronic stress in humans: blunted glucocorticoid and increased NF- κ B signaling. *Biological Psychiatry* **64**, 266–272.
- Miller GE, Chen E, Fok AK, Walker H, Lim A, Nicholls EF, Cole S and Kobor MS (2009) Low early-life social class leaves a biological residue manifested by decreased glucocorticoid and increased proinflammatory signaling. *Proceedings of the National Academy of Sciences* **106**, 14716–14721.
- Na K-S, Lee KJ, Lee JS, Cho YS and Jung H-Y (2014) Efficacy of adjunctive celecoxib treatment for patients with major depressive disorder: a metaanalysis. *Progress in Neuro-Psychopharmacology and Biological Psychiatry* 48, 79–85.
- Orish VN (2015) Economic burden of infectious diseases and benefit of control and prevention in Sub-Saharan Africa. Open Access Library Journal 2, 6.
- Osakunor DNM, Munk P, Mduluza T, Petersen TN, Brinch C, Ivens A, Chimponda T, Amanfo SA, Murray J, Woolhouse ME and Mutapi F (2020) The gut microbiome but not the resistome is associated with

urogenital schistosomiasis in preschool-aged children. *Communications Biology* **3**, 155.

- Page MJ, McKenzie JE, Bossuyt PM, Boutron I, Hoffmann TC, Mulrow CD, Shamseer L, Tetzlaff JM, Akl EA, Brennsan SE, Chou R and Moher D (2021) The PRISMA 2020 statement: an updated guideline for reporting systematic reviews. *BMJ* 372, n71.
- **Parekh R** (2018) What is mental illness?. Available at https://www.psychiatry. org/patients-families/what-is-mental-illness.
- Pariante CM (2016) Neuroscience, mental health and the immune system: overcoming the brain-mind-body trichotomy. *Epidemiology and Psychiatric Sciences* 25, 101–105.
- Pariante CM and Lightman SL (2008) The HPA axis in major depression: classical theories and new developments. *Trends in Neurosciences* 31, 464–468.
- **Pryor S and Elizee R** (2000) Evidence of opiates and opioid neuropeptides and their immune effects in parasitic invertebrates representing three different phyla: *Schistosoma mansoni, Theromyzon tessulatum, Trichinella spiralis. Acta Biologica Hungarica* **51**, 331–341.
- Raison CL and Miller AH (2013) Malaise, melancholia and madness: the evolutionary legacy of an inflammatory bias. *Brain, Behavior, and Immunity* 31, 1–8.
- Raison CL and Miller AH (2017) Pathogen-host defense in the evolution of depression: insights into epidemiology, genetics, bioregional differences and female preponderance. Neuropsychopharmacology : Official Publication of the American College of Neuropsychopharmacology 42, 5–27.
- Raison CL, Capuron L and Miller AH (2006) Cytokines sing the blues: inflammation and the pathogenesis of depression. *Trends in Immunology* 27, 24–31.
- Raison CL, Rutherford RE, Woolwine BJ, Shuo C, Schettler P, Drake DF, Haroon E and Miller AH (2013) A randomized controlled trial of the tumor necrosis factor antagonist infliximab for treatment-resistant depression: the role of baseline inflammatory biomarkers. *JAMA Psychiatry* 70, 31–41.
- Sainz J, Mata I, Barrera J, Perez-Iglesias R, Varela I, Arranz MJ, Rodriguez MC and Crespo-Facorro B (2013) Inflammatory and immune response genes have significantly altered expression in schizophrenia. *Molecular Psychiatry* 18, 1056–1057.
- Salzet M (2000) Invertebrate molecular neuroimmune processes. Brain Research Reviews 34, 69–79.
- Sodi T, Modipane M, Oppong Asante K, Quarshie EN-B, Asatsa S, Mutambara J and Khombo S (2021) Mental health policy and system preparedness to respond to COVID-19 and other health emergencies: a case study of four African countries. *South African Journal of Psychology* 51, 279–292.
- Stieglitz J, Trumble BC, Thompson ME, Blackwell AD, Kaplan H and Gurven M (2015) Depression as sickness behavior? A test of the host defense hypothesis in a high pathogen population. *Brain, Behavior, and Immunity* 49, 130–139.
- Thompson S and Kavaliers M (1994) Physiological bases for parasite-induced alterations of host behaviour. *Parasitology* 109, S119–S138.
- Torres-Platas SG, Cruceanu C, Chen GG, Turecki G and Mechawar N (2014) Evidence for increased microglial priming and macrophage recruitment in the dorsal anterior cingulate white matter of depressed suicides. *Brain, Behavior, and Immunity* 42, 50–59.
- Tsigos C and Chrousos GP (1994) Physiology of the hypothalamicpituitary-adrenal axis in health and dysregulation in psychiatric and autoimmune disorders. *Endocrinology and Metabolism Clinics of North America* 23, 451–466.
- Valkanova V, Ebmeier KP and Allan CL (2013) CRP, IL-6 and depression: a systematic review and meta-analysis of longitudinal studies. *Journal of Affective Disorders* 150, 736–744.
- van den Biggelaar AH, Gussekloo J, de Craen AJ, Frölich M, Stek ML, van der Mast RC and Westendorp RG (2007) Inflammation and interleukin-1 signaling network contribute to depressive symptoms but not cognitive decline in old age. *Experimental Gerontology* **42**, 693–701.
- Vigo D, Thornicroft G and Atun R (2016) Estimating the true global burden of mental illness. The Lancet Psychiatry 3, 171–178.
- Webster JP, Lamberton PHL, Donnelly CA and Torrey EF (2006) Parasites as causative agents of human affective disorders? The impact of antipsychotic, mood-stabilizer and anti-parasite medication on *Toxoplasma gondii*'s ability to alter host behaviour. *Proceedings of the Royal Society B: Biological Sciences* 273, 1023–1030.

- WHO (1992) The ICD-10 Classification of Mental and Behavioural Disorders: Clinical Descriptions and Diagnostic Guidelines. Geneva: World Health Organization.
- WHO (2020) Soil-transmitted helminth infections. Available at https://www. who.int/news-room/fact-sheets/detail/soil-transmitted-helminth-infections.
- WHO W and DO WDT (2017) World Health Day-DEPRESSION. Depression, 3.
- Wilson Z (2016) Out of the shadows-making mental health a global development priority. *Mental Health Matters* **3**, 1–4.
- Wise E, Easom N, Watson J, Bailey R and Brown M (2012) Lesson of the month: a psychiatric diagnosis overturned by a blood film. *Clinical Medicine (London, England)* 12(3), 295–296. https://doi.org/10.7861/clinmedicine.12-3-295
- Yanik M, Gurel MS, Simsek Z and Kati M (2004) The psychological impact of cutaneous leishmaniasis. *Clinical and Experimental Dermatology* 29, 464–467.
- Zunszain PA, Hepgul N and Pariante CM (2012) Inflammation and depression. In *Behavioral Neurobiology of Depression and its Treatment*. Berlin, Heidelberg: Springer, pp. 135–151.

Bibliography of reviewed papers

- Abdulmalik JO, Nwefoh E, Obindo T, Dakwak S, Ayobola M, Umaru J and Eaton J (2018) Emotional difficulties and experiences of stigma among persons with lymphatic Filariasis in Plateau State, Nigeria. *Health and Human Rights* **20**, 27–40.
- Akogun OB, Akogun MK, Apake E and Kale OO (2011) Rapid community identification, pain and distress associated with lymphoedema and adenolymphangitis due to lymphatic filariasis in resource-limited communities of North-eastern Nigeria. Acta Tropica 120, S62–S68.
- Bailey F, Mondragon-Shem K, Haines LR, Olabi A, Alorfi A, Ruiz-Postigo JA and Molyneux DH (2019) Cutaneous leishmaniasis and co-morbid major depressive disorder: a systematic review with burden estimates. PLOS Neglected Tropical Diseases 13, e0007092.
- Bennis I, Thys S, Filali H, De Brouwere V, Sahibi H and Boelaert M (2017) Psychosocial impact of scars due to cutaneous leishmaniasis on high school students in Errachidia province, Morocco. *Infectious Diseases of Poverty* 6, 46.
- Chahed MK, Bellali H, Ben Jemaa S and Bellaj T (2016) Psychological and psychosocial consequences of zoonotic cutaneous Leishmaniasis among women in Tunisia: preliminary findings from an exploratory study. PLoS Neglected Tropical Diseases 10, e0005090.
- Daré LO, Bruand P-E, Gérard D, Marin B, Lameyre V, Boumédiène F and Preux P-M (2019) Associations of mental disorders and neurotropic parasitic diseases: a meta-analysis in developing and emerging countries. BMC Public Health 19, 1645.
- Dienye PO, Gbeneol PK and Akani AB (2011) The association between giant hydrocele and depression in a rural clinic in Nigeria. American Journal of Men's Health 5, 438–443.
- Downs JA, Mguta C, Kaatano GM, Mitchell KB, Bang H, Simplice H and Fitzgerald DW (2011) Urogenital schistosomiasis in women of reproductive age in Tanzania's Lake Victoria region. *The American Journal of Tropical Medicine and Hygiene* 84, 364–369.
- Eneanya OA, Garske T and Donnelly CA (2019) The social, physical and economic impact of lymphedema and hydrocele: a matched cross-sectional study in rural Nigeria. *BMC Infectious Diseases* **19**, 332.
- Gyapong M, Gyapong J, Weiss M and Tanner M (2000) The burden of hydrocele on men in Northern Ghana. *Acta Tropica* 77, 287–294.

- Hofstraat K and van Brakel WH (2016) Social stigma towards neglected tropical diseases: a systematic review. *International Health* 8(suppl_1), i53-i70.
- Idro R, Opoka RO, Aanyu HT, Kakooza-Mwesige A, Piloya-Were T, Namusoke H and Tumwine JK (2013) Nodding syndrome in Ugandan children – clinical features, brain imaging and complications: a case series. *BMJ Open* **3**, e002540.
- Lasebikan VO and Azegbeobor J (2017) Medical co-morbidities among patients with severe mental illnesses in a community health facility in Nigeria. *Community Mental Health Journal* **53**, 736–746.
- Martindale S, Mkwanda SZ, Smith E, Molyneux D, Stanton MC and Kelly-Hope LA (2014) Quantifying the physical and socio-economic burden of filarial lymphoedema in Chikwawa District, Malawi. *Transactions* of The Royal Society of Tropical Medicine and Hygiene 108, 759–767.
- Mbanefo EC, Eneanya CI, Nwaorgu OC, Oguoma VM, Otiji MO and Ogolo BA (2010) Onchocerciasis in Anambra State, Southeast Nigeria: clinical and psychological aspects and sustainability of community directed treatment with ivermectin (CDTI). *Postgraduate Medical Journal* **86**, 573.
- Musuva R, Shen Y, Wei X, Binder S, Ivy JA, Secor WE and Mwinzi PNM (2017) Change in children's school behavior after mass administration of praziquantel for *Schistosoma mansoni* infection in endemic areas of western Kenya: a pilot study using the behavioral assessment system for children (BASC-2). *PLoS ONE* **12**, e0181975.
- Nwoke E and Nwagbo D (2005) Pattern and perception of onchocerciasis among women in Oncho-endemic areas of Imo State of Nigeria. International Journal of Medicine and Health Development 10, 87–93.
- Nyundo AA, Munisi DZ and Gesase AP (2017) Prevalence and correlates of intestinal parasites among patients admitted to Mirembe National Mental Health Hospital, Dodoma, Tanzania. *Journal of Parasitology Research* 2017, 5651717.
- Obindo J, Abdulmalik J, Nwefoh E, Agbir M, Nwoga C, Armiya'u A and Eaton J (2017) Prevalence of depression and associated clinical and sociodemographic factors in people living with lymphatic filariasis in Plateau State, Nigeria. *PLoS Neglected Tropical Diseases* 11, e0005567.
- Okoye IC and Onwuliri CO (2007) Epidemiology and psycho-social aspects of onchocercal skin diseases in northeastern Nigeria. *Filaria Journal* 6, 1–5.
- Pires M, Wright B, Kaye PM, da Conceição V and Churchill RC (2019) The impact of leishmaniasis on mental health and psychosocial well-being: a systematic review. *PLoS ONE* 14, e0223313.
- Richard SA, Mathieu E, Addiss DG and Sodahlon YK (2007) A survey of treatment practices and burden of lymphoedema in Togo*. *Transactions of The Royal Society of Tropical Medicine and Hygiene* **101**, 391–397.
- Semrau M, Davey G, Beng AA, Ndongmo WPC, Njouendou AJ, Wanji S and Deribe K (2019) Depressive symptoms amongst people with podoconiosis and lower limb lymphoedema of other cause in Cameroon: a crosssectional study. *Tropical Medicine and Infectious Disease* 4, 102. Retrieved at https://www.mdpi.com/2414-6366/4/3/102.
- Terer CC, Bustinduy AL, Magtanong RV, Muhoho NE, Mungai PL, Muchiri EM, Kitron U, King CH and Mutuku FM (2013) Evaluation of the healthrelated quality of life of children in schistosoma haematobium-endemic communities in Kenya: a cross-sectional study. *PLoS Neglected Tropical Diseases* 7, e2106.
- van't Noordende AT, Aycheh MW and Schippers A (2020) The impact of leprosy, podoconiosis and lymphatic filariasis on family quality of life: a qualitative study in Northwest Ethiopia. *PLoS Neglected Tropical Diseases* 14, e0008173.
- Wagbatsoma V and Okojie O (2004) Psychosocial effects of river blindness in a rural community in Nigeria. *The Journal of the Royal Society for the Promotion of Health* **124**, 134–136.